NOTICE OF RULE ADOPTION - FINAL RULE

STATE OF MISSISSIPPI MS State Department of Health

MS State Department of Health
c/o Donald E. Eicher, III
P. O. Box 1700
Jackson, MS 39215-1700

Telephone Number
(601)-576-7874

Email Address
Don.Eicher@msdh.state.ms.us

Date Rule Proposed: June 11, 2008

Date Rule Adopted: July 9, 2008

Specific Legal Authority Authorizing the promulgation of Rule: <u>Mississippi Code Section 41-7-185 (g)</u>

Reference to Rules repealed, amended or suspended by

the Final Rule:

<u>Mississippi State Department of Health – FY 2009</u> Mississippi State Health Plan

Explanation of the Purpose of the Proposed Rule and the reason(s) for proposing the rule: Revisions of the FY 2009 Mississippi State Health Plan to update statistical data for health care facilities and services and other information concerning health care issues. Further this includes changes to Revision of General CON Policies, Long-Term Care Chapter (bed need formula), Acute Care Chapter; Magnetic Resonance Imaging (MRI) Equipment and Services (need formula), Positron Emission Tomography (PET) Services (need criteria and standards), and Radiation Therapy Services (revise criteria and standards).

The Agency Rule Making Record for this rule including any written comment(s) received during the comment period and the record of any oral proceeding is available for public inspection by contacting the Agency at the above address.

✓ An oral proceeding was held on this rule:

Date: <u>07/02/2008</u> Time: <u>10:00 a.m.</u>

Place: Mississippi State Department of Health, Cobb Auditorium, Osborne Building, 570 E. Woodrow Wilson.

Jackson, Mississippi 39215

☐ An oral proceeding was not held on this rule.

The Agency has considered the written comments and the presentations made in any oral proceedings, and:

- ☐ This rule as adopted is without variance from the proposed rule.
- This rule as adopted differs from the proposed rule as there are minor editorial changes which affect the form rather than the substance of the rule.
- This rule as adopted differs from the proposed rule and all of the following apply:
 - The differences are within the scope of the matter in the notice of proposed rule adoption,
 - The differences are a logical outgrowth of the contents of the Notice of Proposed Rule Adoption and the comments submitted in response thereto, and
 - The Notice of Proposed Rule Adoption provided fair warning that the outcome of the proposed rule adoption could be the rule in question.

The entire text of the Final Rule including the text of any rule being amended or changed is attached.

Effective Date of Rule: August 11, 2008

Donald E. Eicher, III, Director of Office of Health Policy and Planning

Printed Name/Title of Person Submitting Rule for Filing

Signature



FY 2009 Mississippi State Health Plan

Mississippi State Department of Health



STATE OF MISSISSIPPI

OFFICE OF THE GOVERNOR

August 11, 2008

Ed Thompson, M.D., M.P.H. State Health Officer Mississippi Department of Health P.O. Box 1700 Jackson, MS 39215

Dear Dr. Thompson,

In accordance with the Mississippi Code of 1972, Section 41-7-185 (g), I hereby approve the FY 2009 Mississippi State Health Plan. This plan shall replace the current <u>Plan</u>, effective August 11, 2008.

I commend you, members of the State Board of Health and all employees at the Department for your commitment and desire to improve health care for all Mississippians. The work you do to ensure that every Mississippian has adequate health care is crucial to the quality of life that I am committed to preserving.

Sincerely,

Haley Barbour

FY 2009 Mississippi State Health Plan

Governor State of Mississippi

The Honorable Haley Barbour

Mississippi State Board of Health

Lucius M. Lampton, MD, FAAFP, Chairman

Alfred E. McNair, Jr., MD, Vice-Chairman

Elayne H. Anthony, PhD

David C. Williams, MD

Albert Randel Hendrix, PhD

J. Edward Hill, MD, FAAFP

Carl L. Nicholson, Jr., CPA

Sammie Ruth Rea, RN

Ronald W. Robertson, Sr.

Kelly S Segars, Sr., MD

Ellen Williams, RN

State Health Officer

F. E. Thompson, Jr., MD, MPH

Acknowledgments

The Mississippi Department of Health, Division of Health Planning and Resource Development, prepared the *FY 2009 Mississippi State Health Plan(also State Health Plan, or Plan)* in accordance with Sections 41-7-173(s) and 41-7-185(g) Mississippi Code 1972 Annotated, as amended.

The FY 2009 State Health Plan results from the comments and information supplied by various divisions of the Department of Health, other agencies of state government, health care provider associations, and interested members of the public. The Plan also reflects the direction and guidance of the Mississippi State Board of Health.

The Division of Health Planning and Resource Development expresses appreciation to the many individuals who provided invaluable help in publishing a timely and accurate *State Health Plan* and recognizes the following agencies for particular contributions:

Mississippi Department of Health Office of the Governor

Communications Mississippi Department of Human Services

Health Information Management Mississippi Department of Mental Health

Print Shop Mississippi Department of Rehabilitation

Services

Office of Health Protection Mississippi Department of Education

Preparedness and Response University of Mississippi Medical Center

Licensure School of Medicine

Communicable Disease School of Dentistry

Environmental Health School of Health Related Professions

Board of Trustees of State Institutions

Office of Health Services of Higher Learning

Child\Adolescent Health Mississippi State Board of Medical

Women's Health Licensure

WIC Program Mississippi State Board of Nursing

Mississippi Dental Association

Mississippi Nurses' Association

Numerous other organizations provided essential information. The Health Planning staff appreciates the cooperation and assistance of all who contributed to the *2009 Plan* and wishes that space permitted individual acknowledgment of each one.

TABLE OF CONTENTS

SECTION A DEMOGRAPHY AND HEALTH CARE SYSTEM

Chapter 01 Introduction	1
100 General Information	1
101 Legal Authority and Purpose	1
102 General Certificate of Need Policies	2
103 Population for Planning	3
104 Outline of the State Health Plan	
	-
Chapter 02 Mississippi Demographic Profile	1
100 Population	1
101 Housing	2
102 Employment	
103 Income	
104 Education	
104 Education	
Chapter 03 Health Status of Mississippi Population	1
100 Natality Statistics	
100.01 Live Births	1
100.02 Babies Born to Mothers-At-Risk	
101 Mortality Statistics	
101.01 Fetal Deaths	
101.02 Maternal Deaths	
101.03 Infant Deaths	
101.05 Deaths and Death Rates.	
101.06 Leading Causes of Death and Death Rates	
102 Morbidity Statistics	14
102.01 Cardiovascular Disease	
102.02 Obesity	
102.03 Hypertension	
102.04 Diabetes	16
102.05 Asthma	
102.06 Cancer	16
103 Communicable Diseases	16
103.01 Tuberculosis	
103.02 Other Communicable Diseases	
104 Occupational Injuries and Illnesses	19

i

105 Expectation of Life at Birth	
106 Minority Health Status	
100 Minority 120atai States III	20
Chapter 04 Priority Health Needs	1
100 Disease Prevention, Health Protection, and Health Promotion	1
101 Health Care for Specific Populations	
101.01 Mothers and Babies	
101.02 The Elderly	
101.04 Minorities	6
102 Implementation of a Statewide Trauma System	
103 Health Needs of Persons with Mental Illness, Alcohol/Drug Abuse P	
Retardation/Developmental Disabilities	
104 Availability of Adequate Health Manpower	12
105 Public Health Preparedness and Response	13
Chapter 05 Health Care System	1
100 Hospitals	1
101 Ambulatory Care	2
102 Long-Term Care	3
103 Hospice Services	3
104 Rehabilitation	4
105 Other Services	5
106 Public Health	6
107 Emergency Medical Services	7
108 Mental Health	8
109 Third Party Reimbursement	8
110 Environmental Protection	10
111 Related Areas	10
112 Allocation of Public Funds	11
Chapter 06 Health Personnel	
100 Availability of Adequate Health Manpower	
101 Physicians	
101.01 Minority Physicians	

102 Denti	sts	. 7
102.01	Nonwhite Dentists	.7
102.02	Dental Hygiene Personnel	.9
103 Nurse	S	9
	Registered Nurses	
	Nurse Practitioner	
	Licensed Practical Nurses	
	Certified Nurse Aides/Assistants.	
	Nursing Education.	
	Health Related Professionals	
	Podiatrists	
	Chiropractors	
	Psychiatrists and Psychologists	
	Licensed Professional Counselors	
	Optometrists	
	Pharmacists	
	Veterinarians	
104.08	Physician Assistants	13
105 Allied	Health Personnel	14
	Physical Therapy Practitioners	
105.02	Speech Pathologists and Audiologists	15
	Occupational Therapists	
	Emergency Medical Personnel	
105.05	Social Workers	17
105.06	Certified Medical Technologists	17
	Certified Radiologic Technologists	
	Registered Dietitians and Licensed Nutritionists	
	Respiratory Care Practitioners	
	Health Information Managers	
	n Manpower Standards	
	Primary Care Physician Standard	
	Dentist Standard	
	Nursing Standard	
	gies for Meeting Health Manpower Shortages	
	Physicians	
	Dentists	
	Nurses	
107.04	The Mississippi Educational Mobility Effort	23
	Nursing Workforce Requirements	
	Demand for Nursing Personnel in Hospitals	
107.07	Demand for Nursing Personnel in Aging and Adult Services	28
	School of Nursing Data	
	Occupational Therapists	
	Physical Therapists	34
107 11	Speech-Language Pathologists/Audiologists	35

Chapter 07	Health Promotion, Health Protection, and Disease Prevention	L
100 Healtl	h Promotion	1
100.01	Physical Activity and Fitness	Ĺ
	Women, Infants, and Children (WIC)	
	Nutrition	
	Tobacco Prevention	
	Alcohol and Other Drugs	
	Family Planning	
	Educational and Community-Based Programs	
	h Protection	
	Environmental Health	
	Oral Health 11	
	ntive Services	
	Maternal and Infant Health 15	
	Heart Disease and Stroke 16	
	Breast and Cervical Cancer	
	Diabetes	
	HIV Disease and Other Sexually Transmitted Diseases	
	Communicable Diseases	
	Immunizations 20	
	Tuberculosis	
CE CELON D		
SECTION B	HEALTH FACILITIES AND SERVICES/CERTIFICATES OF NEED CRITERIA AND STANDARDS	
Chapter 08	Long-Term Care	Ĺ
100 Optio	ns for Long-Term Care	1
-	ng for the Elderly2	
	cing for Long-Term Care	
	Medicaid	
	Long-Term Care Insurance	
103 Nursi	ng Facilities ²	1
104 Long-	Term Care Beds for Individuals with Mental Retardation and Other Developmental	
	pilities	ļ
104.01	Community Living	į
105 Alzhe	imer's Disease and Other Related Dementia	5
	Alzheimer's/Dementia and Effects on Health Status	
	Alzheimer's/Dementia Facilities and Services in Mississippi	
106 Certif	icate of Need Criteria and Standards for Nursing Home Beds10)

106.01 Policy Statement Regarding Certificate of Need Applications for the Offering of	10
Nursing Home Care Services	11
107 Certificate of Need Criteria and Standards for Nursing Home Care Services for Mentally Retarded and other Developmentally Disabled Individuals	20
107.02 Certificate of Need Criteria and Standards for Nursing Home Beds for Mentally Retarded and Other Developmentally Disabled Individuals	
108 Policy Statement Regarding Certificate of Need Applications for a Pediatric Skilled Nurs Facility	_
Chapter 09 Mental Health	1
100 Mississippi Department of Mental Health	1
101 Mental Health Needs in Mississippi	2 2
101.04 Mississippi's 2003 Youth Risk Behavior Survey (YRBS)	
102 Developmental Disabilities	
103 Adult Psychiatric Services	
103-02 Private Distinct-Part Geriatric Psychiatric Services	
103.03 Private Adult Psychiatric Services	5
104 Child/Adolescent Psychiatric Services	8
105 Psychiatric Residential Treatment Facilities	11
106 Alcohol and Drug Abuse Services	13
 107 Certificate of Need Criteria and Standards for Acute Psychiatric, Chemical Dependency, and Psychiatric Residential Treatment Facility Beds/Services	20
Beds/Services	
 107.02 General Certificate of Need Criteria and Standards for Acute Psychiatric, Chemica Dependency, and/or Psychiatric Residential Treatment Facility Beds/Services 107.03 Service Specific Certificate of Need Criteria and Standards for Acute Psychiatric, Chemical Dependency, and/or Psychiatric Residential Treatment Facility 	22
Pade/Sarvigas	24

Chapter 10 Perina	tal Care	1
100 Background		1
101.01 Fetal Dea	ticsthsDeaths	3
102 Physical Faciliti	es for Perinatal Care	4
103.01 Policy Sta Obstetrica	eed Criteria and Standards for Obstetrical Services atement Regarding Certificate of Need Applications for the Offer al Services	ring of 11
104 Certificate of No 104.01 Policy Sta Neonatal 104.02 Certificat	eed Criteria and Standards for Neonatal Special Care Services atement Regarding Certificate of Need Applications for the Offer Special Care Services e of Need Criteria and Standards for Neonatal Special Care Servi Special Care Services Bed Need Methodology	17 ring of17 ices18
Chapter 11 Acute C	are	1
100.01 Long-Ter 100.02 Rural Act	1/Surgical Hospitals	5 6
101.01 Mississip 101.02 Current S	pi Trauma Care Systemtatus of Mississippi Trauma Care	8 9
102 Therapeutic Rac	liation Services	11
103 Stereotactic Rad	liosurgery	11
104.01 Computed 104.02 Magnetic 104.03 Digital St	ging Servicesd Tomographic (CT) Scanning	14 14 18
105 Extracorporeal S	Shock Wave Lithotripsy (ESWL)	19
106 Cardiac Cathete	rization	19
107 Open-Heart Sur	gery	20
108.01 Policy Sta Hospitals	eed Criteria and Standards for General Acute Care	Acute Care 28

108.03	Certificate of Need Criteria and Standards for Construction, Renovation, Expansion, Capital Improvements, Replacement of Health Care Facilities, and Addition of Hospital Beds
108.04	Certificate of Need Criteria and Standards for Swing-Bed Services
109 Certif 109.01 109.03	Policy Statement Regarding Certificate of Need Applications for the Acquisition or Otherwise Control of Therapeutic Radiation Equipment, and/or the Offering of Therapeutic Radiation Services (other than Stereotactic Radiosurgery)
109.04	Certificate of Need Criteria and Standards for the Acquisition or Otherwise Control of Stereotactic Radiosurgery Equipment and/or the Offering of Stereotactic Radiosurgery
110.01 110.02	Ticate of Need Criteria and Standards for Diagnostic Imaging Services
111.01	Policy Statement Regarding Certificate of Need Applications for Long-Term Acute Care Hospitals/Beds 63 Care Hospitals and Long-Term Acute Care Hospital Beds
Hear 112.01	Ficate of Need Criteria and Standards for Cardiac Catheterization Services and Opent Surgery Services
112.03	Otherwise Control of Cardiac Catheterization Equipment and/or the Offering of Cardiac Catheterization Services
	Cardiac Catheterization Services
	Policy Statement Regarding Certificate of Need Applications for the Acquisition of Open-Heart Surgery Equipment and/or the Offering of Open-Heart Surgery Services 75 Contificate of Need Criteria and Standards for the Acquisition or Otherwise Central
112.06	Certificate of Need Criteria and Standards for the Acquisition or Otherwise Control of Open-Heart Surgery Equipment and/or the Offering of Open-Heart Surgery Services 76

Chapter 12	Comprehensive Medical Rehabilitation Services	.1
100 Comp	orehensive Medical Rehabilitation Services	. 1
101.01 101.02 101.03 101.04	Habilitation and Rehabilitation Providers Mississippi State Department of Health Children's Medical Program First Steps Early Intervention System for Infants and Toddlers with Disabilities Early Hearing Detection and Intervention in Mississippi Mississippi Department of Rehabilitation Services Mississippi State Department of Education	2 3 3
102 The N	Need for Comprehensive Medical Rehabilitation Services	.4
103 The N	Need for Children's Comprehensive Medical Rehabilitation Services	.4
Beds/ 104.01 104.02 104.03	Policy Statement Regarding Certificate of Need Applications for Comprehensive Medical Rehabilitation Policy Statement Regarding Certificate of Need Applications for Comprehensive Medical Rehabilitation Beds/Services Certificate of Need Criteria and Standards for Comprehensive Medical Rehabilitation Beds/Services Certificate of Need Criteria and Standards for Children's Comprehensive Medical Rehabilitation Beds/Services Comprehensive Medical Rehabilitation Bed Need Methodology	7 on 9
_	nunity Health Centers	
101 Hospi	ital Outpatient Services	.3
102 Ambu	ılatory Surgery Services	.3
103.01	Health Care	7
105 Certif 105.01	Policy Statement Regarding Certificate of Need Applications for Ambulatory Surgery Services 2 Certificate of Need Criteria and Standards for Ambulatory Surgery Surgery Services 2	21 21
106.01 106.02	Policy Statement Regarding Certificate of Need Applications for the Establishment of a Home Health Agency and/or the Offering of Home Health Services	23 24
107.01	Policy Statement Regarding Certificate of Need Applications for the Establishment of End Stage Renal Disease (ESRD) Facilities	26

SECTION C GLOSSARY

Glossary	1	
SECTION D	GUIDELINES FOR THE OPERATION OF PERINATAL UNITS (OBSTETRICS AND NEWBORN NURSERY)	
Guidelines	for the Operation of Perinatal Units (Obstetrics and Newborn Nursery)1	_
100 Organ	iization1	
101 Staffi	ng1	
102.01 102.02	s of Care)
103 Perina 103.01 103.02	Antepartum Care	3
	Newborn Care	

FIGURES

Figure 3 - 1 Birth Rates, Mississippi 2000 to 2004 (Live Births per 1,000 Population)	3
Figure 3 - 2 Fertility Rates, Mississippi 2000 to 2004 (Live Births per 1,000 Population)	
Figure 3 - 3 Mortality Rates Among White and Nonwhite Infants, Mississippi 2000 to 2004	
Figure 13 - 1 Total Medicare Paid Home Health Visits Per 1,000 Population Aged 65+ in the Ten-State Region 2006	
MAPS	
Map 1 - 1 Population Projections 2010	
Map 4 - 1 Mississippi Trauma Care Regions	
Map 6 - 1 Active Primary Care Medical Doctors by County of Residence	
Map 6 - 2 Active Dentists by County License Year 2006	8
Map 8 - 1 Long-Term Care Planning Districts	13
Map 8 - 2 Mentally Retarded/Developmentally Disabled Long-Term Care Planning Districts	
and Location of Existing Facilities (ICF/MR – Licensed)	
Map 9 - 1 Operational and Proposed Inpatient Facilities Serving	
Adult Acute Psychiatric Patients*	6
Map 9 - 2 Operational and Proposed Inpatient Facilities Serving	
Adolescent Acute Psychiatric Patients	10
Map 9 - 3 Private Psychiatric Residential Treatment Facilities	
Map 9 - 4 Operational and Proposed Adult Chemical Dependency Programs and Facilities	
Map 9 - 5 Operational and Proposed Adolescent Chemical Dependency	
Programs and Facilities	16
Map 10 - 1 Infant Mortality Rates by County of Residence 2002 to 2006 (Five – Year Averag	
Map 10 - 2 Mississippi Hospitals with Obstetrical and Newborn Services – All Levels	
Map 10 - 3 Perinatal Planning Areas	20
Mary 11 1 Mindrate Transport Company	10
Map 11 - 1 Mississippi Trauma Care Regions	
Map 11- 2 General Hospital Service Areas	32
Map 11- 3 Cardiac Catherization/Open Heart Surgery Planning Areas (CC/OHSPA) and	7 0
Location of Existing/CON-Approved Services	/8
Map 12 - 1 Location of Comprehensive Medical Rehabilitation Facilities Level I and Level I	I .13
Map 13 - 1 Mississippi Community Health Centers (Section 330) Main Sites and Satellite	
Locations	2
Map 13 - 2 Ambulatory Surgery Planning Areas	
Map 13 - 2 Ambulatory Surgery Flamming Areas Map 13 - 3 Location of Home Health Agencies	
Map 13 - 4 End Stage Renal Disease Facilities	
171ap 15 - T Liiu Buge Kehai Disease Fachiucs	1 /

TABLES

Table 2 - 1 l	Population by Gender and Race 2006	1
Table 3 - 1 l	Live Births, Birth Rates, and Fertility Rates 2000-2004	2
	Deaths and Rates for Infants Under One Year Selected Causes by Race 2004	
	Mississippi Counties Experiencing the Highest Infant Mortality Rate	
	2000 to 2004 (5-Year Average)	9
Table 3 - 4 S	Selected Data for Counties in Mississippi Having The Highest 5-Year Infant	
	Mortality Rates 2004	10
Table 3 - 5 <i>A</i>	Age-Adjusted Death Rates ¹ by Age and Race in Mississippi 2004	
	Number of Deaths, Death Rates, Percent of Total Deaths, and Relative Risk for	
	Ten Leading Causes of Death 2004	
Table 3 - 7 l	Five Leading Causes of Death by Age Group And Percent of Deaths by	
	Age Group 2004	13
Table 3 - 8 1	Reported Cases of Selected Communicable Diseases ¹ 2003 – 2005	18
	Industries Reporting Work-Related Injuries 2004	
		= -
Table 5 - 1 l	Mississippi's State Supported Health Care System FY 2005	12
	And the state of t	12
Table 6 - 1 l	Medical Doctors by Specialty FY 2004	4
	Medical Doctors in Mississippi - Federal and Nonfederal Specialty by	
100010 0 = 1	Sex, Race, and Age License Year 2006	5
Table 6 - 3 l	Number and Percent of Hospitals and Aging and Adult Service Employers	
10010 0 0 1	Responding by Public Health District	25
Table 6 - 4 l	Personnel Categories, Number of Hospital Employers Providing FTE Data Act	
10010	All Three Time Periods and the Percent Change for	. 055
	Selected Categories of RN Personnel	27
Table 6 - 5 l	Personnel Categories, Number of Aging and Adult Services Employers Providi	
10010 0 0 1	FTE Data Across All Three Time Periods, And the Percent Change for Selec	_
	Categories of RN Personnel	
Table 6 - 6 l	Nursing Student Status and Gender	
	Number of Students by Ethnic/Racial Group*	
10010 0	Value 01 02 8 04 40 04 05 8 7 20 14 16 16 16 16 16 16 16 16 16 16 16 16 16	52
Table 7 - 1	Oral Health Status of Third-Grade Children Stratified by District	
	Adjusted for Non-Response	12
		12
Table 8 - 1	2009 Projected Nursing Home Bed Need ¹	14
Table 8 - 2	2009 Projected MR/DD Nursing Home Bed Need	
	(1 Bed per 1,000 Population Aged 65 and Under) ¹	24
	(– .
Table 9 - 1 l	Mississippi Youth Risk Behavior Survey Trends 1993-2003	3
	Acute Adult Psychiatric Bed Utilization FY 2007	
Table 9 – 3	Acute Adolescent Psychiatric Bed Utilization FY 2007	9
	Psychiatric Residential Treatment Facility (PRTF)	
	Adult Chemical Dependency Unit Bed Utilization FY 2007	
	Adolescent Chemical Dependency Unit Bed Utilization FY 2007	
		1

Table 9 - 7 Statewide Acute Psychiatric Bed Need 2009	27
Table 9 - 8 Statewide Chemical Dependency Bed Need 2009	28
Table 9 - 9 Statewide Psychiatric Residential Treatment Facility Bed Need 2009	
Table 10 - 1 Infant Mortality Rates Mississippi, Region IV and USA – All Races 1996 -	- 2006 1
Table 10 - 2 Top Ten Counties with the Highest Percentage of Total Live Births to	
Teenagers 2006, 2005, 2004	
Table 10-3 Utilization Data for Hospitals with Obstetrical Deliveries FY 2007	
Table 10 - 4 Neonatal Special Care Bed Need 2008	19
Table 11 - 1 Licensed Short-Term Acute Care Hospital Beds by Service Area FY 200	7 3
Table 11 - 2 Long-Term Acute Care Hospitals 2007	
Table 11 - 3 Facilities Reporting Megavoltage Therapeutic Radiation Services by	
General Hospital Service Area FY 2006 and FY 2007	13
Table 11-4 Head Equivalent Conversion Table (HECT)	
Table 11 - 5 Location and Number of MRI Procedures by	
General Hospital Service Area FY 2006 and FY 2007	15
Table 11- 6 Location and Number of PET Procedures by	
General Hospital Service Area FY 2007	21
Table 11 - 7 Extracorporeal Shock Wave Lithotripsy Utilization by	21
General Hospital Service Area FY 2007	22
Table 11 - 8 Cardiac Catheterizations by Facility and Type	
Table 11 - 9 Number of Open-Heart Surgeries by Facility and Type	
Tuble 11 7 Number of Open Heart Surgeries by Lucinty and Type	∠⊤
Table 12 - 1 Hospital-Based Level I CMR Units FY 2007	1
Table 12 - 2 Hospital-Based Level II CMR Units FY 2007	
Table 12 - 3 Comprehensive Medical Rehabilitation Bed Need 2007	12
Table 13 - 1 Selected Data for Hospital-Based or Affiliated Outpatient Clinics by	
General Hospital Service Area FY 2007	3
Table 13 - 2 Selected Hospital Affiliated Ambulatory Surgery Data by	
General Hospital Service Area FY 2007	4
Table 13 - 3 Selected Freestanding Ambulatory Surgery Data by County CY 2007	5
Table 13 - 4 Medicare Home Health Statistics in the Ten-State Region	
January 1, 2006 – December 31, 2006	
Table 13 - 5 Number of Existing and CON Approved ESRD Facilities by County	12

•

SECTION A DEMOGRAPHY AND HEALTH CARE SYSTEM

CHAPTER 1 INTRODUCTION



Title 15 - Mississippi Department of Health

Part IX – Office of Health Policy and Planning

Subpart 90 – Planning and Resource Development

Chapter 01 Introduction

100 General Information

Mission: The Mississippi Department of Health's mission is to promote and protect the health of the citizens of Mississippi. The Department accomplishes its mission through many programs and projects as well as through cooperation with other government agencies and private sector organizations. As a part of that mission, the FY 2009 Mississippi State Health Plan (also State Health Plan, or Plan) identifies those areas of greatest need in the state; develops strategies to reduce deficiencies in the state's health care system; and establishes policies to encourage the provision of appropriate care to all people (regardless of age, sex, race, ethnicity, or ability to pay). The State Health Plan provides an overview of a broad spectrum of services, including many services designed to meet the state's priority health care needs discussed later in this chapter.

Vision Statement: The Mississippi State Department of Health strives for excellence in government, cultural competence in carrying out the mission, and to seek local solutions to local problems.

Value Statement: The Mississippi State Department of Health identifies its values as applied scientific knowledge, teamwork, and customer service.

101 Legal Authority and Purpose

Section 41-7-171 et seq., Mississippi Code 1972 Annotated, as amended, establishes the Mississippi State Department of Health (MSDH) as the sole and official agency to administer and supervise all health planning responsibilities for the state, including development and publication of the *Mississippi State Health Plan*. The *State Health Plan* 1) identifies priority health care needs in Mississippi; 2) recommends ways in which those needs may be met; and 3) establishes criteria and standards for health-related activities which require Certificate of Need review. The effective dates of the *Fiscal Year 2009 Mississippi State Health Plan* extend from September 1, 2008 until superseded by a later *Plan*.

The MSDH considered the health needs of the state, consulted with health provider associations and other health-related agencies of state government, and determined through public meetings and public comments the priority health needs of Mississippi for Fiscal Year 2009. These needs are as follows:

• Disease prevention, health protection, and health promotion

- Health care for specific populations, such as mothers, babies, the elderly, the indigent, the uninsured, and minorities
- Implementation of a statewide trauma system
- Health needs of persons with mental illness, alcohol/drug abuse problems, mental retardation/developmental disabilities, and/or handicaps
- Availability of adequate health manpower throughout the state
- Enhanced capacity for detection of and response to public health emergencies, including acts of bioterrorism.

Section 41-7-191, Mississippi Code 1972 Annotated, as amended, requires Certificate of Need (CON) approval for the establishment, relocation, or expansion of health care facilities. The statute also requires CON approval for the acquisition or control of major medical equipment and for the change of ownership of defined health care facilities unless the facilities meet specific requirements.

This *Plan* provides the service-specific CON criteria and standards developed and adopted by the MSDH for CON review of health-related activities requiring such review. The Mississippi Certificate of Need Review Manual provides additional general CON criteria by which the Department reviews all applications.

102 General Certificate of Need Policies

Mississippi's health planning and health regulatory activities have the following purposes:

- To improve the health of Mississippi residents
- To increase the accessibility, acceptability, continuity, and quality of health services.
- To prevent unnecessary duplication of health resources
- To provide some cost containment

The MSDH intends to approve an application for CON if it substantially complies with the projected need and with the applicable criteria and standards presented in this *Plan*, and to disapprove all CON applications which do not substantially comply with the projected need or with applicable criteria and standards presented in this *Plan*.

The MSDH intends to disapprove CON applications which fail to confirm that the applicant shall provide a reasonable amount of indigent care, or if the applicant's admission policies deny or discourage access to care by indigent patients. Furthermore, the MSDH intends to disapprove CON applications if such approval would have a significant adverse effect on the ability of an existing facility or service to provide indigent care. Finally, it is the intent of the Mississippi State Department of Health to strictly adhere to the criteria set forth in the *State Health Plan* and to ensure that any provider desiring to offer healthcare services covered by the Certificate of Need statutes undergoes review and is issued a Certificate of Need prior to offering such services.

The State Health Officer shall determine whether the amount of indigent care provided or proposed to be offered is "reasonable." The Department considers a reasonable amount of indigent care as that which is comparable to the amount of such care offered by other providers of the requested service within the same, or proximate, geographic area.

The MSDH may use a variety of statistical methodologies including, but not limited to, market share analysis or patient origin data to determine substantial compliance with projected need and with applicable criteria and standards in this *Plan*.

103 Population for Planning

Population projections used in this *Plan* were calculated by the Center for Policy Research and Planning, Mississippi Institutions of Higher Learning, as published in *MISSISSIPPI*, *Population Projections for 2010*, *2015*, *and 2020*, August 2005. This plan is based on 2010 population projections. Map 1-1 depicts the state's 2010 estimated population by county.

104 Outline of the State Health Plan

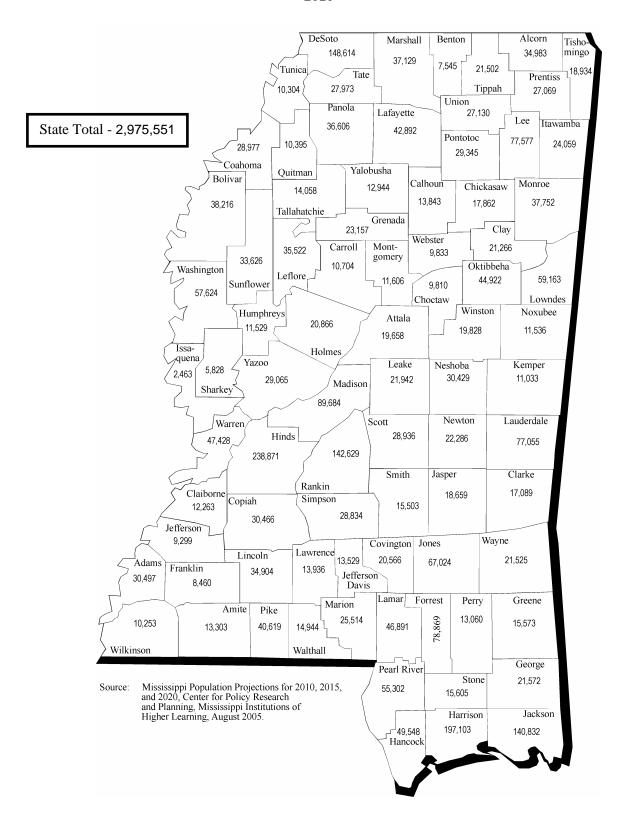
Section A of the *State Health Plan* outlines Mississippi's demographic characteristics, presents the state's health status based on vital statistics, summarizes the major health care resources, identifies the priority health needs of the state, and establishes policies and strategies to help meet the identified needs. The *Plan* also examines the shortage of health care professionals in the state.

Section B describes existing services, evaluates the need for additional services in various aspects of health care, and provides Certificate of Need criteria and standards for each service requiring CON review. These services include: long-term care, including care for the aged and the mentally retarded; mental health care, including psychiatric, chemical dependency, and long-term residential treatment facilities; perinatal care; acute care, including various types of diagnostic and therapeutic services; ambulatory care, including outpatient services and freestanding ambulatory surgical centers; comprehensive medical rehabilitation; home health services; and end stage renal disease facilities.

Section C contains a glossary of terms and phrases used in this *Plan*.

Section D contains Guidelines for the Operation of Perinatal Units (Obstetrics and Newborn Nursery).

Map 1 - 1 Population Projections 2010



		·

CHAPTER 2 MISSISSIPPI DEMOGRAPHIC PROFILE



Chapter 02 Mississippi Demographic Profile

This section provides descriptive and statistical information on the demographic characteristics of Mississippi according to the 2000 Census, 2005-06 population estimates by the U.S. Census Bureau, Mississippi State Department of Health Vital Statistics. These current population estimates are for historical trend and comparison purposes with the 2010 population projections as well as other states and are not used in determination of need projections or any other population based estimates or projections in the State Health Plan.

100 Population

According to the 2006 U.S. Census Estimate, Mississippi had 2,910,540 people dispersed in 82 counties and 296 incorporated cities, towns, and villages. This is up slightly from the 2005 estimated population of 2,908,496. While 50.4 percent of the people live in one of the incorporated municipalities, 51.2 percent live in areas classified as rural by the Census Bureau. Only 19 percent (19.5) of the people live in a city with a population of 25,000 or more, and only 35.4 percent in a city of 10,000 or more. The state has four metropolitan statistical areas (MSAs) completely within its borders: Gulfport-Biloxi (Hancock, Harrison, and Stone counties); Pascagoula (Jackson and George counties); Jackson (Hinds, Madison, Rankin, Copiah, and Simpson counties); and Hattiesburg (Forrest, Lamar, and Perry counties). In addition, four Mississippi counties (DeSoto, Marshall, Tate, and Tunica) are included in the Memphis MSA.

The 2006 Census Estimate reports that the state's gender composition was 48.4 percent male and 51.6 percent female. The racial composition¹ was 60.9 percent white, 37.1 percent black, 1.8 percent Hispanic and 1.3 percent other races. The median age is 35.3 years and persons aged 65 or older made up 12.4 percent of the population. These data are reflected in Table 2-1.

Table 2 - 1
Population by Gender and Race
2006

	2006 Cens	us Estimate ¹ :	2,910,540	
Whites	1,771,596 Blacks	1,080,796 Hispanics	53,381 Other ²	37,150
Males	872,022 Males	508,876 Males	30,537 Males	18,275
Females	899,574 Females	571,920 Females	22,844 Females	18,875
	Estimated Population	on Over Age 65:	362,172	
Whites	266,987 Blacks	88,200 Hispanics	2,890 Other	4,095
Males	110,326 Males	33,161 Males	1,274 Males	1,707
Females	156,661 Females	55,039 Females	1,616 Females	2,388

¹ The sum of the race groups adds to more than the total population because individuals may report more than one race. There were 20,998 individuals reporting two or more races which constituted .72% of the population.

² Other includes American Indian and Alaska Native, Asian, and Native Hawaiian and Other Pacific Islander. Source: U.S. Census Bureau, 2006 Population Estimates

101 Housing

The 2000 Census reported 1,161,953 housing units in Mississippi and an average occupancy of 2.45 persons per unit. By contrast, in 1990 there were 1,010,423 housing units, with an average occupancy of 2.55 persons. The average household size in 2000 was 2.63 persons; the average family size 3.14. Although there has been marked improvement in income, education, and housing, Mississippi remains well below the national average in these areas.

102 Employment

Employment decreased from 1,249,700 in 2004 to 1,237,300 in 2005 (annual average), a one percent decrease, according to the Mississippi Department of Employment Security. This figure includes all Mississippi residents who are employed, whether the employment is within Mississippi or out of state. The average civilian labor force, which includes all residents of the state who are working or seeking employment, was 1,334,400 in 2005. An average of 106,000 Mississippi residents were seeking employment during the year, for an average unemployment rate of 7.9 percent, a 25.4 percent increase from the 6.3 rate reported in 2004.

103 Income

Mississippi ranked 49th among the states in per capita income and 48th in median family income, according to the 2000 Census. In 1999, the per capita income was \$16,257, while the national average was \$21,690. The median family income was \$39,266, more than \$10,000 less than the \$49,507 for the United States..

104 Education

According to the 2000 Census, high school graduation rates in Mississippi rose to 74.3 percent in 2000 from 64.3 percent in 1990, a gain of ten points, although the state is below the national average of 81.6 percent. Approximately 18.6 percent of Mississippians over 25 years of age hold a bachelor's degree or higher, compared to 25.1 percent for the United States.

CHAPTER 3 HEALTH STATUS OF MISSISSIPPI POPULATION

Chapter 03 Health Status of Mississippi Population

The State Health Plan serves as a resource in helping to improve the health status of the people of the state. One of the first steps toward achieving this objective is to establish a base line of data to determine the current health status of the people. No universally accepted definition of "health" exists. The World Health Organization defines health as. . . "a state of complete physical, mental, and social well being; not merely the absence of disease or infirmity". This definition implies that everyone, including the ill or disabled, should have the opportunity to live up to his or her own potential.

In assessing of the health status of Mississippians, the *State Health Plan* focuses on mortality, natality, and morbidity factors. Where data are available, the *Plan* contrasts Mississippi data to the United States. The *Plan* also discusses significant variations within the state by age, race, sex, or geographic area. The Office of Health Informatics of the Mississippi Department of Health (MDH) compiles the relevant information for this chapter. In most cases, 2004 statistics are the most current available.

100 Natality Statistics

100.01 Live Births

Mississippi experienced a 1.2 percent increase in live births from the previous year. In 2004, live births numbered 42,809 compared to 42,321 registered in 2003. Of these, 55.0 percent (23,524) were white and 45.0 percent (19,285) were nonwhite. Table 3-1 provides birth data for the last five years.

A physician attended 97.6 percent of all in-hospital live births delivered in 2004 (41,783). Nurse midwife deliveries accounted for 837 live births, an increase of 8.1 percent from the 774 reported in 2003. The nurse midwife deliveries were 1.8 percent (417) for whites and 2.2 percent (420) for nonwhites.

Almost 98 (97.5) percent of expectant mothers received some level of prenatal care in 2004. More than 12 percent (5,359) were in the second trimester before receiving care and 1.7 percent (720) were in the third trimester. These proportions have not changed significantly since the 1980's. White mothers usually receive initial prenatal care much earlier in pregnancy than do nonwhites.

More than 99 percent of the live births occurred to women 15 to 44 years age. Births to unmarried women made up 48.3 percent (20,684) of all live births in 2004; of these, 69.9 percent (14,465) were nonwhite. Mothers under the age of 15 gave birth to 177 children; 83.6 percent (148) were nonwhite.

Gender ratios of live births have remained unchanged for several years. In 2004, 51.0 percent (21,846) of the births were male and 49.0 percent (20,963) female. September, December, and August were the peak months for births in 2004.

The birth rate in 2004 was 14.7 live births per 1,000 population; the fertility rate was 68.3 live births per 1,000 women aged 15-44 years. Table 3-1 and Figures 3-1 and 3-2 provide information on birth and fertility rates by race for the past five years.

The MDH uses birthweight and gestational age obtained from birth certificates to monitor fetal development. Low birthweight—less than 5.5 pounds (2,500 grams) at birth, and prematurity—gestation age less than 37 weeks, are factors relating to inadequate prenatal care, poor nutrition, lack of formal education, abject socioeconomic status, smoking, alcohol or drug abuse, and age of the mother. In 2004, 21.9 percent of births were either low birthweight or premature. These indicators differ markedly by race of the mother. Low birthweight was 74.7 percent higher among nonwhite mothers: 8.7 for whites, against 15.2 percent for nonwhites. The rate of births that were either low birthweight or premature was 42.7 percent higher among nonwhite mothers (14.3 percent for whites versus 20.4 percent for nonwhites). National studies have shown that teenagers are more likely to deliver low birthweight babies, and such is the case in Mississippi. In 2004, 13.7 percent of the births to teenagers were low birthweight, and 18.2 percent were premature. The low birthweight rate for white teens was 11.0 percent compared to a rate of 15.7 percent for nonwhites, creating a difference of 42.7 percent.

A total of 497 congenital malformations were reported in 2004 for a rate of 11.6 per 1,000 live births. Other musculoskeletal/integumental anomalies was the malformation category most frequently reported at 24.5 cases per 10,000 live births, followed by polydactyly/syndactyl/ adactylia at 18.5, and malformations of the heart at 10.3. Since 1980, malformation of the musculoskeletal system remains at, or near, the top of the anomalies reported at birth in Mississippi. The rates were 19.6 cases per 10,000 live births for whites and 30.6 for nonwhites, a difference of 56.1 percent. It should be noted that congenital anomalies are not well reported in the birth certificate. Many of these are not detected for months or even years after birth. The birth defect registry, currently being implemented, will provide a much more accurate assessment of the incidence of congenital anomalies.

Table 3 - 1 Live Births, Birth Rates, and Fertility Rates 2000-2004

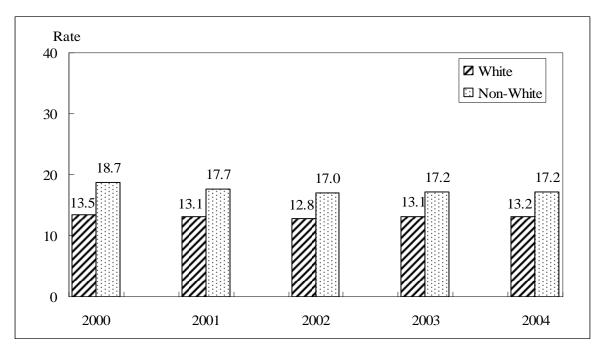
	2000	2001	2002	2003	2004
Live Births	44,075	42,277	41,511	42,321	42,809
Percent Change	3.3	(4.1)	(1.8)	2.0	1.2
White	23,540	22,798	22,620	23,118	23,524
Non-White	20,535	19,479	18,891	19,203	19,285
Birth Rates ¹	15.5	14.9	14.5	14.7	14.7
White	13.5	13.1	12.8	13.1	13.2
Non-White	18.7	17.7	17.0	17.2	17.2
Fertility Rates ²	69.4	66.6	65.7	67.8	68.3
White	65.0	63.0	63.0	65.4	66.1
Non-White	75.2	71.4	69.2	70.9	71.1

¹ Live Births per 1,000 total population

Source: Vital Statistics Mississippi, 2004, Mississippi Department of Health, Office of Health Informatics

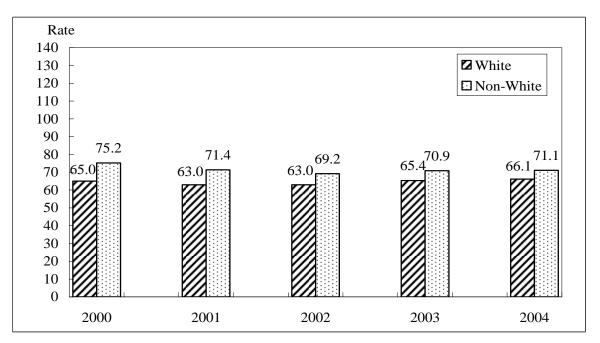
² Live Births per 1,000 females, 15 to 44 years old

Figure 3 - 1 Birth Rates, Mississippi 2000 to 2004 (Live Births per 1,000 Population)



Source: Vital Statistics Mississippi, 2004, Mississippi Department of Health, Office of Health Informatics

Figure 3 - 2
Fertility Rates, Mississippi 2000 to 2004
(Live Births per 1,000 Population)



Source: Vital Statistics Mississippi, 2004, Mississippi Department of Health, Office of Health Informatics

100.02 Babies Born to Mothers-At-Risk

Seventy-four percent of the live births in 2004 were associated with "at risk" mothers—31,673 of the 42,809 total births, according to the Mississippi Department of Health. The top ten counties for percentage of those born to mothers-at-risk are: Jefferson, Claiborne, Sunflower, Sharkey, Humphreys, Coahoma, Quitman, Holmes, Leflore and Tunica. "At risk" factors include mothers who are and/or have:

- under 17 years of age or above 35 years of age;
- unmarried;
- completed fewer than eight years of school;
- had fewer than five prenatal visits;
- begun prenatal care in the third trimester;
- had previous terminations of pregnancy; and/or
- a short inter-pregnancy interval (prior delivery within 11 months of conception for the current pregnancy).

Mississippi experiences the highest percentages of births to teenagers in the nation, at 15.7 percent of all live births—a total of 6,716 children in 2004, a decrease from the 6,769 reported in 2003 (16.0 percent) of live births.

101 Mortality Statistics

101.01 Fetal Deaths

In 2004, Mississippi reported 419 fetal deaths, an increase from 417 reported in 2003, and from the 394 reported in 2002. The fetal death rate for nonwhites has been more than double that of whites for the past several years and in 2003 it continued, with 14.3 per 1,000 live births for nonwhite compared to 6.1 for whites.

Mothers age 40-44 had the highest fetal death ratio at 24.8 per 1,000 live births, followed by mothers aged 15-19, with a rate of 15.3. Next were mothers aged 20-24, having a rate of 9.4. The MDH requires the reporting of fetal deaths with gestation of 20 or more weeks or fetal weight of 350 grams or more.

101.02 Maternal Deaths

Maternal mortality refers to death resulting from complications of pregnancy, childbirth, or the puerperium within 42 days of delivery. Eleven such deaths were reported during 2004, an increase from seven reported in 2003. Some health care professionals believe that maternal deaths are under-reported.

101.03 Infant Deaths

Mississippi experienced 417 infant deaths—children less than one year of age—during 2004, with 273 of those (65.5 percent) to non-white infants. The total included 256 neonatal deaths (within the first 27 days) and 202 post-neonatal deaths (28 days to less than one year).

Disorders relating to short gestation and unspecified low birthweight (79); congenital malformation, deformity, and chromosomal abnormalities (72); sudden infant death syndrome (71); bacterial sepsis of newborn (12); and pulmonary hemorrhage originating in the perinatal period (12) constituted the five leading causes of infant deaths, 59.0 percent of all infant deaths, in Mississippi during 2004. Table 3-2 presents the number of infant deaths and death rates for selected causes by race.

Approximately 63 percent of the neonatal deaths were from disorders relating to short gestation and unspecified low birthweight (79), congenital anomalies (46), and bacterial sepsis of newborn (18), sudden infant death syndrome (12), and pulmonary hemorrhage originating in the perinatal period (12). Fifty-nine percent of the post-neonatal deaths were related to sudden infant death syndrome (59), congenital anomalies (26), and accidents (10).

101.04 Infant Mortality Rate

Overall, the infant mortality rate in Mississippi has declined since 1980, although there have been variations from year to year. Figure 3-3A shows the year 2004 mortality rate for nonwhite infants at more than twice that for white infants--14.2 deaths per 1,000 live births to 6.1 for whites. This difference is comparable to national figures. Many researchers believe that inadequate prenatal care among nonwhite mothers accounts for much of the disparity, as deficient care often results in low birthweight.

In the five-year period 2000 to 2004, 37 counties in Mississippi had five-year average infant mortality rates above the five-year state average of 10.4 per 1,000 live births. None of the ten counties with the highest average infant mortality rates for the last five years had lower rates of live births to mothers-at-risk than did the state at large. Tallahatchie County reported the highest percentage (25.7) of live births to teenagers and Issaquena County reported the highest percentage (28.6) of low birthweight infants. Table 3-3 lists the ten counties with the highest average infant mortality rates for this period and which accounted for 7.5 percent of the state's total live births in 2004. Table 3-4 presents 2004 data for these counties contrasted with the state.

Table 3 - 2
Deaths and Rates for Infants Under One Year
Selected Causes by Race
2004

Area		Number		Rate ¹		
Alta	Total	White	Non-White	Total	White	Non-White
All Causes	417	144	273	9.7	6.1	14.2
Disorders Relating to Short						
Gestation and Low Birthweight	79	22	57	1.8	0.9	3.0
Congenital Anomalies	72	38	34	1.7	1.6	1.8
Sudden Infant Death Syndrome	71	32	39	1.6	1.4	2.0
Pulmonary Hemorrhage Originating						
in Perinatal Period	12	0	12	0.3	0	0.6
Bacterial Sepsis	12	4	8	0.3	0.2	0.4
Maternal Complications of						
Pregnancy	11	3	8	0.2	0.1	0.4
Gastritis, Duodenitis, and						
Noninfective Enteritis and Colitis	10	2	8	0.2	0.1	0.4
Respiratory Distress Syndrome	10	0	10	0.2	0	0.5
Accidents	10	3	7	0.2	0.1	0.4
Diseases of Circulatory System	8	2	6	0.2	0.1	0.3
Neonatal Hemorrhage	8	2	6	0.2	0.1	0.3
Neonatal Necrotizing Enterocolitis	7	2	5	0.2	0.1	0.3
Influenza and Pneumonia	7	1	6	0.2	< 0.1	0.3
Septicemia	6	1	5	0.1	< 0.1	0.3
Chronic Respiratory Disease						
Originating in the Perinatal Period	5	0	5	0.1	0.0	0.3
Intrauterine Hypoxia and Birth						
Asphyxia	4	3	1	0.1	0.1	0.1
Assault (Homicide)	4	2	2	0.1	0.1	0.1
Atelectasis	4	2	2	0.1	0.1	0.1

¹Rate per 1,000 live births

Source: Vital Statistics Mississippi, 2004, Mississippi Department of Health, Office of Health Informatics

Figure 3 - 3 Mortality Rates Among White and Nonwhite Infants, Mississippi 2000 to 2004

3A Infant Mortality

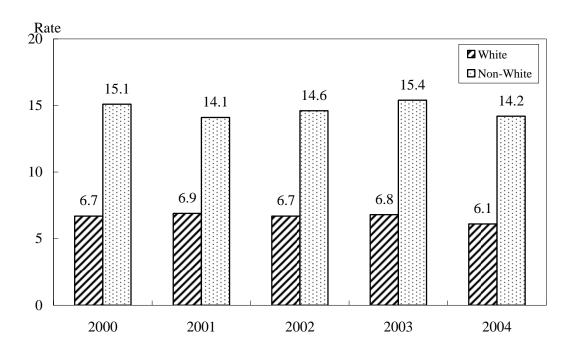


Figure 3B Neonatal Mortality

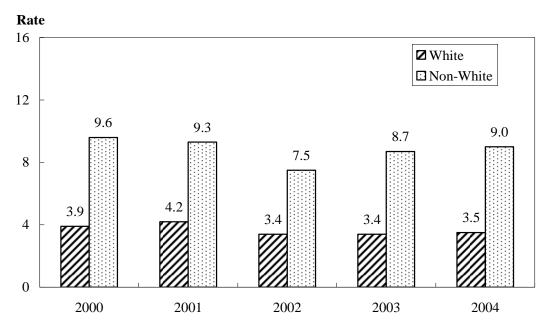
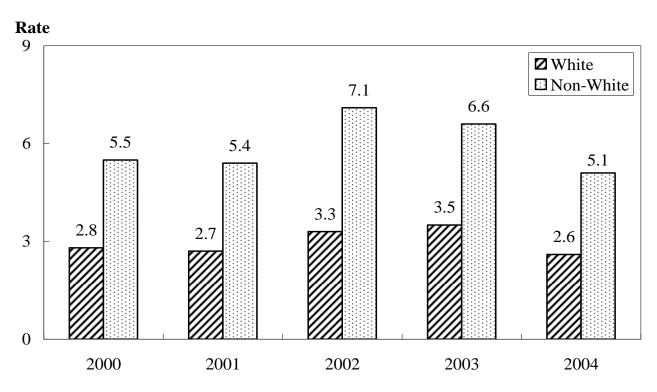


Figure 3C Post-Neonatal Mortality



Figures 3B and 3C show the trend of neonatal mortality and post-neonatal mortality for the past five years. In 2004 nonwhite infants had a neonatal mortality rate of 9.0 deaths per 1,000 live births, and white infants had a rate of 3.5 deaths per 1,000 live births. The post-neonatal mortality rate was 5.1 for nonwhite infants and 2.6 for white infants.

Table 3 - 3 Mississippi Counties Experiencing the Highest Infant Mortality Rate 2000 to 2004 (5-Year Average)

	Rate ¹				
State/County	Total	White	Non-White		
Mississippi	10.4	6.7	14.8		
Noxubee	18.5	4.5	22.5		
Coahoma	18.4	6.9	20.6		
Kemper	18.0	10.1	21.4		
Humphreys	17.7	6.3	19.9		
Sunflower	17.2	9.2	19.0		
Leflore	16.9	4.7	20.2		
Tunica	16.8	13.6	17.4		
Clay	16.1	5.8	21.2		
Claiborne	15.7	14.5	15.8		
Scott	15.2	12.7	18.5		

¹Rate per 1,000 births

Source: Vital Statistics Mississippi, 2004, Mississippi Department of Health, Office of Health Informatics

101.05 Deaths and Death Rates

There were 27,748 deaths reported in 2004, for a death rate of 9.6 per 1,000 population. The largest proportion of deaths occurred among whites aged 65 and older, at 48.9 percent (13,579) of the total. Non-whites in the same age group accounted for 18.3 percent (5,068).

Age-adjusted death rates allow comparisons between populations of differing age distributions. For the purpose of the *State Health Plan*, the age-adjusted death rate is based on the United States population in 2000. Table 3-5 shows the Mississippi age-adjusted death rates for 2004. The total age-adjusted rate was 9.9 per 1,000 population: 9.4 per 1,000 whites and 11.0 per 1,000 non-whites.

Table 3 - 4
Selected Data for Counties in Mississippi Having
The Highest 5-Year Infant Mortality Rates
2004

	Births to Mothers at		D: 41 4 7	T	Low Birthweight		
		sk		Teenagers		Births	
State/County	Number	Percent	Number	Percent	Number	Percent	
Mississippi	31,673	74.0	6,716	15.7	4,973	11.6	
Noxubee	165	83.8	32	16.2	29	14.7	
Coahoma	453	89.5	113	22.3	64	12.7	
Kemper	102	80.3	16	12.6	18	14.2	
Humphreys	167	90.3	40	21.6	29	15.7	
Sunflower	416	90.4	108	23.5	61	13.3	
Leflore	477	87.7	97	17.8	67	12.3	
Tunica	164	86.8	35	18.5	24	12.7	
Clay	233	78.7	60	20.3	51	17.2	
Claiborne	144	93.5	29	18.8	22	14.3	
Scott	376	76.9	94	19.2	67	13.7	
Total	2,697	85.7	624	19.8	432	13.7	

Source: Vital Statistics Mississippi, 2004, Mississippi Department of Health, Office of Health Informatics

10

Table 3 - 5 Age-Adjusted Death Rates¹ by Age and Race in Mississippi 2004

		Number			Rate ¹	
Age Group	Total	White	Non- White	Total	White	Non- White
Total Deaths	27,748	18,689	9,059			
Crude Rates				9.6	10.5	8.1
Age Adjusted Rates				9.9	9.4	11.0
	Age Sp	ecific Deat	hs and Deat	h Rates		
Under 1	417	144	273	9.7	6.4	13.3
1-4	82	32	50	0.5	0.4	0.6
5-9	39	18	21	0.2	0.2	0.2
10-14	59	28	31	0.3	0.2	0.3
15-24	515	284	231	1.1	1.2	1.1
25-34	659	342	317	1.7	1.5	2.0
35-44	1,193	623	570	2.9	2.4	3.8
45-54	2,489	1,351	1,138	6.3	5.3	8.0
55-64	3,645	2,286	1,359	12.8	11.2	17.2
65-74	5,067	3,500	1,567	26.3	24.4	31.9
75+	13,580	10,079	3,501	84.7	84.3	85.7
Unknown	3	2	1	***	***	***

¹Deaths per 1,000 population in the specified group

Source: Vital Statistics Mississippi, 2004, Mississippi Department of Health, Office of Health

Informatics

101.06 Leading Causes of Death and Death Rates

Ten leading causes resulted in 79.1 percent of all deaths in Mississippi during 2004. Heart disease was the leading cause of death in both Mississippi and the United States. Data on the leading causes of death is presented in Table 3-6. Cardiovascular disease (CVD), principally heart disease and stroke, is the leading cause of death in Mississippi and accounted for 29.7 percent of all deaths. One in 4.1 CVD deaths occurred in Mississippians under 65 years of age. Whites have higher CVD death rates than African Americans, and men have higher rates than women.

The mortality rate for malignant neoplasms was 227.7 per 100,000 for whites and 170.1 for non-whites. Cancer of the respiratory and intra-thoracic organs was the most common cause of cancer deaths among both white and non-white males, followed by cancer of the digestive organs and peritoneum. Among females, cancer mortality varied according to race. In white females, death from cancer of the respiratory and intra-thoracic organs ranked first, followed by cancer of the digestive organs and peritoneum and then breast cancer. In non-white females,

cancer of the digestive organs and peritoneum ranked first, followed by cancer of the respiratory and intra-thoracic organs and then breast cancer.

The ratio of homicides for nonwhites to whites was 3.6 to 1. Whites were 1.3 times more likely to die from malignant neoplasms than nonwhites and 3.7 times more likely to die from emphysema and other chronic obstructive pulmonary diseases than were non-whites. The death rate for the ten leading causes was more than 35.4 percent higher in the white population than the non-white population (8.4 and 6.2 per 1,000, respectively).

Table 3 - 6
Number of Deaths, Death Rates, Percent of Total Deaths, and
Relative Risk for the Ten Leading Causes of Death
2004

			% of	Relative
Cause of Death	Number	Death Rate ¹	Total Deaths	Risk ²
All Causes	27,748	955.8	100.0	1.0
Heart Disease	8,246	284.0	29.7	0.7
Malignant Neoplasm	5,964	205.4	21.5	0.7
Accidents	1,689	58.2	6.1	0.8
Cerebrovascular Disease	1,632	56.2	5.9	0.9
Emphysema & Other				
Respiratory Disease	1,343	46.3	4.8	0.3
Nephritis, Nephrotic Syndrome				
& Nephrosis	663	22.8	2.4	1.3
Diabetes Mellitus	658	22.7	2.4	1.4
Influenza and Pneumonia	635	21.9	2.3	0.7
Alzheimer's Disease	622	21.4	2.2	0.4
Septicemia	500	17.2	1.8	1.0
All Other Causes	5,796	199.7	20.9	1.0

¹ Per 100,000 Population

Source: Vital Statistics Mississippi, 2004, Mississippi Department of Health, Office of Health Informatics

² Rate for nonwhites/rate for whites (i.e. nonwhites vs whites)

Table 3 - 7
Five Leading Causes of Death by Age Group
And Percent of Deaths by Age Group
2004

Age				1
Group	Cause of Death	Number	Percent	Rate ¹
1 - 4	All Causes	82	100.0	0.5
_ •	1. Accidents	34	41.5	20.5
	2. Homicide	9	11.0	5.4
	3. Influenza & Pneumonia	6	7.3	3.6
	4. Congenital Anomalies	5	6.1	3.0
	5. Malignant Neoplasms	4	4.9	2.4
5 - 14	All Causes	98	100.0	0.2
	1. Accidents	58	59.2	14.0
	2. Malignant Neoplasms	9	9.2	2.2
	3. Heart Diseases	5	5.1	1.2
	4. Homicide	4	4.1	1.0
	5. Suicide	3	3.1	0.7
15 - 24	All Causes	515	100.0	1.1
	1. Accidents	270	52.4	59.9
	2. Homicide	62	12.0	13.8
	3. Suicide	49	9.5	10.9
	4. Heart Diseases	19	3.7	4.2
	5. Malignant Neoplasms	16	3.1	3.5
25 - 44	All Causes	1,852	100.0	2.3
	1. Accidents	488	26.3	61.3
	2. Heart Diseases	300	16.2	37.7
	3. Malignant Neoplasms	237	12.8	29.8
	4. Homicide	133	7.2	16.7
	5. Suicide	127	6.9	16.0
45 - 64	All Causes	6,134	100.0	9.0
	1. Malignant Neoplasms	1,827	29.8	268.2
	2. Heart Diseases	1,664	27.1	244.2
	3. Accidents	406	6.6	59.6
	4. Cerebrovascular Diseases	271	4.4	39.8
	5. Emphysema & Other Respiratory Diseases	226	3.7	33.2
65 &	All Causes	18,647	100.0	52.8
Over	1. Accidents	6,252	33.5	1,771.8
	2. Homicide	3,870	20.8	1,096.7
	3. Suicide	1,312	7.0	371.8
	4. Heart Diseases	1,100	5.9	311.7
	5. Malignant Neoplasms	616	3.3	174.6

¹Deaths from All Causes per 1,000 Population: From Specific Causes per 100,000 Population Source: *Vital Statistics Mississippi*, 2004, Mississippi Department of Health, Office of Health Informatics

Table 3-7 shows the five leading causes of death by age groups. Accidents were the leading cause of death for individuals less than 45 years of age; while malignant neoplasms led for individuals aged 45-64, followed by heart disease, which was also the leading cause of death for individuals aged 65 and older, followed by malignant neoplasms. National death rates from heart disease vary substantially by race and sex, with higher rates among men.

In the 15-24 year age group, 74.0 percent of all deaths were from external causes: accidents, homicide, and suicide. Motor vehicle accidents were associated with 53.7 percent of all deaths from accidents and were the primary cause of accidental death among all age groups, except those under age one. The mortality rate for motor vehicle accidents was highest among the nonwhite male population.

102 Morbidity Statistics

The term *morbidity* is loosely interchangeable with the terms *sickness*, *illness*, and *disease* (including injury and disability). Morbidity statistics (prevalence and incidence), therefore, measure the amount of non-fatal illness or disease in the population. *Incidence* measures how rapidly new cases of a disease are developing, whereas *prevalence* measures the total number of cases, both new and long-standing, in the population. Accurate, reliable morbidity data are more difficult and costly to collect, compared to mortality data. Incidence data are available only for cancer. Prevalence data are collected for a limited number of diseases and risk factors through the Behavioral Risk Factor Surveillance System (BRFSS) survey and the Youth Risk Behavior Survey (YRBS). Hospital visit data in a limited geographic area are now being collected for asthma.

102.01 Cardiovascular Disease

Cardiovascular disease (CVD) includes coronary heart disease, stroke, complications of hypertension, and diseases of the arterial blood vessels. In addition to causing almost half of all deaths in Mississippi, CVD is the major cause of premature, permanent disability among working adults. Stroke alone disables almost 2,000 Mississippians each year. Overall, approximately nine percent of Mississippi adults (194,000 people) report having some kind of CVD, such as coronary heart disease, angina, previous heart attack, or stroke (BRFSS, 2003).

Several modifiable risk factors contribute significantly to CVD: smoking, high blood pressure, high blood cholesterol levels, diabetes, sedentary lifestyle, and being overweight/obese. Diabetes is a major independent risk factor for CVD. Seven-eighths of adult Mississippians have at least one of six risk factors, and three-fifths of the population have at least two risk factors.

Smoking is the single most important modifiable risk factor for CVD. Approximately one-fourth (24.4 percent) of adult Mississippians are current smokers (BRFSS, 2004). This figure has stayed virtually constant since 1990, though it has increased slightly in recent years. Measures of tobacco use among Mississippi high school students are comparable to national figures: 66 percent have smoked cigarettes, compared to 58 percent nationally; 25 percent have smoked cigarettes during the past month, compared to 22 percent nationally; and 12 percent have smoked cigarettes on 20 or more of the past 30 days, compared to 10 percent nationally (YRBS, 2003).

The percentage of adult Mississippians reporting a high blood cholesterol level has changed little since 1990 and currently stands at about 35 percent (BRFSS, 2003). About one-third of adult Mississippians have not had their blood cholesterol level checked within the past five years (BRFSS, 2003).

Mississippi has one of the highest rates of self-reported lack of regular exercise among U.S. adults. In 2003, 60 percent of adult Mississippians did not meet recommended guidelines for moderate physical activity; 80 percent did not meet recommended guidelines for vigorous physical activity; and 30 percent did not participate in any physical activity during the past month. Among Mississippi students, all measures of physical activity are worse (higher) than the national average: 68 percent of Mississippi high school students (87,000 out of 128,000 students) were not enrolled in a physical education class, compared to 44 percent nationally; 77 percent did not attend a physical education class daily, compared to 72 percent nationally; and 47 percent did not participate in vigorous physical activity in the week prior to the survey, compared to 37 percent nationally (YRBS, 2003).

102.02 Obesity

Mississippi has had the highest rates of adult overweight and obesity in the nation for many years, and the rates have climbed steadily since 1990. No indication exists that these upward trends will level off any time soon. Overweight is defined as a body mass index (BMI) of 25 to 29.9, and obese is defined as a BMI of 30 or above. In 2005, 65 percent of adult Mississippians reported themselves as overweight or obese (BRFSS, 2004).

Among public high school youth, the problem is similar. The frequency of overweight students in Mississippi is higher than the national average: 16 percent of Mississippi students are overweight, compared to 12 percent nationally. An additional 16 percent of Mississippi students are at risk of becoming overweight, compared to 15 percent nationally (YRBS, 2003). Mississippi ranks number two (second highest) in the nation for rates of overweight in high school students (YRBS, 2003). Overweight and obesity have become one of the state's most important and pressing public health problems, and the high and increasing rate of diabetes in the state is largely a consequence of the increasing rate of obesity.

102.03 Hypertension

Hypertension (high blood pressure) is a major risk factor for coronary heart disease (CHD) and heart failure, and it is the single most important risk factor for stroke. The high (and rising) prevalence is very likely an important reason for the high CHD and stroke mortality rates in the state. Mississippi is one of 11 states in the southeast region of the U.S. known as the "Stroke Belt"; this region has for at least 50 years had higher stroke death rates than other U.S. regions.

In 2005, 33.2 percent of adult Mississippians had hypertension (BRFSS, 2004). This also is an important and serious public health problem in Mississippi--not only because of the high frequency of this condition in the population, but also because of the many problems related to treatment and control. Studies elsewhere have shown that many patients with hypertension are not receiving treatment, for various reasons, and that many of those who are being treated are not getting their blood pressures adequately controlled.

102.04 Diabetes

The 2004 prevalence of diabetes in Mississippi was 9.5 percent; the state's prevalence ranked third in the nation in 2004 (most recent national comparisons available), with a rate about 37 percent higher than the national average of seven percent. Diabetes is the primary cause of macrovascular disease, stroke, adult blindness, end-stage renal disease, and non-traumatic lower extremity amputations. Diabetes is also an important risk factor for coronary heart disease, stroke, and various complications of pregnancy.

102.05 Asthma

Asthma is the sixth-ranking chronic condition in the nation and one of the most common chronic diseases in children. It is the number one cause of school absences caused by a chronic condition. Mississippi currently has no tracking systems in place for documenting actual asthma cases; the best estimates at this time are extrapolated from national estimates. In 2004, 12 percent of adult Mississippians had a history of asthma; of these, seven percent still had asthma.

Recently the MDH began collecting hospital visit data for asthma in the three-county Jackson metropolitan area (Hinds, Madison, and Rankin counties); statewide data are yet to be collected. These data show marked white/nonwhite disparities at all ages. The overall prevalence rate of unduplicated hospital visits for asthma in 2003 was 961 per 100,000 (crude) and 943 per 100,000 (age-adjusted). Nonwhite females had the highest age-adjusted rate, 2.7 times that of white females. Nonwhite males had an age-adjusted rate 3.7 times that of white males.

102.06 Cancer

Each year, more than 15,000 Mississippians are diagnosed with cancer. Cancer caused 5,964 deaths to Mississippians during 2004. Lung cancer is the most common cause of cancer death; much of this cancer is due to cigarette smoking.

103 Communicable Diseases

103.01 Tuberculosis

The state reported 103 new cases of tuberculosis in 2005, with a new case rate of 3.5 per 100,000 population. Approximately 84.5 percent (N=87) of the new cases were pulmonary tuberculosis. Tuberculosis was diagnosed three times as frequently in males as females (75 males vs. 28 females). Of the 103 reported cases, 65 (63 percent) were non-white; 38 (36.9 percent) were white.

Although Mississippi has historically exceeded the national new-case rate of tuberculosis each year, assertive intervention and management have resulted in declining cases and case rates below the national average for the past five consecutive years. Mississippi is the only southern state to have reached the CDC's Advisory Committee goal for the elimination of tuberculosis by reducing the new-case rate to 3.5 per 100,000 population.

103.02 Other Communicable Diseases

Table 3-8 lists the reported cases of selected communicable diseases for 2003-2005. **Sexually transmitted diseases** remain a public health problem in Mississippi, although syphilis rates have decreased in recent years. A total of 47 cases of early syphilis were reported in 2005, a decrease from the 57 cases reported in 2004. Mississippi's case rate has historically been several times higher than the national rate, but remains below the national rate for the fifth year. The state had 7,170 cases of gonorrhea reported in 2005. The 21,258 chlamydia infections shown on Table 3-8 are the results of an expansion of testing statewide that began in 2004.

Acquired Immunodeficiency Syndrome (AIDS) received designation as a legally reportable disease in July 1983. By 1990, AIDS had become the tenth leading cause of death in the United States. Individuals engaging in certain risky behaviors have greater risk of contracting the Human Immune-deficiency Virus (HIV) – the virus that causes AIDS. These behaviors include sharing needles and/or syringes, having unprotected sex (anal, oral, or vaginal), having multiple sex partners, having a history of sexually transmitted diseases, abusing intravenous drugs, and having sex with a person engaged in one of these risky behaviors. There were 577 new cases of HIV Disease (HIV infections with or without AIDS and AIDS) reported in 2005.

Hepatitis A is caused by a virus primarily transmitted between individuals through fecal or oral contact or through oral contact with items contaminated by infected human fecal waste. Potential contributing factors include poor personal hygiene, poor sanitation, overcrowding, and fecal contamination of food and water. Another form of hepatitis, **Hepatitis B**, is transmitted by percutaneous or permacosal exposure to infected blood or blood products, sexual intimacy, and inutero maternal-infant contact. The **Hepatitis C** virus is transmitted through percutaneous or permacosal exposure to infected blood, e.g. shared needles. There were 19 reports of Hepatitis A, 53 reports of Hepatitis B, and 17 reports of Hepatitis C in Mississippi during 2005.

Meningitis is an inflammation, usually due to infection of the pia-arachnoid and the fluid it contains. Infecting agents include viruses, bacteria, fungi, or parasites. The disease involves both the brain and the spinal cord; and in bacterial meningitis, the outcome is potentially fatal. Meningitis is more common in the first year of life. Infants, less than one year old, have an incidence rate 6.5 times higher than children one to four years old and 38 times higher than children five to nine years old.

Viral Meningitis, as the name suggests, is caused by a virus. It is usually self-limiting and seldom fatal. The incidence of meningitis usually peaks in the late summer and fall. Cases of meningitis decreased from 94 in 2004 to 74 in 2005.

Salmonellosis is an infection caused by the ingestion of organisms from the *Salmonella* species. Symptoms of the disease are severe diarrhea, cramps, and fever. The MDH received 904 reports of salmonellosis cases in 2005.

Shigellosis has symptoms and modes of transmission similar to salmonellosis. The Mississippi State Department of Health received 105 reports of shigellosis cases in 2005.

Table 3 - 8 Reported Cases of Selected Communicable Diseases 1 2003-2005

Diseases	2003	2004	2005
Sexually Transmitted Diseases			
	40	5.77	47
Primary and Secondary (Infectious) Syphilis	40	57	47
Chlamydia	12,193	18,863	21,258
Gonococcal Infections	6,328	7,162	7,170
HIV Disease	452	607	577
<u>Viral Hepatitis</u>			
Type A	16	24	19
Type B, Acute Viral	110	104	53
Type C, Acute Viral	49	29	17
Type C, Acute Vitai	49	29	1 /
Enteric Diseases			
Salmonellosis	1,043	911	904
Shigellosis	174	54	105
Campylobacter Disease	109	114	94
Central Nervous System Diseases and Other Invasive I	<u>Diseases</u>		
Viral Meningitis	79	94	74
Invasive Meningococcal Infections	24	20	6
Invasive Haemophilus Influenza, Type B	2	0	0
Other Diseases			
Rocky Mountain Spotted Fever	30	32	18
Animal Rabies (bats only)	4	11	5

¹ This data reflects the most current, updated information available as of June 8, 2006. Additionally, the data reflect only confirmed cases and may differ from previously reported provisional data.

Source: Office of the State Epidemiologist, June 2006, Mississippi Department of Health

104 Occupational Injuries and Illnesses

The Mississippi Worker's Compensation Commission produces an annual report on work place injuries and illnesses using information compiled from accident report forms that employers must submit to the Commission. The report shows that work-related injuries and illnesses place significant demands on industry. Such information helps industry to focus on safe work practices and injury prevention through the implementation of safety programs.

Statistical highlights of the Commission's 2004 Annual Report of Occupational Injuries and Illnesses (most recent available) are as follows:

- During 2004, 73 employees suffered fatalities.
- Employees sustained 13,197 work-related injuries or illnesses that resulted in absence from work for six or more work days during 2004.
- Injuries to females were reported less frequently than males, with 5,178 claims (39.2 percent).
- Strains remained the most common type of injury, with 4,283 claims (32.5 percent).
- Pain in the lower back (the part of the body most often affected) resulted in 1,907 claims (14.5 percent).
- Hinds County had the highest number of reported occurrences with 1,741 claims (13.2 percent).
- Injuries or illness associated with lifting accounted for 2,030 claims (15.4 percent).
- Major injuries or illnesses occurred on Monday more than any other day of the week with 2,511 claims (19.0 percent). August reports exceeded other months with 1,256 claims (9.5 percent), followed by October with 1,225 claims (9.3 percent) and March with 1,222 (9.3 percent).
- Controversial claims totaled 5,285 or 40.0 percent of claims filed.
- Insurance carriers and self-insurers paid a total of \$282,226,778 in 2004: \$149,198,396 by insurance companies and \$133,028,382 by self-insurers.

The top five industries reporting work-related injuries and illnesses during 2004 were:

Table 3 - 9 Industries Reporting Work-Related Injuries 2004

Industry	Number of Job-Related Injuries/Illnesses	Percentage of Total
Manufacturing	2,797	21.2
Services	2,781	21.1
Retail Trade	1,510	11.4
Construction	1,001	7.6
Transportation, Utilities	864	6.6

Source: Mississippi Worker's Compensation Commission Annual Report of Occupational Injuries and Illnesses, 2004

105 Expectation of Life at Birth

Statistics show that the average life expectancy of a Mississippi baby born between 1999 and 2001 is 73.8 years. Life expectancy increased by 0.7 years during the previous decade. Racial differences in life expectancy have decreased, but differences in the life expectancy of the sexes have widened each decade.

White females have the longest life expectancy, while non-white males have the shortest. A white female can expect to live about 16 percent longer than a non-white male, a difference of more than eleven years. If these rates prevail throughout their lifetimes, almost 95 percent of white females will reach age 50, compared to only 85 percent of non-white males.

105.01 Natural Increase

Natural increase (the excess of births over deaths) added an estimated 15,061 persons to Mississippi's population during 2004. The rate of natural increase for the year was 5.2 persons per 1,000 estimated population. Natural increase has declined since 1980, when the rate was 9.6 persons per 1,000 estimated population, although this decline has fluctuated at times. In 2004 the rate of natural increase in the state was 2.7 persons per 1,000 estimated white population and 9.1 persons per 1,000 estimated non-white population.

106 Minority Health Status

Compared to all other ethnic groups, the *American Medical News* reports that African Americans experience higher rates of illness and death from virtually every health condition--from asthma to cancer to diabetes. African Americans in Mississippi face substantially higher rates of teen pregnancy, births to unmarried mothers, infant mortality, and other health status indicators than do

white Mississippians. Some disparities which impact health care include economic and geographic factors.

Mississippi ranked 50th among the states in median family income at \$39,520 in 2001 inflation-adjusted dollars. Sixteen percent of Mississippi families live below the poverty level, compared to 9.2 percent for the United States. Poverty dictates a standard of living that diverts all income to the essential needs of food, clothing, and shelter; therefore, it is difficult for the impoverished to afford good quality health care.

Officials estimate that 22 percent of Mississippians have no health insurance. Across all ethnic groups, lack of insurance results in weak connections to health care services. Uninsured persons, in fair or poor health, visit physicians less often than their insured counterparts; they are less likely to receive care needed to manage chronic conditions such as diabetes or high blood pressure. Uninsured children and adults are less likely to receive preventive health services or care for acute conditions.

The frequently cited explanation for the disparity in health care for African Americans is lack of access to quality health care. The Henry J. Kaiser Family Foundation commissioned a synthesis of the literature on *Racial and Ethnic Differences in Access to Medical Care* in 1999. For most uninsured persons, low incomes and unemployment make insurance coverage unaffordable without substantial financial assistance. Overall, 57 percent of the uninsured are poor or near poor, with family incomes below 200 percent of the poverty level.

Rural areas, particularly those with a high concentration of poor blacks, often have very few medical resources. This fact further limits access to primary health care. As of April 2006, 75 counties or portions of counties were designated as health professional shortage areas for primary medical care.

Minorities are also under-represented in the health professions. Many medical schools have taken steps to increase minority representation. According to the Agency for Healthcare Research and Quality, *Strategies to Reduce Health Disparities*, 2001 Conference, Louisiana and Mississippi applications for minorities to enter medical schools declined 17 percent (2.3 times more than the national average). Even more alarming is that the percentage of applicants accepted declined 27 percent (seven times that of the national average). There was also a drop in minority matriculation by 26 percent (six times greater than the national average).

In licensing year 2006 (FY 2005), only 7.6 percent of Mississippi's total active physicians were black and 6.5 percent were Asians. Based on an estimated non-white population of 1,159,565 (38.9 percent of the total 2010 projected population), the state has one minority physician for every 1,243 non-white persons. Considering black physicians only, there is one black physician for every 2,814 non-white persons; 283 or 68.6 percent, of the state's black physicians were primary care physicians.

Key health problems across the life span of blacks in Mississippi include:

Infant Years: Infant Mortality

Childhood Years: Accidents

Cancer Dental Health Poor Nutrition

Teenage/Young Adult Years: Teenage Pregnancy

Drugs

Motor Vehicle Accidents

Mature Adult Years Homicide

Accidents

Elderly Years: Heart Disease

Stroke

Hypertension Diabetes Cancer

CHAPTER 4 PRIORITY HEALTH NEEDS



Chapter 04 Priority Health Needs

An assessment of Mississippi's health care system reveals gaps and unmet needs in several areas. The MDH has identified the following priority health needs for Mississippi:

- Disease prevention, health protection, and health promotion
- Health care for specific populations, such as mothers, babies, the elderly, the indigent, the uninsured, and minorities
- Implementation of a statewide trauma system
- Health needs of persons with mental illness, alcohol/drug abuse problems, and/or mental retardation/developmental disabilities
- Availability of adequate health manpower throughout the state
- Enhanced capacity for detection of and response to public health emergencies, including acts of bioterrorism.

100 Disease Prevention, Health Protection, and Health Promotion

Many of the health problems that plague Mississippians are the result of the state's social, economic, and educational conditions. Mississippi has the second lowest per capita and family income in the nation. Information from the 2000 U.S. Census showed that the state ranks below the national average in the percentage of its population who are high school graduates and college graduates. Mississippi continues to lead the nation in infant death rate, teenage pregnancy, births to unwed mothers, and sexually transmitted diseases (especially syphilis). However, with the state's improved economic situation, many of these problems are being aggressively addressed.

Ten leading causes resulted in 79.1 percent of all deaths in Mississippi during 2004, as discussed in Chapter 3. Lifestyle choices are a contributing factor to many of the leading causes of death; most of the premature death, injury, and disability in Mississippi are related to only six risk factors: tobacco use, poor diet, sedentary lifestyle, intentional and unintentional injury, drug and alcohol abuse, and sexual behavior.

Early detection and prevention efforts can greatly influence other factors. For example, a screening and treatment program for hypertension can help avoid some of the costs associated with premature death and disability due to heart disease and stroke. Other prominent factors contributing to heart disease and stroke are cigarette smoking, elevated blood cholesterol levels, diabetes, and obesity. Almost all of these factors can be averted with proper preventive measures.

Prevention costs significantly less than managing disease or disability. Mississippi's high rates of mortality and morbidity in many areas cause high costs for health and social services. Properly directed and increased expenditures for such preventive services as prenatal care, family planning services, cardiovascular disease prevention, targeted screening, and health education could help avoid greater expenditures in the future from premature births, teenage pregnancies, heart disease, stroke, accidents, tuberculosis, sexually transmitted diseases (including HIV/AIDS), and other problems. Continued and increased support in disease prevention and health promotion is a cost effective approach toward improving the health status of Mississippians.

The MDH maintains numerous programs directed toward disease prevention and health promotion. For example, its Office of Epidemiology provides a statewide surveillance program to monitor and investigate the occurrence and trends of reportable diseases and provides consultation to health care professionals and the public on communicable disease control and prevention. The immunization program provides and supports services designed to ultimately eliminate morbidity and mortality due to childhood vaccine-preventable diseases. The HIV/AIDS prevention and sexually transmitted disease programs offer treatment and drug counseling, testing, and referral services. The Office of Preventive Health directs activities in areas such as injury/violence prevention and control, physical activity, worksite health promotion, cardiovascular disease and diabetes prevention and control, school health, community health promotion, and tobacco prevention and cessation.

Chapter 7 presents more information on health promotion, health protection, and disease prevention programs administered through the MDH and other agencies.

101 Health Care for Specific Populations

101.01 Mothers and Babies

Mississippi has high rates of infant mortality, low birthweight, and teenage pregnancy. Contributing factors are late or inadequate prenatal care; unhealthy lifestyle factors such as inadequate prenatal nutrition, maternal smoking, or substance abuse; medical or congenital disorders; low socio-economic status; and low educational attainment. To combat these problems, the state must ensure that all persons receive the services necessary to prevent unplanned pregnancies and to promote healthy pregnancies and births. These services include:

- early health education to encourage teenagers to postpone sexual involvement;
- accessible family planning services to prevent unplanned pregnancies;
- comprehensive and risk-appropriate prenatal care, including medical, nursing, nutritional, educational, and social services, to ensure optimal pregnancy outcome;
- obstetrical delivery at a hospital appropriate for the level of patient risk involved; and
- regular pediatric assessments, timely childhood immunizations, and sick care for the infant to ensure a healthy start in life.

The MDH provides maternity services statewide through county health departments, targeting pregnant women whose incomes are at or below 185 percent of the federal poverty level. A Task Force on Infant Mortality assisted the MDH in developing strategies to prevent unintended pregnancies, encourage comprehensive prenatal care, implement regionalized perinatal services, and improve access to prenatal and delivery care. Special initiatives to reduce maternal and infant morbidity and mortality and identify special developmental needs of infants include:

The Perinatal High Risk Management/Infant Services System (PHRM) uses nurses, social workers, and nutritionists to provide multidisciplinary services to high-risk mothers and infants using targeted case management. This team of professionals provides risk screening

assessments, counseling, health education, home visiting, and monthly case management. The initiative is an effort to improve access to available resources, provide early detection of risk factors, allow coordinated care, and decrease low birthweight and preterm delivery.

Pregnancy Risk Assessment Monitoring System (PRAMS): PRAMS is part of the Centers for Disease Control and Prevention initiative to reduce infant mortality and low birthweight. PRAMS is an ongoing, population-based, state-specific source of information on selected maternal behaviors and experiences that occur before and during pregnancy and during a child's early infancy. The risk factor surveillance system is designed to supplement vital records, generate state specific risk factor data, and allow comparison of these data among states. This data will be used to develop, monitor and access programs designed to identify high-risk pregnancies and to reduce adverse pregnancy outcome.

The Maternal and Infant Mortality Surveillance System collects information on infant and maternal deaths to identify and examine factors associated with the death of a woman who had been pregnant or with the death of an infant. The information is compiled from a variety of sources such as medical and public health records and family interviews, and reviewed to determine if or how the death could have been prevented. These reviews are used to improve services, resources, and community support for pregnant women, infants, and their families.

Genetic Services: These services include hemoglobinopathy services (screening, education, follow-up, and treatment); clinical genetics (genetics clinics, education, and treatment); newborn screening (recently expanded to include 40 genetic disorders); Birth Defects Registry (birth defects database, registry, and tracking); and case management and provider education to more than 70 hospital nurseries, laboratories, and 120 health department clinics.

Early Hearing Detection and Intervention Program: This program is responsible for the universal newborn hearing screening program, including testing, diagnosis, tracking, and follow-up. Children identified through this program as having a hearing loss are referred to the MDH Early Intervention program for services and follow-up.

101.01.01 Maternal and Child Health Five-Year Needs Assessment

Every five years, the Maternal and Child Health Bureau requires states to conduct a needs assessment to assure the appropriateness of each state's maternal and child health (MCH) services. The FY 2005 need assessment examined state and national performance measures, MCH health status, and capacity indicators. Some priorities were continued from the previous five-year cycle; others were enhanced to better focus on current needs; and some new priorities were chosen.

The following is a list of priorities selected to improve maternal and child health services in Mississippi as a result of the 2005 MCH needs assessments:

- 1. Increase EPSDT/Preventive Health Services for children on Medicaid and SCHIP.
- 2. Decrease smoking among pregnant women.
- 3. Decrease cigarette smoking among sixth through twelfth graders.
- 4. Reduce repeat teen pregnancies for adolescents less than 18 years old.

- 5. Address child/adolescent obesity/overweight issues.
- 6. Increase oral health care and preventive services for children.
- 7. Reduce child/adolescent unintentional injuries.
- 8. Decrease unhealthy behaviors, specifically alcohol and drug use and risky sexual behavior, for teenagers sixth through twelfth grades.
- 9. Maintain case management follow-up services for children with genetic disorders identified through MDH newborn screening.
- Continue to improve and maintain developed data collection for Title V Population.

101.02 The Elderly

Although the majority of the state's younger elderly persons remain relatively healthy, general health and mobility decline with advancing years. About 25 percent of persons aged 85 or older cannot perform the essential activities of daily living. These "frail elderly" persons require nursing home care or extensive medical and social support in the home.

However, few elderly persons can afford extended long-term care. Societal trends in the United States have produced smaller family units and fewer unemployed family members, making the option of home care by the family of elderly persons less available than in past years. Financing for physician care and medication becomes more difficult for the elderly as Medicare deductibles and co-insurance payments increase.

Home health services play an important role in providing needed health care for the homebound elderly, but the care is provided on an intermittent basis and is limited to skilled rehabilitative care. Most elderly people lack adequate financing for custodial care, leaving nursing home care as the only option for many. Medicaid is the primary payor for this expensive care; however, Medicaid has strict limits on the amount of income and assets a person may have and still receive assistance. In addition, the Legislature has limited the number of nursing home beds allowed to participate in the Medicaid program because of the tremendous cost of nursing home care.

The state must continue to examine ways to expand health care services for the elderly population. The Legislature has authorized expansion of current and creation of new home and community-based waiver programs through the Division of Medicaid. These programs are designed to allow Medicaid eligible individuals to avoid or delay institutionalization. The Division operates five waiver programs; two are specifically designed to assist elderly Mississippians: the Elderly Disabled Waiver and the Assisted Living Waiver. Services available through these waiver programs include case management, expanded home health, homemaker, adult day health, home delivered meals, escorted transportation, and in-home and institutional respite.

The MDH endorses the continuing development of residential retirement communities, supervised living apartments, assisted living facilities, personal care homes, adult day care centers, respite care services, and home and community-based services. The MDH encourages

all skilled nursing homes participating in the Medicaid program to also participate in Medicare, supports the funding of a broad spectrum of senior citizen services, and recommends the limited expansion of nursing home beds in the state according to the statistical formula for Certificate of Need.

Chapter 8 provides additional information on long-term care.

101.03 The Indigent and Uninsured

The traditional sources of reimbursement for indigent care have not kept pace with the increased number of indigent patients, and some traditional sources have diminished. Two undesirable events occur as a result of these circumstances: (1) indigent persons delay or forego needed health care, resulting in increased morbidity and mortality; and 2) health care providers deliver increased amounts of uncompensated care, resulting in severe financial distress for providers who serve significant numbers of indigent patients. The medically indigent population is comprised of several groups of people:

- unemployed or self-employed persons with no health insurance;
- employees of small businesses and agencies which do not provide health insurance;
- part-time employees who are not eligible for health insurance;
- persons covered by insurance and in need of services not covered by insurance;
- the uninsured and under-insured non-poor who experience high costs due to catastrophic illness; and
- undocumented aliens

The working poor whose earnings exceed Medicaid qualifications and who are not provided health insurance benefits by their employer are financially unable to purchase needed primary care services and create serious uncompensated care problems for service providers. Small rural hospitals serving populations comprised of a large proportion of uninsured or underinsured individuals are struggling to survive financially.

The cost of uncompensated care, shifted to the bills of paying patients, has doubled since 1980. The American Hospital Association estimates that about 16 percent is added to every medical bill of patients with private insurance to help defray the cost of indigent health care. However, hospitals are finding it increasingly difficult to shift these costs. The largest health care customers – American businesses and industries through employee health insurance policies – have demanded discounts and lower prices. Additionally, as the organization and structure of health care delivery has changed from a cost-based reimbursement to a uniform prospective payment system, health care providers (particularly hospitals) are finding it difficult to continue traditional charity care for an increasing indigent population.

The high cost of uninsured health care bankrupts families as well. The elderly person who needs long-term care for a chronic illness is financially impoverished before Medicaid reimbursement becomes available. The young couple with a chronically ill child may face tremendous financial burdens and live on the edge of poverty to pay for care for their

uninsurable child. The influx of non-citizen Hispanic and Asian families has caused a tremendous impact on resources.

This situation also creates serious health problems for the individual. The Medicare recipient who receives a minimal Social Security payment must often decide between buying food or medicine and frequently forgoes essential health care. Uninsured individuals with chronic diseases cannot afford prescribed medication and therefore do not properly manage their illness. A pregnant woman delays prenatal care and thus endangers both her health and that of her unborn child.

While there are no precise measures of the number of Mississippians who have been refused health care, or of the amount of charity care provided, there are some useful indicators of the extent of medical indigence, including the number of persons who have no health insurance. Nationally, about 17 percent of the non-elderly population has no health insurance. Approximately 518,000 or 22.1 percent of the non-elderly population in Mississippi has no health insurance, according to the Employee Benefit Research Institute.

101.04 Minorities

Advances in technology, medication, treatment, and disease management have led to marked improvements in the health and longevity of Americans. However, gaps between the health status of whites and nonwhites continue to show disturbing disparities. Reducing or eliminating such risk factors as smoking, improper nutrition, and substance abuse would decrease morbidity and mortality rates in the minority community. One or more of these factors contribute to all the conditions causing excess mortality among minority populations. Other factors include lack of early identification of disease, lack of access to health care, and poverty. Moreover, programs designed to reduce or eliminate high risk behaviors have more significantly benefited the majority population.

Many of the factors contributing to excess deaths in the state's minority population are related to lifestyle. This situation emphasizes the need for health promotion and disease prevention within the minority community. The black male faces the greatest disparity in health indicators. He is more likely to die young, and the cause of death is usually homicide. Answers must be found to mitigate or stop the increase of black male homicide/violence.

Barriers to adequate health care for minorities include lack of access to the health care system, the cultural insensitivity of providers, and the lack of health insurance services. Possible solutions include promoting health education for providers (especially minority providers), funding services and programs targeted to minorities, and evaluating the effectiveness of programs that minority groups need.

After receiving input from various citizens groups residing in Mississippi, the Mississippi Department of Health developed a comprehensive plan to address the health problems unique to minority groups of the state, specifically African Americans. African Americans are the primary ethnic group statistically impacting Mississippi at this time; however, other racial and ethnic minorities are not ignored. The plan can be used as a baseline for improvement of health care practices as other ethnic groups migrate to the state in larger numbers. The plan, entitled *Plan to Eliminate Racial and Ethnic Health Care Disparities*, identifies poverty, the influx of large minority groups, lower educational levels, and limited health manpower, particularly in rural areas, as conditions that contribute to racial and ethnic health care disparities. The plan

emphasizes cardiovascular disease, diabetes, cancer screening, HIV/AIDS, child/adult immunization, and infant mortality as six areas of health care disparities most often experienced by minority groups at all life stages.

After health care data was collected and evaluated, five issues emerged as methods to eliminate health care disparities in multiple racial and ethnic minority groups. These issues include cultural competency, prevention/education, accessibility/availability, funding/finance, and legislation. The disparity plan addresses strategies, action steps, and desired outcomes. Strategies include the creation of partnerships to provide health insurance coverage, increasing the number of under-represented minorities in health professions, increasing the number of consumers on health care provider boards, increasing community health education outreach activities of hospital and health care agencies, and preparing health and human service professionals for patient cross-cultural relationships. Action steps to facilitate these strategies include creating partnerships with other state agencies, faith-based agencies, community-based organizations, and provider groups to strengthen the ability to fully serve and effectively address the health care needs of all citizens in the state.

A full text of the disparity plan is available on the MDH website at www.msdh.state.ms.us.

102 Implementation of a Statewide Trauma System

Trauma is the leading cause of death for all age groups in Mississippi from birth to age 44. Serious injury and death resulting from trauma events such as vehicle crashes, falls, and firearms claim 2,000 lives and disable 6,000 Mississippians each year. Trauma victims require immediate, expert attention.

Following the recommendations of a Trauma Care Task Force, the Mississippi Legislature authorized the MDH to develop a statewide trauma care system and established a permanent trust fund to finance the system. The Trauma Care Trust Fund receives funding through a \$5 assessment on all moving traffic violations. The fund provides administrative functions at both the state and regional levels.

The MDH has designated seven trauma care regions; each is incorporated as a 501c-3 organization and contracts with the MDH to develop and implement a Regional Trauma Plan. The Mississippi Trauma Care System Plan includes the seven regional trauma plans. The plan allows for trauma patients to be transported to the "most appropriate" trauma facility for their injuries.

Designation levels set specific criteria and standards of care that guide hospital and emergency personnel in determining the level of care a trauma victim needs and whether that hospital can care for the patient or transfer the patient to a Trauma Center that can administer more definitive care.

Level I Trauma Centers must have a full range of trauma capabilities, including an emergency department, a full-service surgical suite, intensive care unit, and diagnostic imaging. Level I centers must have a residency program, ongoing trauma research, and provide 24-hour trauma service. These hospitals provide a variety of other services to comprehensively care for both trauma patients and medical patients. Level I Trauma Centers act as referral facilities for Level II, III, and IV Trauma Centers.

Level II Trauma Centers must be able to provide initial care to the severely injured patient. These facilities must have a full range of trauma capabilities, including an emergency department,

a full service surgical suite, an intensive care unit, and diagnostic imaging. Level II Trauma Centers act as referral facilities for Level III and IV Trauma Centers. For specialty care a patient may be transferred to a Level I Trauma Center.

Level III Trauma Centers must offer continuous general surgical coverage and have the ability to manage the initial care of many injured patients. Level III Trauma Centers must also provide continuous orthopedic coverage. Transfer agreements must be in place with Level I and II Trauma Centers for patients that exceed the Level III Trauma Center's resources. Level III centers may act as referral facilities for Level IV Trauma Centers.

Level IV Trauma Centers provide initial evaluation and assessment of injured patients. Most patients will require transfer to facilities with more resources dedicated to providing optimal care for the injured patients. Level IV Trauma Centers must have transfer agreements in place with Level I, II, and III Trauma Centers.

102.01 Mississippi Trauma Care Regions

North Mississippi Trauma Care Region, Inc. serves an 18-county area in the northeast portion of the state, encompassing 8,777 square miles. Counties include: Alcorn, Benton, Choctaw, Clay, Chickasaw, Calhoun, Itawamba, Lee, Lafayette, Lowndes, Oktibbeha, Monroe, Pontotoc, Prentiss, Tippah, Tishomingo, Union, and Webster. There are 18 hospitals in the Region; 16 hospitals with emergency rooms are participating in the Mississippi Trauma Care System. The region has two fully designated Level II hospitals: North Mississippi Medical Center, Tupelo, and Baptist Memorial Hospital-Golden Triangle, Columbus; one Level III hospital: North Mississippi Medical Center-West Point; and 11 Level IV hospitals: Baptist Memorial Hospital-Booneville; Baptist Memorial Hospital-Union County, New Albany; Calhoun Health Services, Calhoun City; Choctaw County Medical Center, Ackerman; Magnolia Regional Health Center, Corinth; North Mississippi Medical Center-Eupora; North Mississippi Medical Center-Pontotoc; North Mississippi Medical Center-Iuka; Pioneer Community Hospital-Aberdeen; and Tippah County Hospital, Ripley.

The Mississippi Delta Trauma Care Region, Inc. serves a 19-county area in the northwest portion of the state, encompassing 10,518 square miles. Counties include: DeSoto, Tunica, Tate, Marshall, Coahoma, Quitman, Panola, Bolivar, Sunflower, Tallahatchie, Yalobusha, Grenada, Leflore, Washington, Humphreys, Carroll, Montgomery, Sharkey, and Issaquena. The region has one fully designated Level I hospital—the Regional Medical Center at Memphis, Tennessee; one Level II Hospital: Delta Regional Medical Center, Greenville; and 13 Level IV hospitals: Alliance Healthcare Systems, Holly Springs; Baptist Memorial Hospital-DeSoto, Southaven; Bolivar Medical Center, Cleveland; Greenwood Leflore Hospital, Greenwood; Grenada Lake Medical Center, Grenada; North Oaks Regional Medical Center, Senatobia; North Sunflower County Hospital, Ruleville; Northwest Mississippi Regional Medical Center, Clarksdale; Quitman County Hospital, Marks; South Sunflower County Hospital, Indianola; Tallahatchie General Hospital, Charleston; Tri-Lakes Medical Center, Batesville; and Tyler Holmes Memorial Hospital, Winona.

Central Mississippi Trauma Care Region serves a 14-county, 9,616 square mile area in the west central portion of the state. Counties include: Attala, Claiborne, Copiah, Hinds, Holmes, Jefferson, Leake, Madison, Rankin, Scott, Simpson, Smith, Warren, and Yazoo. The Region contains a total of 21 hospitals; 14 hospitals with emergency rooms are participating in the Mississippi Trauma Care System. The region has one fully designated Level I hospital,

University Medical Center and Clinics, Jackson; and 11 Level IV hospitals: Claiborne County Hospital, Port Gibson; Hardy Wilson Memorial Hospital, Hazlehurst; Lackey Memorial Hospital, Forest; Leake Memorial Hospital, Carthage; Madison County Medical Center, Canton; Montford Jones Memorial Hospital, Kosciusko; Rankin Medical Center, Brandon; River Oaks Hospital, Flowood; River Region Medical Center, Vicksburg; Scott County Regional Hospital, Morton; and University Hospital and Clinics, Lexington.

East Central Mississippi Trauma Care Region serves a seven-county area in the eastern portion of the state, including: Winston, Noxubee, Neshoba, Kemper, Newton, Lauderdale, and Clarke. There are a total of 10 hospitals with emergency rooms that are participating in the Mississippi Trauma Care System. The region has seven fully designated Level IV hospitals: Alliance-Laird Hospital, Union; Choctaw Health Services, Philadelphia; H.C. Watkins Memorial Hospital, Quitman; Neshoba County General Hospital, Philadelphia; Newton Regional Hospital, Newton; Riley Hospital, Meridian; and Winston Medical Center, Louisville.

Southwest Mississippi Trauma Care Region serves a seven-county area in the southwest portion of the state. Counties include: Adams, Franklin, Wilkinson, Amite, Lincoln, Pike, and Lawrence. There are a total of eight hospitals with emergency rooms participating in the Mississippi Trauma Care System. The region has six fully designated Level IV hospitals: Field Memorial Community Hospital, Centerville; Franklin County Memorial Hospital, Meadville; King's Daughters Hospital, Brookhaven; Lawrence County Hospital, Monticello; Natchez Regional Medical Center, Natchez; and Natchez Community Hospital, Natchez.

Southeast Mississippi Trauma Care Region serves a 13-county area in the southeastern portion of the state. Counties include: Covington, Forrest, Greene, Jasper, Jones, Lamar, Perry, Pearl River, Walthall, Marion, Wayne, Stone, and Jefferson Davis. The region has one fully designated Level II hospital: Forrest General Hospital, Hattiesburg; one Level III hospital: South Central Regional Medical Center, Laurel; and nine fully designated Level IV hospitals: Covington County Hospital, Collins; Greene County Hospital, Leakesville; Highland Community Hospital (L. O. Crosby Memorial Hospital), Picayune; Jefferson Davis Community Hospital, Prentiss; Marion General Hospital, Columbia; Perry County Hospital, Richton; Stone County Hospital, Wiggins; Walthall County General Hospital, Tylertown; and Wayne General Hospital, Waynesboro.

Coastal Mississippi Trauma Care Region serves four counties in the southern portion of the state: Jackson, Harrison, Hancock, and George. Eight hospitals participate in the Mississippi Trauma Care System. The region has two fully designed Level III hospitals: Ocean Springs Hospital, Ocean Springs, and Singing River Hospital, Pascagoula, and six Level IV hospitals: Biloxi Regional Medical Center, Biloxi; Garden Park Community Hospital, Gulfport; George County Hospital, Lucedale; Gulf Coast Medical Center, Biloxi; Hancock Medical Center, Bay St. Louis; and Memorial Hospital at Gulfport.

In total, 77 percent of Mississippi hospitals with an emergency room are part of the Mississippi Trauma Care System. Map 4-1 shows Mississippi's seven Trauma Care Regions.

Marshall Tisho DeSoto Alcorn mingo Tate Prentiss Tippah Union Panola Lafayette Itawamba Pontotoc North Coahoma Yalobusha Quitman Calhoun Chickasaw Delta Tallahatchie Grenada Clay Webster Carroll Montgomery Oktibbeha ,Washington Leflore I Sunflower Lowndes Choctaw Humphrey Winston Noxubee Attala Issa-Holmes quena Leake Yazoo Neshoba Kemper Madison Newton Lauderdale Hinds East Central Central Smith Clarke Rankin Jasper Claiborne Copiah Simpson Jefferson Wayne Covington Jones Lincoln Franklin Jefferson Davis Forrest Perry Greene Lamar Marion Amite Pike Southwest Southeast Wilkinson Walthall Pearl River George Stone Source: Mississippi Department of Health, Division of Emergency Medical Services Harrison Jackson Coastal Hancock

Map 4 - 1 Mississippi Trauma Care Regions

103 Health Needs of Persons with Mental Illness, Alcohol/Drug Abuse Problems, and/or Mental Retardation/Developmental Disabilities

Access to a full range of care for persons with mental illness or alcohol/drug abuse problems could prove difficult. State government provides or finances the majority of mental health services, particularly residential treatment services. Mississippi has made a considerable investment in mental health facilities and services, and the state has a number of private sector facilities; yet, a substantial number of Mississippians cannot obtain needed mental health care. The high cost and limited third party coverage of private sector mental health services denies access to all but the wealthy or persons with exceptional health insurance coverage.

Efforts to improve access include additional facilities opened or under construction by the Mississippi Department of Mental Health; an increase in the number of group homes for persons with chronic mental illness, operated by state hospitals or regional mental health/mental retardation centers; and the opening of group homes for emotionally disturbed children to prevent institutional placement or to provide a placement for adolescents ready for discharge from the state hospital. The existing triad of the Department of Mental Health, regional community mental health/mental retardation centers, and private sector providers has the potential of supporting a comprehensive network capable of providing vitally needed services for persons with mental illness or mental retardation.

Mississippi Access to Care (MAC) is a statewide initiative to assess and address the needs of individuals with disabilities. Participating in this initiative are persons with disabilities and their family members; service providers; associations; advocates; state agencies, including the Departments of Education, Health, Human Services, Mental Health, Rehabilitation Services, and the Division of Medicaid; local agencies; and any other persons or organizations interested in making the greatest possible independence available to those with disabilities. Mississippi has implemented a number of activities in compliance with the Americans with Disabilities Act (*Olmstead Ruling*). Mississippi was recognized as one of only four states in the nation to complete a plan which included goals, responsible agencies, timelines, and budgets. Many of the goals outlined in the MAC plan have been addressed or partially implemented, even though budget shortfalls prevented the state from funding full plan implementation. A detailed copy of the implementation plan appears at http://www.mac.state.ms.us.

The First Steps Early Intervention Program is Mississippi's early intervention system for infants and toddlers with special developmental needs and their families. First Steps is implemented through an interagency system of comprehensive developmental services for eligible infants and toddlers. The statewide system seeks to minimize the impact of a disabling condition on an infant or toddler and his or her family by identifying and utilizing community-based resources to the maximum extent possible. The process of connecting an eligible infant to the provision of services and transition of toddlers into an appropriate educational setting is well orchestrated in keeping with the regulations of the Individuals with Disabilities Education Act (IDEA) Part C.

Mississippi serves all eligible infants and toddlers and their families. The program provides procedural safeguards, service coordination, evaluation and assessment, and transition services free of charge to families. After a comprehensive, multi-disciplinary evaluation and assessment, specialized developmental services may be provided to the child and family in accordance with an individualized family service plan (IFSP). All services are currently provided at no cost to families. Cost for specialized developmental services may be charged to private insurance or Medicaid. If the family has no form of insurance coverage, the MDH as the lead agency may pay for services as "payor of last resort."

104 Availability of Adequate Health Manpower

Essential health service delivery requires an adequate supply and appropriate distribution of fully qualified physicians, nurses, and other health care personnel. Mississippi has an adequate total of physicians to meet national standards; however, the physicians are maldistributed through the state. As of April 2006, 75 counties or portions of counties were designated as health professional shortage areas for primary medical care. Mississippi needs to further encourage the training of primary care physicians who will practice in designated underserved areas. Consideration should be given to using community hospitals more extensively for residency training in family medicine.

Approximately 39 percent of Mississippi's dentists practice in the two major metropolitan areas: Jackson and the Gulf Coast. The state's goal is to improve the distribution of dentists so that no county has more than 5,000 persons per dentist and primary dental care is available within 30 minutes travel time of all areas.

The Mississippi Nurses' Association (MNA) and 25 nursing organizations are working together through the MNA's Nursing Organization Liaison Committee to address nursing manpower issues related to anticipated changes in the workplace. Through the efforts of this group, the Mississippi Legislature authorized an Office of Nursing Workforce to develop a statewide model for predicting nursing manpower needs and to initiate methods of transitioning nurses as needed from jobs in the acute care setting to jobs in the community.

The supply of allied health professionals has increased in recent years, with the work force distributed to virtually all health care settings. Firm conclusions about the supply and demand for allied health personnel are difficult to draw, because very little data is available for the study of these groups of health professionals. However, officials believe that changes in the health care delivery system, the aging of the population, and advances in health service techniques and technology will continue to increase the demand for qualified technologists and technicians.

Chapter 6 provides additional information on health care personnel in Mississippi.

In addition, the U.S. Health Resources and Services Administration (HRSA) supports the development of systems to improve access to preventive and primary care by providing funding, human resources, and technical assistance to states and community-based organizations. To support state efforts, funds are provided for cooperative agreements to maintain a Primary Care Office (PCO) in each of the 50 states, the District of Columbia, and Puerto Rico.

The Mississippi Department of Health has housed a PCO for more than 20 years. The program is responsible for primary care needs assessment and plan development, health manpower recruitment, coordination of National Health Service Corps and foreign-trained providers, developing linkages with health professional schools, Health Professional Shortage Area designations, researching health care disparities, and assisting in marketplace analysis for primary care delivery sites. The PCO also assists in coordination of primary care services by working with Federally Qualified Community Health Centers and other organizations to help place physicians in underserved areas.

The PCO administers and/or makes recommendations regarding the placement of foreign medical graduates through the J-1 Visa waiver programs. Through these programs, an exchange visitor can be granted a waiver of the two-year foreign residence requirement of the Immigration and Nationality Act if their stay is in the public interest and they agree to serve in underserved areas. There are currently 97 foreign providers actively practicing in Mississippi – 16 placed through the

Appalachian Regional Commission, 65 placed through the State Program, and 16 through the Delta Regional Authority.

The PCO also assists the National Health Service Corps (NHSC) in the placement of health care professionals—primary care physicians, dentists, nurse practitioners, and psychiatrists—in health professional shortage areas through loan repayment and scholarship programs. The current NHSC field strength is 56 and growing as a result of President Bush's Management for Growth initiative. The NHSC seeks to improve the health of underserved Americans by bringing quality primary health care professionals to communities in need, as well as supporting communities in their efforts to build better systems of care.

105 Public Health Preparedness and Response

In 1998, the Centers for Disease Control provided funds to state departments of health to prepare for and respond to bioterrorism. Since then, the Mississippi Department of Health has used those funds to improve the capabilities of the Department to respond to all public heath emergencies, including bioterrorism.

Following the events of September 2001 and the subsequent anthrax incidents that affected the nation, Congress approved an unprecedented increase in funding for public health to combat bioterrorism and improve the public health infrastructure of the nation. Every state received money to improve response efforts in seven emphasis areas. Mississippi's response efforts are based on the overarching principal that all response is local. In essence, the response begins before the threat is fully recognized, emphasizing the need for a well-trained, well-coordinated response plan. The following outline represents the basic response plans and efforts based on the areas of emphasis as identified by the CDC:

Preparedness Planning focuses on the Department's ability to respond to all emergencies, including acts of bioterrorism. For the first time, the Department has had the opportunity to position emergency response coordinators in each district, with the direct responsibility of strengthening ties with the community and helping integrate public health into local emergency response efforts. Further, this emphasis area highlights readiness assessment, which the Department will use to identify deficiencies in the response system and to make plans for future improvements.

Surveillance and Epidemiological Capacity has been greatly enhanced with the funding from this grant. Both technological and human resources have been enhanced to improve surveillance activities. The MDH is developing a comprehensive, statewide, enterprise Public Health Information Management System (PHIMS). Based on the National Electronic Disease Surveillance System (NEDSS) model, the data stored in the PHIMS repository will be available to all program areas. The modification and implementation of a central repository is one phase of a multi-phase project to implement a department-wide repository based upon CDC's Public Health Information Network (PHIN) architecture. With the development and implementation of a new Laboratory Information Management System, both clinical and environmental results will be available electronically to all program areas. Additionally, the MDH is implementing a statewide electronic syndromic surveillance system that will increase its ability to receive near "real time" hospital data on a daily basis and use such information for the purpose of combating emerging public health issues.

Laboratory Capacity has been enhanced in two separate areas: Biological Agents and Chemical Agents. Funding has greatly improved laboratory capacity to respond in testing for agents such as anthrax, and has provided much-needed equipment and staff. The Preparedness and Response Laboratory (PRL) has been able to implement a coordinated training program for other laboratories statewide, and has added a molecular biology section to the lab. Plans are underway for construction of a new PHL building.

The Health Alert Network is responsible for providing accurate, timely health alerts and information to appropriate audiences through secure channels. Building on systems already in place in the surveillance program, the MS-HAN plans to upgrade alerting capabilities to include the ability to provide health alert messages via multiple channels to physicians, emergency rooms, infection control specialists, and non-traditional partners in law enforcement, emergency response, and fire departments. Further, the system will integrate with other information systems as part of the Public Health Information Network (PHIN), which includes HAN, NEDSS, the Laboratory Response Network (LRN), and other CDC-sponsored efforts.

Risk Communication and Health Information Dissemination focuses on the Department's ability to communicate high-risk and highly technical information to both the media and the public. Communications with the media focus on clear, concise messages prepared and delivered by public health professionals trained in media relations. Information for the public includes general information regarding bioterrorism and other public health emergencies, including emerging infectious diseases. The grant funding has allowed the Department to upgrade and expand the web site capabilities, providing a more streamlined and user-friendly vehicle for both public communication and services.

Education and Training are the foundation for preparing any team for response efforts. Through this grant, the Department plans to work toward a comprehensive, cohesive training plan for employees with an emphasis on workforce development and emergency response. Creation of a Learning Management System which links to a national system and gives employees the opportunity to select training is planned, as well as strengthening existing partnerships within the South Central Public Health group, a consortium which includes the state health departments in Mississippi, Louisiana, Alabama, and Arkansas, and the Schools of Public Health at the Tulane University School of Public Health and Tropical Medicine and the University of Alabama at Birmingham. Through all of these emphasis areas, the grant funding has emphasized improving ties between MDH and communities, and improving the practice of public health in Mississippi.

In addition, the U.S. Department of Health and Human Services Health Resources and Services Administration funds the Bioterrorism Hospital Preparedness program. The MDH Office of Emergency Planning and Response administers this program through its Bureau of Emergency Preparedness and Planning. The program is to develop, implement, and intensify regional terrorism preparedness plans and protocols for hospitals, outpatient facilities, EMS systems (both freestanding and fire-based), and poison control centers in a collaborative statewide and regional model.

Surge capacity has been addressed by forming seven emergency preparedness regions; each can address a surge capacity of at least 500 patients presenting as a direct result of bioterrorism, weapons of mass destruction, or other public health emergency. Specific hospitals in each region have been identified as Weapons of Mass Destruction Centers of Excellence. Each of these preparedness-enhanced facilities are receiving pharmaceutical caches, personal protective equipment, decontamination units, communication upgrades, isolation capability upgrades, and

training. The WMD Centers of Excellence Hospitals are supported by numerous hospitals which have been designated as support centers.

Emergency medical services, hospitals, and hospital laboratories will receive benefits as well, including communications improvements, training in planning and response, personal protective equipment, and pharmaceutical caches.

CHAPTER 5 HEALTH CARE SYSTEM



Chapter 05 Health Care System

Mississippians receive health care from a variety of sources that provide a continuum of care. While hospital inpatient care is a vital part of this continuum, more and more patients receive care in a clinic, health care provider's office, home or community based setting, and ambulatory care facilities.

Increasing numbers of providers have formed networks and other partnerships to offer patients a reduced cost for services. Others are joining health care systems to facilitate referrals for related services or referrals to larger facilities for specialized services.

The following sections summarize the different types of health facilities and health services available in Mississippi.

100 Hospitals

Mississippi had 97 non-federal acute (short term) care hospitals in April 2006, with a total of 11,273 licensed medical-surgical beds, of which 10,304 were set up and staffed. The count excludes Whitfield Medical-Surgical Hospital, a 43-bed facility providing acute care to psychiatric patients at the Mississippi State Hospital at Whitfield, and the Medical-Dental Facility at Parchman, a 56-bed facility providing acute and psychiatric care to inmates at the Mississippi State Penitentiary.

Also excluded in the above count are the state's nine licensed long-term acute care hospitals: Batesville Specialty (29 beds); Greenwood Specialty Hospital (40 beds); Mississippi Hospital for Restorative Care, Jackson (25 beds); Promise Specialty Hospital of Vicksburg (35 beds); Select Specialty Hospital of Jackson (53 beds); Regency Hospital of Meridian (40 beds); Specialty Hospital of Meridian (49 beds); Regency Hospital of Hattiesburg (33 beds); and Select Specialty Hospital-Mississippi Gulf Coast, Gulfport (20 beds). These hospitals provide care to patients who need less than three hours of rehabilitation services per day but who have an average length of stay greater than 25 days. Chapter 11 provides more information on long-term acute care hospitals.

Twenty-eight of the 97 hospitals have been designated as Critical Access Hospitals (CAH). These hospitals provide outpatient, emergency, and limited inpatient services and receive cost-based reimbursement for services provided to Medicare patients. CAHs may operate a maximum of 25 beds and keep inpatients an average of 96 hours. A CAH can participate in a swing bed program but may not exceed the 25 bed limit. Federal regulations require that CAHs must be rural; must make emergency care available 24 hours a day; and must be a member of a referral network and have an agreement with at least one other hospital for patient transfer, communication systems, transportation, credentialing, and quality assurance.

In addition to the state's non-federal hospitals, the federal government operates two Veterans' Administration Hospitals, one in Jackson and one in Biloxi. The United States Air Force operates medical facilities at Columbus and Biloxi to serve active duty and retired military personnel and their dependents. The Indian Health Service funds the operation of the Choctaw Health Center, an 18-bed acute care hospital in Philadelphia which is operated by and provides health care services to the Mississippi Band of Choctaw Indians.

Eight Mississippi counties have no hospital: Amite, Benton, Carroll, Issaquena, Itawamba, Kemper, Smith, and Tunica counties. However, these counties appear to receive sufficient

inpatient services from hospitals in adjoining counties. Chapter 11 details the state's acute care services.

101 Ambulatory Care

Ambulatory care is available through private offices of physicians and through MDH clinics, Community Health Centers, certified rural health clinics, hospital outpatient clinics, and freestanding multi-specialty ambulatory surgery centers.

Mississippi had 5,421 active licensed physicians (5,098 medical doctors, 264 osteopaths, and 59 podiatrists); 1,212 active licensed dentists; 33,750 registered nurses; and 13,405 licensed practical nurses for FY 2005. Approximately 24,859 of the RNs and 8,997 of the LPNs were employed full-time in nursing careers. There were 1,599 RNs certified for expanded role nursing as nurse practitioners. Chapter 6 of this *Plan* provides more detailed information on health care personnel in Mississippi.

The MDH operates at least one county health department in every county, with Sharkey and Issaquena counties sharing a health department, for a total of 101 clinics throughout the state. Department staff includes public health nurses, nurse practitioners, physicians, disease investigators, environmentalists, medical records clerks, social workers, and nutritionists. The county health departments provide immunizations, family planning, WIC (Special Supplemental Food Program for Women, Infants, and Children), tuberculosis treatment and prevention services, sexually-transmitted disease (including HIV/AIDS) services, and other communicable disease follow-up. Additional services, such as child health and maternity services, are available based on the county's need. The number and type of staff may vary according to the need and resources in each particular county; however, every county provides all general public health services.

Community health centers (CHCs) are federally-subsidized, non-profit corporations that delivered primary and preventive health care and social services to 310,807 Mississippians in calendar year 2004. CHCs must serve populations identified by the U.S. Department of Health and Human Services as medically underserved. This status indicates that the geographic area has limited medical resources; other factors include poverty and lack of health insurance. CHCs offer a range of services, including medical, dental, radiology, pharmacy, nutrition, health education, and transportation. Mississippi has 22 CHCs, with 128 sites.

Rural health clinics (RHCs) also provide care in areas designated by the U.S. Department of Health and Human Services as medically underserved. These clinics use physician's assistants and nurse practitioners under the general direction of a physician, who is located within 15 miles of the clinic, to provide outpatient primary care to patients in rural areas. RHCs receive cost-based reimbursement from Medicare and Medicaid. A total of 145 certified RHCs operated in Mississippi as of April 2006.

Seventy Mississippi hospitals provided outpatient services during FY 2005, with 2,262,596 outpatient clinic visits. The state's 24 freestanding ambulatory surgery facilities provided a total of 89,707 surgeries, in addition to the 147,702 ambulatory surgeries performed in hospitals during the year.

Chapter 13 provides more detail on all of the ambulatory care facilities. In addition to these facilities, a number of non-profit voluntary health organizations provide educational and informational services, screening services, referral services, counseling, limited diagnosis, and

treatment services. Examples include the Muscular Dystrophy Association, American Heart Association, American Red Cross, Mississippi Lung Association, American Diabetes Association, American Cancer Society, and Catholic Charities. These organizations and others serve as a general support system for persons with specific health problems.

102 Long-Term Care

Mississippi has 185 public or proprietary skilled nursing homes, with a total of 17,112 licensed beds. Eleven entities have received CON approval for the construction of 543 additional nursing home beds, and 12 facilities have voluntarily delicensed a total of 514 nursing home beds which are being held in abeyance by MDH. This count excludes one nursing home operated by the Mississippi Band of Choctaw Indians, with 120 beds; two nursing homes operated by the Department of Mental Health, with a total of 705 licensed beds; a total of 262 beds in continuing care retirement communities; four nursing homes operated by the Mississippi State Veteran's Affairs Board, with a total of 600 beds; and one facility operated by the Mississippi Methodist Rehabilitation Center, with a total of 60 beds dedicated to serving patients with special rehabilitative needs, including spinal cord and closed-head injuries. The state has 13 intermediate care facilities for the mentally retarded - five proprietary and eight state owned and operated - with a total of 2,724 beds. Ellisville State School includes four separately-licensed facilities. The state also has six operational psychiatric residential treatment facilities for emotionally disturbed children and adolescents, with a total of 282 licensed beds; an additional 76 beds have received CON approval.

In addition, 11 Mississippi hospitals provide limited nursing home care in "distinct part skilled nursing facilities." These units are located in a physically identifiable distinct part of the hospital and are certified for participation in the Medicare program as skilled nursing facilities, but cannot participate in the Medicaid program. As of April 2006, 167 beds were in operation.

Another 53 hospitals offer care in "swing beds", which are beds approved to alternate as needed between acute care and long-term care in hospitals of fewer than 100 beds. These hospitals provided care equivalent to 220 nursing home beds in FY 2005.

Individuals who need some custodial care or assistance with the activities of daily living, but do not require skilled nursing services, may choose to live in a licensed personal care home. Mississippi has 184 such homes, with a total of 5,102 licensed beds.

Numerous retirement communities or assisted living facilities provide independent living areas for individuals who need a sheltered environment, including nutritional and social support, but who do not require institutional health care. The state's ten Area Agencies on Aging coordinate home and community-based services such as adult day care, respite care, congregate or home-delivered meals, and chore/homemaker services. Chapter 13 provides more detailed information on long-term care.

103 Hospice Services

The appropriate care of terminally ill individuals has become a major concern of society. This concern led to the philosophy that terminally ill patients should be allowed to spend their final days at home or in a home-like environment if they so desire, yet still receive appropriate

palliative care. As a result of this thinking, the federal government enacted legislation allowing Medicare to pay for hospice care.

By definition, a hospice is not a facility but a program. A hospice provides palliative care to terminally ill patients and counseling to the patient's family. Palliative care controls pain and the symptoms of the dying process and is not intended to be curative in nature. It is supportive care provided to meet the special needs arising from the physical, emotional, spiritual, social, and economic stresses that are experienced during the final stages of illness, dying, and bereavement. This care is available 24 hours per day, seven days a week, and is provided on the basis of need regardless of ability to pay. The care is designed and provided by an interdisciplinary team.

For the purposes of this *Plan*, a hospice or hospice program is defined as an autonomous, centrally administered, medically directed, nurse-coordinated program providing a continuum of home, outpatient, and inpatient care for not less than four terminally ill patients and their families.

Mississippi currently has 110 licensed and Medicare-certified hospices in operation in the state plus three other hospices that are licensed to operate in Mississippi but are certified by other states.

104 Rehabilitation

The Mississippi Department of Rehabilitation Services (MDRS) provides a variety of services to persons with disabilities and their families. The MDRS helps individuals who have a physical or mental impairment that substantially hinders employment and who have the potential of getting and keeping a job as a result of vocational rehabilitation. Services include medical assistance, physical and occupational therapy, counseling, educational assistance, job training, and placement. The MDRS also offers programs to help individuals with disabilities gain independent living skills and cooperates with a number of other agencies to provide specialized services.

The Mississippi Schools for the Deaf and the Blind provide residential and day programs for hearing or visually impaired children and youth to 21 years of age. The schools offer elementary and secondary education curricula that meet State Department of Education standards, as well as specialized courses to meet the particular needs of hearing or visually impaired students.

Blair E. Batson Children's Hospital at the University of Mississippi Medical Center offers both inpatient and outpatient habilitation and rehabilitation services for physically and developmentally disabled persons, both children and adults. The State Department of Education has accredited Children's Hospital to provide elementary and secondary curricula, as needed, allowing the children's program to provide optimum development for each child.

Fifty-seven certified rehabilitation agencies in Mississippi offer various services on an outpatient basis, such as physical therapy, speech therapy, and social services. Other facilities offer comprehensive medical rehabilitation (CMR) services, defined as intensive care providing a coordinated multidisciplinary approach to patients with severe physical disabilities that require an organized program of integrated services. Level I facilities offer a full range of CMR services to treat disabilities such as spinal cord injury, brain injury, stroke, congenital deformity, amputations, major multiple trauma, polyarthritis, fractures of the femur, and neurological disorders, including multiple sclerosis, cerebral palsy, muscular dystrophy, Parkinson's Disease, and others. Level II facilities offer CMR services to treat disabilities other than spinal cord injury, congenital deformity, and brain injury.

Seven hospital-based units offer Level I CMR services and eight hospital-based units offer Level II limited CMR services. Mississippi's Level l CMR units are located at Baptist Memorial Hospital-DeSoto in Southaven, Delta Regional Medical Center in Greenville, Forrest General Hospital in Hattiesburg, Memorial Hospital at Gulfport, Mississippi Methodist Rehabilitation Center in Jackson, North Mississippi Medical Center in Tupelo, and University Hospital and Clinics in Jackson.

Level II CMR units are located at Baptist Memorial Hospital-North Mississippi in Oxford, Greenwood Leflore Hospital in Greenwood, Natchez Regional Medical Center in Natchez, Northwest Mississippi Regional Medical Center in Clarksdale, Riley Memorial Hospital in Meridian, River Region Health System in Vicksburg, Singing River Hospital in Pascagoula, and Southwest Mississippi Medical Center in McComb.

The Children's Medical Program of the Mississippi Department of Health provides medical care and rehabilitative services to children with physical disabilities whose families cannot afford the cost of properly caring for their children. The program provides services in field clinics throughout the state and makes referrals for services the program does not offer.

The MDH provides leadership for First Steps, Mississippi's interagency early intervention system for infants and toddlers with developmental delays. Mississippi has fully implemented this system statewide as an entitlement for children with disabilities and their families.

Chapter 12, *Habilitation and Rehabilitation Services*, provides more detailed information on all of these agencies and programs.

105 Other Services

Numerous other organizations provide a variety of health care services in Mississippi. Individuals may receive health care services in the home through any of the 63 home health agencies licensed to serve patients in Mississippi. A total of 62,700 Mississippians received home health services during FY 2004 (most recent information available).

Mississippi has 70 certified and four CON-approved end stage renal disease facilities, with a total of 1,567 renal dialysis machines that provide maintenance kidney dialysis services. Chapter 13 provides additional information on both ESRD and home health services.

A health maintenance organization (HMO) is an organization that provides or arranges for the delivery of basic health care services to enrollees on a prepaid or other financial basis, using an organized system that combines the delivery and financing of health care. HMOs may be public or private entities, and they may be non-profit or propriety.

The delivery of health care services through HMOs has existed in some parts of the United States since the 1930s. These organizations have proliferated throughout the country in recent years. Beginning in 1995, an explosion of interest was demonstrated in the Mississippi HMO market. By December 1998, 15 HMOs were operating in the state. During 1999, however, the market experienced significant fallout. As of December 30, 2005, five HMOs were licensed in Mississippi, although all may not be active.

106 Public Health

Mississippi's public health system includes a 13-member Board of Health, the State Health Officer, central administrative offices in Jackson, nine district offices, 13 licensed home health regions, and 81 county health departments. The Mississippi Department of Health (MDH) promotes and protects the health of the citizens of Mississippi through health promotion, disease prevention, and the control of communicable diseases. Communicable disease services include epidemiology, screening, surveillance, diagnosis, and treatment in areas such as tuberculosis, sexually transmitted diseases, and HIV/AIDs. Programs attempt to control disease transmission through effective intervention, treatment, and immunization where possible. In addition, the immunization program strives to eliminate morbidity and mortality from vaccine-preventable diseases.

The MDH maintains programs to reduce the risk of particular health problems and to control or prevent such non-communicable diseases as diabetes, cancer, hypertension, and cardiovascular disease. Other components of public health include services to:

- provide supplemental food and nutrition education to low-income pregnant, breastfeeding, and postpartum women and to infants and children up to five years of age (accomplished through the WIC program), serving as an adjunct to good health care during critical times of growth and development and reducing health problems associated with poor nutrition during pregnancy, infancy, and early childhood;
- improve family planning through contraceptive services and counseling;
- improve maternal health through prenatal and postpartum care for maternity patients and access to enhanced delivery services for high risk pregnant women;
- contribute to the health of children and youth through the Early Periodic Screening,
 Diagnosis, and Treatment program; the First Steps Early Intervention System for Infants and Toddlers; the Children's Medical Program; school nurse services; and other services for infants, children, and adolescents;
- control or prevent problems that can endanger public health through protection of consumers against preventable hazards in food, milk, and water; maintenance and enforcement of regulatory standards regarding proper wastewater disposal; radiological safeguards; and consultation on public health pest management;
- support the detection, analysis, and treatment of public health problems;
- enhance the state's emergency medical services through development of a statewide trauma plan and licensing of ambulance services and emergency medical technicians;
- enforce established standards in the delivery of health care through inspection and licensure of hospitals, nursing homes, and other health care facilities;
- maintain public records such as births, deaths, utilization of health care services, and other statistical information regarding the health of Mississippians for the purpose of tracking public health trends and needs;

- support the planning and development of policies and standards for public health services;
 and
- develop emergency preparedness plans, including enhanced infectious disease surveillance/investigation and improved technological connectivity between physicians, hospitals, and the public health system.

107 Emergency Medical Services

Emergency Medical Services (EMS) are health care services delivered under emergency conditions that occur as a result of the patient's condition, natural disasters, or other situations. Emergency Medical Services are provided by public, private, or non-profit entities with the authority and the resources to effectively administer the services.

The MDH Bureau of Emergency Medical Services licenses all ambulance services in Mississippi; inspects and permits ambulances; tests and certifies emergency medical technicians on the basic, intermediate, and paramedic level; tests and certifies EMS drivers; tests and certifies medical first responders; authorizes advanced life support and all other training programs; manages a statewide records program (Mississippi Emergency Medical Services Information System); and administers the EMS Operating Fund.

The Division of Trauma System Operations (DTSO) coordinates the development of the Mississippi Trauma Care System and synchronizes efforts between the staff and contracted trauma consultants for trauma center inspections, educational visits, programmatic audits, and overall systems design with hospitals in Mississippi and bordering states. The Division manages the Emergency Medical Services for Children (EMSC) Program, including management of the federal grant funds, implementation of Mississippi EMSC projects, and EMSC curriculum. The DTSO houses the Traumatic Brain Injury/Spinal Cord Injury Surveillance program and registry, which gathers data from all Mississippi hospitals pertaining to brain and spinal cord injury patients. The Division of Trauma also manages the Mississippi Burn Care Fund, which provides reimbursement for the out of state hospitals which provide care for Mississippi burn patients.

Approximately 50 percent of the state's 82 counties presently participate in regional EMS programs. Counties not participating are left to provide services on an individual basis.

The four EMS districts and participating counties are as follows:

- North Mississippi EMS Authority (seven participating counties): Calhoun, , Itawamba, Lafayette, Lee, Pontotoc, Tishomingo, and Union;
- Central Mississippi EMS District (35 participating counties): Adams, Amite, Attala, Carroll, Chickasaw, Choctaw, Claiborne, Coahoma, Copiah, Greene, Holmes, Jefferson, Kemper, Lauderdale, Leflore, Marshall, Monroe, Montgomery, Neshoba, Newton, Noxubee, Panola, Pearl River, Pike, Scott, Simpson, Sunflower, Smith, Tallahatchie, Tunica, Warren, Washington, Wilkinson, Winston, and Yazoo;
- Southeast Mississippi Air Ambulance District (eight participating counties): Covington, Forrest, Jefferson Davis, Lamar, Marion, Perry, Stone, and Walthall. This district is the oldest continuing publicly supported air ambulance system in the United States.

• Harrison and Jackson counties have each formed EMS districts focusing on EMS training.

Mississippi has five helicopter air ambulance services based within the state. The air ambulance helicopters are located at Forrest General Hospital in Hattiesburg, North Mississippi Medical Center in Tupelo, University Medical Center in Jackson, Air EVAC Life Team in Batesville, and Air EVAC Life Team in Corinth. In addition, six out-of-state air ambulance services are licensed to serve Mississippi: Hospital Wing Air Ambulance Service of Memphis, Tennessee; Air Evac Service of Jackson, Tennessee, Marianna, Arkansas, and Tuscumbia, Alabama; Ochner's Flight Care of New Orleans, Louisiana; Acadian Air Med Services of Louisiana; and Air Evac and Critical Care Transport, both of Birmingham, Alabama. Acadian and Critical Care Transport also provide fixed-wing air ambulance services.

Mississippi has 94 licensed ambulance providers, including nine out-of-state providers: two in Alabama, two in Arkansas, two in Louisiana, and three in Tennessee. The Bureau of Emergency Medical Services reported 519 permitted vehicles in 2005: 523 ground units, 3 fixed wing, and 15 rotary wing units.

108 Mental Health

The Mississippi Department of Mental Health (MDMH) administers four state psychiatric hospitals, six crisis intervention centers, five residential centers for persons with mental retardation, community mental health and mental retardation services for children and adults, and a variety of alcohol and drug prevention and treatment programs. The MDMH also develops day-programs and caregiver training for individuals with Alzheimer's disease/other dementia and serves as the Designated State Agency (DSA) for the Mississippi Council on Developmental Disabilities. Through contracts and affiliations with the state's community mental health/mental retardation centers and other public and private agencies, the MDMH strives to ensure a continuum of community prevention, treatment, training, and support services. The MDMH offers a range of services to persons with mental retardation and developmental disabilities through a variety of programs, including early intervention programs, alternative living arrangements, work activity centers, and long-term residential care. In addition to the MDMH, 15 regional community mental health/mental retardation centers and their satellite facilities, as well as other nonprofit programs, provide a network of services throughout the state.

Mississippi has 12 hospital-affiliated and three freestanding facilities providing psychiatric care, with a total of 513 psychiatric beds for adults and 222 beds for children/adolescents (plus outstanding CONs for 46 additional adolescent beds). The state has 12 facilities offering chemical dependency services, with 301 beds for adults and 52 beds for children/adolescents. In addition, the state has six freestanding psychiatric residential treatment facilities, with a total of 282 licensed beds (an additional 76 beds have received CON approval), offering long-term care to emotionally disturbed children and adolescents who need restorative residential treatment services. Chapter 9 provides additional detail regarding mental health services.

109 Third Party Reimbursement

Medicare, a federally-administered program, provides payments for hospital, physician, and other medical services for most persons 65 years of age and older and disabled persons entitled to Social Security cash benefits for 24 months. Medicare consists of two parts: compulsory hospitalization

insurance (Part A) and voluntary supplemental medical insurance (Part B), which covers physician services and some medical services and supplies not covered by Part A.

Medicaid, another third party reimbursement program, provides health care services for eligible persons. The Mississippi Division of Medicaid, Office of the Governor, administers state appropriated funds and federal matching funds within the provisions of Title XIX of the Social Security Act, as amended, to provide medical assistance for needy Mississippians. Medicaid includes 12 mandatory services and 24 optional services. The mandatory services include: inpatient hospital services, other than institutions for mental disease; outpatient hospital; rural health and federally qualified health center clinic services; other laboratory and x-ray services; skilled nursing facility services for individuals age 21 and older; physician services, family planning services and supplies; EPSDT (Early and Periodic Screening, Diagnostic and Treatment) services, home health services for persons eligible for nursing facility services; nurse-midwife services to the extent allowed by state law; pediatric and family nurse practitioner services; medical and surgical dental services; and transportation services.

States may choose to offer optional services to the categorically needy only, to the categorically needy and the medically needy, or not at all. The following optional services may be offered: licensed practitioners' services (e.g., podiatrists, psychologists, nurse anesthetists); private duty nursing; clinic services; dental services; physical therapy; occupational therapy; speech, hearing, and language therapy; prescribed drugs; prosthetic devices; eyeglasses; diagnostic services; screening services; preventive services; rehabilitative services; case management services; respiratory care services; tuberculosis-related services; inpatient hospital services to individuals aged 65 or older in an institution for mental disease; nursing facility services to individuals age 65 or older in an institution for mental disease; intermediate care facility for the mentally retarded (ICF/MR) services; inpatient psychiatric services for individuals under age 21; nursing facility services for individuals under age 21; hospice care services; and other medical services as approved by the Secretary (e.g., emergency hospital services, personal care services).

The Division of Medicaid offers 30 regional offices throughout the state to serve beneficiaries. The Division is promoting a Mississippi Medicaid Medical Home initiative to assist beneficiaries in obtaining a regular primary care provider and an annual physical examination. This initiative will help create a healthier Mississippi by encouraging wellness strategies and disease prevention efforts, and it should also help control Medicaid cost by reducing emergency room visits for routine care.

The State Children's Health Insurance Program (SCHIP) is a separate health insurance program that covers non-Medicaid children up to 200 percent of the federal poverty level (FPL). Currently, SCHIP targets all children in the state under age 19 who are below 200 percent of the FPL, not eligible for Medicaid coverage, and have no other health coverage. The reauthorization of this program will be discussed further during the 2007 Congressional Session. Currently, 60,856 children participate in the SCHIP program.

Benefits of SCHIP include all benefits under the high option of the State and School Employees Health Insurance Plan, as well as vision and hearing screening, eyeglasses, hearing aids, and dental care. There are no exclusions for pre-existing conditions. There are no premiums charged to eligible families and no cost sharing requirements (deductibles, co-payments) for preventive services, dental services, routine eye examinations, eyeglasses, or hearing aids. There is no cost sharing requirement for families below 150 percent of the FPL. Families with incomes above 150 percent of the FPL are responsible for minimal co-payments (\$5 for office visits and \$15 for emergency room visits).

The Division of Medicaid administers the Covering Kids and Families grant program provided by the Robert Wood Johnson Foundation with matching funds provided through the Bower Foundation. The grant program is a four-year collaborative initiative involving the Bower Foundation, the Department of Education, and the Division of Medicaid to improve the health status of school-aged children in Mississippi. The program is designed to reduce the number of uninsured children in the Medicaid or the Children's Health Insurance Program and coordinate health coverage offered through programs.

Mississippi has partially implemented the Mississippi Access to Care Plan, even though budget shortfalls have prevented full implementation. Mississippi was recognized as one of only four states to complete a plan that includes goals, responsible agencies, timelines, and budgets. A copy of the plan appears at http://www.mac.state.ms.us.

The U.S. Department of Defense operates the Civilian Health and Medical Program of the Uniformed Services (CHAMPUS), a part of the Tri-Care Program, which provides health insurance for covered medical care provided in civilian facilities to wives and children of active military personnel, retired military personnel and their dependents, and dependents of deceased personnel (unless eligible for Part A of Medicare). The program reimburses those unable to use government medical facilities because of distance, overcrowded facilities, or the absence of appropriate treatment at a military medical center.

110 Environmental Protection

The Mississippi Department of Environmental Quality (MDEQ) develops comprehensive programs for the prevention, control, and abatement of air and water pollution in the state and is responsible for conserving, protecting, and improving the air and water quality. The MDEQ also makes interest-free loans available to eligible local governments to partially fund the cost of necessary wastewater treatment projects.

The Mississippi Department of Health's Bureau of Environmental Health protects the health and safety of the state's citizens through programs in food and milk sanitation, public water supply, wastewater disposal; boiler and pressure vessel safety, and radiological health. Chapter 7 provides more information on MDH programs.

111 Related Areas

Many other related programs complement the health care services mentioned in this chapter. The following are some of the primary sources of health-related services in Mississippi:

- United States Department of Agriculture (USDA) inspection and grading of meat and poultry;
- Mississippi Department of Human Services food stamp program, child welfare and protection, eligibility determination for Medicaid, and coordination and funding of programs for the elderly;
- Mississippi State Department of Education school lunch program, pupil transportation, health related services, and health and physical education;

• Mississippi Department of Economic and Community Development - community health education and planning.

112 Allocation of Public Funds

Table 5-1 presents the allocation of public funds for health and health-related services during Fiscal Year 2005. Where available, the table provides actual expenditures by the various agencies. The expenditures shown include some duplication, in that third party programs have reimbursed for services provided through institutions and organizations included in the table.

Table 5 - 1 Mississippi's State Supported Health Care System FY 2005

			St	ate General				
Category	Fe	deral Funds		Funds	0	ther Funds		Total
<u>Hospitals</u>								
University Medical								
Center - Consolidated		*	\$	131,139,243	\$:	557,624,513	\$	688,763,756
Public Health								
State Department of Health	φ.	114 567 007	\$	20.062.460	¢	77 116 207	\$	220 746 962
Social Welfare	\$	114,567,997	Þ	29,062,469	\$	77,116,397	Э	220,746,863
Social Wellate								
Division of Medicaid	\$2	,709,262,150	\$	247,025,158	\$ '	788,064,837	\$3	3,744,352,145
Mental Health	, -	,,,,,,,,,,,,,,,,,,,,,,,,,,,,,,,,,,,,,,,	7	, ,	7			,, ,,, _ ,
Department of Mental	Φ.	20 401 176	Φ.	100 170 722	Φ.	200 017 270	ф	506 500 105
Health - Consolidated	\$	28,401,176	\$	190,179,733	\$ 2	288,017,278	\$	506,598,187
Rehabilitation								
Vocational								
Rehabilitation	\$	31,954,926	\$	4,734,092	\$	4,999,660	\$	41,688,678
Disability								
Disability Determination	\$	23,195,625			\$	323,834	\$	23,519,459
Determination	Ψ	23,173,023			Ψ	323,034	Ψ	23,317,437
Special Disability	\$	1,828,974	\$	1,003,642	\$	7,583,694	\$	10,416,310
Vocational								
Rehabilitation for the								
Blind	\$	6,625,175	\$	1,053,999	\$	697,830	\$	8,377,004
Spinal Cord and Head								
Injury Program					\$	6,054,568	\$	6,054,568
Subtotal	\$	62 604 700	\$	6 701 722	\$		\$	
Public Education-Rehab	-	63,604,700	Ф	6,791,733	Ф	19,659,586	Ф	90,056,019
1 done Education-Kellau	<u> </u>	<u> </u>						
School for the Blind								
and Deaf	\$	558,467	\$	10,732,325			\$	11,290,792
Environmental Protection	<u>n</u>							
Department of								
Environmental Quality	\$	37,843,787	\$	11,521,271	\$	49,415,533	\$	98,780,591

^{*}Federal funds not reported separately; these funds are included in Other Funds

Source: State of Mississippi Proposed Budget for Fiscal Year July 1, 2006 to June 30, 2007. Actual expenditure for FY 2005

		·

CHAPTER 6 HEALTH PERSONNEL



Chapter 06 Health Personnel

High quality health care services depend on the availability of competent health personnel in sufficient numbers to meet the population's needs. Mississippi is traditionally a medically underserved state, particularly in sparsely populated rural areas and areas containing large numbers of poor people, elderly people, and minorities. This chapter discusses the areas of greatest need for health care personnel, focusing on physicians, dentists, and nurses, and recommends actions to help increase the numbers of health personnel in underserved areas.

Note: Various boards of licensure provide information for this chapter; the licensure of health professionals may not indicate whether they are currently practicing on the Mississippi Gulf Coast following Hurricane Katrina. The effect of the hurricane on health professionals practicing on the Mississippi Gulf Coast may be more apparent in licensing year 2007, which will be reported in next year's 2008 *State Health Plan*.

100 Availability of Adequate Health Manpower

Essential health service delivery requires an adequate supply and appropriate distribution of fully qualified physicians, nurses, and other health care personnel. Mississippi has an adequate total of physicians to meet national standards; however, the physicians are maldistributed through the state. As of April 2006, 75 counties or portions of counties were designated as health professional shortage areas for primary medical care. Mississippi needs to further encourage the training of primary care physicians who will practice in designated underserved areas. Consideration should be given to using community hospitals more extensively for residency training in family medicine.

Approximately 39 percent of Mississippi's dentists practice in the two major metropolitan areas: Jackson and the Gulf Coast. The state's goal is to improve the distribution of dentists so that no county has more than 5,000 persons per dentist and primary dental care is available within 30 minutes travel time of all areas.

The Mississippi Nurses' Association (MNA) and 25 nursing organizations are working together through the MNA's Nursing Organization Liaison Committee to address nursing manpower issues related to anticipated changes in the workplace. Through the efforts of this group, the Mississippi Legislature authorized an Office of Nursing Workforce to develop a statewide model for predicting nursing manpower needs and to initiate methods of transitioning nurses as needed from jobs in the acute care setting to jobs in the community.

The supply of allied health professionals has increased in recent years, with the work force distributed to virtually all health care settings. Firm conclusions about the supply and demand for allied health personnel are difficult to draw, because very little data is available for the study of these groups of health professionals. However, officials believe that changes in the health care delivery system, the aging of the population, and advances in health service techniques and technology will continue to increase the demand for qualified technologists and technicians.

Chapter 6 provides additional information on health care personnel in Mississippi.

In addition, the U.S. Health Resources and Services Administration (HRSA) supports the development of systems to improve access to preventive and primary care by providing funding, human resources, and technical assistance to states and community-based organizations. To

support state efforts, funds are provided for cooperative agreements to maintain a Primary Care Office (PCO) in each of the 50 states, the District of Columbia, and Puerto Rico.

The Mississippi Department of Health has housed a PCO for more than 20 years. The program is responsible for primary care needs assessment and plan development, health manpower recruitment, coordination of National Health Service Corps and foreign-trained providers, developing linkages with health professional schools, Health Professional Shortage Area designations, researching health care disparities, and assisting in marketplace analysis for primary care delivery sites. The PCO also assists in coordination of primary care services by working with Federally Qualified Community Health Centers and other organizations to help place physicians in underserved areas.

The PCO administers and/or makes recommendations regarding the placement of foreign medical graduates through the J-1 Visa waiver programs. Through these programs, an exchange visitor can be granted a waiver of the two-year foreign residence requirement of the Immigration and Nationality Act if their stay is in the public interest and they agree to serve in underserved areas. There are currently 97 foreign providers actively practicing in Mississippi – 16 placed through the Appalachian Regional Commission, 65 placed through the State Program, and 16 through the Delta Regional Authority.

The PCO also assists the National Health Service Corps (NHSC) in the placement of health care professionals—primary care physicians, dentists, nurse practitioners, and psychiatrists—in health professional shortage areas through loan repayment and scholarship programs. The current NHSC field strength is 56 and growing as a result of President Bush's Management for Growth initiative. The NHSC seeks to improve the health of underserved Americans by bringing quality primary health care professionals to communities in need, as well as supporting communities in their efforts to build better systems of care.

101 Physicians

The University of Mississippi Medical Center's School of Medicine has graduated 4,658 physicians, including 314 non-white physicians, since its first class in 1957. The school awarded 102 Doctor of Medicine degrees in school year 2004-2005. The class included 11 minorities, or 10.8 percent of the graduates.

Mississippi had 5,098 active medical doctors, 264 osteopaths, and 59 podiatrists licensed by the Board of Medical Licensure for licensing year 2006, for a total of 5,421 active licensed physicians practicing in the state. This number represents an increase of 116 physicians, or more than 2.13 percent, from licensing year 2005. In 2005, the Board revised its reporting policy, resulting in a decrease in the number of physicians by county in licensing year 2005. Previously, the Board reported physicians with a primary or a secondary practice location in Mississippi. Currently, the board reports only those physicians who indicate a primary practice location in Mississippi. Based on Mississippi's projected 2010 population of 2,975,551, the state has approximately one licensed physician for every 549 persons.

Approximately 15.9 percent of Mississippi's medical doctors cite the practitioner's office as their primary place of business; 23.1 percent cite clinics; 19.9 percent cite both hospitals and the practitioner's office, with no major setting determined; 17.3 percent cite hospitals; 5.6 percent cite

schools of medicine; and the remainder cite federal health facilities, schools, public health, or other areas.

Approximately 2,172 (42.6 percent) of the state's active medical doctors are primary care physicians, representing a ratio of one primary care physician for every 1,370 persons, based on 2010 projected population. The primary care physicians included 711 family practitioners, 111 general practitioners, 687 internal medicine physicians, 314 obstetrical and gynecological physicians, and 349 pediatricians. Table 6-1 presents the total number of medical doctors in all specialties; Table 6-2 presents the number of physicians by sex, race, and age per primary care specialty; and Map 6-1 depicts the total number of primary care medical doctors by county.

Mississippi had 75 counties or portions of counties designated as health professional shortage areas for primary medical care for 2006. The United States Department of Health and Human Services defines a health professional shortage area (HPSA) as a geographic area encompassing 30 minutes travel time and containing at least 3,500 persons per primary care physician. Areas with 3,000 persons per primary care physician are also designated if the areas meet any one of the following three criteria: 1) more than 100 births per year per 1,000 women aged 15-44; 2) an infant mortality rate of more than 20 infant deaths per 1,000 live births; or 3) more than 20 percent of the population with incomes below the poverty level.

Degree-of-shortage designations reflect the ratio of population to the number of full-time equivalent primary care physicians and the presence or absence of unusually high needs for primary health care services as demonstrated by the three conditions listed in the previous paragraph.

101.01 Minority Physicians

Mississippi had 977 minority physicians in licensing year 2006: 450 black, 358 Asian, 29 Indian, and 140 of other races. Blacks comprised 7.6 percent of the total active licensed physicians and Asians 6.6 percent. Using a non-white population figure of 1,159,565 (38.9 percent of the total 2010 projected population); the state has one minority physician for every 1,187 non-white persons. Considering black physicians only, there is one black physician for every 2,577 non-white persons; 283 (or 70 percent) of the state's black physicians were primary care physicians.

The UMC School of Medicine has graduated a total of 314 non-white physicians, with 11 minorities included in the 2004-2005 graduating class. Mississippi needs additional minority physicians to meet the high need for medical services in rural Mississippi. This need is heightened by socioeconomic factors such as education, income, and housing conditions. All of these factors affect health status.

101.02 Osteopaths

Mississippi had 264 active osteopaths licensed for licensing year 2006, distributed as follows: 109 in family practice; 40 in emergency medicine; 9 in general practice; 10 in anesthesiology, 26 in internal medicine, 9 in pediatrics, 11 in obstetrics and gynecology, and 50 in various other specialties.

Table 6 - 1 Medical Doctors by Specialty FY 2004

Adolescent Medicine	2	Neurology	85	Psychiatry	228
Aerospace Medicine	3	Neurology & Psychiatry	6	Psychiatry, Addiction	3
Allergy & Immunology	24	Neuropathology	2	Psychiatry, Child & Adolescent	21
Anesthesiology	257	Neuroradiology	2	1 sychiatry, Child & Adolescent	21
Thiestiestology	231	Nuclear Medicine		Public Health & General	
		Tradical Medicine		Preventive Medicine	12
Blood Banking/Transfusion				Dulmanary Diagona	22
Medicine	2			Pulmonary Disease	22
		Obstetrics & Gynecology	309	Pulmonary Medicine	43
Cardiac Electrophysiology	8	Occupational Medicine	9		
Cardiology	57	Oncology	10	Radiation Oncology	26
Cardiovascular Disease	90	Ophthalmology	151	Radiation Therapy	3
Clinical Genetics (M.D.)	1	Otolaryngology	48	Radiology	78
Clinical Neurophysiology	1	Otolaryngology / Neurotology	1	Radiology, Diagnostic	146
Critical Care Medicine	2	Otorhinolaryngology	49	Radiology, Vascular &	
				Interventional	17
Cytopathology	2				
		Pain Management	12	Rheumatology	28
Dermatology		Pathology, Anatomic	6	Roentgenology	1
Dermatopathology	2	Pathology, Anatomic & Lab Medicine	4	Roentgenology, Diagnostic	5
English Madisina	254	Pathology, Anatomic / Clinical	106	Consider Madinian	2
Emergency Medicine	254	Pathology, Clinical	3	Sports Medicine	2
Endocrinology Endocrinology, Diabetes, &	3	Pathology, Forensic	1		
Metabolism	16				
Endocrinology, Reproductive	3	Pediatric Allergy & Immunology	1	Surgery	17
		Pediatric Cardiology	5	Surgery, Facial Plastic	2
Family Practice	711	Pediatric Critical Care Medicine	3	Surgery, General	209
	, 1, 1	Pediatric Endocrinology	1	Surgery, General / Vascular	20
Gastroenterology	86	Pediatric Gastroenterology	2	Surgery, Hand	2
General Practice		Pediatric Hematology / Oncology	2	Surgery, Neurological	57
Geriatric Medicine	5	Pediatric Infectious Disease	1	Surgery, OB / GYN	4
Gynecologic Oncology	5	Pediatric Nephrology	1	Surgery, Orthopaedic	184
			•	Surgery, Otorhinolaryngology &	10.
		Pediatric Neurology	4	Facial Plastic	7
Hematology	1	Pediatric Otolaryngology	1	Surgery, Pediatric	4
Hematology & Oncology	16	Pediatric Pathology	1	Surgery, Plastic	10
		Pediatric Pulmonology	2		
				Surgery, Plastic & Reconstructive	41
Infectious Diseases		Pediatric Radiology	1	Surgery, Thoracic	9
Internal Medicine	687	Pediatric Sports Medicine	1	Suppose Thomasis / Cardiana 1	41
Lahamatamy Madiaina	1	Pediatrics		Surgery, Thoracic / Cardiovascular	41
Laboratory Medicine	1	Pediatrics	324	Surgery, Urological	31
Matamal & Fatal Madiaina	5	Dhyssical Madiaina & Dahah	21	Undersea Medicine	1
Maternal & Fetal Medicine Medical Genetics	5 4	Physical Medicine & Rehab Preventive / Aerospace Medicine	21		1 64
Medical Oncology	28	Preventive / Occupational -	3	Urology	04
ivicuicai Oncology	28	Environmental Medicine	1		
		Preventive Medicine / Occupational	-		
		Medicine	1	Other & Unknown	49
Neonatal & Perinatal Medicine	12				
Neonatology	5				
Nephrology	56			Total	5,098

Table 6 - 2 Medical Doctors in Mississippi - Federal and Nonfederal Specialty by Sex, Race, and Age License Year 2006

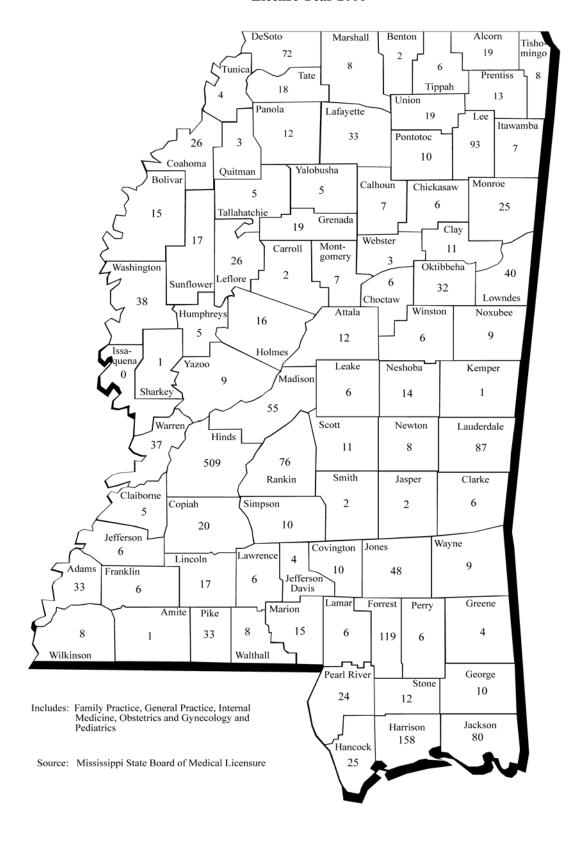
	Family	General	Internal		Pediatrics*	Non-Primary Care		
	Practice	Practice	Medicine	OB/GYN*	*	Specialists	Unknown	Total
Total	711	111	687	314	349	2,918	8	5,098
Sex								
Male	575	100	535	241	187	2,523	5	4,166
Female	136	11	152	73	162	395	3	932
Race								
White	588	91	444	256	266	2,517	3	4,165
Black	87	13	104	44	35		0	412
Indian	2	1	5	1	4	15	1	29
Asian	28	6	95	6	37	181	2	355
Other	6	0	39	7	7	76	2	137
Age								
Under 30	9	0	21	3	6	24	2	65
30 - 34	61	4	101	39	49	223	4	481
35 - 39	111	3	118	39	60	372	0	703
40 - 44	86	3	124	42	59	431	0	745
45 - 49	105	6	109	52	48	468	1	789
50 - 54	111	17	88	35	39		1	696
55 - 59	68	14	49	33	35	356	0	555
60 - 64	53	13	23	29	21	266	0	405
65 - 69	27	12	19	15	16	173	0	262
≥70	80	39	35	27	16		0	397

^{*}OB/GYN includes Gynecologic Oncology, Obstetrics, and Gynecology.

Source: Mississippi State Board of Medical Licensure

^{**}Pediatrics includes Pediatrics, Pediatric Allergy, Pediatric Cardiology, Pediatric Critical Care Medicine, Pediatric Emergency Medicine, Pediatric Endocrinology, Pediatric Gastroenterology, Pediatric Hematology – Oncology, Pediatric Infectious Disease, Pediatric Intensive Care, Pediatric Nephrology, Pediatric Neurology, Pediatric Otolaryngology, Pediatric Pathology, Pediatric Psychiatry, Pediatric Pulmonology, Pediatric Radiology, Pediatric Rheumatology, and Pediatric Sports Medicine.

Map 6 - 1 Active Primary Care Medical Doctors by County of Residence License Year 2006



102 Dentists

Numerically, dentistry represents the fourth largest health profession, following nursing, medicine, and pharmacy. The Mississippi State Board of Dental Examiners reported 1,407 licensed (1,212 "active" and 195 "inactive") dentists in the state for 2006, with 44 new dentists licensed during 2005. Based on Mississippi's 2010 projected population of 2,975,551, the state has one active dentist for every 2,455 persons.

The more populated areas of Mississippi are sufficiently supplied with dentists; however, many rural areas still face tremendous shortages, particularly in dentists who specialize in treating periodontal disease. A statewide assessment of dental needs conducted in FY 2005 by the MDH Office of Primary Care determined that 62 counties could qualify as dental health professional shortage areas. Currently, 44 counties have been designated by the HRSA Office of Workforce Analysis and another 16 counties are awaiting approval.

Mississippi's two major population centers contain the most active dentists. The Jackson area had a total of 324 active dentists in 2005, with 174 in Hinds County, 75 in Rankin County, and 75 in Madison County. The Gulf Coast region had the second largest count at 148, with 82 in Harrison County, 56 in Jackson County, and ten in Hancock County. Combined, these two metropolitan areas contained 39 percent of the state's total supply of active dentists.

On the opposite end of the spectrum, seven counties—Carroll, Franklin, Greene, Kemper, Quitman, Tunica, and Webster—had only one active dentist each and six counties—Amite, Benton, Humphreys, Issaquena, Jefferson, and Sharkey—had no active dentist. Map 6-2 presents the number of dentists per county.

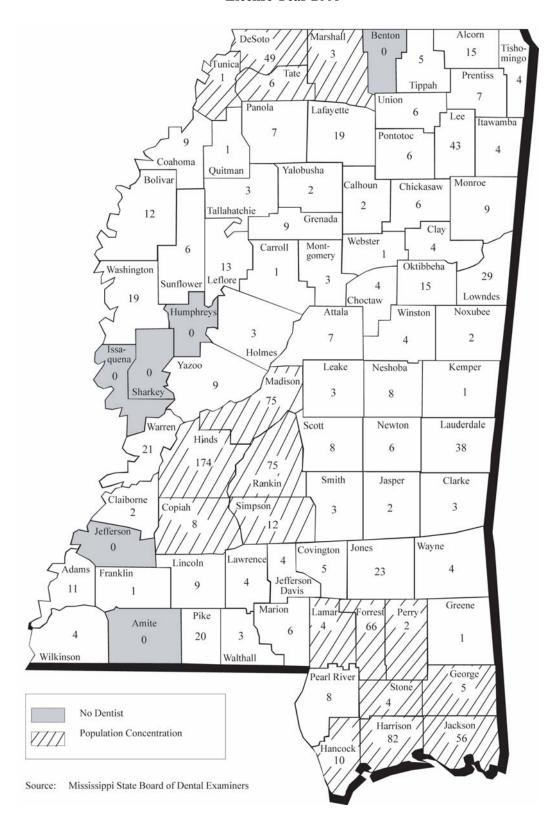
The University of Mississippi School Of Dentistry has awarded 792 Doctor of Dental Medicine degrees since graduating its first class in 1979, with 29 graduates in the school year 2004-2005. The School of Dentistry maintains 120 students overall, more or less equally divided among its four-year educational program.

The School of Dentistry accepts six residents each year in a general practice residency and six residents in an advanced education in general dentistry residency, for a total of 12 residents. Both residencies are one-year post-doctoral programs.

102.01 Nonwhite Dentists

A total of 68 non-white dentists have graduated from the UMC School of Dentistry, or 8.6 percent of its total graduates. The class of 2004-2005 included one non-white member.

Map 6 - 2 Active Dentists by County License Year 2006



102.02 Dental Hygiene Personnel

Registered dental hygienists are licensed oral health care professionals whose preventive services limit the extent of cavities and periodontal (gum) disease. They provide oral health care to patients by scaling and polishing teeth; charting oral conditions; taking and processing x-rays; applying preventive topical fluorides and sealants; and providing advice and instruction concerning oral health. Dental hygienists work as clinical practitioners, educators, researchers, administrators, managers, preventive program developers, and consultants. Registered (licensed) dental hygienists practice according to the requirements of individual state dental practice acts.

Dental hygienists are the primary allied dental personnel in Mississippi. The Mississippi State Board of Dental Examiners reported 1,195 licensed dental hygienists (979 active and 216 inactive) in Mississippi in 2006, with 87 new licenses issued during 2005.

Mississippi has five schools of dental hygiene: the School of Health Related Professions at UMC in Jackson, Mississippi Delta Community College in Moorhead, Meridian Community College in Meridian, Northeast Mississippi Community College in Booneville, and the Forrest County Center of Pearl River Community College in Hattiesburg. The schools reported a total enrollment of 82 first-year students and 76 second-year students in 2005-2006. Seventy-eight students graduated in 2005.

103 Nurses

Members of the nursing profession represent the largest single contingent of professional health care providers in the state. In fact, nurses in Mississippi outnumber all other health professionals combined. The Mississippi Board of Nursing regulated 47,155 nurses in FY 2005. Of this number, 45,162 were licensed to practice along with an additional 392 practicing in this state under a privilege to practice pursuant to compact licensure in another state. (The statistics referenced by the Mississippi Board of Nursing in the remainder of this chapter do not include nurses practicing in Mississippi under the privilege to practice pursuant to compact licensure in another state). Inactive licensure was issued to 1,993 nurses.

103.01 Registered Nurses

The Board reported 33,750 registered nurses (RNs) in Mississippi for FY 2005. Of this number, 24,859 (73.7 percent) were employed full time in nursing careers; 3,974 (11.8 percent) were employed part-time in nursing careers; 682 (two percent) were employed in non-nursing careers; 2,868 (8.5 percent) were unemployed; and 1,367 (four percent) held inactive status. Of the 28,833 RNs employed full-time or part-time in nursing, 18,633 (64.6 percent) were employed in hospitals; 1,477 (5.1 percent) in nursing homes; 1,854 (6.4 percent) in physicians' offices; 2,482 (8.6 percent) in community, public, or home health; 648 (2.2 percent) in schools of nursing; 514 (1.8 percent) in schools; and 3,225 (11.2 percent) in other nursing careers. Of the total number of RNs, 91 percent were female and nine percent male; 84 percent were Caucasian, 14 percent African-American, and two percent other. Registered Nurses by degree in FY 2005 included 2,385 diploma; 17,551associates; 1,054 baccalaureate non-nursing; 9,506

baccalaureate nursing, 665 masters non-nursing; 2,364 masters nursing; and 225 doctorate degrees.

103.02 Nurse Practitioner

Nurse Practitioner includes any person licensed to practice nursing in Mississippi and certified by the Board of Nursing to practice in an expanded role as a nurse practitioner. For FY 2005, there were 1,599 RNs certified for expanded role nursing as nurse practitioners in the following specialties: Acute Care Nurse Practitioner - 36; Adult Nurse Practitioner - 41; Adult Psychiatric/Mental Health Nurse Practitioner - 18; Certified Nurse Midwife - 26; Certified Registered Nurse Anesthetist - 487; Family Nurse Practitioner - 877; Family Planning Nurse Practitioner - 3; Family Psychiatric/Mental Health Nurse Practitioner - 17; Gerontological Nurse Practitioner - 5; Neonatal Nurse Practitioner - 30; Obstetrics/Gynecology Nurse Practitioner - 11; Pediatric Nurse Practitioner - 23; and Women's Health Care Nurse Practitioner - 25.

103.03 Licensed Practical Nurses

The Board of Nursing reported 13,405 licensed practical nurses (LPNs) in Mississippi for FY 2005. Of this number, 8,997 (67.1 percent) were employed full-time in nursing careers; 1,428 (10.7 percent) were employed part-time in nursing careers; 353 (2.6 percent) were employed in non-nursing careers; 2,000 (14.91 percent) were unemployed; and 627 (4.7 percent) held inactive license

Of the 10,425 LPNs employed full-time or part-time in nursing, 3,367 (32.3 percent) were employed in hospitals; 3,412 (32.7 percent) in nursing homes; 558 (5.4 percent) in community, public, or home health; 1,728 (16.6 percent) in physicians' offices; 343 (3.3 percent) in private duty; 73 (0.7 percent) in private industry; and 944 (9.1 percent) in other nursing careers. Of the total number of LPNs, 96 percent were female and four percent male; 64 percent Caucasian, 35 percent African-American, and one percent other.

There were 2,340 LPNs certified for an expanded role in FY 2005. Of this number, 2,185 LPNs were certified in an expanded role in intravenous therapy, 129 LPNs were certified in hemodialysis, and 26 were certified in both expanded roles.

103.04 Certified Nurse Aides/Assistants

The Department of Health's Bureau of Health Facility Licensure and Certification regulates the Nurse Aide Training and Competency Evaluation Programs. The Program certifies nurse aides to work in long-term care nursing facilities or distinct part/skilled nursing facilities in acute care hospitals that participate in the Medicare/Medicaid programs, as mandated by the Omnibus Budget Reconciliation Act of 1987. The Bureau develops requirements for approval of nurse aide training programs, conducts onsite inspections of nurse aide training programs, posts adverse findings against errant nurse aides in the Mississippi Nurse Aide Registry, and oversees the maintenance and content of the Registry.

As of December 31, 2005, Mississippi had 16,391 active Certified Nurse Aides on the Registry. A total of 2,244 nurses aides were certified during 2005. These numbers do not

reflect the nurse aides that work in sites other than skilled nursing facilities and distinct part skilled nursing sections of certain rural hospitals. To be classified as a certified nurse aide, an individual must successfully complete a state approved nurse aide training program and pass a competency evaluation that includes written, oral, and clinical skill examinations.

103.05 Nursing Education

In the fall of 2005, the Mississippi Institutions of Higher Learning's nursing education programs enrolled 4,607 students, a 6.9 percent increase from the 2004 enrollment of 4,307. Mississippi has 23 undergraduate and six graduate nursing education programs, preparing a variety of professional nurse specialists for teaching fields, administration, or clinical practice. The University Medical Center and the University of Southern Mississippi collaboratively offer a Ph.D. degree in Nursing.

Undergraduate nursing education includes 16 associate degree programs, which are located in 14 community or junior colleges and two public universities. These programs enrolled a total of 3,026 students in Fall 2005 (66 percent of the 4,607 students involved in nursing school). Undergraduate education also includes seven baccalaureate degree programs in five public universities and two private colleges. A total of 1,221 students participated in these programs for Fall 2005 (27 percent of all nursing students).

Mississippi offers six master's degree nursing programs in five public universities and one private college. These programs reported a total enrollment of 360 students in Fall 2005 (seven percent of all nursing students).

During FY 2005, 2,704 applicants were licensed as registered and licensed practical nurses by examination in Mississippi; 1,918 passed on the first attempt. In FY 2005, 1,950 Mississippi graduates of schools of nursing applied for licensure by examination through out the United States; 1,726, or 90 percent, passed the licensure examination on the first attempt.

104 Other Health Related Professionals

This section summarizes the status of health professional manpower in Mississippi in other specific categories.

104.01 Podiatrists

Foot care services are provided primarily by podiatrists, orthopedic surgeons, and general and family practice physicians. Podiatrists devote most of their practice to the treatment of soft tissue complaints and flat foot. Mississippi licensed 59 active, instate podiatrists for licensing year 2006. This number includes 43 general practitioners, 13 foot surgeons, two foot orthopedists, and one other or unknown. Age distribution included 15 aged 30-39, 27 aged 40-49, eight aged 50-59, and 10 aged 60 or over. Racial make-up was 37 white, 19 black, one Asian, and two of other race. Sex distribution was 45 males and 14 females.

Because most rural areas do not have a podiatrist, primary care physicians provide the majority of foot care. Under the formula for designation of podiatric care shortage areas, primary care

physicians are estimated to spend two percent and orthopedic surgeons 15 percent of their time treating patients needing general foot care.

104.02 Chiropractors

The practice of chiropractic involves the analysis of any interference with normal nerve transmission and expression and the procedure preparatory and complementary to the correction thereof, by adjustment and/or manipulation of the articulations of the vertebral column and its immediate articulations for the restoration and maintenance of health without the use of drugs or surgery. Chiropractors are licensed to use x-rays and therapeutic modalities.

The Mississippi State Board of Chiropractic Examiners reported 265 chiropractors available to practice in the state during 2006. Chiropractors were located in 51 of Mississippi's 82 counties. The highest number of chiropractors was located in the following counties: 35 in Harrison; 22 in Hinds; 20 in Jackson; 17 in DeSoto; and 15 in Lee.

104.03 Psychiatrists and Psychologists

As reported in Table 6-1, 252 licensed physicians practiced psychiatry in Mississippi during FY 2005. The Jackson metropolitan area contained 45.2 percent of the psychiatrists, with 71 in Hinds County, 28 in Rankin, and 15 in Madison. Harrison County had 25 psychiatrists; Lauderdale County had 14; and Forrest County had 17.

The Mississippi Board of Psychology reported 384 licensed psychologists in the state for 2006. Only individuals with doctorate degrees are eligible for licensure in Mississippi. As with psychiatrists, the majority of psychologists practice in the Jackson area or on the Coast. Smaller concentrations practice in DeSoto, Forrest, and Lafayette counties, with the remainder scattered throughout the state. The actual number of licensed psychologists providing clinical services to the public is reduced when those filling administrative or teaching positions are subtracted from the total. A substantial portion of the state receives insufficient psychological services, particularly the rural areas.

104.04 Licensed Professional Counselors

The Mississippi State Board of Examiners for Licensed Professional Counselors, established in 1985, regulates the activities of individuals rendering services to the public under the title of "Licensed Professional Counselor" (LPC). Mississippi Licensed Professional Counselors are highly trained to do assessment, diagnosis, and treatment of mental disorders. They provide an array of services including psychotherapy; marriage and family therapy; vocational, educational, rehabilitation counseling; and consultation. They practice in both the private (170) and public sectors; in university (102) and school (118) settings; community mental health centers (196); state facilities (73); hospitals (76); and, other settings such as rehabilitation programs, churches, probation programs, correctional facilities and private industry (133) (numerical counts as of April 2006).

The Board of Examiners for Licensed Professional Counselors reported 772 counselors in Mississippi in April 2006 and an additional 96 out-of-state residents with a Mississippi license.

The Board granted 45 new licenses so far during the 2006 fiscal year. Currently, licensed professional counselors reside in approximately 90 percent of Mississippi counties.

104.05 Optometrists

The Mississippi State Board of Optometry reported 283 optometrists licensed in Mississippi for 2006, with 274 of those certified to use diagnostic and therapeutic agents. Effective July 1, 2005, Mississippi optometrists are authorized to prescribe oral medications in the treatment of ocular disease. Under new regulations requiring standardization of licensure, all optometrists will be certified to use diagnostic and therapeutic agents by December 2006. The Board conducts two licensure examinations each year, on the second Saturday of January and of July. Although every county does not have a resident optometrist, many optometrists operate branch offices in adjoining counties.

104.06 Pharmacists

The State Board of Pharmacy reported approximately 2,682 licensed pharmacists in the state during 2005, with an additional 958 pharmacists licensed in Mississippi but living in other states. The Board issued a total of 113 pharmacist licenses during 2005 - 65 issued by examination and 48 by reciprocity. The University of Mississippi School of Pharmacy, located on the Oxford campus, offers a six-year pharmacy program. The curriculum includes a minimum of two years of pre-professional and four years of professional studies. The school graduated 77 students in 2005 with a Doctor of Pharmacy degree.

104.07 Veterinarians

The Mississippi Board of Veterinary Medicine listed 986 licensed veterinarians in Mississippi in January 2006, with approximately 846 in full-time active practice, and 47 in part-time practice. The Board reports that no licensed veterinarians reside in Benton, Choctaw, Greene, Issaquena, Quitman, or Tunica counties, but these counties have adequate access to veterinary services from veterinarians residing in adjacent counties in Mississippi and neighboring states. Mississippi State University, College of Veterinary Medicine, has graduated 1,002 veterinarians since its first class in 1981. The College will accept 72 new candidates as of August 2006.

104.08 Physician Assistants

Physician Assistants (PA's) are educated in the medical model to provide diagnostic, therapeutic, and preventive health care services with physician supervision. Physician Assistants work with physicians as part of a team in every medical and surgical specialty in every practice setting. Under the Physician Assistant Licensure Act, the State Board of Medical Licensure regulates the practice of PA's to include scope of practice, level of supervision, discipline, and other issues relevant to PA practice. PA's must pass a national certifying test and retest every six years. The Mississippi State Board of Medical Licensure issued 16 initial Physician Assistants licenses for licensing year 2006. Mississippi has a total of 67 physician assistants currently licensed in the state.

105 Allied Health Personnel

Allied health professionals render service in every aspect of health care delivery—emergency services, patient evaluation, treatment, therapy, testing, fabrication and fitting of medical devices, record maintenance, acute care, long-term care, and rehabilitation. This group of occupations exhibits wide variations in degree of responsibility, training, professional organization, regulation, employment settings, and characteristics of workers. Allied health personnel include technologists, therapists, and others who perform relatively high-level health care functions; technicians and assistants whose duties vary in complexity; and aides who perform routine supportive services. The scope of allied health education is similarly broad, ranging from limited post-secondary training to post-doctoral study.

For many occupations, responsibilities vary widely among employment settings and institutions. Other occupations are relatively new, and functions are still evolving. All of this diversity contributes to difficulty in developing reliable estimates of supply and demand for allied health personnel. This section discusses allied health occupations, training programs, and distribution throughout the state to the extent that information is available.

105.01 Physical Therapy Practitioners

Physical therapy (PT) practitioners provide preventive, diagnostic, and rehabilitative services to restore function or prevent disability from disease, trauma, injury, loss of a limb, or lack of use of a body part to individuals of all ages. Physical therapy practitioners also provide health care information to enhance function and to prevent disability and pain. Physical therapy is used to treat neurological disorders, nerve or muscular injuries, chest conditions, amputations, fractures, burns, arthritis, and many other conditions. Two categories of practitioners exist: physical therapist and physical therapist assistants.

In addition to treating and assessing the progress of patients, PT personnel work closely with other members of the health care team and instruct caregivers in treatment to be continued in the home. Practitioners provide services in hospitals, outpatient clinics, home health agencies, schools, and a variety of other settings. Practice patterns vary with employment settings.

A small number of Mississippi physical therapists have attained board-certified status in specific practice areas through advanced study/practice and successful completion of national certification examinations. Physical therapy assistants also have access to some specialty courses. Beginning July 2006, access to physical therapy services will be limited by insurance requirements and the licensure law that states that patients must be referred to physical therapy services for continued treatment by another health care provider, with some identified exceptions.

The Mississippi State Board of Physical Therapy reported 1,346 licensed physical therapists in Mississippi as of March 2006. Nine percent of the Mississippi resident physical therapy practitioners live in Hinds County, six percent in Harrison County, and eight percent in Madison County, for a total of 23 percent in three counties. Mississippi ranks 39th in the United States for the ratio of therapists per 100,000 population. The Board also reported 569 licensed physical therapist assistants, with 446 practicing in the state.

UMC provides Mississippi's only three-year Doctor of Physical Therapy program. The physical therapy program has graduated 1,092 therapists since initiation of the program in 1973 and 36 will receive the final Master of Physical Therapy degrees in May 2006.

Hinds Community College, Itawamba Community College, Meridian Community College, and Pearl River Community College offer educational programs leading to associate degrees as a physical therapist assistant. In 2005 Itawamba graduated 12 PTAs, Pearl River seven, Hinds seven, and Meridian 12. Presently, there is a need to only maintain existing programs. The U.S. Department of Labor projects a 21-35 percent increase in employment through 2010. Demand for physical therapy practitioners should continue as the number of individuals with disabilities or limited functions increases due to an aging population and medical development.

105.02 Speech Pathologists and Audiologists

The disciplines of speech-language pathology and audiology focus on disorders in the production, reception, and perception of speech and language. Although both provide specialized assistance to persons with communication problems, speech-language pathologists are primarily concerned with speech, language, and voice disorders, while audiologists concentrate on hearing problems.

The MDH reported 960 speech-language pathologists and 144 audiologists licensed in Mississippi as of April 2006, with 875 of the speech-language pathologists and 125 of the audiologists residing in the state.

105.03 Occupational Therapists

Occupational therapy is a health and rehabilitation profession that serves people of all ages who are physically, psychologically, or developmentally disabled. These health professionals work closely with other members of the rehabilitation health care team. Their functions range from diagnosis to treatment, including the design and construction of various special and self-help devices. OTs direct their patients in activities designed to help them learn skills necessary to perform daily tasks, diminish or correct pathology, and promote and maintain health. There are two levels of personnel: occupational therapists and occupational therapy assistants.

Therapists work in many different settings, including rehabilitative and psychiatric hospitals, school systems, nursing homes, and home health agencies. The nature of their work varies according to the setting. There are a number of recognized specialty areas, which have national examinations and certification.

The MDH reported 727 licensed occupational therapists and 255 certified occupational therapy assistants on its Mississippi roster as of April 2006, with 594 of the OTs and 217 of the OTAs residing in the state.

The School of Health Related Professions at UMC offers the only school of occupational therapy in the state. It is a master's entry level that consists of a three-year senior college program, following two years of prerequisite course work at either a community college or a four-year senior college. Beginning in 2007, a master's degree or higher in occupational therapy will be the minimal educational requirement nationally. The first masters-level class at UMC will graduate in 2006. The school has graduated 356 therapists since beginning its first

class in May 1989. The master's program received more than 78 applications for a maximum of 40 available slots to begin class in the summer of 2006.

Pearl River Community College has developed an OTA program which expects to graduate 13 OTAs in May of 2006. Future classes are expected to contain a maximum of 20 students. Holmes Community College expects to graduate 14 OTA candidates in May 2006, and also has a maximum class size of 20 students. Also, Itawamba Community College initiated an Occupational Therapy Assistant/Pre-Occupational Therapy Program in the fall of 2006. The initial class will contain approximately 12 students.

The U.S. Department of Labor, Bureau of Statistics, *Occupational Outlook Handbook* projects that the occupational therapy profession will increase faster than average, especially as the rapid growth of the number of middle-aged and elder individuals increases the demand for therapeutic services. This growth is projected to have an increase of 27 percent or more in employment through 2014. As there is an expansion of the school-age population, there will also be an expansion of services for disabled students, resulting in an employment growth in the school systems.

105.04 Emergency Medical Personnel

The training of emergency medical personnel includes ambulance drivers and emergency medical technicians (EMTs). Mississippi requires all ambulance drivers to have EMS driver certification (EMS-D). To qualify, an individual must complete an approved driver training program that involves driving tasks, vehicle dynamics, vehicle preventative maintenance, driver perception, night driving, and information on different driving maneuvers. This training offers both academic and clinical (practical hands on) experiences for the prospective ambulance driver.

EMT training involves EMT-Basic (EMT-B), EMT-Intermediate (EMT-I), and EMT-Paramedic (EMT-P). In accordance with federal Department of Transportation standards, EMT-B training includes basic life support, airway, breathing, Automated External Defibrillators (AED), circulation procedures, and assistance to patients with a limited number of drugs.

The EMT-I and EMT-P receive training in basic and advanced life support, also in accordance with federal Department of Transportation standards. Advanced life support involves basic life support plus definitive therapy. The emergency physician, the EMT-I, and the EMT-P constitute the advanced life support team. This team assesses and aggressively treats life-threatening conditions using advanced airway maneuvers, invasive procedures, cardiac monitors, drugs, defibrillation, intravenous fluids, and other adjuncts.

The EMT-I performs the same basic responsibilities as an EMT-B. In addition, the EMT-I uses adjunctive equipment to sustain life, such as intravenous therapy, airway management, and defibrillation.

The EMT-P must master a variety of complex skills that are not practiced by the basic level emergency medical technician, such as intravenous cannulation, endotracheal intubation (airway management), recognition and management of cardiac dysrythmia, and administration of drugs and intravenous fluids. Many of these procedures can be very hazardous if performed by poorly trained persons; thus the paramedic must take responsibility for continuing

competence and maintaining proficiency in those skills necessary to sustain life and prevent injury.

EMT personnel are certified for two year periods. For FY 2005 the MDH Bureau of Emergency Medical Services reported a total of 1,460 EMT Basics certified in the state; 1,096 EMT Paramedics; and 63 EMT intermediates.

The Legislature authorized the MDH Bureau of Emergency Medical Services (BEMS) to certify Mississippi(s medical first responders beginning July 1, 2004. Since that time, BEMS has certified 86 medical first responders.

105.05 Social Workers

Social workers practice and serve as an integral part of a complex and multidisciplinary health care system. The field of social work provides a network of services to all age groups, with a range of needs, in the form of diagnosis, treatment, rehabilitation, maintenance, and prevention in a variety of settings, including hospitals, nursing homes, clinics, hospices, and public health programs.

The Mississippi State Board of Examiners for Social Workers and Marriage and Family Therapists reported 4,191 licensed social workers available during FY 2006, 3,732 of whom reside within the state. Three categories of licensure exist for social workers: Licensed Social Worker (LSW) for those individuals at the baccalaureate level, Licensed Masters Social Worker (LMSW) for those individuals who practice at the master's level, and Licensed Certified Social Worker (LCSW) for those individuals who have fulfilled the requirements for LMSW and completed a two-year requirement for post-master's professional supervision.

The Board reported 589 LCSWs, 683 LMSWs, and 2,460 LSWs available in Mississippi during FY 2006. The highest number of Master's level social workers reside in three counties: Hinds – 109 LCSW's, 120 LMSW's; Harrison – 80 LCSW's, 78 LMSW's; and, Forrest - 36 LCSW's, 63 LMSW's. Approximately 38 percent of LCSW's and 36 percent of LMSW's reside in these three counties. A maldistribution of master's level social workers often causes problems in some counties where no master's level social workers are available for the supervision of baccalaureate level social workers, as is required for reimbursement by most health care payors.

Finally, the State Board of Examiners for Social Workers and Marriage and Family Therapists recently assumed licensure of marriage and family therapists in 2005. There are 397 licensed marriage and family therapists, of which 341 reside in the state.

105.06 Certified Medical Technologists

The American Society of Clinical Pathologists (ASCP) is the major certifying agency for medical technologists in Mississippi. Candidates may also obtain certification through the National Credentialing Agency for Laboratory Personnel (NCA). The total number certified by these two agencies is unknown; however, UMC is currently performing a workforce study to determine the actual number of CLS/MTS and CLT/MLTs certified in Mississippi.

Mississippi has two university-based schools for clinical laboratory scientists/medical technologists and two hospital-based programs. The University of Mississippi Medical Center's (UMC) program resides in the Department of Clinical Laboratory Sciences and its graduates receive a bachelor of science degree in clinical laboratory sciences. Students complete two years of academic preparation at any accredited institution of higher learning and then two years of upper division study at the Medical Center campus in Jackson. The undergraduate program also offers an expanded curriculum that allows students to specialize in the areas of molecular diagnostics, laboratory information systems, or laboratory management. UMC also offers a masters and a doctorate degree in clinical health sciences, with a specialty track in clinical laboratory sciences. This program is designed to prepare graduate level educators and managers for positions in universities and the clinical laboratory. The Department of Clinical Laboratory Science at UMC expects to graduate six senior students in May 2006. For the 2006-2007 academic year, UMC expects 20 junior and 14 senior students.

The University of Southern Mississippi (USM) offers a "modified two-plus-two program," in which students complete three years of study before entering the medical technology practicum. Students may complete the first two years of the curriculum at a community college or another senior college. The program has a process for articulation with accredited Medical Laboratory Technician (MLT) programs which provide career mobility for the associate degree-level technician. Once enrolled in the practicum, which is the senior year, students receive two semesters of study on the USM campus and then complete a 24-week clinical rotation at an affiliated hospital, which include Forrest General Hospital in Hattiesburg, Gulf Coast Medical Center in Biloxi, Memorial Hospital at Gulfport, and Singing River Hospital in Pascagoula. A Bachelor of Science (BS) degree is awarded upon completion of the program. The total number of majors is approximately 130 and 20 students have or will graduate in 2005-2006. The program experienced 100 percent placement for the last three years.

USM also offers two programs leading to the Master's degree in Medical Technology. One program is for individuals who possess certification as a medical technologist from a recognized national certifying agency, and the second program is for individuals who do not hold certification. The second program includes a medical technology practicum that allows the individual to become eligible to sit for a certification examination. Both the thesis and non-thesis options are available.

Mississippi's two hospital-based medical technology programs are located at North Mississippi Medical Center in Tupelo and Mississippi Baptist Medical Center in Jackson. In these programs, "three + one" students obtain three years of academic preparation at an institution of higher learning that has an affiliation agreement with the hospital program; then the students complete one year of clinical training in the respective hospital. These students receive a Bachelor of Science degree in medical technology from the university they attend. "Four + one" students complete a bachelor of science degree at any university, then complete one year of clinical training in the hospital with a certificate in medical technology. These programs graduated 12 students in 2005, expect to graduate 9 in 2006, and enroll 17 for the 2006-2007 term. Both programs experienced the lowest number of qualified medical technology applicants in 25 years.

Seven community colleges in the state offer two-year medical laboratory technician programs: Copiah-Lincoln, Gulf Coast, Hinds, Meridian, Mississippi Delta, Northeast, and Pearl River.

105.07 Certified Radiologic Technologists

Radiologic health services began with the diagnostic use of x-rays and the application of these and other forms of ionizing radiation for a limited number of therapeutic purposes. Now radiologic technology includes a wide variety of services ranging from diagnosis and therapy to radiation health and safety. New professions rapidly emerge as medical advances and technological developments introduce new equipment and instrumentation. Developments in ultrasound scanning, magnetic resonance imaging, and computerized tomography, including electronics, are revolutionizing the field.

The term "Radiologic Technology" actually encompasses all technologists specializing in radiography, nuclear medicine, radiation therapy, and diagnostic medical sonography. These technologists have national credentialing by the American Registry of Radiologic Technologists and are affiliated with the American Society of Radiologic Technologists. As of April 2006, 2,753 credentialed technologists were registered with the Department of Health.

Mississippi has nine radiologic technology programs located at community colleges: Meridian, Copiah-Lincoln, Mississippi Delta, Gulf Coast, Itawamba, Jones, Northeast, Pearl River, and Hinds. The University of Mississippi Medical Center is the only certificate program in the state. Itawamba Community College established the state's first ultrasound program in 2000, and additional programs have been established at Hinds and Jones Community Colleges. UMC teaches a nuclear medicine program.

The Mississippi Society of Radiologic Technologists states that the job market for technologists does not indicate a shortage at this time, and current program enrollment in the state is meeting the needs of the job market. No expansion of existing programs or establishment of new programs is recommended. A baccalaureate program for a BS in Health Sciences has been established via UMC and the University of Mississippi, with a second campus in Tupelo. A radiation therapy program may be considered in the future. The need for qualified instructors, particularly program directors, faces a critical shortage nationwide, and should be a major concern for educational institutions in the state.

105.08 Registered Dietitians and Licensed Nutritionists

Nutrition professionals provide medical nutritional therapy for the treatment of disease, as well as providing education for the prevention of disease and disability. As of April 2006, the MDH Division of Professional Licensure reported 619 regular and 37 provisionally licensed dietitians.

105.09 Respiratory Care Practitioners

Respiratory care practitioners are graduates of technician or therapist programs and work under the direction of qualified physicians. Respiratory care is a health care specialty offering a set of unique challenges in prevention, diagnosis, treatment, management, and rehabilitation of people with lung problems. The majority of respiratory care practitioners work in hospitals, while others are employed in home health care, sleep clinics, pulmonary rehabilitation, and education.

The MDH reported 1,954 (28 held temporary licenses) respiratory care practitioners licensed in Mississippi as of April 2006, with 1,676 residing in the state. All Mississippi hospitals have licensed respiratory care practitioners on staff. Seven community colleges offer two-year programs in respiratory therapy: Copiah-Lincoln, Gulf Coast, Hinds, Itawamba, Meridian, Northeast, and Pearl River.

105.10 Health Information Managers

Health Information Managers use computer technology to collect, organize, analyze, and generate health data for treatment, reimbursement, planning, quality assessment, and research. These health information professionals help safeguard the accuracy and privacy of patient information, while guaranteeing patients' access to their own records. This profession evolved from medical record administration within a hospital setting to an occupation responsible for the identification and organization of healthcare data from multiple sources. Health information managers work in acute care, ambulatory, long-term and mental health care facilities, industrial clinics, state and federal health agencies, private industry, and colleges and universities.

The School of Health Related Professions at the University of Mississippi Medical Center offers the state's only two-year upper division baccalaureate degree program for health information managers. Following graduation, the students are eligible to take the national registration exam and receive the credential RHIA, Registered Health Information Administrator. The RHIA is a manager and information specialist who interacts with other members of the medical, financial, and administrative staff to ensure that the information is protected, accurate, properly classified, and timely. RHIAs participate in the development and maintenance of health information systems.

Meridian, Hinds, and Itawamba Community Colleges offer two-year associate degree programs for the medical records technician. Students who satisfactorily complete these programs are eligible to take the examination for certification by the American Health Information Management Association and receive the credential RHIT, Registered Health Information Technician. RHITs perform a variety of technical health information functions, including evaluating health information, compiling health statistics, and coding diseases, operations, and procedures.

106 Health Manpower Standards

In planning for health manpower, one must consider the needs of current and projected populations for professional health services and the level of educational programs required to meet those needs. Unfortunately, significant numbers of professionals trained and educated in Mississippi leave the state, further increasing the difficulty of making accurate projections.

This section discusses standards and goals for the number of physicians, dentists, and nurses in Mississippi. The Department of Health recognizes that Mississippi needs additional health personnel in many fields; however, sufficient information is not available to estimate supply and demand for many professions, particularly allied health personnel.

106.01 Primary Care Physician Standard

The "National Guidelines for Health Planning" recommend a ratio of one primary care physician for every 2,000 persons. However, this ratio is a minimum number because it does not reflect the productivity of individual physicians nor the availability of physicians to all population groups. The U.S. Department of Health and Human Services requires a ratio of 3,500 persons per primary care physician to designate an area as a health professional shortage area for primary care. The Department will also designate areas with 3,000 persons per primary care physician if the area meets certain other conditions, as discussed at the beginning of this chapter. Mississippi had 75 counties or portions of counties designated as health professional shortage areas in July 2006.

Although the state as a whole has a ratio of one primary care physician per 1,370 persons based on 2010 projected population, the physicians are maldistributed. Almost 60 percent (1,257) of the 2,172 primary care physicians lived and practiced in only nine counties; Hinds County alone had 23.8 percent of the total. The Department of Health recommends a ratio of one primary care physician for every 2,000 people as a goal for every county not currently meeting this standard.

106.02 Dentist Standard

The U.S. Department of Health and Human Services requires a ratio of 5,000 persons per dentist to designate an area as a health professional shortage area for dental care. This ratio is also the Mississippi standard. Based on a 2010 projected population of 2,975,551, the state currently has one active dentist for every 2,455 persons; however, as with physicians, the dentists are maldistributed through the state. Approximately 39 percent of Mississippi's dentists practice in the two metropolitan areas: Jackson and the Gulf Coast. Other counties have few dentists or none at all. The state's goal is to improve the distribution so that no county has more than 5,000 persons per dentist and primary dental care is available within 30 minutes travel time of all areas

106.03 Nursing Standard

Based on the 2010 projected population, Mississippi currently has one registered nurse employed full-time in a nursing career for every 120 persons, and one licensed practical nurse employed full-time in a nursing career for every 331 persons. The role of the nurse continues to expand, and nurses sometimes provide health care in rural areas which do not have access to physicians. The state supports the diverse nursing education programs throughout Mississippi and recognizes the importance of the nurse's role as a provider of quality and economical health care in a variety of health care areas.

107 Strategies for Meeting Health Manpower Shortages

In attempting to recommend or suggest health system changes necessary to reach established manpower standards, one must remember that several variables have unpredictable effects. The recommendations presented here are based upon the judgment, experience, and current knowledge of the planning staff.

107.01 Physicians

Mississippi meets the minimum national standard statewide, but does not meet the standard in every county. The following recommendations would help the state improve its primary care physician to population ratio in underserved counties:

- 1. Increased retention of Mississippi graduates who go out of the state for primary care residency training.
- 2. Increased primary care residency opportunity within the state through expansion of the federally funded Area Health Education Center (AHEC) program established by the University of Mississippi Medical Center. AHEC provides off-site educational experiences in local communities for students and medical residents. Medical students and residents who receive a portion of their training in rural communities are more likely to return to those areas upon completion of training.
- 3. Continuation of the Family Medical Education Scholarship program begun in 2001. This scholarship provides up to the cost of attendance as defined by the Office of Student Financial Aid at the University of Mississippi Medical Center (UMMC). Funds permitting, the program will award scholarships up to 20 medical students who attend UMMC and who commit to practice family medicine in a medically underserved area of Mississippi that is designated a "critical needs" area for six years upon completion of medical training. Currently, five UMMC students participate in the program.
- 4. Provision of a 10 percent bonus under the Medicaid program for primary care physicians practicing in Health Professional Shortage Areas (HPSAs). The federal Medicare program currently awards a 10 percent reimbursement bonus to physicians who practice in HPSAs to recognize the reduced earning capacity associated with practicing in a rural area and the need to attract additional physicians to these areas. Extending this bonus to primary care physician payments under the Medicaid program would serve as an increased incentive to attract needed doctors to underserved areas of the state.

107.02 Dentists

As with physicians, the state as a whole meets the minimum national standard for dentists, but many counties do not. Changes recommended to help achieve this goal in the provision of dental care are as follows:

- 1. An incentive program to encourage dentists to settle in rural areas where access to dental care is limited.
- 2. An innovative financial aid package for financially disadvantaged and/or minority applicants that is competitive with financial aid packages offered throughout the southeastern United States. The Omnibus Loan or Scholarship Act of 1991 created a program of scholarship aid for dentists as well as physicians, but funding has been inadequate to achieve substantial results.

107.03 Nurses

The Mississippi Nursing Organization Liaison Committee (NOLC), a committee of the Mississippi Nurses Association composed of representation from 25 nursing organizations, has worked proactively to address nursing workforce issues related to anticipated changes in nursing and the health care delivery system. Through the efforts of the NOLC, the Mississippi Legislature passed the Nursing Workforce Redevelopment Act during the 1996 Session. The Act authorized the Mississippi Board of Nursing to establish an entity that would be responsible for addressing changes impacting the nursing workforce.

In 1996, the NOLC also received a three-year Robert Wood Johnson Foundation (RWJF) *Colleagues in Caring* grant entitled *Mississippi Nursing Workforce 2000*. The grant's objectives were closely aligned with the efforts of the Nursing Workforce Redevelopment Act. Maximum effectiveness was obtained through the combination of the funds, goals and objectives, advisory boards, and staff of the two projects. The effort resulted in the formation of the Office of Nursing Workforce Redevelopment (ONWR) with several objectives, including: (1) the development and implementation of a systematic annual survey for nursing manpower needs and projections and (2) the development of a competency model to assist students in articulation and mobility within the multi-level nursing education system.

In March 1999, the ONWR received an additional three-year grant from the Robert Wood Johnson Foundation as one of 20 participants in Stage II of the *Colleagues in Caring* grant initiative. In 2001, with endorsement from NOLC and spearheaded by the Mississippi Nurses Association (MNA), an amendment to the original legislative act was passed. This amendment changed the name to the Office of Nursing Workforce (ONW) and authorized ONW to establish systems to ensure an adequate supply of nurses to meet the health care needs of the citizens of Mississippi. Additionally, the office received \$100,000 from the Legislature. ONW's commitment to designing policy strategies and leadership development will assist in positioning Mississippi as one of the states leading the effort to proactively address nursing workforce issues through policy and planning.

Currently, with funding from the legislature and the Mississippi Development Authority, ONW is working with the Mississippi Council of Deans and Directors of Schools of Nursing, the Mississippi Nurses Association and the Mississippi Organization of Nurse Executives to address issues vital to nursing. These issues include faculty shortages, barriers to nursing education, recruitment into nursing, scholarship funding, the image of nursing, service/education collaboratives, retention of nursing service employees, and leadership training for nurses. More information is available by calling ONW or visiting www.monw.org.

107.04 The Mississippi Educational Mobility Effort

Working with a consultant and the Office of Nursing Workforce Redevelopment, the Mississippi Council of Deans and Directors of Schools of Nursing (the Council) developed and approved the *Mississippi Competency Model* (the Model) for testing. The document clearly defined major nursing roles and the competencies within each role. Competencies for all levels of nursing education in the state were identified, including those for licensed practical nursing (LPN), associate degree nursing (ADN), baccalaureate degree nursing (BSN), and master of science in nursing (MSN) programs. The Model served to identify the uniqueness of each level of nursing preparation as it related to expected competencies and will assist health planners to

more clearly understand the various curricula offered within Mississippi's nursing education system to facilitate educational mobility.

Because there were no doctoral programs in Mississippi during the original Model development, Ph.D. competencies were not included. Since that time, the University of Mississippi Medical Center School of Nursing in Jackson and University of Southern Mississippi School of Nursing in Hattiesburg have developed programs leading to a Ph.D. in Nursing. A Task Force on Doctoral Competencies was established in 2001 to facilitate the development of the doctoral competencies. The revised model is now known as the Mississippi Nursing Competency Model and can be accessed via the Internet at www.monw.org.

107.05 Nursing Workforce Requirements

The determination of nursing workforce needs requires strategic synthesis of data concerning the supply of and demand for nurses. Currently, nurse supply data are available from the Mississippi Board of Nursing. To determine the demand for nurses, the MDH Division of Licensure and Certification added a survey to existing agency licensure renewal application forms mailed to acute care hospitals, long-term care facilities, and home health agencies. Employers were asked to report their 2004 or 2005 budgeted full-time equivalent (FTE) positions and vacancies for multiple categories of Registered Nurses (RNs), for Licensed Practical Nurses (LPNs), and for ancillary personnel. Additionally, employers were asked to project the number of FTEs they *intend* to have in the following two years for each of the personnel categories. Responses were returned to the Office of Nursing Workforce for analysis. Surveys were received from 93 hospitals and 186 aging and adult service facilities. Respondents for hospitals and aging and adult service facilities were well distributed throughout the state (Table 6-3).

Table 6 - 3
Number and Percent of Hospitals and Aging and Adult Service Employers
Responding by Public Health District

Public Health		pital	Aging and Adu Services			
District	Counties Included	N	риаг %	N	%	
District	Coahoma, DeSoto, Grenada, Panola,	11	70	11	70	
	Quitman, Tunica, Tate, Tallahatchie,					
I	Yalobusha	6	6.5	12	6.5	
	Alcorn, Benton, Itawamba, Lafayette, Lee,					
	Marshall, Pontotoc, Prentiss, Tippah,					
II	Tishomingo, Union	10	10.8	28	15.1	
	Attala, Bolivar, Carroll, Holmes, Humphreys,					
	Leflore, Montgomery, Sunflower,					
III	Washington	10	10.8	19	10.2	
	Calhoun, Chickasaw, Choctaw, Clay,					
	Lowndes, Monroe, Noxubee, Oktibbeha,					
IV	Webster, Winston	12	12.9	17	9.1	
	Claiborne, Copiah, Hinds, Issaquena,					
	Madison, Rankin, Sharkey, Simpson, Warren,					
V	Yazoo	17	18.3	42	22.6	
	Clarke, Jasper, Kemper, Lauderdale, Leake,					
VI	Neshoba, Newton, Scott, Smith	14	15.1	18	9.7	
	Adams, Amite, Franklin, Jefferson,					
	Lawrence, Lincoln, Pike, Walthall,					
VII	Wilkinson	9	9.7	17	9.1	
	Covington, Forrest, Greene, Jefferson					
VIII	Davis, Jones, Lamar, Marion, Perry, Wayne	10	10.8	18	9.7	
	George, Hancock, Harrison, Jackson, Pearl					
IX	River, Stone	5	5.4	15	8.1	
Total	All Counties	93	100.0	186	100.0	

Source: Office of Nursing Workforce

107.06 Demand for Nursing Personnel in Hospitals

Registered Nurses (RNs). The 93 responding hospital employers reported a total of 12,085 budgeted FTEs for 2005. The RN FTEs include all RNs in a variety of roles in addition to staff nurses. These roles include administration, patient and in-service education, quality improvement, infection control, advanced practice nurses (nurse practitioner, clinical nurse specialist, nurse-midwife, and nurse anesthetist), and other roles. Of the total number of budgeted RN FTEs, 951.4 were vacant, resulting in a vacancy rate of 7.9 percent, slightly higher than last year's 7.7 percent.

Among employers reporting total RN FTEs, 85 provided data for 2005 budgeted FTEs and the total number of RN FTEs they intend to budget in 2006 and 2007. The current and intended numbers of RN FTEs reported by these employers are: 9,539 in 2005; 9,821 in 2006; and 9,992 in 2007. The intended increase of 453 budgeted RN FTEs represents an overall 4.7 percent increase in budgeted RN FTEs over the three-year period.

A total of 83 employers provided data on the educational level of RN employees in 2005. The greatest percentage of RNs in hospitals hold the associate degree. The percent of RNs employed by hospitals at each educational level in 2005 were: diploma, 3.0 percent; associate degree, 62.0 percent; baccalaureate degree, 29.9 percent; master's degree 5.0 percent; and doctorate, 0.1 percent.

Budgeted 2005 FTEs and vacancy rates were reported for specific categories of RN personnel. For RN staff nurse FTEs, hospital employers reported a 7.9 percent vacancy rate (N=93). Employers reported a 6.5 percent vacancy rate (N=91) for RNs in administrative positions. Employers reported a 7.1 percent vacancy rate (N=71) for RNs in infection control roles, a 7.4 percent vacancy rate (N=66) for in-service educators, a 1.7 percent vacancy rate (N=62) for RNs in quality improvement roles, a 3.9 percent vacancy rate (N=51) for case managers, a 1.8 percent vacancy rate (N=31) for RNs in patient educator roles, a 6.8 percent vacancy rate (N=14) for RNs in first assistant roles, and a 7.8 percent vacancy rate (N=13) for clinical nurse specialists.

The actual numbers of personnel listed by employers in some categories were too small for further analysis. Budgeted 2005 FTEs as well as intended FTEs for 2006 and 2007 for selected specific categories of RNs employed in hospitals are shown in Table 6-4. Since not all hospitals employ or intend to employ all categories of RN personnel, there are differing numbers of employers responding.

Most RNs working in hospitals are identified as staff nurses (87.6 percent). Among employers providing FTE data across all three time periods, there is moderate intention to increase the number of budgeted RN staff nurse FTEs between 2005 and 2007. Other growth areas appear to be in the specific RN categories of infection control, in-service educators, family nurse practitioners, and certified registered nurse anesthetists. There is minimal intention to increase the number of budgeted FTEs in other categories.

Table 6 - 4
Personnel Categories, Number of Hospital Employers Providing FTE Data Across All
Three Time Periods and the Percent Change for Selected Categories of RN Personnel

		2005	2006	2007		
	Number of	Budgeted	Intended	Intended	Change	Percent
RN Personnel Category	Employers	FTEs	FTEs	FTEs	in FTEs	Change
RN Staff	85	8,305	8,283	8,422	117	1.4
Administrator	84	735	746	760	25	3.4
Case Manager	45	N/A	N/A	N/A	N/A	N/A
Quality Improvement	56	106	106	106	0	0.0
Clinical Nurse Specialist (CNS)	10	57	62	68	11	19.3
Infection Control	64	61	64	64	3	4.9
Inservice Educator	58	112	115	116	4	3.6
Patient Educator	26	44	45	45	1	2.3
First Assistant	11	22	23	23	1	4.5
Family Nurse Practitioner	44	167	169	171	4	2.4
Acute Care NP	12	20	25	26	6	30.0
Certified Registered Nurse	37	174	185	191	17	9.8
Anesthetist (CRNA)						

Source: Office of Nursing Workforce

Approximately 73 percent of the employers, a slight increase over last year, indicated they had difficulty recruiting one or more categories of RNs in 2005. Areas of need listed most frequently were: medical/surgical units, critical care areas, emergency room, psychiatric, and geriatric psychiatric units. Twenty-five hospitals reported the use of a total of 225 RNs licensed under the compact licensing agreement.

Employers had the opportunity of listing nursing continuing education needs for their hospitals. The primary continuing education needs cited were ACLS/PALS/ATLS/trauma care, patient safety, medications, critical thinking, documentation (particularly legal aspects), regulatory issues and standards, leadership/management skills.

Licensed Practical Nurses (LPNs). Eighty-five employers provided vacancy and total budgeted LPN FTEs in 2005. Respondents reported 2,160 budgeted LPN FTEs and 261 FTE vacancies, resulting in an LPN vacancy rate of 12.1 percent, slightly higher than last year's rate of 11.6 percent. Sixteen hospital employers (17 percent) indicated they had difficulty recruiting LPNs in 2005.

LPN FTEs were reported for 2005, 2006, and 2007 by 76 employers. The current and intended number of LPN FTEs was reported as: 1,670 in 2005; 1,704 in 2006; and 1,737 in 2006. The intended increase of 67 budgeted LPN FTEs represents an overall 3.9 percent increase in LPN FTEs over the three-year period, a decrease from last year's predicted increase of 5.9 percent.

Ancillary Personnel. Ancillary personnel vacancy and total budgeted FTEs for 2005 were reported by 86 employers. There were a total of 5,300 budgeted ancillary personnel FTEs and 438 FTE vacancies, resulting in a vacancy rate of 8.3 percent for ancillary personnel, slightly higher than last year.

A total of 77 hospital employers reported budgeted FTE data for ancillary personnel for 2005, 2006, and 2007. The current and intended numbers of ancillary personnel FTEs are: 4,213 in 2005; 4,278 in 2006; and 4,314 in 2007. The intended increase of 272 budgeted FTEs represents an overall 2.4 percent increase in ancillary personnel FTEs over the three-year period, less than half of the 5.8 increase predicted last year.

Temporary Personnel. Employers were asked whether they used temporary help to staff their facilities. The majority of employers (N= 57, 61 percent) indicated they do not use temporary help. Of the 36 hospitals reporting the use of temporary nursing service staff, 30 (83.3 percent) used 8.2 percent or less. Eighty-two (88 percent) employers indicated they used part-time staff. Of the 82 hospitals reporting use of part-time personnel, 53 (65 percent) used 20 percent or less. The number of hospitals reporting the use of temporary personnel decreased and the number reporting use of part-time personnel increased from 2004 to 2005.

107.07 Demand for Nursing Personnel in Aging and Adult Services

Registered Nurses (**RNs**). The 186 responding employers reported a total of 1,442 budgeted RN FTEs for 2006. The RN FTEs include all RNs in a variety of roles in addition to staff nurses including administration, quality improvement, in-service education, advanced practice (nurse practitioners, clinical nurse specialist), and other roles. Of the total number of budgeted RN FTEs, 185.5 were vacant resulting in a vacancy rate of 12.9 percent, slightly higher than last year's vacancy rate. Fifteen facilities reported the use of a total of 45 RNs licensed under the licensing compact agreement.

Among employers reporting total RN FTEs, 182 provided data for 2006 budgeted FTEs and the total number of RN FTEs they intend to budget in 2007 and 2008. The current and intended numbers of RN FTEs reported by these employers are: 1,423 in 2006; 1,495 in 2007; and 1,577 in 2008. The intended increase of 154 budgeted RN FTEs represents an increase of 10.8 percent in budgeted RN FTEs over the three-year period, substantially higher than last year's predicted increase of 3.2 percent.

A total of 183 employers provided data on the educational level of RN employees in 2006. The greatest percentage of RNs in aging and adult services hold the associate degree. The percentage of RNs employed at each educational level in 2006 were: diploma, 5.6 percent; associate degree, 76.1 percent; baccalaureate degree, 15.7 percent; master's degree, 2.5 percent; and doctoral degree, 0.1 percent. A total of 166 employers reported their intention to increase RNs by educational level through 2008. There is no intent to increase diploma, masters, or doctoral prepared RNs. There is intent to increase associate degree nurses by 7.9 percent and baccalaureate nurses by 12.6 percent.

Budgeted 2006 FTEs and vacancy rates were reported for specific categories of RN personnel. For RN staff nurse FTEs, employers reported a 14.5 percent vacancy rate. Aging and adult services employers reported a 9.5 percent vacancy rate for RNs in administrative positions. Reported vacancy rates were 14.3 percent for quality improvement FTEs and 16.2 percent for in-service educator FTEs. Budgeted 2006 FTEs, as well as intended FTEs for 2007 and 2008 for selected specific categories of RNs employed in aging and adult services are shown in Table 6-5. Since not all aging and adult services agencies employ or intend to employ all categories of RN personnel, there are differing numbers of employers responding.

Table 6 - 5
Personnel Categories, Number of Aging and Adult Services Employers
Providing FTE Data Across All Three Time Periods,
And the Percent Change for Selected Categories of RN Personnel

RN Personnel Category	Number of Employers	2006 Budgeted FTEs	2007 Intended FTEs	2008 Intended FTEs	Change in FTEs	Percent Change
Staff	167	765	823	837	72	9.4
Administrator	169	377	379	381	4	1.1
Quality Improvement	81	98	102	103	5	5.1
Inservice Educator	73	66	69	71	5	7.6
Other RN's	56	105	107	107	2	1.9

Source: Office of Nursing Workforce

The majority of RNs working in aging and adult services are identified by employers as staff nurses (54 percent). Among employers providing FTE data across all three time periods, there is intention to increase the number of budgeted RN staff nurse, administrative, quality improvement, and in-service education FTEs between 2006 and 2008. Several other categories of RN personnel were listed for employer responses. However, the actual number of personnel listed by employers in these categories is too small for further analysis. These categories include clinical nurse specialists and nurse practitioners. Eight facilities reported use of clinical nurse specialists and ten reported use, or intended use, of nurse practitioners. Fifty-six employers indicated they used RNs in roles other than those listed, such as MDS coordinators, case management, care plan coordinators, and assessment coordinator.

Recruitment difficulties were reported by 144 facilities (77.4 percent). Eighty (43 percent) of aging and adult services employers indicated they had difficulty recruiting RNs in 2006. Employers had the opportunity of listing nursing continuing education needs for their facilities. Again, documentation was most frequently listed as a continuing education need, followed by leadership/management/supervisory skills, wound care, regulatory and legal issues, and medication administration.

Licensed Practical Nurses (LPNs). Vacancy and total budgeted LPN FTEs for 2006 were reported by 186 aging and adult services employers. Respondents reported 2,654 budgeted LPN FTEs and 333 FTE vacancies, resulting in an LPN vacancy rate of 12.6 percent and representing little change over last year's vacancy rate of 12.5 percent. Of those 186 employers providing data for 2006, a total of 106 (57 percent) indicated difficulty recruiting LPNs in 2006. Twenty-four facilities reported the use of a total of 122 LPNs licensed under the compact licensing agreement.

LPN FTEs were reported for 2006, 2007, and 2008 by 183 employers. The current and intended numbers of LPN FTEs are: 2,619 in 2006; 2,737 in 2007; and 2,756 in 2008. The intended increase of 137 budgeted LPN FTEs represents an overall 5.2 percent increase in budgeted LPN FTEs over the three-year period.

Ancillary Personnel. Ancillary personnel vacancy rate and total budgeted FTEs for 2006 were reported for 178 aging and adult services employers. A total of 7,635 ancillary personnel FTEs

and 615 FTE vacancies were reported, resulting in a vacancy rate of 8.0 percent for ancillary personnel. Sixty (32 percent) of the employers indicated difficulty recruiting ancillary personnel. The percentage of employers indicating difficulty recruiting certified nursing assistants has almost doubled in the past year.

A total of 174 aging and adult services employers reported budgeted FTE data for ancillary personnel for 2006, 2007, and 2008. The current and intended numbers of ancillary personnel FTEs are: 7,524 in 2006; 7,737 in 2007; and 7,719 in 2008. The intended increase of 195 budgeted FTEs represents an overall 2.6 percent increase in budgeted ancillary personnel FTEs over the three-year period.

Temporary Personnel. A total of 80 aging and adult services employers (43.0 percent) indicated they use temporary nursing personnel. Of the 71 employers indicating a percent of temporary help, the majority indicated use of 20 percent or less for their nursing personnel requirements. Use of part-time staff was reported by 150 (80.6 percent) of facilities. The majority of those facilities use 20 percent or less. Only two (1.1 percent) indicated use of foreign trained nurses.

107.08 School of Nursing Data

Data for the following section were extracted from annual 2006 surveys administered to the Deans and Directors of Schools of Nursing by the Southern Regional Education Board (SREB) Council on Collegiate Education for Nursing and the Mississippi Office of Nursing Workforce. Permission to use the data was granted by SREB and the Mississippi Council of Deans and Directors of Schools of Nursing.

Currently, there are 21 state accredited Mississippi Schools of Nursing, including 7 baccalaureate degree programs and 16 associate degree programs. Twenty-one (100 percent) schools participated in the survey:

- 1. Alcorn State University
- 2. Coahoma Community College
- 3. Copiah-Lincoln Community College
- 4. Delta State University
- 5. East Central Community College
- 6. Hinds Community College
- 7. Holmes Community College
- 8. Itawamba Community College
- 9. Jones County Community College
- 10. Meridian Community College
- 11. Mississippi College

- 12. Mississippi Delta Community College
- 13. Mississippi Gulf Coast Community College
- 14. Mississippi University for Women
- 15. Northeast Mississippi Community College
- 16. Northwest Mississippi Community College
- 17. Pearl River Community College
- 18. Southwest Mississippi Community College
- 19. University of Mississippi Medical Center
- 20. University of Southern Mississippi
- 21. William Carey College

Respondents reported that not every student admitted to associate, baccalaureate, masters, and doctoral programs subsequently enrolled. Additionally, all programs, other than doctoral, reported having qualified students who were not admitted. Eleven of the fourteen associate degree programs could not have accepted more students. Six of the seven baccalaureate programs could not have accepted more students. Four of the six masters programs could have accepted more students.

Both Associate and Baccalaureate programs listed (1) lack of faculty to teach students, (2) lack of campus resources, e.g., classroom/lab space and (3) limited clinical sites for interactive learning experiences as the top three factors preventing acceptance of more students in the program. Masters programs cited lack of qualified applicants and lack of faculty to teach students as the most common factors that prevented acceptance of more students.

The total number of full-time and part-time students reported by participating schools is 5,188 (see Table 6-6). Of those students, 1,811 are expected to graduate by August 2006. Approximately 20.1 percent (1,041) of students currently enrolled in participating programs are male (a seven percent increase as compared to last year) and the majority are Caucasian (see Table 6-6).

Table 6 - 6 Nursing Student Status and Gender

Program Type	Full	-Time	Par	t-Time	Total	Male*	Female*	Expect to Graduate August 06
ADN	3,478	98.6%	49	1.4%	3,527	782	2,656	1,130
BSN	1,148	93.0%	86	7.0%	1,234	217	1,017	496
MSN	250	64.1%	140	35.9%	390	36	354	175
PHD	21	56.8%	16	43.2%	37	6	31	10
Total	4,897	N/A	291	N/A	5,188	1,041	4,058	1,811

*89 (1.7 %) students not identified by gender.

Source: Office of Nursing Workforce

Table 6 - 7
Number of Students by Ethnic/Racial Group*

Program Type	African American	American Indian / Alaskan Native	Asian	Caucasian (non-Hispanic)	Hispanic	Other
ADN	721	6	27	2,647	30	7
BSN	277	4	14	924	9	6
MSN	100	0	3	283	4	0
PHD	8	0	0	28	0	1
Total*	1,106	10	44	3,882	43	14
Percent	21.3%	0.2%	0.8%	74.8%	0.8%	0.3%

* 89 (1.7%) students not identified in ethnic/racial groups.

Source: Office of Nursing Workforce

Participants reported 459 budgeted full time positions in the nursing education units; 40 (8.7 percent) were unfilled. Twenty-five nurse educators resigned during the 2005-2006 academic year for various reasons. The primary reasons for resignation were salary and relocation due to Hurricane Katrina. Thirteen nurse educators are expected to resign during the 2006-2007 academic year.

Ten nurse educators retired during the 2005-2006 academic year, with 15 retirements projected for the 2006-2007 academic year, 23 retirements predicted for the 2007-2008 academic year, and 37 retirements predicted for the 2008-2009 academic year. Ninety percent of the nurse educators who retired during the 2005-2006 academic year were in the 56 to 65 age group. Eighty-five retirements and 38 resignations through the 2008-2009 academic year in conjunction with the 40 unfilled nurse educator positions would result in a vacancy rate of 35.5 percent (163) in three years. This vacancy rate is approximately 10 percent higher than last year's predicted rate. Sixty 2006 graduates of masters and doctoral programs are expected to complete courses to teach nursing.

This year, the MS Board of Nursing, the MS Nurses Association, the MS Office of Nursing Workforce, the MS Council of Deans and Directors of Schools of Nursing, and the MS Hospital Association have worked collaboratively to address faculty shortage issues. The most

frequently cited reason for nurse educator resignation was salary. Many reported the ability to earn higher salaries in clinical practice or in nursing education in other states. Legislation aimed at improving nursing faculty salaries in schools of nursing was introduced and passed. Additionally, the MS Hospital Association commissioned a white paper, which will be available later this year, to address the faculty shortage. The aforementioned group is committed to providing adequate numbers of nurses to care for Mississippians. To this end, the information gathered for the white paper and the forthcoming recommendations will be used to strategically plan for nursing faculty losses and to provide additional faculty for increasing capacity.

107.09 Occupational Therapists

To maintain the number of occupational therapists and occupational therapy assistants in the state, the following strategies are recommended:

- 1. Encourage the maintenance of the occupational therapy educational system.
 - a. Support existing educational programs for occupational therapy assistants in Pearl River and Holmes Community Colleges. Due to the fluctuating marketplace, expansion and development of future programs is unadvisable at this time.
 - b. Promote the development and funding of the existing program providing occupational therapy education, both clinically and didactically.
 - c. Increase the number of qualified applicants from the high school level through college years.
- 2. Continue to recruit qualified applicants into occupational therapy education programs, from high school level forward.
 - a. Target specific promotion to additional populations, including second career seekers, underemployed persons in related fields, and baccalaureate degree graduates in related fields.
 - b. Mount efforts aimed at attracting and retaining minorities in the profession.
 - c. Encourage the continued recruitment of qualified applicants from the high school level through college years.
- 3. Increase promotional activities aimed at expanding the availability of occupational therapy services to meet the needs of unserved or underserved persons. Support research to produce valid information of the efficacy of occupational therapy treatment for use in promoting the development of this service.
- 4. Offer incentives such as day care, competitive salaries, and financial support for continuing education to attract other occupational therapists to the state.

107.10 Physical Therapists

To maintain the number of physical therapists and physical therapist assistants in the state, the following strategies are recommended:

- 1. Encourage maintenance of the physical therapy educational system.
 - a. Promote expansion and adequate funding of the existing physical therapy educational opportunities in the state, including clinical education components as well as didactic education. Also increase the numbers of qualified physical therapy faculty.
 - b. Support maintenance of the physical therapy educational program at the University Medical Center.
 - c. Provide financial aid to physical therapy students, especially those who are financially disadvantaged and/or minorities to encourage them to remain in the state as a practitioner.
- 2. Promote activities aimed at providing physical therapy services to persons presently unserved or underserved.
- 3. Encourage research to enhance evidence based practice.
- 4. Support existing physical therapist assistant programs at Pearl River Community College, Meridian Community College, and Itawamba Community College. Due to the fluctuating market place, expansion of future programs is not warranted.
- 5. Encourage the continued recruitment of individuals into the profession, beginning with career awareness activities in middle school and continuing into college years.
- 6. Encourage greater recruitment of minorities and baccalaureate degree graduates into physical therapy from related fields.
- 7. Use incentives to retain physical therapists in the profession.
 - a. Provide day care services within the health care setting.
 - b. Provide continuing and specialized education for physical therapists to maintain the highest quality of services.
- 8. Provide greater access to consumer choice of physical therapy services and promote the concept of direct access.
- 9. Promote actions to enhance the quality of care through changing the entry degree to the doctoral level. Provide mechanisms for practicing therapists to obtain the doctoral degree.

107.11 Speech-Language Pathologists/Audiologists

To increase the number of speech-language pathologists and audiologists in the state, the following strategies are recommended:

- 1. Expand the educational system to train more speech-language pathologists/audiologists.
- 2. Develop a plan to more actively recruit speech-language pathology and audiology students.
 - a. Provide health care linkages in promoting entry into the profession. Career awareness information should be provided to students earlier—perhaps in elementary and middle schools. The type of student attracted to professional programs (honor students) usually decides early about a professional career choice.
 - b. Provide financial aid to speech-language pathology and audiology students.
 - i. Support state legislation to increase financial aid.
 - ii. Encourage hospitals not presently providing scholarships/grants to do so.
 - c. Encourage greater recruitment of minority students into speech-language pathology or audiology careers.

CHAPTER 7 HEALTH PROMOTION, HEALTH PROTECTION, AND DISEASE PREVENTION



Chapter 07 Health Promotion, Health Protection, and Disease Prevention

In accordance with the mission of public health, the Mississippi Department of Health (MDH) focuses its efforts on health promotion, health protection, and disease prevention.

Health promotion strategies relate to individual lifestyle—personal choices made in a social context—that can have a powerful influence over one's health prospects. These strategies address issues such as physical activity and fitness, nutrition, tobacco, alcohol and other drugs, sexual behavior, family planning, and violent and abusive behavior. Educational and community-based programs can address lifestyle in a crosscutting fashion.

Health protection strategies relate to environmental or regulatory measures that confer protection on large population groups. These strategies address issues such as unintentional injuries, occupational safety and health, environmental health, food and drug safety, and oral health. Interventions to address these issues may include an element of health promotion, but the main approaches involve a community-wide rather than an individual focus.

Preventive services include counseling, screening, immunization, and other interventions for individuals in clinical settings. Priority areas for these strategies include maternal and infant health, heart disease and stroke, cancer, diabetes, sexually transmitted diseases (including HIV/AIDS), and other infectious diseases.

Healthy People 2010: National Health Promotion and Disease Prevention Objectives, released in 2000 by the Public Health Service of the U.S. Department of Health and Human Services, identified national health improvement goals and objectives to be reached by the year 2010. This publication defined two broad goals:

- to increase quality and years of healthy life; and
- to eliminate health disparities.

Healthy People 2010 provides a framework around which public health objectives are developed. This chapter provides a synopsis of MDH activities in the three major focus areas—health promotion, health protection, and disease prevention—and references other public agencies and private organizations attempting to improve the health status of Mississippians.

Measurements for many objectives are obtained from the Behavioral Risk Factor Surveillance System (BRFSS) survey, which is a random sample telephone survey of the adult (age 18 and older) civilian non-institutionalized population. The survey is designed to estimate the prevalence of certain behavior patterns and risk factors associated with disease, injury, and death. The results provide a tool for evaluating health trends, assessing the risk of chronic disease, and measuring the effectiveness of policies, programs, and awareness campaigns.

100 Health Promotion

100.01 Physical Activity and Fitness

Research well documents the health benefits of regular physical activity—it can help prevent coronary heart disease, hypertension, non-insulin dependent diabetes mellitus, osteoporosis,

and such mental health problems as mood, depression, anxiety, and lack of self-esteem. Regular physical activity may also reduce the incidence of stroke and help maintain the functional independence of the elderly. On average, physically active people outlive those who are inactive. However, the Behavioral Risk Factor Surveillance System (BRFSS) reported that 81 percent of adult Mississippians are not physically active on a regular basis (at least five days per week, for at least 30 minutes per day).

The MDH Office of Preventive Health coordinates initiatives for physical activity and serves as a contact for physical activity to the Centers for Disease Control and Prevention (CDC). The Mississippi Legislature enacted a worksite health promotion bill authorizing state agencies to offer employee wellness programs under guidelines established by the MDH. Employees of the MDH central office and two district offices have access to on-site fitness facilities.

The MDH Cardiovascular Health Program attempts to address physical activity barriers across the state by supporting community efforts to develop structural changes to the environment that increase outlets for physical activity. In the school setting, programs are funded to conduct physical activity and nutrition programs for staff and students. Other physical activity programs are being implemented regionally by trained teachers to influence physical activity behaviors in students at K-6 levels.

The MDH Office of Preventive Health partners with the Mississippi Department of Education (MDE), which certifies teachers for health education, to implement the Coordinated School Health Program (CSHP). Mississippi high school graduates must possess at least one-half Carnegie Unit in Comprehensive Health Education. The MDE also approves the Comprehensive School Health Framework and the Mississippi Fitness Through Physical Education curriculums.

The MDH also collaborates with the Governor's Commission on Physical Fitness and Sports, which strives to increase the level of physical activity for all Mississippians. The Commission promotes quality physical education programs in Mississippi schools through its Excellence in Physical Education Certification Program. Worksite needs are addressed through the promotion of National Employee Health and Fitness, the Annual Mississippi Worksite Award Program, and others.

The Mississippi Alliance for School Health (MASH), a non-profit organization composed of more than 40 statewide partners, leads efforts to promote daily physical education in schools. The 2003 Youth Risk Behavior Survey reported that 69 percent of Mississippi high school students were not enrolled in physical education (PE) class; 77 percent did not attend a PE class daily; and 82 percent did not participate in moderate or vigorous physical activity in the week prior to the survey.

100.02 Women, Infants, and Children (WIC)

The Special Supplemental Food Program for Women, Infants and Children, frequently referred to as WIC, is totally funded by USDA and implemented through the MDH. WIC provides nutritious foods, nutrition counseling, and referrals to health and social services at no charge to participants. WIC serves low-income pregnant, postpartum and breast-feeding women, infants and children to the age of five, who are residents of the state and meet the income guidelines. WIC is not an entitlement program; that is, Congress does not set aside funds to allow every eligible individual to participate in the program. Instead, WIC is a Federal grant program for

which Congress authorizes a specific amount of funding each year for program operations. The Food and Nutrition Service, which administers the program at the Federal level, provides these funds to WIC state agencies (state health departments or comparable agencies) to pay for WIC foods, nutrition counseling and education, and administrative costs.

More than 7.5 million people nationwide receive WIC benefits each month. In Mississippi the average number of WIC participants per month is greater than 100,000, with children as the largest group. Approximately 72-73 percent of all infants born in Mississippi are enrolled in WIC during their first year of life. The Mississippi WIC Program is recognized nationally for implementing the first Peer Counseling Breast-feeding Program to increase the number of mothers who breast feed their infants. The USDA National Office has recently issued two new Peer Counseling Grants to provide extra funds to all states for incentive and is using Mississippi as a role model state. Breast feeding numbers are increasing among the WIC population due to the work by the WIC breast feeding staff who provide counseling, educational materials, enhanced food packages, breast pumps, and related items.

Participants receive WIC foods in Mississippi through a direct distribution system located in each county. The foods provided are high in one or more of the following nutrients: protein, calcium, iron, and vitamins A and C. These are the nutrients frequently lacking in the diets of the program's target population. Different food packages are provided for different categories of participants. WIC foods include iron-fortified infant formula and infant cereal, iron-fortified adult cereal, vitamin C-rich vegetable juice, eggs, milk, cheese, peanut butter, dried beans/peas, tuna, and carrots. Special therapeutic infant formulas and medical foods are provided when WIC guidelines are met and prescribed by a physician for a specified medical condition.

100.03 Nutrition

The MDH provides nutrition services to residents in every county in Mississippi through the county health departments. Nutrition services include education and certification for the WIC program; education and support for breastfeeding mothers; and screening, home visits, education, and certification for nutrition services for the Perinatal High Risk Management System (PHRM) clients. Nutrition education is also provided on a referral basis to clients with family planning, pediatrics, maternal health, hypertension, and as requested by clinic staff or clients.

The statewide Five-A-Day program, designed to encourage increased intake for fruits and vegetables, is a responsibility of the MDH. The coordinator and nutrition staff work with community and faith-based organizations to help citizens become aware of the need to implement a healthy lifestyle from their food intake and to promote physical activity. Nutritionists assist with health fairs, screenings, lectures, and provide educational materials to help combat obesity and to make Mississippi a healthier state.

State and district nutritionists, in conjunction with the nutrition staff of state universities and dietetic programs, provide community nutrition rotations for dietetic students. State nutrition staff serve on committees dealing with school health, food security, cardiovascular disease, chronic illness, and other organizations related to health, nutrition, and an improved lifestyle.

100.04 Tobacco Prevention

The MDH Division of Tobacco Policy and Prevention (DTPP) directs its efforts toward reducing tobacco use among Mississippi youth and adults. The division monitors surveillance of smoking prevalence and smokeless tobacco use and works on new tobacco prevention initiatives in schools, clinics, communities, and work sites. The program's objectives include supporting and/or expanding community programs that link tobacco control intervention with disease prevention activities; promoting existing prevention and treatment models that can address cessation needs; and identifying and eliminating tobacco use disparities among Mississippi population groups.

The DTPP supports educational campaigns conducted through the state's nine public health districts to increase awareness of the negative effects of environmental tobacco smoke and tobacco use. The division also works closely with non-profit organizations such as the American Lung Association of Mississippi, the American Cancer Society, the American Heart Association, and the Partnership for a Healthy Mississippi (PHM). These and other members make up Mississippi's State Tobacco Coalition. The coalition's goal is to make more Mississippians healthier by becoming tobacco-free and supporting clean indoor air legislation.

Of these non-profit groups, PHM, or Partnership, is the largest and is composed of more than 800 public and private organizations, including MDH. The PHM mission is to create a healthier environment in Mississippi by reducing tobacco use through advocacy, education, and service. The Partnership is dedicated to offering youth healthy lifestyle choices by designing programs and media messages to create an environment in Mississippi that does not accept tobacco use. The Partnership offers a comprehensive approach on tobacco issues through community outreach, public awareness, advocacy, cessation, and enforcement of youth access laws. DTPP routinely works with the PHM to achieve these goals.

The division conducts the Mississippi Youth Tobacco Survey (YTS). The survey is administered to randomly selected middle and high schools across the state every other year to determine the prevalence of tobacco use among young people. The survey also includes questions concerning the tobacco-related knowledge and attitudes of youth and their parents, the role of the media and advertising in young people's use of tobacco, minor's access to tobacco, environmental tobacco exposure, and the likelihood of cessation of tobacco use.

100.05 Alcohol and Other Drugs

The Department of Mental Health's Division of Alcohol and Drug Abuse coordinates a statewide system of publicly-funded services for the prevention and treatment of alcohol and drug abuse. Each of the state's 15 regional community mental health/mental retardation centers provides a variety of alcohol and drug services at the local level with funds from the Department of Mental Health. A substantial number of for-profit and not-for-profit alcohol and drug abuse programs also offer services throughout the state. Chapter 9 provides further discussion of these services.

The crisis created by alcohol and drugs resulted in several active public awareness groups, such as Developing Resources for Education in America (DREAM), Students Against Driving Drunk (SADD), and Mothers Against Drunk Driving (MADD). MADD establishes the public's conviction that impaired driving is unacceptable and criminal by promoting corresponding public policies, programs, and personal accountability. MADD sponsors such

programs as victim assistance, public awareness, criminal justice, and organized youth programs. Its student counterpart, SADD, extends this mission into the schools, with positive peer messages encouraging sobriety and providing referrals to available assistance programs.

100.06 Family Planning

The Mississippi Statewide Family Planning Program promotes awareness of and ensures access to reproductive health benefits by encouraging individuals to make informed choices that provide opportunities for healthier lives. In addition to providing medical services, the MDH Family Planning program acts as a facilitator for access to family planning care and as a source of technical assistance for providers of family planning services in both the public and private sectors.

The Family Planning Program seeks to provide convenient access to high quality contraceptive, infertility, and other family planning services in an atmosphere that maintains each individual's privacy and dignity. The program targets teenagers at risk and women 20 to 44 years of age with incomes at or below 150 percent of the federal poverty level.

Local health departments and subcontractors provided family planning services to 70,867 users in fiscal year 2005, including 20,295 users aged 19 and younger. The number of teen mothers pregnant with their second child represented 21.6 percent of all teen births. All family planning clients received counseling on healthy lifestyle choices such as proper nutrition, exercise, and avoiding risky behavior.

100.07 Violent and Abusive Behavior

The MDH funds nine sexual assault/rape crisis centers and 14 domestic violence shelters across the state. In addition, funds are provided to the Coalition Against Sexual Assault and the Coalition Against Domestic Violence. These statewide entities meet separately on a regular basis and serve as links for intervention programs with professional service providers and various funding sources. A number of social services programs throughout the state address medical needs, stress factors, and violent behaviors that manifest when victims of crime seek professional assistance. A Board of Directors, oriented to the issues related to trauma and violent behavior, provides governance to each Coalition. The program director provides oversight of the day-to-day operation of individual sites.

Statistics from the 14 domestic violence shelters provide evidence that up to 49 percent of those involved in domestic violence situations have been physically abused themselves. Physical, sexual, and emotional abuse present public health problems of epidemic proportions. Domestic violence does not recognize race, gender, or socioeconomic status. According to the American Medical Association, Strategies for the Treatment and Prevention of Sexual Assault, one in five females are sexually assaulted and/or abused before they reach age 21.

From July 1, 2004, to June 30, 2005, a total of 1,014 women and 1,138 children received services from a shelter due to domestic violence. A total of 45,021 calls were received in Mississippi from victims seeking information and/or referrals. During the same fiscal year, of the new or reopened cases, 973 women experienced both physical and psychological abuse. A total of 622 women were able to create new living arrangements as a result of shelter intervention.

During the same period, the nine sexual assault/rape crisis centers reported sexual assault cases totaling 227 males and 1,131 females. The majority were females age 18-24 reporting sexual assault. For males, the age range most reporting sexual assault was 7-12.

As part of sexual assault/rape crisis centers and domestic violence shelters; law enforcement training is of vital importance. New law enforcement recruits receive training on how to effectively deal with victims and are educated regarding procedures to access resources. Last year, sexual assault/rape crisis centers conducted 27 law enforcement training seminars to 585 participants. Domestic violence shelter staff conducted 1,571 educational programs to 76,783 participants and youth education training seminars to 25,994 participants through 1,851 sessions.

Mississippi is especially proud of the Sexual Assault Nurse Examiner (SANE) training that is provided statewide to hospital personnel. The basis of SANE is the belief that sexual assault victims have an absolute right and responsibility to report rape. While a victim may choose not to report to law enforcement, the victim has a right to know what his or her options are if the choice is not to report. Those who do report have the right to sensitive and knowledgeable support without bias. Overall, the mission of SANE is to meet the needs of assault victims by providing immediate, compassionate, culturally sensitive, and comprehensive forensic evaluation by trained, professional nurse experts within the parameters of the State Nurse Practice Act, the SANE standards of International Association of Forensic Nurses, and the individual agency policies.

The Mississippi Department of Human Services provides programs to address all forms of abuse, treatment, and education. The Family Preservation Program provides home-based services to strengthen a family in lieu of removing a child from the home environment. The Department of Mental Health and other non-profit programs are available to assist persons experiencing trauma in the aftermath of violence through regional community mental health centers.

100.08 Educational and Community-Based Programs

The MDH Office of Preventive Health directs community-based activities aimed at prevention and education. The coordinator of community health services provides a link between district and local health promotion initiatives and state and national resources. Activities include community needs assessment, prioritization of health problems, coalition building, interventions, referrals, and evaluation. Activities are conducted through coalitions, committees, and state voluntary agencies.

The Community Health program provides mini-grants to five community-based organizations to conduct activities related to cardiovascular disease and physical activity. The program collaborates with health educators in Mississippi's public health districts to conduct health education and prevention activities at the community level and collaborates with other programs to conduct health and wellness activities in church/faith-based settings.

100.08.01 Special Initiatives:

School Health Program: The school health program works to increase the proportion of schools implementing the eight components of a Coordinated School Health Program

(CSHP). The school health coordinator acts as liaison to the Mississippi Department of Education (MDE) and the Mississippi Alliance for School Health (MASH). Activities include joint conferences with MDE and other agencies/organizations, surveillance of youth risk behaviors, consultations and technical assistance to statewide school nurses, and coalition building.

The program partners with MASH to conduct an annual Mississippi Institute on School Health, Wellness, and Safety conference. During FY 2005, fourteen school districts received mini-grants through the MASH conference to address physical activities and nutrition interventions for students and staff. MDH also partnered with MDE this year to award up to 100 grants to promote health and wellness in Mississippi's public schools.

The program provides technical assistance to school nurses across the state and conducts a biannual Youth Risk Behavioral Surveillance Survey (YRBSS) to measure behaviors among youth related to the leading causes of mortality and morbidity and to assess how these risk behaviors change over time. The YRBSS measures behaviors that result in unintentional injuries and violence; tobacco use; alcohol and other drug use; sexual behaviors that result in HIV infection, other sexually transmitted diseases, and unintended pregnancies; dietary behaviors; and physical activity. The 2003 YRBSS is available on the MDH website at:

http://www.msdh.state.ms.us/msdhsite/index.cfm/31,1204,110,pdf/YouthRisk2003revised%2Epdf

101 Health Protection

101.01 Unintentional Injuries

Each year in the United States, more than 140,000 people die from injuries and approximately one-fourth of the population suffer non-fatal injuries that range from minor wounds to chronic disabilities. Injuries are expensive, costing more than \$210 billion annually. In Mississippi, unintentional injury leads to more years of potential life lost than any other factor—constituting the single greatest cause of mortality for persons between the ages of one and 45.

Motor vehicle collisions, falls, drowning, and residential fires cause a large number of the state's fatalities. Motor vehicle crashes rank first as the leading cause of injury death for all individuals age one and older. Suffocation ranks first as the leading cause of death for children age one and under.

The MDH Injury Prevention Program coordinates initiatives to reduce deaths and disability related to the leading causes of injury in the state. The Child Passenger Safety Program provides education on child passenger safety, including correct installation of child restraints. Through this program, certified child passenger safety technicians provide service statewide. The Fire Prevention Program provides education and information on fire safety. This program provides smoke alarms to areas in the state with the highest fire death rates. Other programs include fall prevention for older adults and partnerships to reduce drowning fatalities. Partnerships have been formed with other state and voluntary agencies whose mission involves injury prevention.

101.02 Environmental Health

The Department of Environmental Quality's Office of Pollution Control operates four major programs: (1) air quality control, (2) surface water quality control, (3) groundwater quality control, and (4) hazardous waste management. The air quality division implements guidelines to direct the state's sources of air contaminants toward compliance with numerous legislative and regulatory requirements. The surface water quality division deals with water quality of all intrastate, interstate, and coastal waters. The groundwater quality division administers numerous permit programs, both state and federally authorized, designed to regulate sources of potential contamination to the state's groundwater resources. The hazardous waste division regulates ongoing management of hazardous waste in the state.

The Mississippi Emergency Management Agency (MEMA) cooperates with the Environmental Protection Agency and the Federal Emergency Management Agency in the Chemical Emergency Preparedness Program. This program identifies the locations of acutely toxic chemicals utilization and/or storage to assist planning and response efforts concentrated in those areas.

The Mississippi Department of Health protects the public through environmental health programs in public water supply, boiler and pressure vessel safety, radiological health, food protection, on-site wastewater regulation, milk and dairy protection, institutional services, and vector control/entomology.

101.02.01 Public Water Supply

The Public Water Supply Program assures safe drinking water to the 2.8 million Mississippians who use public water supplies by enforcing the requirements of the Safe Drinking Water Acts. The program operates through five major areas: 1) bacteriological, chemical, and radiological monitoring of drinking water quality; 2) review of engineering plans and specifications for all new or substantially modified public water supplies in Mississippi; 3) annual surveys of each community public water supply to eliminate operational and maintenance problems that may potentially affect drinking water quality; 4) enforcement to ensure that the bacteriological, chemical, and radiological water quality standards of federal and state Safe Drinking Water Acts are followed; and 5) licensure and training of water supply officials and training of consulting engineers and MDH field staff in the proper methods of designing, constructing, and operating public water systems.

101.02.02 Boiler and Pressure Vessel Safety

The Boiler and Pressure Vessel Safety Program enforces state laws, rules, and regulations governing boilers and pressure vessels. MDH staff and reciprocal commissioned insurance company representatives inspected 13,951 boilers and pressure vessels covered by the inspection laws in FY 2005. Some of these objects receive biennial inspections, with the larger and more hazardous ones inspected annually.

101.02.03 Radiological Health

The Radiological Health Program of the MDH identifies potential radiological health hazards and develops precautionary control measures. The program strives to: 1) identify the sources of radiation exposure; 2) understand the biological effects of radiation; 3) investigate and evaluate exposures; and 4) formulate and apply regulations for the control of exposure. In conformance with state law, the program maintains and enforces regulatory standards to ensure low exposure to biologically harmful radiation. The program evaluates each facility licensed to possess and use radioactive materials and each facility registered to operate X-ray devices to determine compliance with the regulations and other specific conditions of the license or registration conditions.

Through a comprehensive monitoring and surveillance program, the MDH Division of Radiological Health (DRH) determines levels of radioactivity present in the environment, the probable effect of radioactivity on pathways leading to man, and the possibility of undesirable biological effects. To officially record radiation levels in the environment, the staff collects and analyzes approximately 1,175 samples annually. These samples include water, soil, meat, air, and vegetation, as well as direct radiation measurements. The Legislature also designated the Radiological Health Program to review and comment on technical information regarding radioactive waste issues. Accordingly, the staff actively participated in the implementation of the Southeast Interstate Low-Level Radioactive Waste Management Compact. In addition, DRH maintains radiological emergency response capabilities in the event of an incident/accident at the Grand Gulf Nuclear Station or a transportation accident involving radioactive materials.

101.02.04 Food Protection

The Food Protection Program develops policies, provides guidelines, and gives technical advice and training to guide county and district environmentalists in inspecting food and food processing establishments, a risk-based system, incorporating the most current FDA guidelines. These environmentalists also provide assistance and training to consumers and industry in an attempt to ensure that facilities comply with state and federal laws, rules, and regulations. Food service facilities must receive an annual permit from the MDH to operate, with inspection frequency based on risk factors which contribute to food-borne illnesses. The MDH website provides access to all food establishment inspection results. The website also allows consumers to lodge complaints on any food facility and see follow-up action taken.

All permanent food service establishments must have a certified manager on staff. The Food Protection Division works in partnership with industry and academia to provide training and accomplish certification. The Division also works with facilities toward achieving active managerial control of food borne illness risk factors. In addition, state rating personnel provide training and standardization to the districts in an effort to ensure uniformity and quality inspections. Central office staff provide program assessments and help the districts to improve the total quality of the food protection program from the state to the county level. The Mississippi Food Protection Program actively participates in the National Voluntary Retail Food Program Standard Assessment Programs.

101.02.05 Onsite Wastewater Regulation

The Onsite Wastewater Program develops policies/regulations and gives technical assistance to county and district environmentalists in inspecting R.V. parks, on-site wastewater disposal systems, and individual water supplies. Program specialists and engineers review proposed subdivision plans for central collection and disposal feasibility, and review engineer-designed system plans. All aspects of the wastewater program are time-consuming and technical. District and county environmentalists perform soil and site evaluations and recommend the wastewater system best adapted to the site. Program specialists provide training and technical assistance. Local environmentalists respond to requests for assistance from the public regarding nuisance complaints, unsanitary conditions, and related matters. Plans for engineer-designed systems are reviewed and approved by engineering staff.

The MDH staff is currently collecting data using the Global Information System data collection system and database program for recording and reporting the data collected. This system will help identify sources of pollution in watersheds and help track and maintain compliance information.

101.02.06 Milk and Dairy Protection

The Milk and Dairy Protection Program develops policies, based on the Pasteurized Milk Ordinance, to guide environmentalists in inspecting and ensuring compliance with state and federal laws, rules, and regulations regarding dairy farms, bulk milk haulers, transfer stations, receiving stations, pasteurization plants, and frozen dessert plants. The program also conducts Milk Sanitation Compliance and Enforcement Ratings of milk supplies within the state. These efforts allow the dairy industry to participate in interstate and intrastate commerce. Environmentalists inspect dairy plants and farms before issuing a permit to sell milk, and take milk samples for laboratory analysis to ensure high sanitary quality. Uniformity in regulation results in reciprocity with other states and ensures availability and safety of milk products. The program ensures that current and minimum public health requirements are applicable to new products and manufacturing processes within the industry.

In FY 2005, the number of milk plants or milk producer groups failing to receive a satisfactory rating on state or federal surveys remained at zero. In maintaining a drug-free milk supply, any tankers testing positive for antibiotics were required to dump the milk so that it did not reach consumers. The public health laboratory will continue testing tankers and producer samples screened from any tanker testing positive for aflatoxin.

101.02.07 Institutional Services

The Institutional Services Division staff inspects the state penitentiary and its satellite facilities, jails, and state institutions, including food service operations. Staff also provide technical assistance to environmentalists inspecting foster homes, public buildings, and family day care homes. In addition, staff review plans of public buildings for compliance with the Handicap Code.

Within this branch, staff of the Childhood Lead Poisoning Prevention Program perform environmental assessments for lead in homes of children identified with elevated blood lead levels. These investigations include taking environmental samples for laboratory analysis for all children under the age of six with venous blood lead levels of 20 $\mu g/dl$ or higher, and for all children under the age of six with two venous blood levels of 15-19 $\mu g/dl$ taken at least three months apart.

101.02.08 Vector Control/Entomology

Within the Office of Environmental Health, a public health entomologist is available to the public and health care community for consultation and advice on public health pest management and prevention/control of insect-transmitted disease outbreaks. The entomologist conducts education efforts concerning mosquito control and proper pesticide use for municipal officials and mosquito control personnel. At least one mosquito integrated pest management workshop is held each year in the state. In addition, the entomologist conducts specialized mosquito identification and surveillance training for public health employees and selected Mississippi Cooperative Extension Service agents. The public health entomologist is conducting a six-year statewide survey of mosquito species to assess their medical importance and where they occur.

101.03 Oral Health

The Oral Health Program in the Division of Health Services protects and promotes optimal oral health for all Mississippians under the leadership of the state dental director. Clinical oral health assessments of school-age children are conducted every five years to assess progress in achieving oral health. The most recent assessment was completed during the 2004-2005 school year for third grade children enrolled in Mississippi's public elementary schools. Dental professionals screened 2,824 children in 48 randomly selected elementary schools using disposable dental mirrors and penlights.

Key findings are that dental decay remains a significant problem for Mississippi's third-grade children, with seven in ten children having experience with dental decay and one in four children having untreated dental decay or "cavities". Ten percent attend school with infection or pain from dental disease, which means that more than 3,800 third grade children have pain or infection because of dental decay. Dental sealants are a proven method for preventing decay; however, the majority of Mississippi's third-grade children do not have access to this valuable preventive service. Only 26 percent of the third-grade children have dental sealants. Yet, the use of dental sealants has increased from 2000 when the proportion of Mississippi's third-grade children with dental sealants was 17 percent.

Compared to white children, Mississippi's African-American children have a significantly higher prevalence of decay experience and untreated decay; but a significantly lower prevalence of protective dental sealants. In addition, almost twice as many African-American children are in need of urgent care because of pain or infection (12 percent vs.7 percent). Compared to children from higher income schools (<50 percent eligible for free or reduced-price meals), children in low-income schools (>75 percent eligible for free or reduced-price meals) have a significantly higher prevalence of decay experience and untreated decay; plus a significantly lower prevalence of dental sealant. Table 7-1 shows the survey results by Public Health District.

Chapter 6 provides information on the number of dentists per county in Mississippi. Currently 44 counties are designated as dental health professional shortage areas and another 16 counties are awaiting approval.

Mississippi also has severe disparities in access to dental care for Medicaid beneficiaries. Less than half of Mississippi's practicing dentists are enrolled as Medicaid providers. Data for FY 2003 obtained from CMS shows that 118,424 total Medicaid eligible children (28 percent) received any dental services, and only one out of four received a preventive dental service. Comparing Medicaid-eligible beneficiaries by age in FY 2003, 26,415 (44 percent) children age three to five and only 6,617 (0.1 percent) children age one to two received any preventive dental services in Mississippi. In FY 2004, 378,403 children ages 0 through 19 years of age were eligible for dental care through Medicaid.

Table 7 - 1
Oral Health Status of Third-Grade Children Stratified by District
Adjusted for Non-Response

	Caries	Untreated		Treatment Need			
District	Experience	Decay	Dental Sealants	Early Dental Care	Urgent Care		
I	68.7%	46.2%	28.0%	29.7%	16.3%		
II	76.2%	51.9%	34.9%	62.0%	12.6%		
III	69.9%	47.2%	12.0%	36.7%	14.1%		
IV	61.6%	52.0%	16.0%	35.9%	20.0%		
V	67.6%	28.9%	29.7%	25.1%	4.3%		
VI	76.1%	51.6%	24.6%	33.4%	19.4%		
VII	70.7%	29.9%	19.0%	24.7%	1.4%		
VIII	64.5%	20.9%	33.8%	16.5%	1.4%		
IX	59.5%	28.9%	28.1%	29.6%	2.6%		

In 2003, a Governor-appointed Oral Health Task Force (OHTF) convened to develop a state oral health plan with strategies to improve oral health care in Mississippi. Members of the OHTF included representatives from key state agencies and professional organizations. In 2005, the OHTF completed a 2006-2010 statewide oral health plan which was approved by the State Health Officer. The plan can be accessed at http://www.healthyMS.com/Dental. In February 2006, in recognition of National Children's Oral Health Month, the Oral Health Program participated with other OHTF members to give an educational program about oral health to state legislators at the Mississippi State Capitol.

The Oral Health Program continues to build strategic partnerships with concerned organizations including:

• The Bower Foundation – provides funding for the public water fluoridation program

- MS Academy of Family Physicians provides oral health information to health professionals
- MS Chapter of the Academy of Pediatrics provides oral health information to health professionals
- MS Dental Association promotes water fluoridation and educates the public about oral health
- MS Dental Hygienists' Association promotes water fluoridation and educates the public about oral health
- MS Dept. of Education conducts oral health assessments, provides education about oral health, and encourages participation in weekly school mouthrinse program
- MS Head Start Association collaboration on Head Start Oral Health Advisory
 Committee that developed an oral health guidebook for Head Start Programs based on
 federal performance standards
- MS Primary Health Care Association promotes water fluoridation and educates the public about oral health
- MS Rural Water Association provides education and training for water systems about water fluoridation
- MS State Nurse Association provides oral health information to health professionals
- MS Water & Pollution Control Operators Association promotes water fluoridation and educate the public about oral health
- University of Mississippi School of Dentistry joint education and training initiatives and educates students and residents about dental public health
- University of Mississippi School of Nursing delivers school-based dental sealants through Mercy Delta Express Program

Hurricane Katrina Dental Clinics - During FY 2006, all MDH oral health prevention programs were temporarily disrupted due to Hurricane Katrina. In the aftermath of Hurricane Katrina, many dental offices in the affected counties were partially or completely destroyed, and others were unable to reopen until utilities were restored. The Oral Health Program established two temporary dental clinic programs in the cities of Waveland and Gulfport immediately after the storm to make emergency dental care available to Hurricane Katrina victims. Both clinics remained open to the public for about 60 days and provided urgent dental care to over 1,200 people. This was the first time in our nation's history that urgent dental care was included as part of a disaster recovery effort. Members of the U.S. Public Health Service and volunteer private providers provided this dental care. The Oral Health Program also obtained a mobile dental clinic for a community health center on the Mississippi coast to use temporarily due to the destruction of their dental clinic located in Biloxi. The Coastal Family Community Health Center used the mobile clinic from October 2005 through April of 2006 to provide dental care.

The Public Water Fluoridation Program remains the most cost effective, equitable and safe public health measure to prevent tooth decay. Through a public/private partnership with the Bower Foundation, start-up funding is given to public water systems to begin water fluoridation programs. Mississippi currently has 26 new public water fluoridation programs that serve over 150,000 people. In 2002, the proportion of Mississippi's population that received consistent fluoridated water was 39 percent. By December 2005, the proportion of population in Mississippi that receives fluoridated water increased to 50.3 percent as a result of the Bower Foundation's support. In August 2004, the Oral Health Program started to use My Water's Fluoride, an Internet-based data system that allows public users to locate and determine the fluoride content of their community drinking water. My Water's Fluoride can be used by health professionals to determine if dietary fluoride supplements should be prescribed for children that live in fluoride-deficient communities. Information in My Water's Fluoride is updated monthly and can be accessed at http://www.healthyMS.com/Fluoride.

The School-Based Dental Sealant Program provides at-risk children with preventive dental sealants, a plastic coating that is applied to the biting surface of the permanent first molar teeth to prevent bacteria from causing tooth decay. The Oral Health Program has a partnership with the University of Mississippi School of Nursing to utilize the Mercy Delta Express Project Mobile Health Van to provide dental sealants to second-grade children on-site at eligible schools using local dental providers. Eleven counties now participate in the program.

The School Fluoride Mouth Rinse Program is a voluntary program in which public elementary school children rinse weekly with 0.2 percent sodium fluoride solution, under the supervision of a teacher or school nurse. During FY 2005,11,483 children participated.

Regional Oral Health Consultants (ROHCs) strive to improve the oral health of all Mississippians by assisting county health departments to deliver age-appropriate oral health anticipatory guidance and preventive oral health services in each public health district. ROHCs promote information sharing between health professionals and community stakeholders and educate the public about the importance of good oral health to reduce the burden of oral disease. ROHCs have been working with the MDH Office of Preventive Health to provide oral health assessments as part of broader health screening events scheduled at state agencies and community colleges statewide. In FY 2006, ROHCs participated in over 22 health screening events.

The Daily Chewable Fluoride Program will provide daily chewable fluoride tablets for preschool children in Head Start programs in communities without public water fluoridation. The daily chewable fluoride tablet helps prevent tooth decay and may even help reverse existing decay. This program requires a fluoride usage assessment and written prescription before a classroom is able to participate. A pilot project is ongoing to implement standing orders for fluoride supplements at county health departments.

The Dental Corrections Program purchases dental services for children under age 18 with reported financial need and an inability to access essential oral health services through private insurance, Medicaid or CHIP. Application for the Dental Corrections Program must be made at a county health department.

102 Preventive Services

102.01 Maternal and Infant Health

The MDH provides maternity services statewide through the county health departments, targeting pregnant women with incomes at or below 185 percent of the federal poverty level. The program addresses its goal of reducing infant mortality by providing accessible and continuous quality service based on risk status with referral to appropriate physicians and hospitals as indicated. The Supplemental Food Program for Women, Infants, and Children (WIC) provides essential nutritional counseling and supplemental foods to pregnant and breast-feeding women, as well as infants and children.

A part-time, board-certified obstetrician provides consultation statewide for the Office of Women's Health. The public health team evaluates maternity patients at each visit, using protocols which reflect national maternity standards of care. The team places special emphasis on identifying high risk problems and ensuring appropriate care to reduce or prevent these problems. This includes assisting with arrangements for delivery by an obstetrician at a hospital that provides the necessary specialized care for the mother and the baby.

The MDH maintains a toll-free telephone hotline which answers inquiries relating to Maternal Child Health (MCH) and Children with Special Health Care Needs (CSHCN). The toll-free line provides assistance to clients seeking MCH/CSHCN services, family planning services, Medicaid, and WIC, as well as other services. This line provides a valuable tool for encouraging early entry into prenatal care and to further link the private and public sectors.

Other groups advocating improved maternal and child health include the Mississippi Hospital Association, the Mississippi Perinatal Association, the Southern Governors' Association, the State Medical Association, the University Medical Center, the Infant Mortality Task Force, and the Mississippi Primary Health Care Association.

The Division of Genetic Services provides newborn screening for 40 genetic disorders to identify these problems early and initiate immediate intervention to prevent irreversible physical or mental retardation or death. A comprehensive system of follow-up is in place to facilitate access to needed services for children and their families.

In Mississippi, birth defects are the leading cause of infant mortality and one of the leading causes of potential life loss. The Division of Genetic Services collects data on all birth defects reported for individuals born in Mississippi on or after January 1, 2000. Through this birth defects surveillance system, infants and children with birth defects are identified and referred to appropriate programs. Sickle cell and genetic satellite clinics are strategically located throughout the state to provide counseling and clinical services.

The Mississippi Affiliate of the Muscular Dystrophy Association provides genetic screening and counseling free of charge to the people they support. The Association's Jackson, Tupelo, and Gulfport clinics provide these services.

102.01.01 Special Initiatives

Perinatal High Risk Management/Infant Services System (PHRM/ISS): The perinatal high-risk management/infant services system provides a multi-disciplinary team approach to high risk pregnant women and infants through targeted case management. PHRM/ISS helps eligible women access needed medical care and enhanced services such as nursing, nutrition, and social work. A team of professionals provides risk screening assessments, counseling, health education, home visiting, and monthly case management. The program addresses the individual patient's risk factors to reduce the incidence of low birthweight and infant and maternal mortality and morbidity. Increased access to prenatal care has reduced infant mortality in the state. Chapter 10 provides additional information on this program.

Pregnancy Risk Assessment Monitoring System (PRAMS): PRAMS is a part of the Centers for Disease Control and Prevention's initiative to reduce infant mortality and low birthweight. This risk factor surveillance system was designed to generate state-specific risk factor data and to allow comparison of these data among states. PRAMS offers ongoing, population-based information on a broad spectrum of maternal behaviors and experiences, and it captures data on the use of important Maternal/Child Health related resources. Data from the system can be used to develop, monitor, and assess programs designed to identify high-risk pregnancies and to reduce adverse pregnancy outcomes. The components of the PRAMS surveillance systems are summarized under four headings: Sampling and Stratification, Data Collection, Questionnaire, and Data Management and Weighting.

Perinatal Regionalization: Perinatal Regionalization coordinates perinatal care for a defined region, allowing all pregnant women and/or their newborn babies to benefit from the availability of risk-appropriate medical and hospital care. The system encompasses aspects of education, evaluation, referral, and transportation.

Sudden Infant Death Syndrome Program: Sudden Infant Death Syndrome (SIDS) is the sudden death of an infant under one year of age which remains unexplained after a thorough case investigation, including performance of a complete autopsy, examination of the death scene, and a review of the clinical history. SIDS is one of the major causes of death in infants from one month to one year of age. County health department staff initiate contact with families that have experienced a death due to SIDS (telephone, mail, or home visit) to offer support, counseling, and referral to appropriate services. SIDS literature is also available. Parents, caretakers, and pregnant women receive counseling regarding activities to reduce SIDS, such as putting the baby to sleep on its back and avoiding cigarette smoke.

102.02 Heart Disease and Stroke

The Office of Preventive Health includes the state's Cardiovascular Health Program, which promotes the urgency of stroke and heart disease through health promotion activities related to high blood pressure and cholesterol control, knowledge of signs and symptoms of stroke, and improving health care to eliminate disparities.

The state's Cardiovascular Health Program works closely with the Mississippi Chronic Illness Coalition (MCIC) to build relationships across the state to address heart disease and stroke. Several activities are implemented via this partnership, including a statewide social marketing/speakers bureau program to promote awareness of key health indicators. In addition, community health centers are provided funding and resources to conduct heart disease and

stroke prevention activities statewide. The Mississippi State Plan for Heart Disease and Stroke Prevention and Control was published in 2004 and disseminated to key stakeholders who assist in cardiovascular disease prevention/control. The plan focuses on all levels of health promotion from individual change strategies to policy change strategies to have a greater impact on the state's CVD reduction. The plan will be implemented in coordination with the Mississippi Task Force on Heart Disease and Stroke Prevention.

102.03 Breast and Cervical Cancer

Approximately 80,000 Mississippians have a history of cancer. The American Cancer Society estimates 2,290 new cases of breast cancer and 160 new cases of cervical cancer in Mississippi in 2006, and approximately 440 deaths from breast cancer during the year. Breast cancer is the second leading cause of cancer deaths among women age 45 to 65. The survival rate for non-invasive breast cancer approaches 100 percent; the survival rate for cervical cancer is 80-90 percent.

The Cancer Program works closely with the Maternal/Child Health and Family Planning programs in screening for cervical cancer in women of reproductive age. Reimbursement for diagnostic services (colposcopy directed biopsy) is provided for breast and cervical screening and mammograms. Currently, the program has 54 contracts for breast and cervical cancer screening and 40 contracts for mammography services. There is a limited amount of medication available for the treatment of breast cancer through the MDH Pharmacy; public education programs are presented as requested from outside sources. Treatment funds are available via Mississippi Division of Medicaid for women detected with breast or cervical cancer enrolled in the Breast and Cervical Cancer Program.

MDH's breast and cervical cancer program focuses on three major areas: 1) screening for breast and cervical cancer; 2) referral, follow-up, and reimbursement for outpatient diagnostic and treatment services for patients with abnormal conditions; and 3) public awareness and professional education.

Educational materials are available at the county levels and the central office of MDH relating to breast and cervical cancer early detection. During 2005, staff provided public awareness materials and conducted presentations at health fairs and professional meetings. To date, 18,266 women have been screened for breast and cervical cancer; 285 breast and 12 cervical cancers have been detected.

102.04 Diabetes

Type 2 diabetes is a serious disease in Mississippi. The 2004 Behavioral Risk Factor Surveillance System (BRFSS) indicated 9.5 percent of adult Mississippians are estimated to have been diagnosed with diabetes, compared to seven percent for the United States. The BRFSS report also revealed that the 2004 diabetes prevalence rate is slightly lower than the 2003 rate. Authorities estimate that adult onset diabetes is under-reported by 40 percent.

Uncontrolled diabetes may lead to serious complications. Every year, 2,200 Mississippians suffer significant diabetes-related complications that include lower extremity amputations (1,350 new cases annually), end-stage renal disease (500 new cases annually), and diabetes-related blindness (350 new cases annually). About 58 percent of individuals with type 2

diabetes also suffer from cardiovascular disease. Further, idiopathic diabetes contributes to 2,300 deaths annually.

To address these problems, the Diabetes Prevention and Control Program focuses on increasing diabetic foot exams, eye exams, flu and pneumonia vaccinations, and hemoglobin A1C testing. Additional actions focus on training for health care providers, eliminating health disparities, developing wellness programs, refining tracking measures, and improving the statewide diabetes public health system.

During FY 2006 the Diabetes Prevention and Control Program provided, or caused to be provided, continuing professional diabetes management education to more than 1,000 health care providers, including training in basic foot care for more than 240 health care professionals who, in turn, conducted over 2,400 diabetic foot exams. The program participated with the American Diabetes Association in organizing and implementing "Project Power" in ten churches in the greater Jackson metropolitan area and the Mississippi Delta; continued the "Small Steps, Big Rewards" media campaign; formed partnerships with other health care providers to organize diabetes coalitions in six regions of the state; and funded 17 faith-based organizations, five community-based organizations, and one Catholic school to implement local diabetes awareness and prevention activities that reached 1,500 or more persons with or at risk for developing diabetes.

102.05 HIV Disease and Other Sexually Transmitted Diseases

Mississippi, along with the rest of the world, faces a growing problem with HIV disease (HIV infection which has not yet developed into AIDS) and AIDS. Although Mississippi's number of cases of HIV disease is relatively small, the state must continue to prepare to manage the needs of the increasing number of people living with HIV disease. But, in attending to this problem, the state cannot afford to divert resources from the control of other sexually transmitted diseases.

Mississippi reported 607 new cases of HIV disease in 2004 and 577 cases in 2005. Health officials estimate that as many as 10,000 Mississippians may be affected with HIV, the virus that causes AIDS. The severity of the epidemic in the African-American community surpasses levels initially noted in white men who have sex with other men. African-Americans now account for the majority of new HIV infections and AIDS cases. The behavioral connection between HIV infection and STDs indicates that the presence of STDs predisposes people to greater probability of HIV transmission and infection. In other words, Mississippi faces the likelihood of continuing to acquire HIV infections. Mississippi reported a total of 57 cases of primary and secondary (infectious) syphilis in 2004 and 47 in 2005.

Traditional epidemiological approaches to the control of sexually transmitted diseases include detection, partner counseling and referral services, and treatment. For HIV/AIDS, targeted testing directed toward persons with high risk characteristics is the most cost-effective method of detection. High risk groups include: (a) men who have sex with men, (b) intravenous drug users, (c) hemophiliacs and others who received blood or blood products from 1978 to June 1985, (d) infants born to mothers who are at risk for HIV infection, and (e) heterosexuals who engage in high risk behavior.

The MDH's STD/HIV Bureau serves as the focal point for the majority of federal assistance provided to Mississippi for the prevention and control of STDs, HIV infection, and AIDS.

During 2005, the program received grants from, or participated in cooperative agreements with, the Centers for Disease Control and Prevention, the Health Resources and Services Administration, and the Department of Housing and Urban Development to manage six projects worth almost \$20 million. The Bureau's mission is to reduce the number of newly diagnosed STDs, HIV infection, and AIDS in Mississippi. The Bureau's major activities include surveillance; counseling and testing; partner counseling and referral services; health education/risk reduction; public information; HIV/AIDS drug, medical, and housing services reimbursement; minority initiatives; and STD treatment.

The Prevention and Education Branch plans, implements, and evaluates prevention interventions designed to reach high priority target populations. Branch staff conduct training sessions throughout the state as well as provide prevention education at forums, workshops, seminars, health conferences, community presentations, and mobile clinic site assignments. Through these venues, community members develop the knowledge and non-judgmental presentation skills and perspective necessary to support the STD/HIV Speakers Bureau. During 2005, an estimated 17,500 people benefited from these services.

The Prevention and Education Branch also coordinates the distribution and management of federal funding to eight HIV prevention programs and projects throughout Mississippi to provide Diffusion of Evidenced Based Interventions (DEBI) with the greatest HIV prevention potential. These agencies serve as partners with MDH to provide culturally sensitive and age and linguistically appropriate preventative messages to a wide variety of Mississippians, particularly those infected and affected by HIV/AIDS. These organizations received contracts based on technical merit of their applications and the degree to which each application responded to the needs identified by the Mississippi HIV Prevention Community Planning Group.

The CARE and Services Branch manages funds that Mississippi receives under the provision of Title II of the Ryan White Comprehensive AIDS Resources Emergency (CARE) Act. These funds are available to provide life sustaining therapies for people living with HIV disease. The AIDS Drug Program managed by this branch served 1,406 people in 2005, while the Home-Based Program served 90. The Housing Opportunities for People Living With AIDS Program, also managed by this Branch, enabled people living with HIV disease and their families to remain together.

Although there is no known cure for HIV, there are drugs which slow the course of the disease and prolong the lives of patients. Protease inhibitors, in combination with other anti-retrovirals, can drastically reduce the amount of HIV present in the body. This therapy is very costly (\$12,000 to \$16,000 per patient per year) and is therefore unavailable to most infected Mississippians without financial assistance. Treatment of the opportunistic diseases which accompany AIDS often requires hospitalization and expensive medications. Estimates of the costs of treating current and future AIDS patients are astronomical. Currently, the average lifetime medical cost for an AIDS patient is between \$129,000 and \$200,000; the annual cost of treating a person with HIV infection (not yet AIDS) is approximately \$32,000. Costs may vary considerably from patient to patient.

The source of payment for the high costs of HIV testing and treatment is but one of many issues being brought to the forefront of public health policy discussions. Other states have proposed or passed legislation addressing such issues as involuntary testing of defined groups of persons and discrimination by insurance companies and employers of those infected with HIV.

MDH staff, current and potential HIV disease providers, and interested citizens participated in an HIV Services Planning Project. The group developed a statewide plan for delivering integrated health and social services to individuals with HIV/AIDS and all of its clinical manifestations. The MDH published the results of this project, which included recommendations in the following areas:

- HIV counseling and testing;
- outpatient medical care;
- dental policy development and accessible dental care;
- long-term planning for hospitals regarding inpatient care;
- home health services;
- medical equipment, supplies, and medication;
- · hospice care; and
- support services, such as case management and care coordination.

The state will continue its efforts to control the spread of HIV disease through public education, treatment, and contact counseling.

The Division of Medicaid was awarded a six-year grant by the Health Care Financing Administration under the Ticket to Work and Work Incentives Improvement Act of 1999 to provide Medicaid services to individuals with a diagnosis of HIV or AIDS who do not meet the disability criteria of the Social Security Administration. The purpose of the demonstration grant is to determine whether providing coverage to individuals with HIV disease earlier in the course of their disease will improve their ability to stay employed and remain self-sufficient, maintain their physical and mental health, and delay onset of disability.

102.06 Communicable Diseases

The MDH Office of Communicable Diseases provides a statewide surveillance program to monitor the occurrence and trends of infectious diseases and immunizations. The office provides drugs for direct disease intervention in specific illnesses and offers educational updates and training to the medical and lay communities. Staff provides consultation to health care providers and the general public on communicable disease control and prevention, vaccine preventable disease, international travel regulations, TB, STD, and HIV disease.

102.07 Immunizations

The MDH Immunization Program provides and supports services designed to ultimately eliminate morbidity and mortality due to childhood, adolescent, and adult vaccine-preventable diseases, influenza, and pneumonia. These services include vaccine administration, monitoring of immunization levels, disease surveillance and outbreak control, information and education,

and enforcement of immunization laws by monitoring compliance in schools and day care centers.

Data for 2005 indicated that 85.9% of Mississippi's children were fully immunized by age two. All MDH clinics determined coverage levels through use of the Clinic Assessment Software Application (CASA). Additionally, an integral part of every non-MDH Vaccines for Children provider clinic evaluation includes a CASA assessment annually. National Infant Immunization Awareness Week and National Adult Immunization Awareness Week are yearly events that the Bureau of Immunization promotes and supports. The Immunization Program promotes adolescent immunization through the school-based Hepatitis-B program. The Mississippi Statewide Immunization Coalition held two meetings during the year, with approximately 77 people in attendance at each meeting. This coalition is currently functioning as a 501-C-3 organization.

All immunization providers in the state are not reporting immunization histories to the Immunization Registry. The bar code technology to fully implement the registry to all providers in the state has been developed and private providers are currently reporting through this method. Fax, phone, and mail reporting are currently available. The Bureau of Immunization provides technical assistance to MDH staff on all registry issues related to the statewide Immunization Registry. The Immunization Program has developed web site access to the statewide Immunization Registry for providers to view immunization histories. Currently, 636 providers are accessing the web site at the clinic level. This increase is due to providers assessing the register as a result of Hurricanes Katrina and Rita. The Bureau of Immunization has implemented access from the website and printing capability of the Certification of Immunization Compliance Form (Immunization Form 121).

102.08 Tuberculosis

The American Lung Association of Mississippi (ALAM), a non-profit voluntary health organization dedicated to lung disease prevention and control, provides several programs geared toward public awareness. These programs include public information, patient services, emergency financial assistance, public and professional education, and medical research. ALAM concerns itself with any lung or breathing problem—more than 30 serious lung diseases, in addition to tuberculosis, present a threat to "life and breath". ALAM's strong volunteer crusade battles tuberculosis, emphysema, chronic bronchitis, lung cancer, asthma, pneumonia, dust and lung diseases, Sudden Infant Death Syndrome, and any of the multitude of problems that strike the lungs or respiratory system.

The MDH Bureau of Tuberculosis and Refugee Health provides early and rapid detection, appropriate treatment and follow-up, and therapy for latent tuberculosis infection (LTBI) to persons at risk of developing the disease. Because of the significant public health implications of tuberculosis, regularly scheduled educational up-dates and certification courses are provided to persons in health related occupations.

Mississippi reported 119 cases of TB in FY 2005, down from 119 in 2004.TB in black Mississippians has declined from 217 cases in 1989 to 76 cases in 2005, with a reduction in the case rate among blacks from 23.6 to 7.35 cases per 100,000 population. In FY 2005, 99 percent of active TB cases were placed on directly observed therapy.

102.09 Clinical Preventive Services

The Division of Medicaid, through the Early and Periodic Screening, Diagnosis, and Treatment (EPSDT) program, offers coverage for health care to eligible children and youth under the age of 21 years. This program screens children for physical, mental, and developmental conditions and provides for necessary health care to correct or ameliorate those conditions. Treatment for visual, hearing, and dental problems is also provided. Thus, EPSDT introduces eligible children into the health care system and makes services available to them before health problems become chronic and expensive to treat. EPSDT also provides teenagers with factual and reliable information to help them make better and more healthful choices.

The MDH provides childhood immunizations, well-child assessments, and tracking of infants and other high risk children, targeting services to children whose family incomes are at or below 185 percent of the federal poverty level. The Department serves more than 115,000 children annually. Adjunct services such as the Genetic Screening Program, the Supplemental Food Program for Women, Infants and Children (WIC), the Children's Medical Program, the Childhood Lead Poisoning Prevention Program, Abstinence, and the Birth Defects Registry are important components of the comprehensive Child Health Program. The multidisciplinary team includes medical, nursing, nutrition, and social services. The program provides early identification of conditions and linkages with providers necessary for effective treatment and management.

102.09.01 Special Initiatives:

Out-Reach Initiative Project: The failure of parents to take advantage of the EPSDT program is a major problem in the provision of preventive health services. Approximately 55 percent of children eligible for EPSDT fail to keep appointments. Consequently, early childhood services, i.e., immunizations, are deferred until the child is ready to enter Head Start or kindergarten. Providers of preventive screening services are charged with the responsibility of outreach to those children who are not in the EPSDT program in an effort to bring them into the mainstream of health care.

First Steps Early Intervention System: Mississippi has implemented an interagency early intervention system, called First Steps, for infants and toddlers with developmental disabilities. Early intervention of children experiencing developmental delay reduces the chance of negative economic, health status, educational, and social effects throughout life. Chapter 12 presents additional information on this program.

SECTION B

HEALTH FACILITIES AND SERVICES/CERTIFICATE OF NEED CRITERIA AND STANDARDS

		·

CHAPTER 8 LONG-TERM CARE



Chapter 08 Long-Term Care

Mississippi's long-term care (nursing home and home health) patients are primarily disabled elderly people, who make up 20 percent of the 2010 projected population above age 65. Projections place the number of people in this age group at approximately 441,945 by 2010, with more than 88,000 disabled in at least one essential activity of daily living.

The risk of becoming frail, disabled, and dependent rises dramatically with age. While the average length of life has increased; people are often living longer with some very disabling chronic conditions, which the present medical system can "manage" but not cure. So while the lives of many people have been prolonged through advances in medicine and public health, the quality of an older person's life often suffers. Aged individuals may become dependent on medical technology and professional care providers for years—not just weeks or months.

These trends pose tremendous challenges for society. Issues include ensuring an adequate supply of trained caregivers, protecting vulnerable groups, and financing expensive long-term care programs with limited resources. In many cases, the greatest needs of elderly people are not medical, but rather a need for help with the basic activities of daily living, such as bathing and dressing. Many have difficulty with activities that require walking—for example, shopping; yet with proper assistance, many people with disabilities are able to remain at home.

The U.S. Census' Profile of Selected Social Characteristics: 2000 estimates that of the 316,049 Mississippians aged 65 and over in 2000, 166,819 (52.78 percent) suffered from some form of disability. Drastic increases occur with advancing age in the number of people reporting difficulties and in the number reporting more than one problem and the severity of problems is likely to worsen as the years pass.

100 Options for Long-Term Care

"Long-term care" simply means assistance provided to a person who has chronic conditions that reduce their ability to function independently. Many people with severe limitations in their ability to care for themselves are able to remain at home or in supportive housing because they have sufficient assistance from family, friends, or community services.

Community services play a vital role in helping the elderly maintain some degree of independence and postpone or avoid institutionalization. Examples of community-based elder-care include adult day care, senior centers, transportation, meals on wheels or meals at community locations, and home health services. The Older Americans Act, the Federal Social Services Block Grant, and state funds finance many of these services. The Mississippi Department of Human Services Division of Aging and Adult Services and the state's ten Area Agencies on Aging coordinate the funds and help people aged 60 and older to obtain services. These agencies work with state and local governments, foundations, and private sector businesses to expand funding at the local level and provide as many services as possible to elderly residents. More information pertaining to the home and community based services provided by the Division of Aging and Adult Services can be obtained by contacting the Mississippi Department of Human Services.

The Division of Medicaid funds and directs a statewide program for home and community-based services under a federally granted Medicaid waiver. Under this program, eligible individuals can choose to receive supportive services in their own homes or in the community rather than enter a nursing home. Services include case management, homemaker assistance, home-delivered meals,

adult day care, institutional or in-home respite care, escort transportation, and expanded home health services. Information pertaining to the funding of home and community based services can be obtained through the Division of Medicaid, Office of the Governor, State of Mississippi.

101 Housing for the Elderly

Many elderly or infirmed people do not need skilled nursing care on a daily basis, but simply safe, affordable housing and some assistance with the activities of daily living. Such housing can take many forms.

"Board and care homes" are residences providing rooms (often semi-private), shared common areas, meals, protective oversight, and help with bathing, dressing, grooming, and other daily needs. In Mississippi, these facilities are licensed as personal care homes: Personal Care Home – Residential Living and Personal Care Home – Assisted Living. Both of these facilities provide residents a sheltered environment and assistance with the activities of daily living. Additionally, Personal Care Homes - Assisted Living may provide additional supplemental medical services that include the provision of certain routine health maintenance and emergency response services.

In 2008, the state had 178 licensed personal care homes, with a total of 5,054 licensed beds. The Mississippi Division of Medicaid operates an Assisted Living Waiver program which is piloted in seven counties: Bolivar, Sunflower, Lee, Hinds, Newton, Forrest, and Harrison. Participants in this waiver must be 21 years of age or older, meet nursing home level of care, need assistance with at least three activities of daily living, or have a diagnosis of Alzheimer's disease or other dementia and need assistance with two activities of daily living. Facilities must be licensed by the MSDH as a Personal Care Home - Assisted Living to become a Medicaid provider for participation in the waiver. Individuals are responsible for the cost of room and board and Medicaid pays a flat, daily rate for services received within the facility. Services include personal care services, homemaker, chore, attendant care, medication oversight, therapeutic social and recreational programming, medication administration, intermittent skilled nursing services, transportation specified in the plan of care, and attendant call systems.

"Retirement communities" or "senior housing facilities" have become common around the state. These communities usually provide apartments for independent living, with services such as transportation, weekly or bi-weekly housekeeping, and one to three meals daily in a common dining room. Many of these facilities include a licensed personal care home where the resident may move when he or she is no longer physically or mentally able to remain in their own apartment. Most facilities do not require an initial fee and do not sign a lifetime contract with their residents. They generally offer only independent living and personal care—most do not include a skilled nursing home as a part of the retirement community.

Another type of retirement center, called a "continuing care retirement community" (CCRC) includes three stages: independent living in a private apartment, a personal care facility, and a skilled nursing home. Residents of this type of facility enter into a contract whereby the residents pay a substantial fee upon entering the CCRC and the facility agrees to provide care for the remainder of the residents' lives.

102 Financing for Long-Term Care

Most Americans are astounded to learn of the scarcity of financial help available for long-term care. Many people assume that Medicare pays for these services; in fact, Medicare funds a maximum of 100 days in a Medicare-certified skilled nursing facility only after a hospital stay of at least three days and only if the attending physician certifies the patient as needing skilled nursing or rehabilitative services. Even under these conditions, only the first 20 days are completely covered. For the remaining 80 days, the individual must make a co-payment. The number of nursing homes certified for Medicare has increased substantially in recent years, but many still do not choose to participate in the program.

Swing-beds provide a valuable transition from hospital care for many Medicare-eligible patients whose medical condition prohibits immediate home discharge and would benefit from an additional period of supervised recuperation. Without the extended care provided in a swing-bed, many of these patients would become nursing home residents. Fifty-four hospitals participated in the swing-bed program during FY 2007 and provided care equivalent to approximately 245 nursing home beds. However, federal law limits the swing bed program to rural hospitals of fewer than 100 beds. Chapter 11 offers additional information on swing bed services.

As of April 2008, Mississippi also has ten operational Medicare-certified long-term acute care hospitals, with two more just having received Certificate of Need (CON) authority for 67 additional licensed beds. These hospitals provide extended care to patients who require no more than three hours of rehabilitation per day but who have an average length of stay greater than 25 days. As with swing beds, these hospitals allow patients a longer period of recuperation to possibly avoid admission to a nursing home.

In addition, licensed acute care hospitals may designate a portion of their beds as a "distinct part skilled nursing facility." These hospitals may then receive Medicare certification as a skilled nursing facility for those apportioned beds if the beds are located in a physically identifiable, distinct part of the hospital and meet all the certification requirements of a skilled nursing facility. A total of nine hospitals with 161 beds are in operation.

Medicare also finances home health care when medically necessary and ordered by a physician. This care is more important than ever before as hospital stays become shorter and patients are discharged in a "sicker" condition. However, Medicare regulations require that the patient be home-bound, be under the care of a physician, and need skilled nursing care, physical therapy, or occupational therapy. Chapter 13 provides information on home health services in Mississippi.

Nationally, Medicare has become one of the largest funding sources for home health services, and Medicare funding for short stays in nursing homes is increasing. Nevertheless, Medicare remains a medical model intended to pay for short term acute care, not extended long-term care services.

102.01 Medicaid

Medicaid is the primary payor of long term skilled nursing care in the United States. Nursing home care totaled \$593 million for Mississippi in FY 2006, with federal funds making up over 75% of that amount. Over 20 percent of the Medicaid budget in Mississippi goes to long term care, with approximately 70 percent of the nursing home care funded by Medicaid. However, an individual's assets and income must be very low to qualify for the Medicaid program.

Nursing home care is very expensive, averaging \$40,000 a year in Mississippi. Many people enter nursing homes as private pay patients and exhaust their assets after a short time. Then, they must rely on Medicaid to pay for their care. Patients or their families pay for approximately 11 percent (private pay) of the nursing home care in Mississippi.

102.02 Long-Term Care Insurance

Long-term care insurance is evolving to better meet consumers' needs. For some people, a long-term care insurance policy is an affordable and attractive option. For others, the high cost or the benefits they can afford are too small to make a policy worthwhile. According to the most recent Kaiser Family Foundation report on Long Term Care Insurance, there are only approximately 4 million Long Term Care policies nationwide. However the same report indicates that a new Federal Long Term Care Insurance program may increase the number of long term care policies by as much as 20 million in the next few years.

103 Nursing Facilities

Mississippi has 184 public or proprietary skilled nursing homes, with a total of 17,267 licensed beds. Nine entities have received CON approval for the construction of 500 additional nursing home beds, and 15 facilities have voluntarily de-licensed a total of 516 nursing home beds which are being held in abeyance by MSDH. This count of licensed nursing home beds excludes 120 beds operated by the Mississippi Band of Choctaw Indians; 707 licensed beds operated by the Department of Mental Health; a total of 229 beds in continuing care retirement communities (CCRCs); 600 operated by the Mississippi State Veteran's Affairs Board, and 60 beds (which are dedicated to serving patients with special rehabilitative needs, including spinal cord and closed-head injuries) operated by Mississippi Methodist Rehabilitation Center. These beds are not subject to Certificate of Need review and are designated to serve specific populations.

Map 8-1 shows the general Long-Term Care Planning Districts and Table 8-1 presents the projected nursing home bed need by Planning District. Both the map and table appear in the criteria and standards section of this chapter.

104 Long-Term Care Beds for Individuals with Mental Retardation and Other Developmental Disabilities

Mississippi has 2, 745 licensed beds classified as ICF/MR (intermediate care facility for the mentally retarded). The Department of Mental Health (MDMH) operates five comprehensive regional centers that contain 2,076 active licensed and staffed beds. There are also five proprietary facilities operate the remaining 669 beds. The residents of the MDMH's regional centers, although they have mental retardation/developmental disabilities, also have severe physical disabilities that result in their requiring care at the nursing home level. Regular nursing facilities are not equipped to serve these individuals.

Map 8-2 shows the MR/DD Long-Term Care Planning Districts and Table 8-2 presents the MR/DD nursing home bed need by Planning District. Both the map and table appear in the criteria and standards section of this chapter.

104.01 Community Living

The Department of Mental Health has achieved significant progress in developing community living alternatives for persons with mental retardation and developmental disabilities. The prevailing philosophy on the national and state level is to shift emphasis from large institutions to small specialized facilities within the community. Individuals placed in these facilities need long-term treatment programs that may last for several years. In theory, ICF/MR facilities are transitional – individuals should eventually reach a level of functioning that would allow them to move to a less restrictive environment. Rehabilitative and habilitative training programs continue as long as the individual remains in the facility.

For information pertaining to community living alternatives in Mississippi consisting of either group homes or supervised apartments contact the Department of Mental Health, Office of Planning and Public Relations.

105 Alzheimer's Disease and Other Related Dementia

The National Institute on Aging estimates that up to 4.5 million Americans are living with Alzheimer's disease. The disease usually begins after age 60, and the risk increases with age. While younger people also may develop Alzheimer's, it is much less common. About 5 percent of men and women ages 65 to 74 have Alzheimer's disease, and nearly half of those age 85 and older may have the disease. It is important to note, however, that Alzheimer's disease is not a normal part of aging. The National Institute on Aging also estimates that 1.8 million persons in the United States have Alzheimer's disease and other severe dementia. In addition, one to five million people are estimated to have mild or moderate dementia.

Increasing age is the greatest risk factor for Alzheimer's, and with 78 million baby boomers now in their 60s, the estimated prevalence is set to go up to 7.7 million by 2030. The Centers for Disease Control and Prevention (CDC) reports that Alzheimer's is now the seventh leading cause of death in the U.S. and the fifth leading cause of death for those over 65. One of the reasons the disease is on the rise is because of success in reducing deaths due to other diseases. According to the CDC, between 2000 and 2004 death rates have come down for heart disease by 8 percent, stroke by 10.4 percent, breast cancer by 2.6 percent, and prostate cancer by 6.3 percent. But deaths due to Alzheimer's have risen by 33 percent in the same period.

105.01 Alzheimer's/Dementia and Effects on Health Status

In general, health status declines with aging, as individuals become more frail and susceptible to multiple chronic illnesses. Cognitive losses become a leading cause of functional and physical decline. As the disease progresses, the individual begins to experience loss in performing personal care tasks and cognitive-dependent home management tasks. These activities are referred to as activities of daily living (ADL) and instrumental activities of daily living (IADL), respectively. Persons with dementia who need physical and behavioral intervention may include persons ranging from ambulatory individuals who are able to do some ADL tasks to individuals who need total care. Estimates of how many persons need both ADL and IADL services range from nine percent of persons who are 65 to 69 years old to 45 percent or above for those 85 and older.

Informal networks of families and other caregivers provide the bulk of the care and services for individuals with dementia. Often the caregivers, who endure their loved one's cognitive loss and

assume heavy burdens of care over a prolonged period of time, become the less visible victims of dementia. As time progresses, the caregivers may begin to experience stress-related illnesses and may become more susceptible to problems of advancing age. As the individual's illness worsens, the caregiver may require help from formal health services or a facility that offers long term residential services.

Events which precipitate an individual's move from a home environment to a nursing facility are usually related to circumstances, specific events, or symptoms that cause care-giving in the home setting to be too burdensome, stressful, or unsafe. This decision is usually brought on by sickness and/or death of a spouse or care-giver. The challenge for family and care-givers is to determine when home care becomes inappropriate and institutional care becomes a necessity, not a choice.

105.02 Alzheimer's/Dementia Facilities and Services in Mississippi

The moratorium on long term care beds has been lifted occasionally to provide Certificates of Need for nursing facility beds for individuals with Alzheimer's disease in the northern, central, and southern portions of each of the Long-Term Care Planning Districts. Mississippi has a total of 240 Medicaid eligible Alzheimer's beds. Additionally there are seven private facilities offering long term skilled nursing care with a total of 126 beds statewide. For less advanced stage Alzheimer's, there are six personal care/assisted living facilities offering Alzheimer's Units with 117 beds statewide.

The MDMH has established the Division of Alzheimer's Disease and Other Dementia, with the responsibility of developing and implementing state plans to assist with the care and treatment of persons with Alzheimer's disease and other dementia, including the development of community-based day programs and training needed by caregivers. Two adult day programs for individuals with Alzheimer's Disease/Other Dementia are currently serving as pilot projects: Central Mississippi Residential Center operates Footprint Adult Day Services in Newton, and Region 6 Community Mental Health Center (Life Help) operates Garden Park Adult Day Center in Greenwood. Each program is presently serving 20 persons at a time and fully operational.

CERTIFICATE OF NEED CRITERIA AND STANDARDS FOR NURSING HOME BEDS

106 Certificate of Need Criteria and Standards for Nursing Home Beds

Note: Should the Mississippi State Department of Health receive a Certificate of Need application regarding the acquisition and/or otherwise control of major medical equipment or the provision of a service for which specific CON criteria and standards have not been adopted, the application shall be deferred until the Department of Health has developed and adopted CON criteria and standards. If the Department has not developed CON criteria and standards within 180 days of receiving a CON application, the application will be reviewed using the general CON review criteria and standards presented in the *Mississippi Certificate of Need Review Manual* and all adopted rules, procedures, and plans of the Mississippi State Department of Health.

106.01 Policy Statement Regarding Certificate of Need Applications for the Offering of Nursing Home Care Services

1. Legislation

- a. The 1990 Mississippi Legislature imposed a permanent moratorium which prohibits the MSDH from granting approval for or issuing a Certificate of Need to any person proposing the new construction of, addition to, expansion of, or conversion of vacant hospital beds to provide skilled or intermediate nursing home care, except as specifically authorized by statute.
- b. Effective July 1, 1990, any health care facility defined as a psychiatric hospital, skilled nursing facility, intermediate care facility, intermediate care facility for the mentally retarded, or psychiatric residential treatment facility that is owned by the State of Mississippi and under the direction and control of the State Department of Mental Health is exempted from the requirement of the issuance of a Certificate of Need under Section 41-7-171 et seq., for projects which involve new construction, renovation, expansion, addition of new beds, or conversion of beds from one category to another in any such defined health care facility.
- c. The 1999 Mississippi Legislature temporarily lifted the 1990 moratorium to allow a 60-bed nursing facility to be added to each of 26 counties with the greatest need between the years 2000 and 2003. The Legislature also permitted CONs for 60 nursing facility beds for individuals with Alzheimer's disease in the northern, central, and southern parts of each of the Long-Term Care Planning Districts, for a total of 240 additional beds.
- d. Effective April 12, 2002, no health care facility shall be authorized to add any beds or convert any beds to another category of beds without a Certificate of Need.
- e. Effective March 4, 2003, if a health care facility has voluntarily delicensed some of its existing bed complement, it may later relicense some or all of its delicensed beds without the necessity of having to acquire a Certificate of Need. The Department of Health shall maintain a record of the delicensing health care facility and its voluntarily delicensed beds and continue counting those beds as part of the state's total bed count for health care planning purposes.

- 2. <u>Long-Term Care Planning Districts (LTCPD)</u>: The MSDH shall determine the need for additional nursing home care beds based on the LTCPDs as outlined on Map 8-1. The MSDH shall calculate the statistical need for beds in each LTCPD independently of all other LTCPDs.
- 3. <u>Bed Need</u>: The need for nursing home care beds is established at:

0.5 beds per 1,000 population aged 64 and under 10 beds per 1,000 population aged 65-74 36 beds per 1,000 population aged 75-84 135 beds per 1,000 population aged 85 and older

- 4. <u>Population Projections</u>: The MSDH shall use population projections as presented in Table 8-1 when calculating bed need. These population projections are the most recent projections prepared by the Center for Policy Research and Planning of the Institutions of Higher Learning.
- 5. <u>Bed Inventory</u>: The MSDH shall review the need for additional nursing home beds using the most recent information available regarding the inventory of such beds.
- 6. <u>Size of Facility</u>: The MSDH shall not approve construction of a new or replacement nursing home care facility for less than 60 beds. However, the number of beds authorized to be licensed in a new or replacement facility may be less than 60 beds.
- 7. <u>Definition of CCRC</u>: The Glossary of this *Plan* presents the MSDH's definition of a "continuing care retirement community" for the purposes of planning and CON decisions.
- 8. <u>Medicare Participation</u>: The MSDH strongly encourages all nursing homes participating in the Medicaid program to also become certified for participation in the Medicare program.
- 9. <u>Alzheimer's/Dementia Care Unit</u>: The MSDH encourages all nursing home owners to consider the establishment of an Alzheimer's/Dementia Care Unit as an integral part of their nursing care program.

106.02 Certificate of Need Criteria and Standards for Nursing Home Care Beds

If the legislative moratorium were removed or partially lifted, the MSDH would review applications for the offering of nursing home care under the statutory requirements of Sections 41-7-173 (h) subparagraphs (iv) and (vi), 41-7-191, and 41-7-193, Mississippi Code of 1972, as amended. The MSDH will also review applications for Certificate of Need according to the applicable policy statements contained in this *Plan*; the general criteria listed in the *Mississippi Certificate of Need Review Manual*; all adopted rules, procedures, and plans of the MSDH; and the specific criteria and standards listed below.

Certificate of Need review is required for the offering of nursing home care services, as defined, if the capital expenditure exceeds \$2,000,000; if the licensed bed capacity is increased through the conversion or addition of beds; or if nursing home care services have not been provided on a regular basis by the proposed provider of such services within the period of

twelve (12) months prior to the time such services would be offered. Certificate of Need review is required for the construction, development, or otherwise establishment of new nursing home care beds regardless of capital expenditure.

1. Need Criterion: The applicant shall document a need for nursing home care beds using the need methodology as presented herein: The Long-Term Care Planning District wherein the proposed facility will be located must show a need using the following ratio:

0.5 beds per 1,000 population aged 64 and under 10 beds per 1,000 population aged 65-74 36 beds per 1,000 population aged 75-84 135 beds per 1,000 population aged 85 and older

- 2. The applicant shall document the number of beds that will be constructed, converted, and/or licensed as offering nursing home care services.
- 3. The MSDH should consider the area of statistical need as one criterion when awarding Certificates of Need in the case of competing applications.
- 4. Any applicant applying for nursing home beds who proposes to establish an Alzheimer's/Dementia Care Unit shall affirm that the applicant shall fully comply with all licensure regulations of the MSDH for said Alzheimer's/Dementia Care Unit.

106.03 Certificate of Need Criteria and Standards for Nursing Home Beds As Part of a Continuing Care Retirement Community (CCRC)

Entities desiring to establish nursing home beds as part of a CCRC shall meet all applicable requirements, as determined by the MSDH, of the policy statements and general CON criteria and standards in the *Mississippi Certificate of Need Review Manual* and the CON criteria and standards for nursing home beds established in this *State Health Plan*.

Marshall Benton Alcorn Tishomingo Tunica Tate Prentiss Tippah Union Panola Lafayette Itawamba Pontotoc Coahoma Quitman Yalobusha Bolivar Monroe Chickasaw Calhoun II Tallahatch<u>ie</u> Grenada Webster Carroll Mont-Oktibbeha Washington Leflore Sunflower Choctaw Lowndes Humphrey Winston Noxubee Attala Holmes Neshoba Kemper Madiso: Sharkey Lauderdale Scott Newton Hinds Smith Jasper Clarke Rankin Claiborne Copiah Simpson Ш Jefferson Wayne Jones Covington Lawrenc Lincoln IV Adams Franklin Jefferson Davis Lamar Forrest Greene Perry Marion Amite Pike Wilkinson Walthall George Pearl River Stone Harrison Jackson Source: Mississippi Department of Health l Hancock

Map 8 - 1 Long-Term Care Planning Districts

Table 8 - 1 2009 Projected Nursing Home Bed Need¹

	State of Mississippi												
Long-Term Care Planning District	-	Bed Need (0.5/1,000)	-	Bed Need (10/1,000)	-	Bed Need (36/1,000)	Population 85+	Bed Need (135/1,000)	Total Bed Need		Licensed/CON- Approved Beds	Difference	
District I	475,794	238	37.367	374	26.708	961	12,510	1,689	3,262	133	3.239 / 60	-170	
District II	499,251		ŕ		- ,		ŕ	·	4,064	155	4,106	-170 -57	
District III	690,052	345	54,539	545	40,274	1,450	18,881	2,549	4,889	65	4,611	213	
District IV	868,516	434	76,450	765	55,415	1,995	25,064	3,384	6,577	303	5,296 / 240	738	
State Total	2,533,613	1,267	213,308	2,133	156,285	5,626	72,345	9,767	18,793	516	17,252 / 300	725	

¹ Data may not equal totals due to rounding

Note: Licensed beds do not include 707 beds operated by the Department of Mental Health, 120 beds operated by the Mississippi Band of Choctaw Indians, 600 beds operated by the Mississippi Veteran's Affairs Board, 60 beds operated by the Mississippi Methodist Rehabilitation Center for the treatment of patients with special disabilities, including persons with spinal cord and closed-head injuries and ventilator-dependent patients, or 229 beds licensed to continuing care retirement communities.

Sources: Mississippi State Department of Health, Division of Licensure and Certification; and Division of Health Planning and Resource Development Calculations, 2007

Population Projections: *Mississippi Population Projections 2010, 2015, and 2020.* Center for Policy Research and Planning, Mississippi Institutions of Higher Learning, August 2005

Table 8-1 (continued) 2009 Projected Nursing Home Bed Need

	District I											
County	Population 0 - 64	Bed Need (0.5/1,000)	Population 65 - 74	Bed Need (10/1,000)	Population 75 - 84	Bed Need (36/1,000)	Population 85+	Bed Need (135/1,000)	Total Bed Need		Licensed/CON Approved Beds	Difference
Attala	15,757	7.88	1,662	16.62	1,505	54.18	734	99.09	178	0	120 / 60	2
Bolivar	33,131	16.57	2,396	23.96	i i	64.01	911	122.99				-2 -182
	8,707		-		· ·				79			19
Carroll	24,773	4.35	1,040			23.58			191			19
Coahoma	24,773	12.39	1,871	18.71	1,564	56.30	769	103.82	191	8	178	3
DeSoto	131,632	65.82	9,642	96.42	5,230	188.28	2,110	284.85	635	0	320	315
Grenada	19,177	9.59	1,797	17.97	1,465	52.74	718	96.93	177	0	257	-80
Holmes	17,918	8.96	1,342	13.42	1,070	38.52	536	72.36	133	0	148	-15
Humphreys	9,988	4.99	689	6.89	573	20.63	279	37.67	70	0	60	10
Leflore	30,809	15.40	2,115	21.15	1,728	62.21	870	117.45	216	0	410	-194
Montgomery	9,271	4.64	1,006	10.06		32.29	432		105			-15
Panola	31,246	15.62	2,570			69.12						18
Quitman	8,828	4.41	715	7.15	· · · · · ·	20.59					60	10
Sunflower	29,947	14.97	1,724	17.24	1,309	47.12	646	87.21	167	2	242	-77
Tallahatchie	11,685	5.84	1,103	11.03	· ·	30.71	417					-24
Tate	23,888	11.94	2,084	20.84		49.50			167	0		47
Tunica	9,015	4.51	676	6.76	· · · · · ·	15.05			53	·		-7
Washington	49,559	24.78	3,777	37.77	2,894	104.18	1,394	188.19	355	58	356	-59
Yalobusha	10,463	5.23	1,158	11.58	,	32.47	421	56.84	106			-19
i aioousiia	10,403	3.23	1,130	11.30	902	32.47	421	30.04	100		120	-19
District Total	475,794	237.90	37,367	373.67	26,708	961.49	12,510	1,688.85	3,262	133	3,239 / 140	-250

Table 8-1 (continued)
2009 Projected Nursing Home Bed Need

	District II											
County	Population 0 - 64	Bed Need (0.5/1,000)	Population 65 - 74	Bed Need (10/1,000)	Population 75 - 84		Population 85+	Bed Need (135/1,000)	Total Bed Need	# Beds in	Licensed/CON - Approved Beds	Difference
Alcorn	28,263	14.13	3,241	32.41	2,370	85.32	1,109	149.72	282	0	264	18
Benton	6,104	3.05	653	6.53	542	19.51	246	33.21	62	0	60	2
Calhoun	10,976	5.49	1,234	12.34	1,093	39.35	540 540	72.90	130	0	155	-25
Camoun Chickasaw	14,767	7.38	1,234	14.40	1,132	40.75	524	72.90	133	0	139	-23 -6
CI.	0.020	4.01	024	0.24	65.5	22.50	211	41.00	70		70	~
Choctaw	8,020	4.01	824	8.24	655	23.58	311	41.99	78	0	73	5
Clay	17,957	8.98	1,469	14.69	1,245	44.82	595	80.33	149	0	180	-31
Itawamba	19,678	9.84	2,150	21.50	1,523	54.83	708	95.58	182	0	196	-14
Lafayette	37,712	18.86	2,455	24.55	1,871	67.36	854	115.29	226	0	180	46
Lee	65,953	32.98	5,782	57.82	3,972	142.99	1,870	252.45	486	0	487	-1
Lowndes	50,618	25.31	4,078	40.78	3,057	110.05	1,410	190.35	366	0	380	-14
Marshall	31,792	15.90	2,755	27.55	1,814	65.30	768	103.68	212	0	180	32
Monroe	31,043	15.52	3,164	31.64	2,388	85.97	1,157	156.20	289	0	332	-43
Noxubee	9,795	4.90	792	7.92	648	23.33	301	40.64	77	0	60	17
Oktibbeha	40,040	20.02	2,408	24.08	1,701	61.24	773	104.36	210	0	179	31
Pontotoc	24,883	12.44	2,067	20.67	1,619	58.28	776	104.76	196	0	164	32
Prentiss	22,421	11.21	2,226	22.26	1,640	59.04	782	105.57	198	0	144	54
Tippah	17,657	8.83	1,804	18.04	1,380	49.68	661	89.24	166	0	240	-74
Tishomingo	14,840	7.42	1,906	19.06	1,484	53.42	704	95.04	175	15	178	-18
Union	22,578	11.29	2,095	20.95	1,661	59.80	70 4 796	107.46	199	0	180	19
Webster	7,909	3.95	838	8.38	735	26.46	351	47.39	86	0	155	-69
Winston	16,245	8.12	1,571	15.71	1,358	48.89	654	88.29	161	0	180	-19
District Total	499,251	249.63	44,952	449.52	33,888	1,219.97	15,890	2,145.15	4,064	15	4,106	-57

Table 8-1 (continued)
2009 Projected Nursing Home Bed Need

					Γ	District III						
County	Population 0 - 64	Bed Need (0.5/1,000)	Population 65 - 74	Bed Need (10/1,000)	Population 75 - 84	Bed Need (36/1,000)	Population 85+	Bed Need (135/1,000)	Total Bed Need		Licensed/CON Approved Beds	Difference
Adams	24,387	12.19	2,722	27.22	2,300	82.80	1,088	146.88	269	15	259	-5
Amite	10,711	5.36	1,251	12.51	920	33.12	· · · · · · · · · · · · · · · · · · ·	56.84	108	0	80	28
Claiborne	10,816	5.41	665	6.65		18.94			66	0	77	-11
Copiah	25,962	12.98	2,092			59.29		103.28	196	0		16
Franklin	6,928	3.46	679	6.79	581	20.92	272	36.72	68	0	60	8
Hinds	206,884	103.44	14,996	149.96	11,382	409.75	5,609	757.22	1,420	19	1,408	-7
Issaquena	2,115	1.06	184	1.84	119	4.28	45	6.08	13	0	0	13
Jefferson	8,027	4.01	596	5.96	463	16.67	213	28.76	55	0	60	-5
Lawrence	11,621	5.81	1,121	11.21	829	29.84	365	49.28	96	0	60	36
Lincoln	29,112	14.56	2,616	26.16	2,150	77.40	1,026	138.51	257	0	320	-63
Madison	79,717	39.86	4,832	48.32	3,471	124.96	1,664	224.64	438	0	395	43
Pike	34,056	17.03	2,922	29.22	2,460	88.56	1,181	159.44	294	0	285	9
Rankin	124,530	62.27	9,869	98.69	5,837	210.13	2,393	323.06	694	0	350	344
Sharkey	4,986	2.49	387	3.87	301	10.84	154	20.79	38	0	54	-16
Simpson	24,215	12.11	2,192	21.92	1,668	60.05	759	102.47	197	0	180	17
Walthall	12,317	6.16	1,258	12.58	927	33.37	442	59.67	112	0	137	-25
Warren	40,133	20.07	3,573	35.73	2,532	91.15	1,190	160.65	308	31	380	-103
Wilkinson	8,619	4.31	725	7.25		21.96	299	40.37	74	0	105	-31
Yazoo	24,916	12.46	1,859	18.59	1,551	55.84	739	99.77	187	0	221	-34
District Total	690,052	345.03	54,539	545.39	40,274	1,449.86	18,881	2,548.94	4,889	65	4,611	213

Table 8-1 (continued) 2009 Projected Nursing Home Bed Need

					D	istrict IV						
County	Population 0 - 64	Bed Need (0.5/1,000)	Population 65 - 74	Bed Need (10/1,000)	Population 75 - 84	Bed Need (36/1,000)	Population 85+	Bed Need (135/1,000)		# Beds in Abeyance	Licensed/CON- Approved Beds	Difference
CI. I	12.002	< 0.5			1 100	12.10	5.0	75.07	1.40		120	20
Clarke	13,892	6.95	· · · · · · · · · · · · · · · · · · ·		· · · · · · · · · · · · · · · · · · ·	42.48		75.87	140		-	20
Covington	17,250	8.63	1,609		1,173	42.23		72.09	139		,	19
Forrest	68,607	34.30	· · · · · · · · · · · · · · · · · · ·		· · · · · · · · · · · · · · · · · · ·	135.65			462			-94
George	18,445	9.22	1,682	16.82	1,002	36.07	443	59.81	122	0	60 / 60	2
Greene	13,642	6.82	1,003	10.03	636	22.90	292	39.42	79	0	120	-41
Hancock	40,615	20.31	4,626	46.26	3,003	108.11	1,304	176.04	351	99	132	120
Harrison	169,196	84.60	13,812	138.12	9,836	354.10	4,259	574.97	1,152	120	736	296
Jackson	120,720	60.36		108.05	6,568	236.45	2,739	369.77	775	0	528	247
Jasper	15,576	7.79	1,429	14.29	1,124	40.46	530	71.55	134	0	110	24
Jeff Davis	11,157	5.58	′			30.31				0		42
Jones	55,684	27.84	· · · · · · · · · · · · · · · · · · ·			151.88		263.39	495	-		57
Kemper	9,192	4.60	· · · · · · · · · · · · · · · · · · ·			24.66				21		2
remper	·											
Lamar	41,083	20.54	2,995		· · · · · · · · · · · · · · · · · · ·	70.60		115.02	236			83
Lauderdale	64,102	32.05	5,682	56.82	4,840	174.24	,	328.19	591	0		19
Leake	18,272	9.14	1,639	16.39	1,382	49.75	649		163	0	143	20
Marion	21,271	10.64	1,845	18.45	1,637	58.93	761	102.74	191	0	297	-106
Neshoba	25,437	12.72	2,235	22.35	1,851	66.64	906	122.31	224	0	208	16
Newton	18,404	9.20	· · · · · · · · · · · · · · · · · · ·		· · · · · · · · · · · · · · · · · · ·	52.24			174	0		-6
Pearl River	46,173	23.09	4,716		· · · · · · · · · · · · · · · · · · ·	112.21	1,296	174.96	357	0	246 / 120	-9
Perry	11,105	5.55		10.27	656	23.62	272	36.72	76	0		16
Scott	24,516	12.26	2,114	21.14	1,569	56.48	737	99.50	189	0	140	49
Smith	12,632	6.32	· · · · · · · · · · · · · · · · · · ·			37.08						-3
Stone	13,333	6.67			· · · · · · · · · · · · · · · · · · ·	26.89			89			-80
	18,212	9.11	1,200			40.97		43.07 67.64				-80 44
Wayne	10,212	9.11	1,0/4	10.74	1,138	40.97	301	07.04	134		90	44
District Total	868,516	434.26	76,450	764.50	55,415	1,994.94	25,064	3,383.64	6,577	303	5,296 / 240	738

107 Certificate of Need Criteria and Standards for Nursing Home Care Services for Mentally Retarded and other Developmentally Disabled Individuals

107.01 Policy Statement Regarding Certificate of Need Applications for the Offering of Nursing Home Care Services for Mentally Retarded and Other Developmentally Disabled Individuals

1. Legislation

- a. The 1990 Mississippi Legislature imposed a permanent moratorium which prohibits the MSDH from granting approval for or issuing a CON to any person proposing the new construction, addition to, or expansion of an intermediate care facility for the mentally retarded (ICF/MR).
- b. Effective July 1, 1990, any health care facility defined as a psychiatric hospital, skilled nursing facility, intermediate care facility, intermediate care facility for the mentally retarded, or psychiatric residential treatment facility which is owned by the State of Mississippi and under the direction and control of the State Department of Mental Health is exempted from the requirement of the issuance of a Certificate of Need under Section 41-7-171 et seq., for projects which involve new construction, renovation, expansion, addition of new beds, or conversion of beds from one category to another in any such defined health care facility.
- c. Effective April 12, 2001, no health care facility shall be authorized to add any beds or convert any beds to another category of beds without a Certificate of Need.
- d. Effective March 4, 2003, if a health care facility has voluntarily delicensed some of its existing bed complement, it may later relicense some or all of its delicensed beds without the necessity of having to acquire a Certificate of Need. The Department of Health shall maintain a record of the delicensing health care facility and its voluntarily delicensed beds and continue counting those beds as part of the state's total bed count for health care planning purposes.
- 2. MR/DD Long-Term Care Planning Districts (MR/DD LTCPD): The need for additional MR/DD nursing home care beds shall be based on the MR/DD LTCPDs as outlined in Map 8-2.
- 3. <u>Bed Need</u>: The need for MR/DD nursing home care beds is established at one bed per 1,000 population less than 65 years of age.
- 4. <u>Population Projections</u>: The MSDH shall use population projections as presented in Table 8-2 when calculating bed need.
- 5. <u>Bed Limit</u>: No MR/DD LTCPD shall be approved for more than its proportioned share of needed MR/DD nursing home care beds. No application shall be approved which would over-bed the state as a whole.

6. <u>Bed Inventory</u>: The MSDH shall review the need for additional MR/DD nursing home care beds utilizing the most recent information available regarding the inventory of such beds.

107.02 Certificate of Need Criteria and Standards for Nursing Home Beds for Mentally Retarded and Other Developmentally Disabled Individuals

If the legislative moratorium were removed or partially lifted, the Mississippi State Department of Health would review applications for MR/DD nursing home care beds under the statutory requirements of Sections 41-7-173 (h) subparagraph (viii), 41-7-191, and 41-7-193, Mississippi Code 1972, as amended. The MSDH will also review applications for Certificate of Need according to the applicable policy statements contained in this *Plan*; the general criteria as listed in the *Mississippi Certificate of Need Review Manual*; all adopted rules, procedures, and plans of the Mississippi State Department of Health; and the specific criteria and standards listed below.

Certificate of Need review is required for the offering of MR/DD nursing home care services, as defined, if the capital expenditure exceeds \$2,000,000; if the licensed bed capacity is increased through the conversion or addition of beds; or if MR/DD nursing home care services have not been provided on a regular basis by the proposed provider of such services within the period of twelve (12) months prior to the time such services would be offered. Certificate of Need review is required for the construction, development, or otherwise establishment of new MR/DD nursing home care beds regardless of capital expenditure.

- 1. Need Criterion: The applicant shall document a need for MR/DD nursing home care beds using the need methodology as presented below. The applicant shall document in the application the following:
 - a. using the ratio of one bed per 1,000 population under 65 years of age, the state as a whole must show a need; and
 - b. the MR/DD Long-Term Care Planning District (LTCPD) where the proposed facility/beds/services are to be located must show a need.
- 2. The applicant shall document the number of beds that will be constructed/converted and/or licensed as offering MR/DD nursing home care services.
- 3. The MSDH shall give priority consideration to those CON applications proposing the offering of MR/DD nursing home care services in facilities which are 15 beds or less in size.

108 Policy Statement Regarding Certificate of Need Applications for a Pediatric Skilled Nursing Facility

1. The 1993 Mississippi Legislature authorized the Department of Health to issue a Certificate of Need for the construction of a pediatric skilled nursing facility not to exceed 60 new beds.

- 2. A pediatric skilled nursing facility is defined as an institution or a distinct part of an institution that is primarily engaged in providing to inpatients skilled nursing care and related services for persons under 21 years of age who require medical, nursing care, or rehabilitation services for the rehabilitation of injured, disabled, or sick persons.
- 3. The MSDH will review applications for the construction of pediatric skilled nursing facility beds using the general CON review criteria and standards contained in the *Mississippi Certificate of Need Review Manual*, criteria and standards for nursing homes and MR/DD facilities contained in the *State Health Plan*, and all adopted rules, procedures, and plans of the Mississippi State Department of Health.
- 4. Effective April 12, 2002, no health care facility shall be authorized to add any beds or convert any beds to another category of beds without a Certificate of Need under the authority of Section 41-7-191(1)(c).
- 5. Effective March 4, 2003, if a health care facility has voluntarily delicensed some of its existing bed complement, it may later relicense some or all of its delicensed beds without the necessity of having to acquire a Certificate of Need. The Department of Health shall maintain a record of the delicensing health care facility and its voluntarily delicensed beds and continue counting those beds as part of the state's total bed count for health care planning purposes.

Map 8 - 2 Mentally Retarded/Developmentally Disabled Long-Term Care Planning Districts and Location of Existing Facilities (ICF/MR – Licensed)

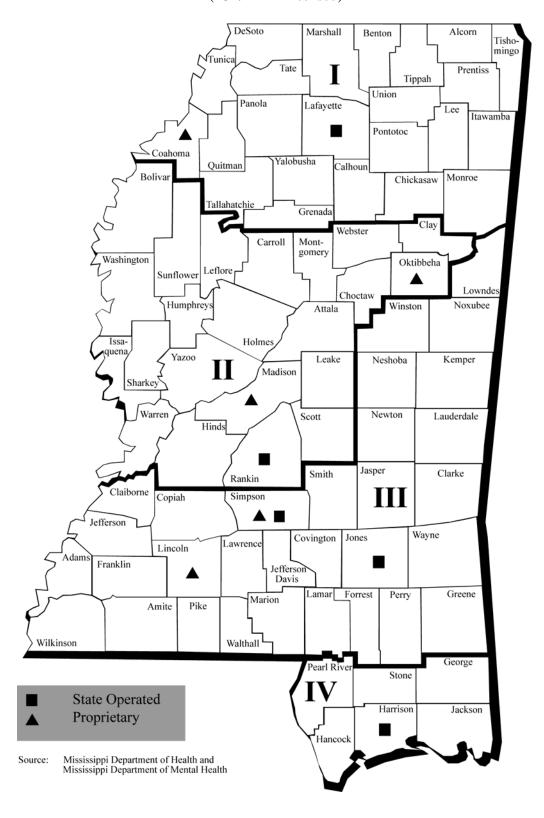


Table 8 - 2 2009 Projected MR/DD Nursing Home Bed Need (1 Bed per 1,000 Population Aged 65 and Under)¹

	2010 Projected	2007 Licensed Beds	Projected MR/DD Bed	Difference
Mississippi	Pop. <65 2,533,613	2,745	Need 2,534	-211
District I	619,374	623	619	-4
District 1	01),374	023	01)	
Alcorn	28,263		28	28
Benton	6,104		6	6
Calhoun	10,976		11	11
Chickasaw	14,767		15	15
Coahoma	24,773	132	25	-107
DeSoto	131,632		132	132
Grenada	19,177		19	19
Itawamba	19,678		20	20
Lafayette	37,712	491	38	-453
Lee	65,953		66	66
Marshall	31,792		32	32
Monroe	31,043		31	31
Panola	31,246		31	31
Pontotoc	24,883		25	25
Prentiss	22,421		22	22
Quitman	8,828		9	9
Tallahatchie	11,685		12	12
Tate	23,888		24	24
Tippah	17,657		18	18
Tishomingo	14,840		15	15
Tunica	9,015		9	9
Union	22,578		23	23
Yalobusha	10,463		10	10

Table 8 - 2 (continued)
2008 Projected MR/DD Nursing Home Bed Need
(1 Bed per 1,000 Population Aged 65 and Under)

	2010 Projected	2007 Licensed Beds	Projected MR/DD Bed	Difference
	Pop. <65	Beds	Need	
District II	855,700	687	856	169
Attala	15,757		16	16
Bolivar	33,131		33	33
Carroll	8,707		9	9
Choctaw	8,020		8	8
Clay	17,957		18	18
Hinds	206,884		207	207
Holmes	17,918		18	18
Humphreys	9,988		10	10
Issaquena	2,115		2	2
Leake	18,272		18	18
Leflore	30,809		31	31
Lowndes	50,618		51	51
Madison	79,717	132	80	-52
Montgomery	9,271		9	9
Oktibbeha	40,040	140	40	-100
Rankin	124,530	415	125	-290
Scott	24,516		25	25
Sharkey	4,986		5	5
Sunflower	29,947		30	30
Warren	40,133		40	40
Washington	49,559		50	50
Webster	7,909		8	8
Yazoo	24,916		25	25

Table 8 - 2 (continued)
2008 Projected MR/DD Nursing Home Bed Need
(1 Bed per 1,000 Population Aged 65 and Under)

	2010	2007 Licensed	Projected	Difference
	Projected	Beds	MR/DD Bed	
District III	Pop. <65 650,057	1,175	Need 650	-525
District III	030,037	1,173	030	-525
Adams	24,387		24	24
Amite	10,711		11	11
Claiborne	10,816		11	11
Clarke	13,892		14	14
Copiah	25,962		26	26
Covington	17,250		17	17
Forrest	68,607		69	69
Franklin	6,928		7	7
Greene	13,642		14	14
Jasper	15,576		16	16
Jefferson	8,027		8	8
Jefferson Davis	11,157		11	11
Jones	55,684	712	56	-656
Kemper	9,192		9	9
Lamar	41,083		41	41
Lauderdale	64,102		64	64
Lawrence	11,621		12	12
Lincoln	29,112	140	29	-111
Marion	21,271		21	21
Neshoba	25,437		25	25
Newton	18,404		18	18
Noxubee	9,795		10	10
Perry	11,105		11	11
Pike	34,056		34	34
Simpson	24,215	323	24	-299
Smith	12,632		13	13
Walthall	12,317		12	12
Wayne	18,212		18	18
Wilkinson	8,619		9	9
Winston	16,245		16	16

Table 8 - 2 (continued)
2008 Projected MR/DD Nursing Home Bed Need
(1 Bed per 1,000 Population aged 65 and Under)

	2010 Projected Pop. <65	2007 Licensed Beds	Projected MR/DD Bed Need	Difference
District IV	408,482	260	408	148
George	18,445	260	18	18
Hancock	40,615		41	41
Harrison	169,196		169	-91
Jackson	120,720		121	121
Pearl River	46,173		46	46
Stone	13,333		13	13

¹ Data may not equal totals due to rounding.

		·

CHAPTER 9 MENTAL HEALTH



Chapter 09 Mental Health

This chapter addresses mental illness, alcoholism, drug abuse, and developmental disabilities. These conditions result in social problems of such magnitude that mental health ranks as one of the state's priority health issues. The Mississippi Department of Mental Health, regional community Mental Health-Mental Retardation Centers, and licensed private sector facilities provide most of the state's mental health services. Unless otherwise specified, information in this chapter is limited to the programs and services of these entities.

100 Mississippi Department of Mental Health

State law designates the Mississippi Department of Mental Health (MDMH) as the agency to coordinate and administer the delivery of public mental health services, alcohol/drug abuse services, and mental retardation services throughout the state, as well as community-based day programs for individuals with Alzheimer's disease and other dementia. Responsibilities of MDMH include: (a) state-level planning and expansion of all types of mental health, mental retardation, and substance abuse services, (b) standard-setting and support for community mental health/mental retardation and alcohol/drug abuse programs, (c) state liaison with mental health training and educational institutions, (d) operation of the state's psychiatric facilities, and (e) operation of the state's facilities for individuals with mental retardation.

Regional community mental health-mental retardation centers provide a major component of the state's mental health services. Fifteen centers currently operate in the state's mental health service areas, and most centers have satellite offices in other counties. Each center must meet federal and state program and performance standards. The major objectives of the regional community mental health centers include: (a) providing accessible services to all citizens with mental and emotional problems; (b) reducing the number of initial admissions to the state hospitals; and (c) preventing re-admissions through supportive aftercare services. These centers are a vital element in the plan to provide an integrated system of mental health services to all residents of Mississippi.

101 Mental Health Needs in Mississippi

The prevalence of mental illness, although difficult to assess, serves as a good indicator of the volume of need for mental health services in a given population. The negative social stigma associated with the term "mental illness" also obstructs efforts to measure the true incidence/prevalence of most types of mental illness and behavior disorders and the need for mental health services.

Using the methodology updated by the federal Center for Mental Health Services (CMHS) for estimated prevalence of serious mental illness among adults (*Federal Register*, June 24, 1999) and U.S. Bureau of the Census 2006 population estimates, the MDMH estimates the prevalence of serious mental illness among adults in Mississippi as 5.4 percent or 115,502 individuals. The same methodology estimates the national prevalence for the same age group also as 5.4 percent.

In Fiscal Year 2007, a total of 64,123 adults received services through the public community mental health system, including the regional community mental health centers and the state psychiatric hospitals. A total of 60,511 of these adults had a mental illness, including 48,493 with a serious mental illness (dual diagnosis of mental illness and substance abuse).

101.01 Mental Health Needs of Children/Adolescents

Precise data concerning the size of the country's population of children and adolescents with emotional or mental disorders remain difficult to obtain. The methodology issued by the national Center of Mental Health Services (*Federal Register*, July 17,1998) estimates the prevalence of serious emotional disturbance nationally among children and adolescents (9-17 years of age) to be between 9-13 percent. The methodology adjusts for socio-economic differences across states. Given Mississippi's relatively high poverty rate when compared to other states, the estimated prevalence ranges for the state, updated based on 2006 Census data, were on the highest end of the range, as follows:

- 1. Mississippi's estimated prevalence of serious emotional disturbance in children and adolescents (ages 9 to 17) is between 11 and 13 percent, or 42,394-50,102 children.
- 2. Mississippi's estimated prevalence of the more severely impaired group of children and adolescents (estimated at five to nine percent of the national population), aged 9-17 is between seven and nine percent, or 26,978 36,686 Mississippi children.
- 3. The MDMH estimates that the prevalence of serious emotional disturbance among Mississippi youth in the transition age group of 18 to 21 years of age is 12,080.

Note: As pointed out in the methodology, there are limitations to these estimated prevalence ranges, including the "modest" size of the studies from which these estimates were derived; variation in the population, instruments, methodology, and diagnostic systems across the studies; inadequate data on which to base estimates of prevalence for children under nine; and inadequate data from which to determine potential differences related to race or ethnicity or whether or not the youth lived in urban or rural areas.

In Fiscal Year 2007, the public community mental health system served 28,939 children and adolescents with serious emotional disturbance. Additionally, 434 youth were served by providers certified, but not funded by, the MDMH (for therapeutic foster care, therapeutic group homes, day-treatment, intensive in-home, or adolescent offender programs certified by MDMH).

101.02 Alcohol and Drug Abuse

Alcohol and other drug problems cause pervasive effects: biological, psychological, and social consequences for the abuser; psychological and social effects on family members and others; increased risk of injury and death to self, family members, and others (especially by accidents, fires, or violence); and derivative social and economic consequences for society at large.

101.03 National Survey on Drug Use and Health for Mississippi

According to statistics cited in SAMHSA's 2003-04 National Survey on Drug Use and Health¹ state estimates, six percent of Mississippians 12 years or older were past-month illicit drug users. Past-month marijuana use among Mississippians 12 years and older was four percent.

Approximately 37 percent of Mississippians were past-month alcohol users. Past month binge alcohol use among Mississippians was 20 percent.

101.04 Mississippi's 2003 Youth Risk Behavior Survey (YRBS)

The Mississippi YRBS measures the incidence and prevalence of behaviors that contribute to the leading causes of mortality and morbidity among youth. The study is conducted in odd years; in 2005 participation was insufficient for the data to be valid. The 2007 data are not yet available. So the 2003 report is the most recent available.

Mississippi youth exhibit substance use rates and risk behaviors similar to national rates according to statistics published in the 2003 (YRBS. Table 9-1 illustrates the YRBS trends for Mississippi youth over a ten-year period. Statistics reveal that marijuana use among Mississippi youth increased significantly from a low of nine percent in 1993 to 21 percent in 2003.

Table 9 - 1 Mississippi Youth Risk Behavior Survey Trends 1993-2003

Substances & Risk Factors	U.S. 2003	MS 2003	2001	1999	1997	1995	1993
Alcohol use, past month	45%	42%	42%	43%	46%	49%	47%
Episodic heavy drinking, past-							
month	28%	25%	22%	25%	24%	30%	27%
Marijuana use, past month	22%	21%	17%	19%	21%	16%	9%
Ever used cocaine	9%	6%	5%	6%	4%	3%	2%
Ever used inhalants	12%	11%	10%	13%	17%	18%	N/A
Alcohol use before age 13	28%	32%	32%	34%	36%	31%	34%

Source: 2003 Youth Risk Behavior Survey (YRBS)

Although past-month alcohol use has declined over a ten-year period, the percentage of youth reporting 30-day alcohol use has remained constant since 2001. Binge drinking rates reflect that one in four Mississippi youth (25 percent) report that they have consumed more than five alcoholic beverages in the past 30 days. Approximately one-third of Mississippi youth have consumed alcohol before age 13. This statistic supports the fact that motor vehicle crashes are the leading causes of death among Mississippians 10 to 24 years old, at 36 percent, compared to a national rate of 32 percent. The prevalence of underage drinking is higher among males than females and is higher among white males than black and Hispanic males.

102 Developmental Disabilities

In general, the term "developmental disability" means a severe, chronic disability of an individual that:

1. Is attributable to a mental or physical impairment or a combination of mental and physical impairments;

- 2. Is manifested before the person attains age 22;
- 3. Is likely to continue indefinitely;
- 4. Results in substantial functional limitations in three or more of the following areas of major life activity: self care, receptive and expressive language, learning, mobility, self-direction, capacity for independent living, and economic self-sufficiency; and
- 5. Reflects the individual's need for a combination and sequence of special, interdisciplinary, or generic services, individualized supports, or other forms of assistance that are of lifelong or extended duration and are individually planned and coordinated.

<u>Infants And Young Children</u>: An individual from birth to age nine, inclusive, who has a substantial developmental delay of specific congenital or acquired condition, may be considered to have a developmental disability without meeting three or more of the criteria described in (1) through (5) above, if the individual, without services and support, has a high probability of meeting those criteria later in life.

The nationally-accepted prevalence rate estimate used by the Federal Administration on Developmental Disabilities for estimating the state rate is 1.8 percent of the general population. By applying the 1.8 percent prevalence rate to Mississippi's 2010 population projections, the results equal 53,560 individuals who may have a developmental disability. The mental retardation/developmental disability bed need determinations can be found in Chapter 8 of this *Plan*.

103 Adult Psychiatric Services

■ 103.01 State Operated Adult Psychiatric Services

Mississippi's four state-operated hospitals and six crisis centers provide the majority of inpatient psychiatric care and services throughout the state. In FY 2007 the Mississippi State Hospital at Whitfield reported a total of 1,312 active psychiatric licensed beds; East Mississippi State Hospital at Meridian reported 332 active psychiatric licensed beds, North Mississippi State Hospital in Tupelo reported 82 licensed beds, and South Mississippi State Hospital in Purvis reported 66 licensed beds. The four facilities reported that 3,585 adults received psychiatric services at the hospitals in FY 2007 — 2,507 at Mississippi State Hospital at Whitfield, 409 at East Mississippi State Hospital, 344 at North Mississippi State Hospital, and 325 at South Mississippi State Hospital. Additionally, a total of 563 adults were served through the six crisis centers in FY 2007.

103-02 Private Distinct-Part Geriatric Psychiatric Services

During 2007, 44 Mississippi hospitals operated certified distinct-part geriatric psychiatric units (Geropsych DPU) with a total of 545 beds. Geropsych units receive Medicare certification as a distinct-part psychiatric unit but are licensed as short-term acute hospital beds. These Geropsych units served a total of 106,379 inpatient days of psychiatric services to 8,702 patients aged 55 and older.

The industry standard formula for determining Geropsych DPU beds need is 0.5 beds need per 1,000 population aged 55 and over. The Office of Policy Research and Planning, Mississippi Institute of Higher Learning, projects that Mississippi will have 781,088 persons aged 55 and

older by 2010. This population will need a total of 391 Geropsych DPU beds. The optimum unit size of a Geropsych unit is 12 to 24 beds. Table 9-2 shows the bed capacity per facility, inpatient days, occupancy rates, the number of discharges per facility, the average length of stay, and the discharge days for the state's 44 distinct-part geriatric psychiatric units. County population projections can be found in Chapter 1 of this *Plan*.

103.03 Private Adult Psychiatric Services

Mississippi has 13 hospital-based and two freestanding adult psychiatric facilities, with a capacity of 535 licensed beds for adult psychiatric patients (plus 20 held in abeyance by the MSDH) distributed throughout the state. The criteria and standards section of this chapter provides a full description of the services that private facilities must provide. Map 9-1 shows the location of inpatient facilities in Mississippi serving adult acute psychiatric patients; Table 9-2 shows utilization statistics.

Even though many of the private facilities have low occupancy rates, the state institutions provide the majority of inpatient care for the medically indigent. Medically indigent patients have difficulty gaining access to private psychiatric facilities in their respective communities. To help address the problem, the Legislature provided funding for construction of seven state crisis intervention centers to be operated as satellites to existing facilities operated by the Department of Mental Health. Centers are operational in Corinth, Newton, Grenada, Laurel, Cleveland, and Batesville. The seventh center, in Brookhaven, is under construction.

All of the centers include 16 beds and one isolation bed. The role of these centers in the regional system is to provide stabilization and treatment services to persons who have been committed to a psychiatric hospital and for whom a bed is not available. It is believed that many of these individuals can be treated in the center and returned to the community without an inpatient admission to the state psychiatric hospital. The centers are located near medical facilities that will accommodate medical emergencies.

Map 9 - 1 Operational and Proposed Inpatient Facilities Serving Adult Acute Psychiatric Patients*

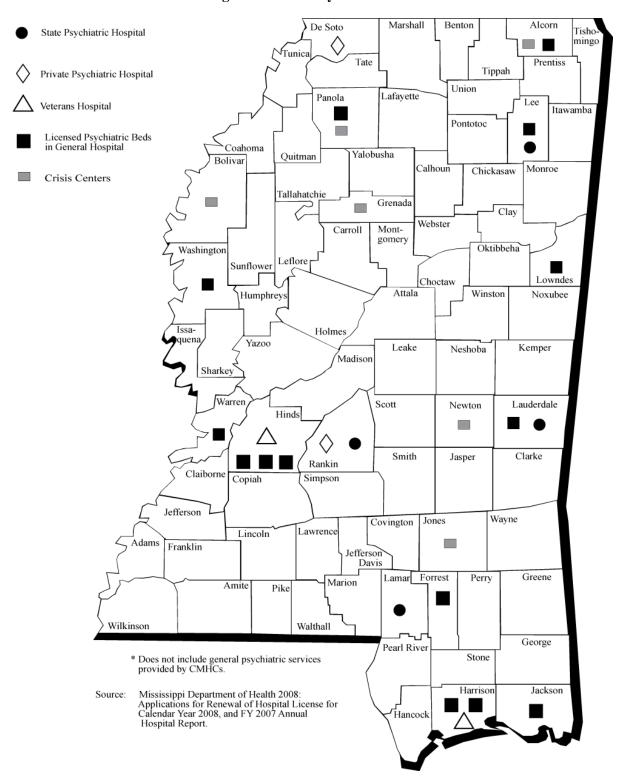


Table 9 - 2 Acute Adult Psychiatric Bed Utilization FY 2007

Facility	County	Licensed/CON ^a / Abeyance ^b Beds		Inpatient Days	Occupancy Rate(%)	Discharges	ALOS
Alliance Health Center	Lauderdale	36		13,212	100.55	1,092	11.92
Baptist Memo. Hospital-Golden Triangle	Lowndes	22		3,852	47.97	443	8.14
Brentwood Behavioral Health Care	Rankin	48	15 ^b	7,526	42.96	800	9.29
Central Miss Medical Center	Hinds	29		6,716	63.45	1,282	5.23
Delta Regional Medical Center- West	Washington	9		N/A			
Forrest General Hospital	Forrest	40		10,755	78.66	1,744	6.38
Gulf Coast Medical Center	Harrison	34		6,332	51.02	855	7.27
Magnolia Regional Health Center	Alcorn	19		4,911	70.81	547	9.05
Memorial Hospital at Gulfport	Harrison	59		4,701	21.83	634	7.53
North Miss Medical Center	Lee	33		15,184	126.06	1,366	10.98
Parkwood Behavioral Health System	DeSoto	22		9,201	114.58	831	8.53
River Region Health System	Warren	40		6,019	41.23	739	8.06
Singing River Hospital	Jackson	30		3,839	35.06	566	7.10
St. Dominic Hospital	Hinds	83		12,243	40.41	1,913	5.79
Tri-Lakes Medical Center	Panola	10	5 ^b	3,160	86.58	339	9.25
University Hospital & Clinics	Hinds	21		9,085	118.53	1,017	8.93
Total Adult Psychiatric Beds		535	20 ^b	116,736	59.78	14,168	7.99

^a CON approved
^b Beds held in abeyance by the MSDH
Sources: Applications for Renewal of Hospital License for Calendar Year 2008 and FY 2007 Annual Hospital Report; and Division of Health Planning and Resource Development Computations

104 Child/Adolescent Psychiatric Services

Three non-state operated, freestanding facilities and four hospital-based facilities, with a total of 211 licensed beds, provide acute psychiatric inpatient services for children and adolescents. An additional 46 acute adolescent psychiatric beds are CON approved, and one hospital was licensed for 11 acute adolescent psychiatric beds but provided no services during FY 2007. Map 9-2 shows the location of inpatient facilities that serve adolescent acute psychiatric patients; Table 9-4 gives utilization statistics. The criteria and standards section of this chapter provides a further description of the programs that inpatient facilities offering child/adolescent psychiatric services must provide. The Mississippi State Legislature has placed a moratorium on the approval of new Medicaid-certified child/adolescent beds within the state.

The Department of Mental Health operates a separately-licensed 60-bed facility (Oak Circle Center) at Mississippi State Hospital to provide short-term inpatient psychiatric treatment for children and adolescents between the ages of four and 17. East Mississippi State Hospital operates a 50-bed psychiatric and chemical dependency treatment unit for adolescent males.

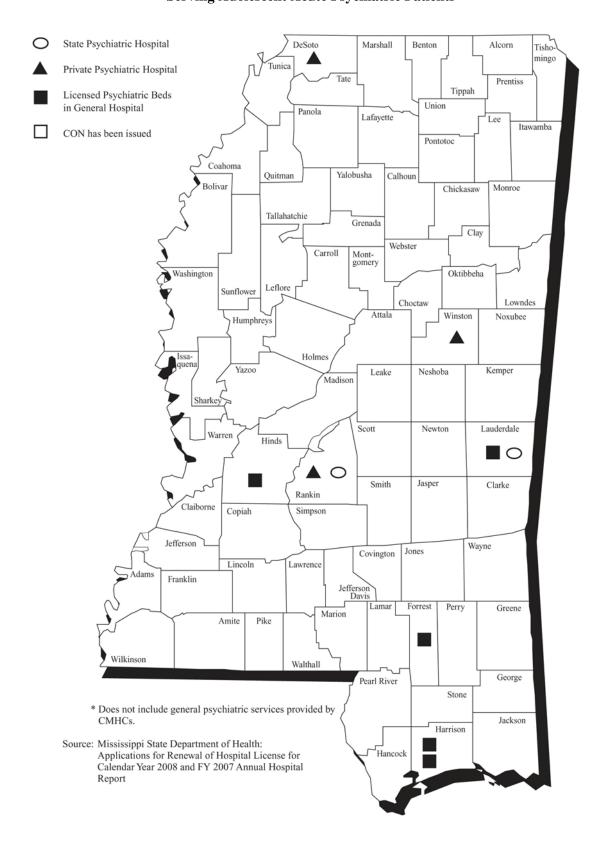
.

Table 9 – 3 Acute Adolescent Psychiatric Bed Utilization FY 2007

Facility	County	Licensed/CON ^a / Abeyance ^b Beds		Inpatient Days	Occupancy Rate(%)	Discharges	ALOS
Alliance Health Center	Lauderdale	22		13,806	171.93	626	22.13
Brentwood Behavioral Health Care	Rankin	59	11 ^a	17,502	81.27	1,328	13.25
Diamond Grove Center	Winston	20		7,196	98.58	386	18.36
Forrest General Hospital	Forrest	16		6,319	108.20	833	7.85
Gulf Coast Medical Center	Harrison	11		N/A			
Memorial Hospital at Gulfport	Harrison	30		6,595	60.23	658	9.81
Parkwood Behavioral Health System	DeSoto	52		12,624	66.51	1,124	11.29
University Hospital & Clinics	Hinds	12		1,705	38.93	210	8.12
Total Adolescent Psychiatric Beds		222	11 ^a	65,747	81.14	5,165	12.76

^aCON approved
^b Beds held in abeyance by the MSDH
Sources: Applications for Renewal of Hospital License for Calendar Year 2008 and FY 2007 Annual Hospital Report; and Division of Health Planning and Resource Development Computations

Map 9 - 2 Operational and Proposed Inpatient Facilities Serving Adolescent Acute Psychiatric Patients*



105 Psychiatric Residential Treatment Facilities

Psychiatric Residential Treatment Facilities (PRTF) serve emotionally disturbed children and adolescents who are not in an acute phase of illness that requires the services of a psychiatric hospital, but who need restorative residential treatment services. "Emotionally disturbed" in this context means a condition exhibiting certain characteristics over a long period of time and to a marked degree. The criteria and standards section of this chapter describes these facilities more fully. Six facilities are in operation with a total of 282 PRTF beds. Map 9-3 presents the location of the private psychiatric residential treatment facilities throughout the state. Children and adolescents who need psychiatric residential treatment beyond the scope of these residential treatment centers are served in acute psychiatric facilities or sent out of the state to other residential treatment facilities.

Table 9 - 4
Psychiatric Residential Treatment Facility (PRTF)
Utilization
FY 2007

		Licensed/CON ^a		Inpatient	Occupancy	Average Daily
Facility	County	Approv	ed Beds	Days	Rate(%)	Census
Parkwood BHS	DeSoto	40		13,703	93.86	37.54
Cares Center	Hinds	44	16 ^a	14,598	90.90	39.99
The Crossing	Lauderdale	60		21,878	99.90	59.94
Millcreek of Pontotoc	Pontotoc	51		18,584	99.83	50.92
Millcreek PRTF	Simpson	57		20,697	99.48	56.79
Diamond Grove Center	Winston	30		8,901	81.29	24.39
Total PRTF Beds		282	16 ^a	98,361	95.56	44.93

^a CON approved

Source: Mississippi State Department of Health, 2006 Report on Institutions for the Aged or Infirm, and Division of Health Planning and Resource Development

The DMH operates a specialized 48-bed treatment facility in Brookhaven for youth with mental retardation in the criminal justice system. A similar facility, licensed as a psychiatric residential treatment facility, is located in Harrison County for youth who have come before Youth Court and have also been diagnosed with a mental disorder. Adolescents appropriate for admission are 13 years, but less than 21 years of age, who present with an Axis I diagnosis of a severe emotional disturbance and need psychiatric residential care

DeSoto Marshall Benton Alcorn Tishomingo √Tunica Licensed Psychiatric Residential Prentiss Treatment Facility Tippah Union CON has been issued Panola Lafayette Itawamba Pontotoc Coahoma Yalobusha Quitman Bolivar Calhoun Monroe Chickasaw Tallahatchie Grenada Clay Webster Carroll Montgomery Washington Oktibbeha Leflore Sunflower Lowndes Choctaw Attala Winston Noxubee Humphreys Issa-Holmes quena Yazoo Leake Kemper Neshoba Madison Sharkey Lauderdale Scott Newton Hinds Smith Jasper Clarke Rankin Claiborne Copiah Simpson Jefferson Wayne Covington Jones Lawrence Lincoln Adams Franklin Jefferson Davis Lamar Forrest Perry Greene Marion Amite Pike Wilkinson Walthall George Pearl River Stone 2006 Report on Institutions for the Aged or Infirm, December 2007 Source: Harrison Jackson Hancock

Map 9 - 3 Private Psychiatric Residential Treatment Facilities

106 Alcohol and Drug Abuse Services

The location of facilities with alcohol and drug abuse programs is shown on Maps 9-4 and 9-5. Eleven general hospitals and one freestanding facility in Mississippi offer private alcohol and drug abuse treatment programs. Tables 9-5 and 9-6 show the utilization of these facilities for adult and adolescent chemical dependency services, respectively. The state hospitals at Whitfield and Meridian and the Veterans Administration Hospitals in Jackson and Gulfport provide inpatient alcohol and drug abuse services. Also, there are four facilities with programs designed for targeted populations: 1) the State Penitentiary at Parchman; 2) the Center for Independent Learning in Jackson; 3) the Mississippi Band of Choctaw Indians reservation treatment program; and 4) the Alcohol Services Center in Jackson. Additionally, each of the 15 regional community mental health-mental retardation centers provide a variety of alcohol and drug services, including residential and transitional treatment programs. A total of 36 such residential programs for adults and adolescents are scattered throughout the state. The Mississippi State Legislature has placed a moratorium on the approval of new Medicaid-certified child/adolescent chemical dependency beds within the state. The Mississippi State Legislature has placed a moratorium on the approval of new Medicaid-certified child/adolescent chemical dependency beds within the state.

Table 9 - 5
Adult Chemical Dependency Unit
Bed Utilization
FY 2007

		Licensed/CON	Inpatient	Occupancy		
Facility	County	Approved Beds	Days	Rate(%)	Discharges	ALOS
Alliance Health Center	Lauderdale	8	1,505	51.54	165	9.62
Baptist Memorial Hospital - Golden Triangle	Lowndes	21	1,172	15.29	254	5.43
Delta Regional Medical Center	Washington	7	3,492	136.67	706	4.96
Forrest General Hospital	Forrest	32	5,737	49.12	1,116	5.32
Miss Baptist Medical Center	Hinds	100	993	2.72	236	4.37
North Miss Medical Center	Lee	33	1,982	16.45	466	4.31
Parkwood Behavioral Health System	DeSoto	14	2,452	47.98	333	6.07
River Region Health System	Warren	28	7,563	74.00	642	8.89
South Central Regional Medical Center	Jones	10	1,780	48.77	305	5.87
St. Dominic Hospital	Hinds	35	2,980	23.33	580	5.06
Tri-Lakes Medical Center	Panola	23	4,167	49.64	618	2.77
Total Adult CDU Beds		311	33,823	29.80	5,421	5.46

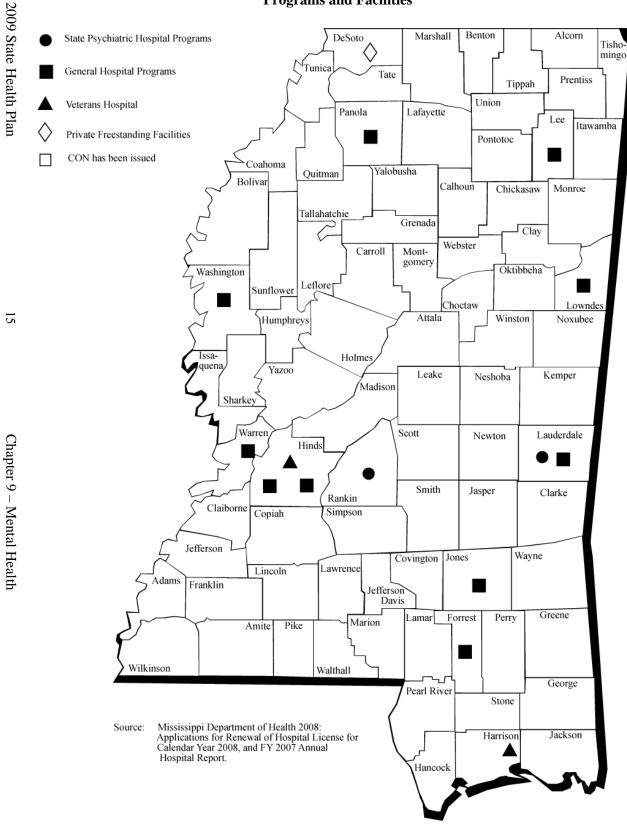
Sources: Applications for Renewal of Hospital License for Calendar Year 2008 and FY 2007 Annual Hospital Report; Division of Health Planning and Resource Development.

Table 9 - 6
Adolescent Chemical Dependency Unit
Bed Utilization
FY 2007

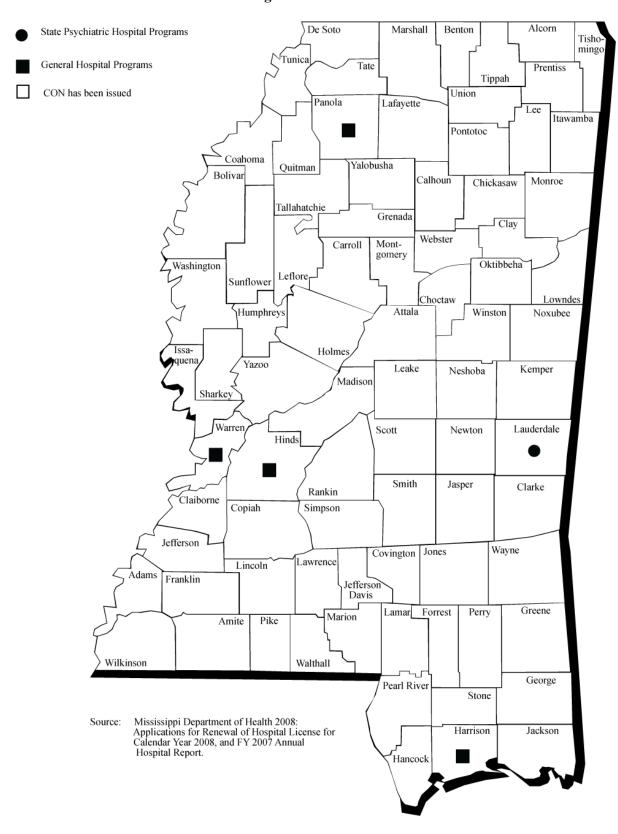
Facility	County	Licensed/CON Approved Beds	-	Occupancy Rate(%)	Discharges	ALOS
Memorial Hospital at Gulfport	Harrison	20	1,219	16.70	126	11.09
Miss Baptist Medical Center	Hinds	10	0	0.00	0	0
River Region Health System	Warren	12	1,865	42.58	145	12.86
Tri-Lakes Medical Center	Panola	10	1,677	45.95	203	8.26
Total Adolescent CDU Beds		52	4,761	25.08	474	10.42

Sources: Applications for Renewal of Hospital License for Calendar Year 2008 and FY 2007 Annual Hospital Report; Division of Health Planning and Resource Development.

Map 9 - 4 **Operational and Proposed Adult Chemical Dependency Programs and Facilities**



Map 9 - 5 Operational and Proposed Adolescent Chemical Dependency Programs and Facilities



CERTIFICATE OF NEED CRITERIA AND STANDARDS FOR ACUTE PSYCHIATRIC, CHEMICAL DEPENDENCY, AND PSYCHIATRIC RESIDENTIAL TREATMENT FACILITY BEDS/SERVICES

107 Certificate of Need Criteria and Standards for Acute Psychiatric, Chemical Dependency, and Psychiatric Residential Treatment Facility Beds/Services

Note: Should the Mississippi State Department of Health receive a Certificate of Need application regarding the acquisition and/or otherwise control of major medical equipment or the provision of a service for which specific CON criteria and standards have not been adopted, the application shall be deferred until the Department of Health has developed and adopted CON criteria and standards. If the Department has not developed CON criteria and standards within 180 days of receiving a CON application, the application will be reviewed using the general CON review criteria and standards presented in the *Mississippi Certificate of Need Review Manual* and all adopted rules, procedures, and plans of the Mississippi State Department of Health.

107.01 Policy Statement Regarding Certificate of Need Applications for Acute Psychiatric, Chemical Dependency, and Psychiatric Residential Treatment Facility Beds/Services

- 1. An applicant must provide a "reasonable amount" of indigent/charity care as described in Chapter I of this *Plan*.
- 2. <u>Mental Health Planning Areas</u>: The Department of Health shall use the state as a whole to determine the need for acute psychiatric beds/services, chemical dependency beds/ services, and psychiatric residential treatment beds/services. Tables 9-7, 9-8, and 9-9 give the statistical need for each category of beds.
- 3. <u>Public Sector Beds</u>: Due to the public sector status of the acute psychiatric, chemical dependency, and psychiatric residential treatment facility beds operated directly by the Mississippi Department of Mental Health (MDMH), the number of licensed beds operated by the MDMH shall not be counted in the bed inventory used to determine statistical need for additional acute psychiatric, chemical dependency, and psychiatric residential treatment facility beds.
- 4. <u>Comments from Department of Mental Health</u>: The Mississippi State Department of Health shall solicit and take into consideration comments received from the Mississippi Department of Mental Health regarding any CON application for the establishment or expansion of inpatient acute psychiatric, chemical dependency, and/or psychiatric residential treatment facility beds.
- 5. <u>Separation of Adults and Children/Adolescents</u>: Child and adolescent patients under 18 years of age must receive treatment in units which are programmatically and physically distinct from adult (18+ years of age) patient units. A single facility may house adults as well as adolescents and children if both physical design and staffing ratios provide for separation.
- 6. <u>Separation of Males and Females</u>: Facilities must separate males and females age 13 and over for living purposes (e.g., separate rooms and rooms located at separate ends of the halls, etc.).
- 7. <u>Dually Diagnosed Patients</u>: It is frequently impossible for a provider to totally predict or control short-term deviation in the number of patients with mixed psychiatric/

addictive etiology to their illnesses. Therefore, the Department will allow deviations of up to 25 percent of the total licensed beds as "swing-beds" to accommodate patients having diagnoses of both psychiatric and substance abuse disorders. However, the provider must demonstrate to the Division of Licensure and Certification that the "swing-bed" program meets all applicable licensure and certification regulations for each service offered, i.e., acute psychiatric, chemical dependency, and psychiatric residential treatment facility services, before providing such "swing-bed" services.

- 8. <u>Comprehensive Program of Treatment</u>: Any new mental health beds approved must provide a comprehensive program of treatment that includes, but is not limited to, inpatient, outpatient, and follow-up services, and in the case of children and adolescents, includes an educational component. The facility may provide outpatient and appropriate follow-up services directly or through contractual arrangements with existing providers of these services.
- 9. <u>Medicaid Participation</u>: An applicant proposing to offer acute psychiatric, chemical dependency, and/or psychiatric residential treatment facility services or to establish, expand, and/or convert beds under any of the provisions set forth in this section or in the service specific criteria and standards shall affirm in the application that:
 - a. the applicant shall seek Medicaid certification for the facility/program at such time as the facility/program becomes eligible for such certification; and
 - b. the applicant shall serve a reasonable number of Medicaid patients when the facility/program becomes eligible for reimbursement under the Medicaid Program. The application shall affirm that the facility will provide the MSDH with information regarding services to Medicaid patients.
- 10. <u>Licensing and Certification</u>: All acute psychiatric, chemical dependency treatment, dual diagnosis beds/services, and psychiatric residential treatment facility beds/services must meet all applicable licensing and certification regulations of the Division of Health Facilities Licensure and Certification. If licensure and certification regulations do not exist at the time the application is approved, the program shall comply with such regulations following their effective date.
- 11. Psychiatric Residential Treatment Facility: A psychiatric residential treatment facility (PRTF) is a non-hospital establishment with permanent licensed facilities that provides a twenty-four (24) hour program of care by qualified therapists including, but not limited to, duly licensed mental health professionals, psychiatrists, psychologists, psychotherapists, and licensed certified social workers, for emotionally disturbed children and adolescents referred to such facility by a court, local school district, or the Department of Human Services, who are not in an acute phase of illness requiring the services of a psychiatric hospital and who are in need of such restorative treatment services. For purposes of this paragraph, the term "emotionally disturbed" means a condition exhibiting one or more of the following characteristics over a long period of time and to a marked degree, which adversely affects educational performance:
 - a. an inability to learn which cannot be explained by intellectual, sensory, or health factors;
 - b. an inability to build or maintain satisfactory relationships with peers and teachers;

- c. inappropriate types of behavior or feelings under normal circumstances;
- d. a general pervasive mood of unhappiness or depression; or
- e. a tendency to develop physical symptoms or fears associated with personal or school problems.

An establishment furnishing primarily domiciliary care is not within this definition.

- 12. <u>Certified Educational Programs</u>: Educational programs certified by the Department of Education shall be available for all school age patients. Also, sufficient areas suitable to meet the recreational needs of the patients are required.
- 13. <u>Preference in CON Decisions</u>: Applications proposing the conversion of existing acute care hospital beds to acute psychiatric and chemical dependency beds shall receive preference in CON decisions provided the application meets all other criteria and standards under which it is reviewed.
- 14. <u>Dedicated Beds for Children's Services</u>: It has been determined that there is a need for specialized beds dedicated for the treatment of children less than 14 years of age. Therefore, of the beds determined to be needed for child/adolescent acute psychiatric services and psychiatric residential treatment facility services, 25 beds under each category, for a total of 50 beds statewide, shall be reserved exclusively for programs dedicated to children under the age of 14.
- 15. Effective April 12, 2002, no health care facility shall be authorized to add any beds or convert any beds to another category of beds without a Certificate of Need under the authority of Section 41-7-191(1)(c).
- 16. Effective March 4, 2003, if a health care facility has voluntarily delicensed some of its existing bed complement, it may later relicense some or all of its delicensed beds without the necessity of having to acquire a Certificate of Need. The Department of Health shall maintain a record of the delicensing health care facility and its voluntarily delicensed beds and continue counting those beds as part of the state's total bed count for health care planning purposes.

107.02 General Certificate of Need Criteria and Standards for Acute Psychiatric, Chemical Dependency, and/or Psychiatric Residential Treatment Facility Beds/Services

The Mississippi State Department of Health will review applications for a Certificate of Need for the establishment, offering, or expansion of acute psychiatric, chemical dependency treatment, and/or psychiatric residential treatment beds/services under the applicable statutory requirements of Sections 41-7-173, 41-7-191, and 41-7-193, Mississippi Code of 1972, as amended. The MSDH will also review applications for Certificate of Need according to the policies in this *Plan*; the general criteria listed in the *Mississippi Certificate of Need Review Manual*; all adopted rules, procedures, and plans of the Mississippi State Department of Health; and the general and service specific criteria and standards listed below.

The offering of acute psychiatric, chemical dependency treatment, and/or psychiatric residential treatment facility services is reviewable if the proposed provider has not offered those services on a regular basis within the period of twelve (12) months prior to the time such services would be offered. The construction, development, or other establishment of a new health care facility to provide acute psychiatric, chemical dependency treatment, and/or psychiatric residential treatment services requires CON review regardless of capital expenditure.

1. Need Criterion:

- a. New/Existing Acute Psychiatric, Chemical Dependency, and/or Psychiatric Residential Treatment Facility Beds/Services: The applicant shall document a need for acute psychiatric, chemical dependency, and/or psychiatric residential treatment facility beds using the appropriate bed need methodology as presented in this section under the service specific criteria and standards.
- b. Projects which do not involve the addition of acute psychiatric, chemical dependency, and/or psychiatric residential treatment facility beds: The applicant shall document the need for the proposed project. Documentation may consist of, but is not limited to, citing of licensure or regulatory code deficiencies, institutional long-term plans duly adopted by the governing board, recommendations made by consultant firms, and deficiencies cited by accreditation agencies (JCAHO, CAP, etc.).
- c. **Projects which involve the addition of beds**: The applicant shall document the need for the proposed project. Exception: Notwithstanding the service specific statistical bed need requirements as stated in "a" above, the Department may approve additional beds for facilities which have maintained an occupancy rate of at least 80 percent for the most recent 12-month licensure reporting period or at least 70 percent for the most recent two (2) years.
- d. **Child Psychiatry Fellowship Program**: Notwithstanding the service specific statistical bed need requirements as stated in "a" above, the Department may approve a 15-bed acute child psychiatric unit at the University of Mississippi Medical Center for children aged 4-12 to provide a training site for psychiatric residents.
- 2. The application shall affirm that the applicant will record and maintain, at a minimum, the following information regarding charity care and care to the medically indigent and make such information available to the Mississippi State Department of Health within 15 business days of request:
 - a. source of patient referral;
 - b. utilization data, e.g., number of indigent admissions, number of charity admissions, and inpatient days of care;
 - c. demographic/patient origin data;
 - d. cost/charges data; and

- e. any other data pertaining directly or indirectly to the utilization of services by medically indigent or charity patients which the Department may request.
- 3. A CON applicant desiring to provide or to expand chemical dependency, psychiatric, and/or psychiatric residential treatment facility services shall provide copies of signed memoranda of understanding with Community Mental Health Centers and other appropriate facilities within their patient service area regarding the referral and admission of charity and medically indigent patients.
- 4. Applicants should also provide letters of comment from the Community Mental Health Centers, appropriate physicians, community and political leaders, and other interested groups that may be affected by the provision of such care.
- 5. The application shall document that within the scope of its available services, neither the facility nor its participating staff shall have policies or procedures which would exclude patients because of race, color, age, sex, ethnicity, or ability to pay.

The application shall document that the applicant will provide a reasonable amount of charity/indigent care as provided for in Chapter I of this *Plan*.

107.03 Service Specific Certificate of Need Criteria and Standards for Acute Psychiatric, Chemical Dependency, and/or Psychiatric Residential Treatment Facility Beds/Services

107.03.01 Acute Psychiatric Beds for Adults

- The Mississippi State Department of Health shall base statistical need for adult acute psychiatric beds on a ratio of 0.21 beds per 1,000 population aged 18 and older for 2010 in the state as a whole as projected by the Division of Health Planning and Resource Development. Table 9-7 presents the statistical need for adult psychiatric beds.
- 2. The applicant shall provide information regarding the proposed size of the facility/unit. Acute psychiatric beds for adults may be located in either freestanding or hospital-based facilities. Freestanding facilities should not be larger than 60 beds. Hospital units should not be larger than 30 beds. Patients treated in adult facilities and units should be 18 years of age or older.
- 3. The applicant shall provide documentation regarding the staffing of the facility. Staff providing treatment should be specially trained for the provision of psychiatric and psychological services. The staff should include both psychiatrists and psychologists and should provide a multi-discipline psychosocial medical approach to treatment.

107.03.02 Acute Psychiatric Beds for Children and Adolescents

 The Mississippi State Department of Health shall base statistical need for child/adolescent acute psychiatric beds on a ratio of 0.55 beds per 1,000 population aged 7 to 17 for 2010 in the state as a whole as projected by the Division of Health

- Planning and Resource Development. Table 9-7 presents the statistical need for child/adolescent psychiatric beds. Of the specified beds needed, 25 beds are hereby set aside exclusively for the treatment of children less than 14 years of age.
- 2. The applicant shall provide information regarding the proposed size of the facility/unit. Acute psychiatric beds for children and adolescents may be located in freestanding or hospital-based units and facilities. A facility should not be larger than 60 beds. All units, whether hospital-based or freestanding, should provide a homelike environment. Ideally, a facility should provide cottage-style living units housing eight to ten patients. Because of the special needs of children and adolescents, facilities or units which are not physically attached to a general hospital are preferred. For the purposes of this *Plan*, an adolescent is defined as a minor who is at least 14 years old but less than 18 years old, and a child is defined as a minor who is at least 7 years old but less than 14 years old.
- 3. The applicant shall provide documentation regarding the staffing of the facility. Staff should be specially trained to meet the needs of adolescents and children. Staff should include both psychiatrists and psychologists and should provide a multi-discipline psychosocial medical approach to treatment. The treatment program must involve parents and/or significant others. Aftercare services must also be provided.
- 4. The applicant shall describe the structural design of the facility in providing for the separation of children and adolescents. In facilities where both children and adolescents are housed, the facility should attempt to provide separate areas for each age grouping.

107.03.03 Chemical Dependency Beds for Adults

- 1. The Mississippi State Department of Health shall base statistical need for adult chemical dependency beds on a ratio of **0.14 beds per 1,000 population aged 18** and older for **2010** in the state as a whole as projected by the Division of Health Planning and Resource Development. Table 9-8 presents the statistical need for adult chemical dependency beds.
- 2. The applicant shall provide information regarding the proposed size of the facility/unit. Chemical dependency treatment programs may be located in either freestanding or hospital-based facilities. Facilities should not be larger than 75 beds, and individual units should not be larger than 30 beds. The bed count also includes detoxification beds. Staff should have specialized training in the area of alcohol and substance abuse treatment, and a multi-discipline psychosocial medical treatment approach which involves the family and significant others should be employed.
- 3. The applicant shall describe the aftercare or follow-up services proposed for individuals leaving the chemical dependency program. Chemical dependency treatment programs should include extensive aftercare and follow-up services.
- 4. The applicant shall specify the type of clients to be treated at the proposed facility. Freestanding chemical dependency facilities and hospital-based units should provide services to substance abusers as well as alcohol abusers.

107.03.04 Chemical Dependency Beds for Children and Adolescents

- The Mississippi State Department of Health shall base statistical need for child/adolescent chemical dependency beds on a ratio of 0.44 beds per 1,000 population aged 12 to 17 for 2010 in the state as a whole as projected by the Division of Health Planning and Resource Development. Table 9-8 presents the statistical need for child/adolescent chemical dependency beds.
- 2. The applicant shall provide information regarding the proposed size of the facility/unit. Chemical dependency beds may be located in either freestanding or hospital-based facilities. Because of the unique needs of the child and adolescent population, facilities shall not be larger than 60 beds. Units shall not be larger than 20 beds. The bed count of a facility or unit will include detoxification beds.
 - Facilities or units, whether hospital-based or freestanding, should provide a home-like environment. Ideally, facilities should provide cottage-style living units housing eight to ten patients. Because of the special needs of children and adolescents, facilities or units which are not physically attached to a general hospital are preferred.
- 3. The applicant shall provide documentation regarding the staffing of the facility. Staff should be specially trained to meet the needs of adolescents and children. Staff should include both psychiatrists and psychologists and should provide a multi-discipline psychosocial medical approach to treatment. The treatment program must involve parents and significant others. Aftercare services must also be provided.
- 4. The applicant shall describe the structural design of the facility in providing for the separation of the children and adolescents. Child and adolescent patients shall be separated from adult patients for treatment and living purposes.
- 5. The applicant shall describe the aftercare or follow-up services proposed for individuals leaving the chemical dependency program. Extensive aftercare and follow-up services involving the family and significant others should be provided to clients after discharge from the inpatient program. Chemical dependency facilities and units should provide services to substance abusers as well as alcohol abusers.

107.03.05 Psychiatric Residential Treatment Facility Beds/Services

- 1. The Mississippi State Department of Health shall base statistical need for psychiatric residential treatment beds on a ratio of **0.4 beds per 1,000 population aged 5 to 21 for 2010** in the state as a whole as projected by the Division of Health Planning and Resource Development. Table 9-9 presents the statistical need for psychiatric residential treatment facility beds.
- 2. The application shall state the age group that the applicant will serve in the psychiatric residential treatment facility and the number of beds dedicated to each age group (5 to 13, 14 to 17, and 18 to 21).
- 3. The applicant shall describe the structural design of the facility for the provision of services to children less than 14 years of age. Of the beds needed for psychiatric

residential treatment facility services, 25 beds are hereby set aside exclusively for the treatment of children less than 14 years of age. An applicant proposing to provide psychiatric residential treatment facility services to children less than 14 years of age shall make provision for the treatment of these patients in units which are programmatically and physically distinct from the units occupied by patients older than 13 years of age. A facility may house both categories of patients if both the physical design and staffing ratios provide for separation.

- 4. This criterion does not preclude more than 25 psychiatric residential treatment facility beds being authorized for the treatment of patients less than 14 years of age. However, the Department shall not approve more psychiatric residential treatment facility beds statewide than specifically authorized by legislation (Miss. Code Ann. § 41-7-191 et. seq). (Note: the 298 licensed and CON approved beds indicated in Table 9-4 were the result of both CON approval and legislative actions).
- 5. The applicant shall provide information regarding the proposed size of the facility/unit. A psychiatric residential treatment facility should provide services in a homelike environment. Ideally, a facility should provide cottage-style living units not exceeding 15 beds. A psychiatric residential treatment facility should not be larger than 60 beds.
- 6. The applicant shall provide documentation regarding the staffing of the facility. Staff should be specially trained to meet the treatment needs of the age category of patients being served. Staff should include both psychiatrists and psychologists and should provide a multi-discipline psychosocial medical approach to treatment. The treatment program must involve parents and/or significant others. Aftercare/follow-up services must also be provided.

Table 9 - 7 Statewide Acute Psychiatric Bed Need 2009

Bed Category and Ratio	2010 Projected Population	Projected Bed Need	Licensed/CON Approved/Abeyance Beds	Difference
Adult Psychiatric: 0.21 beds per 1,000 population aged 18+	2,238,274	470	555	-85
Child/Adolescent Psychiatric: 0.55 beds per 1,000 population aged 7 to 17	452,740	249	233	16

Sources: Applications for Renewal of Hospital License for Calendar Year 2008 and FY 2007 Annual Hospital Report; and Division of Health Planning and Resource Development calculations

Table 9 - 8 Statewide Chemical Dependency Bed Need 2009

Bed Category and Ratio	2010 Projected Population	Projected Bed Need	Licensed/CON Approved Beds	Difference
Adult Chemical Dependency: 0.14 beds per 1,000 population aged 18+	2,238,274	313	311	2
Child/Adolescent Chemical Dependency: <u>0.44 beds per</u> <u>1,000 population aged 12 to 17</u>	251,695	111	52	59

Sources: Applications for Renewal of Hospital License for Calendar Year 2008 and FY 2007 Annual Hospital Report; Division of Health Planning and Resource Development calculations, April 2008

Table 9 - 9 Statewide Psychiatric Residential Treatment Facility Bed Need 2009

	Bed Ratio per	2010 Projected	Projected	Licensed/CON	
Age Cohort	1,000 Population	Population	Bed Need	Approved Beds	Difference
5 to 21	0.4	704,365	282	298	-16

Sources: Applications for Renewal of Hospital License for Calendar Year 2008 and FY 2007 Annual Hospital Report; and Division of Health Planning and Resource Development calculations, April 2008

CHAPTER 10 PERINATAL CARE



Chapter 10 Perinatal Care

100 Background

Mississippi has historically had one of the highest infant mortality rates in the nation. For 2006, the rate in Mississippi decreased to 10.5 from 11.4 in 2005. The number of infant deaths increased by 2, from 481 in 2005 to 483 in 2006; and the number of live births to Mississippi residents increased by 3,719, from 42,327 in 2005 to 46,046 in 2006. The non-white infant mortality rate of 14.4 represents a decrease from the 2005 rate of 17.0. The white infant mortality rate increased from 6.6 in 2005 to 6.9 in 2006, an increase of 4.6 percent. Map 10-1 shows the five-year average infant mortality rate by county for 2002-2006. Table 10-1 presents Mississippi's infant mortality rates from 1996 to 2006, along with the rates for Region IV and for the United States. Chapter 3 provides additional information on infant mortality by cause, by county, and by race.

Table 10 - 1 Infant Mortality Rates Mississippi, Region IV and USA – All Races 1996 – 2006

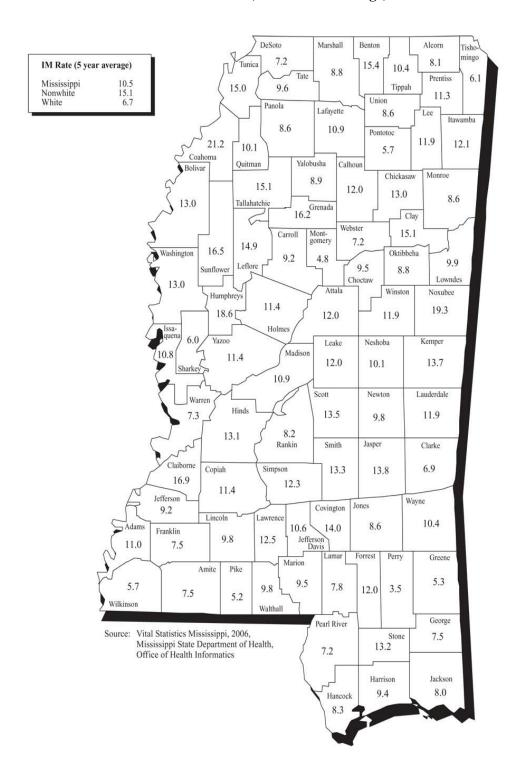
Year	Mississippi	Region IV	USA
2006	10.5	N/A	N/A
2005	11.4	8.1	N/A
2004	9.7	8.1	6.8
2003	10.7	8.2	6.9
2002	10.4	8.4	7.0
2001	10.4	8.2	6.8
2000	10.5	8.3	6.9
1999	10.2	8.4	7.1
1998	10.2	8.5	7.2
1997	10.6	12.1	10.6
1996	11.0	8.7	7.3

N/A - Not Available

Source: Office of Health Informatics, Mississippi State Department of Health, 2006

 $RNDMU-Region\ IV\ Network\ for\ Utilization\ Data\ Management\ and\ Utilization-September\ 2005$

Map 10 - 1 Infant Mortality Rates by County of Residence 2002 to 2006 (Five – Year Average)



Births to Mississippi teenagers increased from 6,580 in 2005 to 7,576 in 2006. Expressed as a percentage of all live births, the increase was from 15.6 percent to 16.5 percent between 2005 and 2006. Teen pregnancy is one of the major reasons for school drop-out. Teenage mothers are (a) more likely to be unmarried; (b) less likely to get prenatal care before the second trimester; (c) at higher risk of having low birthweight babies; (d) more likely to receive public assistance; (e) at greater risk for abuse or neglect; and (f) more likely to have children who will themselves become teen parents. Table 10-2 presents the top ten counties in 2004, 2005, and 2006 with the highest percentage of total live births to teenagers.

Table 10 - 2
Top Ten Counties with the Highest Percentage of Total
Live Births to Teenagers
2006, 2005, 2004

County	2006	County	2005	County	2004
Jefferson	30.5	Issaquena	44.4	Tallahatchie	25.1
Humphreys	28.6	Quitman	25.6	Jeff Davis	24.0
Yalobusha	26.0	Sunflower	23.7	Sunflower	23.5
Chickasaw	25.0	Noxubee	23.5	Chickasaw	23.2
Tallahatchie	24.1	Tunica	22.4	Yazoo	22.6
Holmes	23.1	Leflore	22.2	Bolivar	22.4
Washington	22.9	Jefferson	22.0	Coahoma	22.3
Jeff Davis	22.8	Humphreys	21.9	Yalobusha	22.0
Sunflower	22.4	Panola	21.8	Washington	21.8
Tunica	21.4	Holmes	21.7	Humphreys	21.6
Mississippi	16.5	Mississippi	15.5	Mississippi	15.7

Source: Mississippi State Department of Health Vital Statistics

101 Mortality Statistics

101.01 Fetal Deaths

Mississippi reported 444 fetal deaths in 2006, an increase from 426 in 2005 and 419 in 2004. The fetal death rate for non-whites was almost three times more than of whites, with a rate of 14.8 for non-whites compared to 5.0 for whites.

Mothers under age 15 had the highest fetal death rate at 17.3 per 1,000 live births, followed by mothers aged 40-44, with a rate of 14.8. Next were mothers aged 15-19, having a rate of 11.1. The MSDH requires the reporting of fetal deaths with gestation of 20 of more weeks or fetal weight of 350 grams or more.

101.02 Maternal Deaths

Maternal mortality refers to deaths resulting from complications of pregnancies, childbirth, or the puerperium within 42 days of delivery. Fourteen such deaths were reported during 2006, an increase from twelve reported in 2005.

102 Physical Facilities for Perinatal Care

The 54 hospitals that experienced live birth reported 44,481 deliveries. Three of these hospitals reported more than 2,000 obstetrical deliveries each in Fiscal Year 2007, accounting for 8,486 deliveries or 19.1 percent of the state's total hospital deliveries. These three hospitals were the University Hospital and Clinics, with 3,307 deliveries; North Mississippi Medical Center, with 2,600; and Forrest General Hospital, with 2,579 deliveries. These hospitals with large number of deliveries are strategically located in north, central, and south Mississippi. Table 10-3 presents the hospitals in the state reporting deliveries in 2007

The number of hospitals reporting obstetrical services has remained fairly constant since 2000, with an average of 52.5 hospitals reporting deliveries over the seven year period. Map 10-2 depicts all Mississippi hospitals providing the various levels of obstetrical and newborn services. Perinatal facilities are maldistributed as to structure, equipment, and staffing, with the greatest deficiencies in the Delta region. The Task Force on Infant Mortality has recommended identifying and licensing OB services in hospitals using the levels of care designation. The University of Mississippi Medical Center in Jackson is still the state's only tertiary perinatal center (other than the federally funded center at Keesler AFB).

Table 10- 3
Utilization Data for Hospitals with Obstetrical Deliveries
FY 2007

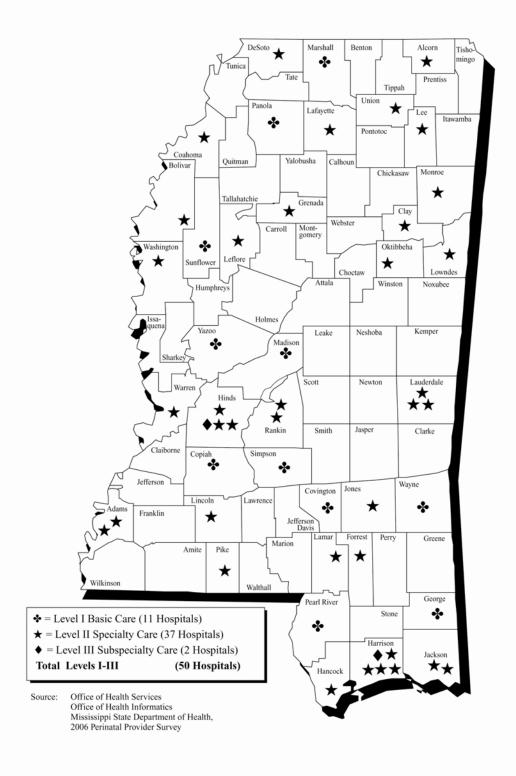
		Number of	Number of Reported
 Facility	County	Deliveries	OB Beds
University Hospital & Clinics	Hinds	3,307	38
North Mississippi Medical Center	Lee	2,600	66
Forrest General Hospital	Forrest	2,579	35
Baptist Memorial Hospital-DeSoto	DeSoto	1,998	0
River Oaks Hospital	Rankin	1,809	10
Wesley Medical Center	Lamar	1,720	0
Woman's Hospital at River Oaks	Rankin	1,565	18
St. Dominic-Jackson Memorial Hospital	Hinds	1,511	0
Jeff Anderson Regional Medical Center	Lauderdale	1,487	30
Memorial Hospital at Gulfport	Harrison	1,469	20
Central Mississippi Medical Center	Hinds	1,348	0
Mississippi Baptist Medical Center	Hinds	1,206	56
11 11 11 11 11 11 11 11 11 11 11 11 11		,	
South Central Regional Medical Center	Jones	1,192	19
Oktibbeha County Hospital	Oktibbeha	1,146	0
River Region Health System	Warren	1,118	28
Baptist Memorial Hospital - Union County	Union	1,102	0
	T 1	1.061	1.7
Baptist Memorial Hospital-Golden Triangle	Lowndes	1,061	17
Baptist Memorial Hospital - North Miss	Lafayette	1,034	0
Southwest Mississippi Regional Medical Center	Pike	1,018	9
Northwest Mississippi Regional Medical Center	Coahoma	978	0
Delta Regional Medical Center	Washington	959	15
Ocean Springs Hospital	Jackson	959	10
Greenwood Leflore Hospital	Leflore	868	16
Biloxi Regional Medical Center	Harrison	829	17
Rush Foundation Hospital	Lauderdale	829	20
Singing River Hospital	Jackson	737	22
Grenada Lake Medical Center	Grenada	648	7
Gilmore Memorial Regional Medical Center	Monroe	638	15
Omnore recinoral regional records conter	1,1011100	0.50	13
Magnolia Regional Health Center	Alcorn	612	9
Garden Park Medical Center	Harrison	564	9
Riley Memorial Hospital	Lauderdale	558	5
Natchez Community Hospital	Adams	557	0

Table 10-3 (continued) Utilization Data for Hospitals with Obstetrical Deliveries FY 2007

		Number of	Number of Reported
Facility	County	Deliveries	OB Beds
King's Daughters Medical Center-Brookhaven	Lincoln	521	7
Natchez Regional Medical Center	Adams	467	19
South Sunflower County Hospital	Sunflower	447	0
Bolivar Medical Center	Bolivar	440	6
Madison County Medical Center	Madison	407	0
Highland Community Hospital	Pearl River	371	14
North Miss Medical Center-West Point	Clay	308	6
Hancock Medical Center	Hancock	294	10
Wayne General Hospital	Wayne	289	7
Gulf Coast Medical Center	Harrison	275	4
George County General Hospital	George	211	0
Tri-Lakes Medical Center	Panola	205	0
Magee General Hospital	Simpson	121	2
Covington County Hospital	Covington	77	0
King's Daughters-Yazoo City	Yazoo	15	0
Alliance Healthcare System	Marshall	12	0
S.E. Lackey Memorial Hospital	Scott	6	0
Leake Memorial Hospital	Leake	5	0
Baptist Memorial Hospital - Booneville	Prentiss	1	0
Jeff Davis Community Hospital	Jeff Davis	1	0
Marion General Hospital	Marion	1	0
Scott Regional Hospital	Scott	11	0
Total		44,481	566

Sources: Applications for Renewal of Hospital License for Calendar Year 2008 and Fiscal Year 2007 Annual Hospital Report, Mississippi State Department of Health

Map 10 - 2 Mississippi Hospitals with Obstetrical and Newborn Services – All Levels



CERTIFICATE OF NEED CRITERIA AND STANDARDS FOR OBSTETRICAL SERVICES

103 Certificate of Need Criteria and Standards for Obstetrical Services

Note: Should the Mississippi State Department of Health receive a Certificate of Need application regarding the acquisition and/or otherwise control of major medical equipment or the provision of a service for which specific CON criteria and standards have not been adopted, the application shall be deferred until the Department of Health has developed and adopted CON criteria and standards. If the Department has not developed CON criteria and standards within 180 days of receiving a CON application, the application will be reviewed using the general CON review criteria and standards presented in the *Mississippi Certificate of Need Review Manual* and all adopted rules, procedures, and plans of the Mississippi State Department of Health.

103.01 Policy Statement Regarding Certificate of Need Applications for the Offering of Obstetrical Services

- 1. An applicant is required to provide a reasonable amount of indigent/charity care as described in Chapter 1 of this *Plan*.
- 2. <u>Perinatal Planning Areas (PPA)</u>: The MSDH shall determine the need for obstetrical services using the Perinatal Planning Areas as outlined on Map 10-3 at the end of this chapter.
- 3. Optimum Utilization: For planning and CON purposes, optimum utilization is defined as 60 percent occupancy per annum for all existing OB beds in an OB unit.
- 4. <u>Travel Time</u>: Obstetrical services should be available within one (1) hour normal travel time of 95 percent of the population in rural areas and within 30 minutes normal travel time in urban areas.
- 5. <u>Dedicated Beds</u>: An applicant proposing to offer obstetrical services shall dedicate a minimum of six (6) beds.
- 6. <u>Preference in CON Decisions</u>: The MSDH shall give preference in CON decisions to applications that propose to improve existing services and to reduce costs through consolidation of two basic obstetrical services into a larger, more efficient service over the addition of new services or the expansion of single service providers.
- 7. <u>Patient Education</u>: Obstetrical service providers shall offer an array of family planning and related maternal and child health education programs that are readily accessible to current and prospective patients.
- 8. <u>Levels of Care</u>: Basic Perinatal Centers (provide basic inpatient care for pregnant women and newborns without complications.

Specialty Perinatal Centers – provide management for certain high-risk pregnancies, including maternal referrals from basic care centers as well as basic perinatal services.

Subspecialty Perinatal Centers – provide inpatient care for maternal and fetal complications as well as basic and specialty care.

- 9. An applicant proposing to offer obstetrical services shall be equipped to provide basic perinatal services in accordance with the guidelines contained in the *Minimum Standards of Operation* for Mississippi Hospitals.
- 10. An applicant proposing to offer obstetrical services shall agree to provide an amount of care to Medicaid mothers/babies comparable to the average percentage of Medicaid care offered by other providers of the requested service within the same, or most proximate, geographic area.

103.02 Certificate of Need Criteria and Standards for Obstetrical Services

The Mississippi State Department of Health will review applications for a Certificate of Need to establish obstetric services under the statutory requirements of Sections 41-7-173, 41-7-191, and 41-7-193, Mississippi Code of 1972, as amended. The MSDH will also review applications for Certificate of Need according to the general criteria listed in the *Mississippi Certificate of Need Review Manual*; all adopted rules, procedures, and plans of the Mississippi State Department of Health; and the specific criteria and standards listed below.

The establishment of obstetrical services or the expansion of the existing service shall require approval under the Certificate of Need statute if the \$2,000,000 capital expenditure threshold is crossed.

Provision for individual units should be consistent with the regionalized perinatal care system involved. Those facilities desiring to provide obstetric services shall meet the Basic facility minimum standards as listed under *Guidelines for the Operation of Perinatal Units* found in Section D of this *Plan*.

1. Need Criterion:

- a. the application shall demonstrate how the applicant can reasonably expect to deliver a minimum of 150 babies the first full year of operation and 250 babies by the second full year; and
- b. the applicant shall demonstrate, subject to verification by the Mississippi State Department of Health, that all existing OB beds within the proposed Perinatal Planning Area have maintained an optimum utilization rate of 60 percent for the most recent 12-month reporting period.
- 2. Any facility offering obstetrical services shall have designated obstetrical beds.
- 3. The application shall document that the facility will provide one of the three types of perinatal services: Basic, Specialty, or Subspecialty.
- 4. The facility shall provide full-time nursing staff in the labor and delivery area on all shifts. Nursing personnel assigned to nursery areas in Basic Perinatal Centers shall be under the direct supervision of a qualified professional nurse.
- 5. Any facility proposing the offering of obstetrical services shall have written policies delineating responsibility for immediate newborn care, resuscitation, selection and maintenance of necessary equipment, and training of personnel in proper techniques.

- 6. The application shall document that the nurse, anesthesia, neonatal resuscitation, and obstetric personnel required for emergency cesarean delivery shall be in the hospital or readily available at all times.
- 7. The application shall document that the proposed services will be available within one (1) hour normal driving time of 95 percent of the population in rural areas and within 30 minutes normal driving time in urban areas.
- 8. The applicant shall affirm that the hospital will have protocols for the transfer of medical care of the neonate in both routine and emergency circumstances.
- 9. The application shall affirm that the applicant will record and maintain, at a minimum, the following information regarding charity care and care to the medically indigent and make it available to the Mississippi State Department of Health within 15 business days of request:
 - a. source of patient referral;
 - b. utilization data e.g., number of indigent admissions, number of charity admissions, and inpatient days of care;
 - c. demographic/patient origin data;
 - d. cost/charges data; and
 - e. any other data pertaining directly or indirectly to the utilization of services by medically indigent or charity patients which the Department may request.
- 10. The applicant shall document that within the scope of its available services, neither the facility nor its participating staff shall have policies or procedures which would exclude patients because of race, age, sex, ethnicity, or ability to pay.

CERTIFICATE OF NEED CRITERIA AND STANDARDS FOR NEONATAL SPECIAL CARE SERVICES

104 Certificate of Need Criteria and Standards for Neonatal Special Care Services

Note: Should the Mississippi State Department of Health receive a Certificate of Need application regarding the acquisition and/or otherwise control of major medical equipment or the provision of a service for which specific CON criteria and standards have not been adopted, the application shall be deferred until the Department of Health has developed and adopted CON criteria and standards. If the Department has not developed CON criteria and standards within 180 days of receiving a CON application, the application will be reviewed using the general CON review criteria and standards presented in the *Mississippi Certificate of Need Review Manual* and all adopted rules, procedures, and plans of the Mississippi State Department of Health.

104.01 Policy Statement Regarding Certificate of Need Applications for the Offering of Neonatal Special Care Services

- 1. An applicant is required to provide a reasonable amount of indigent/charity care as described in Chapter 1 of this *Plan*.
- 2. <u>Perinatal Planning Areas (PPA)</u>: The MSDH shall determine the need for obstetrical services using the Perinatal Planning Areas as outlined on Map 10-3 at the end of this chapter.
- 3. <u>Bed Limit</u>: The total number of neonatal special care beds should not exceed four (4) per 1,000 live births in a specified PPA as defined below:
 - a. one (1) intensive care bed per 1,000 live births; and
 - b. three (3) intermediate care beds per 1,000 live births.
- 4. <u>Size of Facility</u>: A single neonatal special care unit (Specialty or Subspecialty) should contain a minimum of 15 beds.
- 5. Optimum Utilization: For planning and CON purposes, optimum utilization is defined as 75 percent occupancy per annum for all existing providers of neonatal special care services within an applicant's proposed Perinatal Planning Area.
- 6. <u>Levels of Care</u>: Basic Units provide uncomplicated care.
 - Specialty Units provide basic, intermediate, and recovery care as well as specialized services.
 - Subspecialty Units are staffed and equipped for the most intensive care of newborns as well as intermediate and recovery care.
- 7. An applicant proposing to offer neonatal special care services shall agree to provide an amount of care to Medicaid babies comparable to the average percentage of Medicaid care offered by the other providers of the requested services.

104.02 Certificate of Need Criteria and Standards for Neonatal Special Care Services

The Mississippi State Department of Health will review applications for a Certificate of Need to establish neonatal special care services under the statutory requirements of Sections 41-7-173, 41-7-191, and 41-7-193, Mississippi Code of 1972, as amended. The MSDH will also review applications for Certificate of Need according to the general criteria listed in the *Mississippi Certificate of Need Review Manual*; all adopted rules, procedures, and plans of the Mississippi State Department of Health; and the specific criteria and standards listed below.

Neonatal special care services are reviewable under Certificate of Need when either the establishment or expansion of the services involves a capital expenditure in excess of \$2,000.000.

Those facilities desiring to provide neonatal special care services shall meet the minimum standards for the specified facility (Specialty or Subspecialty) as previously listed under *Minimum Standards of Care for Neonatal Special Care Services*.

- 1. Need Criterion: The application shall demonstrate that the Perinatal Planning Area (PPA) wherein the proposed services are to be offered had a minimum of 3,600 deliveries for the most recent 12-month reporting period and that each existing provider of neonatal special care services within the proposed PPA maintained an optimum utilization rate of 75 percent for the most recent 12-month period. The MSDH shall determine the need for neonatal special care services based upon the following:
 - a. one (1) neonatal intensive care bed per 1,000 live births in a specified Perinatal Planning Area for the most recent 12-month reporting period; and
 - b. three (3) neonatal intermediate care beds per 1,000 live births in a specified Perinatal Planning Area for the most recent 12-month reporting period.
- 2. A single neonatal special care unit (Specialty or Subspecialty) should contain a minimum of 15 beds (neonatal intensive care and/or neonatal intermediate care). An adjustment downward may be considered for a specialty unit when travel time to an alternate unit is a serious hardship due to geographic remoteness.
- 3. The application shall document that the proposed services will be available within one (1) hour normal driving time of 95 percent of the population in rural areas and within 30 minutes normal driving time in urban areas.
- 4. The application shall document that the applicant has established referral networks to transfer infants requiring more sophisticated care than is available in less specialized facilities.
- 5. The application shall affirm that the applicant will record and maintain, at a minimum, the following information regarding charity care and care to the medically indigent and make it available to the Mississippi State Department of Health within 15 business days of request:
 - a. source of patient referral;

- b. utilization data e.g., number of indigent admissions, number of charity admissions, and inpatient days of care;
- c. demographic/patient origin data;
- d. cost/charges data; and
- e. any other data pertaining directly or indirectly to the utilization of services by medically indigent or charity patients which the Department may request.
- 6. The applicant shall document that within the scope of its available services, neither the facility nor its participating staff shall have policies or procedures which would exclude patients because of race, age, sex, ethnicity, or ability to pay.

104.03 Neonatal Special Care Services Bed Need Methodology

The determination of need for neonatal special care beds/services in each Perinatal Planning Area will be based on four (4) beds per 1,000 live births as defined below.

- 1. One (1) neonatal intensive care bed per 1,000 live births in the most recent 12-month reporting period.
- 2. Three (3) neonatal intermediate care beds per 1,000 live births in the most recent 12-month reporting period.

Table 10 - 4 Neonatal Special Care Bed Need 2008

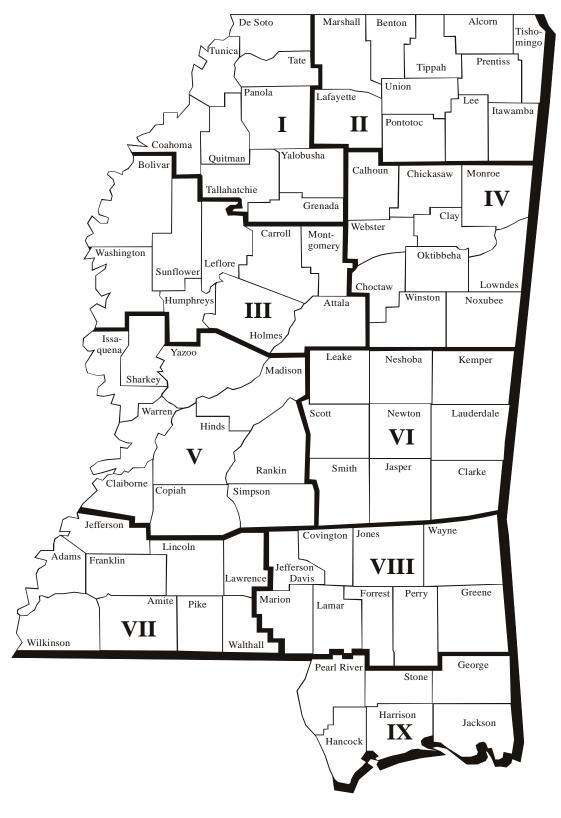
Perinatal Planning Areas	Number Live Births ¹	Neonatal Intensive Care Bed Need	Neonatal Intermediate Care Bed Need
PPA I	4,912	5	15
PPA II	5,063	5	15
PPA III	4,150	4	12
PPA IV	3,601	4	11
PPA V	10,217	10	31
PPA VI	3,988	4	12
PPA VII	2,758	3	8
PPA VIII	4,893	5	15
PPA IX	6,464	6	19
State Total	46,046	46	138

¹ By Place of Birth

Sources: Mississippi State Department of Health, Division of Licensure and Certification; and Division of Health Planning and Resource Development Calculations, 2008

Source: Bureau of Public Health Statistics

Map 10 - 3 Perinatal Planning Areas



		·

CHAPTER 11 ACUTE CARE



Chapter 11 Acute Care

Mississippi had 98 non-federal medical/surgical hospitals in June 2008, with a total of 11,074 licensed acute care beds (plus 136 beds held in abeyance by the MSDH). This total also includes one rehabilitation hospital with acute care beds and one OB/GYN hospital. This total excludes long term acute care (LTAC), rehabilitation, psychiatric, chemical dependency, and other special purpose beds. In addition, numerous facilities provide specific health care services on an outpatient basis. Some of these facilities are freestanding; others are closely affiliated with hospitals. Such facilities offer an increasingly wider range of services, many of which were once available only in inpatient acute care settings. Examples include diagnostic imaging, therapeutic radiation, and ambulatory surgery.

100 General Medical/Surgical Hospitals

The 98 acute care medical/surgical hospitals reported 10,090 beds set up and staffed during 2007, or 91.1 percent of the total licensed bed capacity. Based on beds set up and staffed, the hospitals experienced an overall occupancy rate of 50.66 percent and an average length of stay of 4.71 days. When calculating the occupancy rate using total licensed bed capacity, the overall occupancy rate drops to 46.16 percent. Using these statistics and 2010 projected population totals, Mississippi had a licensed bed capacity to population ratio of 3.72 per 1,000 and an occupied bed to population ratio of 1.72 per 1,000. Table 11-1 shows the licensed hospital beds by service areas.

These statistics indicate an average daily census in Mississippi hospitals of 5,112, leaving approximately 5,962 unused licensed beds on any given day. Sixty of the state's hospitals reported occupancy rates of less than 40 percent during FY 2007.

Mississippi requires Certificate of Need (CON) review for all projects that increase the bed complement of a health care facility or exceed a capital expenditure threshold of \$2 million. The law requires CON review regardless of capital expenditure for the construction, development, or other establishment of a new health care facility, including a replacement facility; the relocation of a health care facility or any portion of the facility which does not involve a capital expenditure and is more than 5,280 feet from the main entrance of the facility; and a change of ownership of an existing health care facility, unless the MSDH receives proper notification at least 30 days in advance. A health care facility that has ceased to treat patients for a period of 60 months or more must receive CON approval prior to reopening. Finally, a CON is required for major medical equipment purchase if the capital expenditure exceeds \$1.5 million and is not a replacement of existing medical equipment.

A statewide glut of licensed acute care beds complicates planning for community hospital services. There are far more hospital beds than needed. The average use of licensed beds has been less than 50 percent in recent years. With few exceptions, the surplus is statewide. The continued presence of surplus hospital beds in all planning districts, and in nearly all counties with acute care hospitals, raises a number of basic planning questions:

- Does the "carrying cost" of maintaining unused beds raise operating cost unnecessarily?
- Do the surpluses, and any associated economic burdens, retard the introduction of new and more cost effective practices and services?
- Do existing services providers maintain unwarranted surpluses to shield themselves from competition, as augured by some potential competitors?

- Should the space allocated to surplus beds be converted to other uses, particularly if doing so would avoid construction of new space, or facilities, to accommodate growing outpatient caseloads?
- Do the large surpluses mask need for additional services and capacity in some regions and reduce the sensitivity and responsiveness of planners and regulators to these legitimate community needs?
- Do the continuing surpluses, and the view of them by stakeholders and other interested parties, create an environment that invites policy intervention by legislators and other responsible parties?

These questions are unusually difficult to answer definitively. That they arise not infrequently suggest the importance of reducing excess capacity where it is possible to do so and is not likely to result in problematic consequences. The Department urges each hospital to voluntarily reduce the licensed bed capacity to equal its average daily census plus a confidence factor that will assure that an unused hospital bed will be available on any given day.

Table 11 - 1 Licensed Short-Term Acute Care Hospital Beds by Service Area FY 2007

	Licensed	Abeyance	Average Daily	Occupancy	Average Length
Facility	Beds	Beds	Census	Rate	of Stay
General Hospital Service Area 1	2,444	41	1,058.46	44.99	4.55
Alliance Healthcare System	40	0	12.75	31.87	5.01
Baptist Memorial Hospital - Booneville	114	0	23.02	20.19	5.68
Baptist Memorial Hospital-Golden Triangle	285	0	110.50	38.77	5.09
Baptist Memorial Hospital - North Miss	204	0	122.74	60.17	4.95
Baptist Memorial Hospital - Union County	153	0	41.58	27.18	3.79
Calhoun Health Services	30	0	10.32	34.40	5.57
Choctaw County Medical Center	25	0	8.00	32.00	5.50
Gilmore Memorial Hospital, Inc.	95	0	36.32	38.24	3.85
Grenada Lake Medical Center	156	0	52.97	33.95	4.89
Iuka Hospital	48	0	18.44	38.41	4.04
Magnolia Regional Health Center	145	0	71.33	49.19	3.98
North Miss Medical Center	554	0	344.42	62.17	4.57
North Miss Medical Center-West Point	60	0	25.21	42.02	3.48
North Oak Regional Medical Center	76	0	18.52	24.37	4.50
Noxubee General Critical Access Hospital	25	0	7.24	28.94	3.29
Oktibbeha County Hospital	96	0	35.34	36.82	3.65
Pioneer Community Hospital of Aberdeen	35	0	7.84	22.39	7.37
Pontotoc Health Services	25	0	5.12	20.46	3.28
Tippah County Hospital	20	25	11.89	59.45	4.55
Trace Regional Hospital	84	0	15.80	18.81	4.83
Tri-Lakes Medical Center	77	0	35.40	45.97	5.38
Webster Health Services	38	0	20.95	55.13	4.64
Winston Medical Center	33	16	13.05	39.55	6.19
Yalobusha General Hospital	26	0	9.71	37.36	4.36
General Hospital Service Area 2	1,360	46	635.79	46.75	4.65
Baptist Memorial Hospital - DeSoto	309	0	172.78	55.91	4.77
Bolivar Medical Center	165	0	62.84	38.08	4.20
Delta Regional Medical Center-West Campus	57	40	8.05	14.12	11.47
Delta Regional Medical Center	221	6	103.80	46.97	4.86
Greenwood Leflore Hospital	188	0	122.18	64.99	4.92
Humphreys County Memorial Hospital	34	0	11.28	33.18	4.43
Kilmichael Hospital	19	0	5.99	31.55	3.28
North Sunflower County Hospital	35	0	13.10	37.44	6.30
Northwest Miss Regional Medical Center	181	0	80.53	44.49	4.64
Quitman County Hospital	33	0	12.81	38.81	4.93
South Sunflower County Hospital	49	0	19.96	40.73	2.85
Tallahatchie General Hospital & ECF	9	0	2.36	26.21	3.72
Tyler Holmes Memorial Hospital	25	0	8.53	34.10	3.85
University Hospital Clinics - Holmes County	35	0	11.59	33.12	4.68

Table 11 - 1 (continued)
Licensed Short-Term Acute Care Hospital Beds by Service Area
FY 2007

E:!!4	Licensed	Abeyance	Average Daily	Occupancy	Average Length
Facility	Beds	Beds	Census	Rate	of Stay
General Hospital Service Area 3	3,326	0	1,600.01	48.11	4.92
Central Mississippi Medical Center	400	0	121.84	30.46	5.23
Claiborne County Hospital	32	0	8.46	26.44	4.79
Hardy Wilson Memorial Hospital	35	0	17.68	50.53	6.56
Jeff Davis Community Hospital	35	0	9.76	27.90	5.23
King's Daughters Hospital-Yazoo City	35	0	19.21	54.90	4.53
King's Daughters Medical Center	122	0	39.58	32.44	3.65
Lawrence County Hospital	25	0	6.01	24.05	3.23
Madison County Medical Center	67	0	21.58	32.21	3.78
Magee General Hospital	64	0	31.38	49.03	4.22
Mississippi Baptist Medical Center	541	0	282.75	52.26	5.09
Miss Methodist Rehabilitation Center	44	0	0.41	0.93	5.24
Montfort Jones Memorial Hospital	71	0	26.84	37.80	4.62
Patients' Choice Medical Center	29	0	0.85	2.94	11.69
Rankin Medical Center	134	0	60.84	45.40	5.22
River Oaks Hospital	110	0	79.33	72.12	3.80
River Region Health System	261	0	142.56	54.62	4.64
Scott Regional Hospital	30	0	16.18	53.95	4.10
S.E. Lackey Memorial Hospital	35	0	21.79	62.25	3.60
Sharkey - Issaquena Community Hospita	29	0	7.37	25.40	5.55
Simpson General Hospital	35	0	11.83	33.80	4.33
St. Dominic-Jackson Memorial Hospital	417	0	273.04	65.48	4.54
University Hospital & Clinics	664	0	375.63	56.57	6.33
Woman's Hospital - River Oaks	111	0	25.88	23.31	3.41
General Hospital Service Area 4	825	19	356.26	43.18	4.75
Alliance Health Center	68	0	13.70	20.15	8.89
Alliance Laird Hospital	25	0	8.86	35.45	3.15
H.C. Watkins Memorial Hospital, Inc.	25	0	6.24	24.96	3.58
Jeff Anderson Regional Medical Center	260	0	160.30	61.65	5.38
Neshoba General Hospital	82	0	22.99	28.04	4.21
_		-	13.82	46.08	3.98
Newton Regional Hospital	30	19			
Riley Memorial Hospital	120	0	39.44	32.87	4.25
Rush Foundation Hospital	215	0	90.89	42.27	4.37
General Hospital Service Area 5	553	0	245.66	44.42	4.24
Beacham Memorial Hospital	37	0	16.71	45.17	5.45
Field Memorial Community Hospital	25	0	7.76	31.04	3.58
Franklin County Memorial Hospital	36	0	14.36	39.90	5.38
Jefferson County Hospital	30	0	18.65	62.17	8.62
Natchez Community Hospital	101	0	45.11	44.67	4.08
Natchez Regional Medical Center	159	0	52.80	33.21	4.91
Southwest Miss Regional Medical Cente		0	79.86	57.04	3.49
Walthall County General Hospital	25	0	10.41	41.63	3.33

Table 11 - 1 (continued)
Licensed Short-Term Acute Care Hospital Beds by Service Area
FY 2007

Facility	Licensed Beds	Abe yance Beds	Average Daily Census	Occupancy Rate	Average Length of Stay
General Hospital Service Area 6	1,071	30	606.17	56.60	4.88
Covington County Hospital	35	0	15.88	45.39	6.05
Forrest General Hospital	400	0	249.12	62.28	4.60
Greene County Hospital	3	0	0.42	13.88	1.83
Jasper General Hospital	16	0	0.37	2.31	4.11
Marion General Hospital	21	30	16.94	80.65	4.27
Perry County General Hospital	30	0	9.52	31.72	5.91
South Central Regional Medical Center	275	0	146.88	53.41	5.68
Wayne General Hospital	80	0	35.65	44.57	4.54
Wesley Medical Center	211	0	131.39	62.27	4.71
General Hospital Service Area 7	1,495	0	609.49	40.77	4.54
Biloxi Regional Medical Center	153	0	77.98	50.96	4.70
Garden Park Medical Center	130	0	46.27	35.59	4.58
George County Hospital	53	0	24.69	46.59	3.87
Gulf Coast Medical Center	144	0	24.11	16.74	4.91
Hancock Medical Center	47	0	24.96	53.10	3.68
Highland Community Hospital	95	0	17.72	18.65	2.55
Memorial Hospital at Gulfport	303	0	207.23	68.39	5.42
Ocean Springs Hospital	136	0	85.84	63.12	4.19
Pearl River Hospital & Nursing Home	24	0	0.59	2.47	5.57
Singing River Hospital	385	0	95.60	24.83	4.26
Stone County Hospital	25	0	4.51	18.03	2.95
TOTAL	11,074	136	5,111.84	46.16	4.71

Note: Occupancy rate is calculated based on total number of licensed beds and excludes beds in abeyance. As a result, the occupancy rate may not equal the occupancy rate published in the <u>2007 Mississippi Hospital Report</u>

Source: Application for Renewal of Hospital License for Calendar Year 2008; Division of Health Planning and Resource Development, Office of Health Policy and Planning

100.01 Long-Term Acute Care Hospitals

A long-term acute care (LTAC) hospital is a free-standing, Medicare-certified acute care hospital with an average length of inpatient stay greater than 25 days that is primarily engaged in providing chronic or long-term medical care to patients who do not require more than three hours of rehabilitation or comprehensive rehabilitation per day. As of April 2008, ten long-term acute care hospitals were in operation. Two additional facilities had received Certificate of Need authority for 67 additional LTAC beds. The following table lists specific LTAC information.

Table 11 - 2 Long-Term Acute Care Hospitals 2007

Facility	Location	Authorized Beds	Licensed Beds	Occupancy Rate	Discharges	ALOS
General Hospital Service A	Area 1	56	12	17.83	34	23.06
Batesville Specialty Hospital	- Batesville	29	12	17.83	34	23.06
Lee County Specialty	- Tupelo	27	CON			
General Hospital Service A	Area 2	80	40	69.23	433	23.08
Greenwood Specialty Hospital	- Greenwood	40	40	69.23	433	23.08
Delta Regional Medical Center	- Greenville	40	CON			
General Hospital Service A	Area 3	149	149	72.85	1,429	28.33
Miss Hospital for Restorative Care	- Jackson	25	25	71.43	189	38.71
Promise Specialty Hospital	- Vicksburg	35	35	69.51	353	24.98
Regency Hospital of Jackson	- Jackson	36	36	74.48	323	29.31
Select Specialty Hospital of Jackson	- Jackson	53	53	74.62	564	26.38
General Hospital Service A	Area 4	89	89	80.99	977	158.97
Regency Hospital of Meridian	- Meridian	40	40	81.05	461	25.67
Specialty Hospital of Meridian	- Meridian	49	49	80.94	516	26.16
General Hospital Service A	33	33	80.25	344	349.63	
Regency Hospital of Southern Mississippi - Hattiesburg		33	33	80.25	344	28.21
General Hospital Service Area 7		80	61	37.21	302	26.79
Select Specialty Hospital-MS Gulf Coa	st - Gulfport	80	61	37.21	302	26.79
TOTAL		487	384	67.61	3,519	26.82

Source: Application for Renewal of Hospital License for 2008

100.02 Rural Acute Care Hospitals

Currently, 72 of the 98 non-federal acute care hospitals in the state are in rural areas (located outside of Metropolitan Statistical Areas). These 72 hospitals represented 55 percent of the total number of licensed acute care beds in 2007. Of these hospitals, 53 (73.6 percent) have fewer than 100 beds, and 40 (55.60 percent) have fewer than 50 beds.

In 2007, 39 of the rural hospitals with fewer than 100 beds reported occupancy rates of less than 40 percent; seven reported occupancy rates of less than 20 percent.

The federal government has taken several actions to help rural hospitals, including the swing-bed program, the small Medicare-dependent hospitals provision, Rural Health Outreach grants, and Rural Health Network grants. These grants encourage hospitals to form consortia with other providers to deliver new services to unserved rural populations. Congress changed the Rural Health Clinic Act to encourage the establishment of freestanding or hospital-based clinics using mid-level practitioners, with services reimbursed on a cost basis for hospitals under 50 beds. Congress has also increased funding for the National Health Service Corps,

which could increase inpatient physician referrals to hospitals located in Health Professional Shortage Areas.

In addition, the federal government established a new classification of small rural hospitals, called Critical Access Hospitals. The critical access hospital, or CAH, is eligible to receive cost-based reimbursement for services provided to Medicare patients. In return, the facility is limited in the number of inpatient beds that can be operated and the length of time that a patient can stay in that hospital.

100.03 Swing-Bed Programs and Extended Care Services

Federal law allows hospitals of up to 100 beds to use designated beds as "swing beds" to alternate between acute and extended care. Patients occupy swing-beds for a few days to several weeks. Hospitals must meet several requirements for certification as swing-beds under Medicare and Medicaid. Federal certification requirements focus on eligibility, skilled nursing facility services, and coverage requirements. Eligibility criteria include rural location, fewer than 100 beds, a Certificate of Need, and no waiver of the 24-hour nursing requirement.

In addition to meeting acute care standards, swing-bed hospitals must also meet six standards for nursing facility services. These standards involve patients' rights, dental services, specialized rehabilitative services, social services, patient activities, and discharge planning. Swing-bed hospitals have the same Medicare coverage requirements and coinsurance provisions as nursing facilities. Many patients, particularly elderly patients, no longer need acute hospital care but are not well enough to go home. Swing-beds enable the hospital to provide nursing care, rehabilitation, and social services with a goal of returning patients to their homes. Many of these patients would become nursing home residents without the extended period of care received in a swing-bed.

Swing-beds provide a link between inpatient acute care and home or community-based services in a continuum of care for the elderly and others with long-term needs. If return to the community is not possible, the swing-bed hospital assists the patient and family with nursing home placement. The swing-bed concept may help alleviate the problem of low utilization in small rural hospitals and provide a new source of revenue with few additional expenses. Additionally, swing-beds allow hospitals to better utilize staff during periods of low occupancy in acute care beds.

100.03.01 Swing-Bed Utilization

Fifty-four hospitals participated in the swing bed program in 2007. These hospitals reported 6,780 admissions to swing beds during Fiscal Year 2007, with 89,435 patient days of care and an average length of stay of 13.01 days. The number of days of care provided in swing beds was equivalent to approximately 245 nursing home beds.

The swing-bed program offers a viable alternative to placement in a nursing home for short-term convalescence. During the year, only about 15 percent of the patients who were discharged from a swing-bed went to a nursing home; 65 percent went home, 9 percent were readmitted to acute care, and 2 percent went to a personal care home.

101 Trauma

Trauma is the leading cause of death for all age groups in Mississippi from birth to age 44. Serious injury and death resulting from trauma events such as vehicle crashes, falls, and firearms claim 2,000 lives and disable 6,000 Mississippians each year. Trauma victims require immediate, expert attention.

101.01 Mississippi Trauma Care System

Through the Trauma Care Plan, MSDH has designated seven trauma care regions; each incorporated as a 501c-3 organization and contracts with the MSDH to develop and implement a Regional Trauma Plan. The Mississippi Trauma Care System Plan includes the seven regional plans, and allows for referral agreements between trauma facilities and for trauma patients to be transported to the "most appropriate" trauma facility for their injuries.

Trauma facility designation levels set specific criteria and standards of care that guide hospital and emergency personnel in determining the level of care a trauma victim needs and whether that hospital can care for the patient or transfer the patient to a Trauma Center that can administer more definitive care.

Level I Trauma Centers must have a full range of trauma capabilities, including an emergency department, a full-service surgical suite, intensive care unit, and diagnostic imaging. Level I centers must have a residency program, ongoing trauma research, and provide 24-hour trauma service. These hospitals provide a variety of other services to comprehensively care for both trauma patients and medical patients. Level I Trauma Centers act as referral facilities for Level II, III, and IV Trauma Centers. The University of Mississippi Medical Center (UMMC) in Jackson is the only Level 1 facility in the state.

Level II Trauma Centers must be able to provide initial care to the severely injured patient. These facilities must have a full range of trauma capabilities, including an emergency department, a full service surgical suite, an intensive care unit, and diagnostic imaging. Level II Trauma Centers act as referral facilities for Level III and IV Trauma Centers.

Level III Trauma Centers must offer continuous general surgical coverage and have the ability to manage the initial care of many injured patients. Level III Trauma Centers must also provide continuous orthopedic coverage. Transfer agreements must be in place with Level I and II Trauma Centers for patients that exceed the Level III Trauma Center's resources.

Level IV Trauma Centers provide initial evaluation and assessment of injured patients. Most patients will require transfer to facilities with more resources dedicated to providing optimal care for the injured patients. Level IV Trauma Centers must have transfer agreements in place with Level I, II, and III Trauma Centers.

101.02 Current Status of Mississippi Trauma Care

Uncompensated medical services, staff shortages including both surgeons and nurses, and restrictions on resident hours have combined to create reductions in both the number of available trauma beds and the number of trauma centers in Mississippi (and nationally), despite the funding available from the Mississippi Trauma Care Trust Fund for hospitals participating in the Mississippi Trauma Care System. The state's only Level 1 trauma center, UMMC, has had difficulties filling trauma positions and has been forced to reduce the number of trauma beds available because of the staff shortages. Nationally, there are increasing demands for federal funds to be designated toward trauma systems to offset these trends in hospitals facing staffing problems getting out of trauma care or reducing the number of trauma beds available. Until federal funds are provided, states are left to take up the slack in providing assistance to a growing problem in trauma care. For more information on the Trauma Care System or trauma in general, please see the MSDH trauma website at: http://www.ems.doh.ms.gov/trauma/index.html

101.03 Emergency Medical Services

Emergency medical services (EMS) are health care services delivered under emergency conditions that occur as a result of the patient's condition, natural disasters, or other situations. Emergency medical services are provided by public, private, or non-profit entities with the authority and the resources to effectively administer the services.

Approximately 50 percent of the state's 82 counties presently participate in regional EMS programs. Counties not participating are left to provide services on an individual basis.

Map 11-1 demonstrates Mississippi's seven trauma regions.

DeSoto Marshall Alcorn Benton Tishomingo Tunica Prentiss Tippah Union Panola Lafayette Itawamba Pontotoc North Coahoma Quitman Yalobusha Calhoun Bolivar Chickasaw Monroe Delta Tallahatchie Grenada Clay Webster Carroll Mont-gomery Washington Oktibbeha Leflore Sunflower Lowndes Attala Noxubee Humphrey Holmes Kemper Leake Neshoba Madison Lauderdale Scott Newton Hinds East Central Central Rankin Smith Clarke Jasper Claiborne Copiah Simpson Jefferson Wayne Covington Lawrence Franklin Jefferson Davis Forrest Lamar Greene Amite Southwest Southeast Wilkinson Walthall George Pearl River Stone Mississippi State Department of Health, Division of Emergency Medical Source: Jackson Services 2008 (April 2008) Harrison Coastal

Map 11 - 1 Mississippi Trauma Care Regions

102 Therapeutic Radiation Services

Therapeutic radiology (also called radiation oncology, megavoltage radiotherapy, or radiation therapy) is the treatment of cancer and other diseases with radiation. Radiation therapy uses high energy light beams (x-ray or gamma rays) or charged particles (electron beams or photon beams) to damage critical biological molecules in tumor cells. Radiation in various forms is used to kill cancer cells by preventing them from multiplying. Therapeutic radiation may be used to cure or control cancer, or to alleviate some of the symptoms associated with cancer (palliative care).

In radiation therapy, a non-invasive treatment can be given repetitively over several weeks to months and can be aimed specifically at the area where treatment is needed, minimizing side effects for uninvolved normal tissues. This repetitive treatment is called fractionation because a small fraction of the total dose is given each treatment. Radiotherapy can only be performed with linear accelerator (linac) technology. Conventionally administrated external beam radiation therapy gives a uniform dose of radiation to the entire region of the body affected by the tumor. Only a small variation of the dose is delivered to various parts of the tumor. Radiotherapy may not be as effective as stereotactic radiosurgery, which can give higher doses of radiation to the tumor itself.

Another type of radiation therapy used in Mississippi is brachytherapy. Unlike the external beam therapy, in which high-energy beams are generated by a machine and directed at a tumor from outside the body, brachytherapy involves placing a radioactive material directly into the body. Brachytherapy radiation implantation was performed on 3,180 patients in 14 of the state's hospitals during FY 2007.

103 Stereotactic Radiosurgery

Stereotactic radiosurgery was once limited to the GammaKnife® for treating intra-cranial lesions and functional issues. With the introduction of CyberKnife® and other LINAC-based radiosurgery systems, there has been rapid growth in total-body radiosurgery. The modified LINAC radiosurgery modality is now being used to treat lung, liver, pancreas, prostate, and other body areas. Some modified full-body LINAC models use full-body frames as a guiding tool and others do not. Therefore, the term "stereotactic radiosurgery" will refer to radiosurgery regardless of whether a full-body frame is used or not. A full course of radiosurgery requires only one to five treatments versus 30 to 40 for radiotherapy.

Despite its name, stereotactic radiosurgery is a non-surgical procedure that uses highly focused x-rays (or in some cases, gamma rays) to treat certain types of tumors, inoperable lesions, and as a post-operative treatment to eliminate any leftover tumor tissue. Stereotactic radiosurgery treatment involves the delivery of a single high-dose – or in some cases, smaller multiple doses – of radiation beams that converge on the specific area of the brain where the tumor or other abnormality resides.

Three basic types of stereotactic radiosurgery are in common use, each of which uses different instruments and sources of radiation:

Cobalt 60 Based (Gamma Knife), which uses 201 beams of highly focused gamma rays. Because of its incredible accuracy, the Gamma Knife is ideal for treating small to medium size lesions.

Linear accelerator (LINAC) based machines, prevalent throughout the world, deliver highenergy x-ray photons or electrons in curving paths around the patient's head. The linear accelerator can perform radiosurgery on larger tumors in a single session or during multiple sessions (fractionated stereotactic radiotherapy). Multiple manufacturers make linear accelerator machines, which have names such as: Axess®, Clinac®, Cyberknife®, Novalis®, Peacock®, TomoTherapy®, Trilogy®, or X-Knife®. According to Accuray, the CyberKnife® is the world's only robotic radiosurgery system designed to treat tumors anywhere in the body non-invasively and with sub-millimeter accuracy.

Particle beam (photon) or cyclotron based machines are in limited use in North America.

Table 11-3 presents the facilities offering megavoltage therapeutic radiation therapy.

104 Diagnostic Imaging Services

Diagnostic imaging equipment and services, except for magnetic resonance imaging, positron emission tomography, and invasive digital angiography, are reviewable under the state's Certificate of Need law only when the capital expenditure for the acquisition of the equipment and related costs exceeds \$1.5 million. The provision of invasive diagnostic imaging services, i.e., invasive digital angiography, positron emission tomography, and the provision of magnetic resonance imaging services require a Certificate of Need if the proposed provider has not offered the services on a regular basis within 12 months prior to the time the services would be offered, regardless of the capital expenditure.

Equipment in this category includes, but is not limited to: ultrasound, diagnostic nuclear medicine, digital radiography, angiography equipment, computed tomographic scanning equipment, magnetic resonance imaging equipment, and positron emission tomography.

Table 11 - 3
Facilities Reporting Megavoltage Therapeutic Radiation Services
by General Hospital Service Area
FY 2006 and FY 2007

Facility Number and Type of Unit			ber of nts (Visits)
		2006	2007
General Hospital Servi	ce Area 1	36,142	52,099
Baptist Memorial Hospital - Golden Triangle	1 - Lin-Acc (6-18MV)	16,043	19,130
Baptist Memorial Hospital - North Miss	1 - Lin-Acc (6-18MV)	4,887	18,754
Magnolia Radiation Oncology Center ¹	1 - Lin-Acc (6-15MV)	3,457	3,132
North Miss Medical Center	2 - Lin-Acc (6MV & 18MV)	11,755	11,083
General Hospital Servi	ice Area 2	19,007	22,120
Baptist Memorial Hospital - DeSoto	2 - Lin-Acc (6-18MV)	7,061	6,227
Bethesda Regional Cancer Center of NW ¹	1 - Lin-Acc (6MV)	2,250	2,835
Delta Cancer Institute ¹	2 - Lin-Acc (6-18MV)	6,075	5,528
North Central Miss Cancer Center ¹	1 - Lin-Acc (6MV)	3,621	7,530
General Hospital Servi	ice Area 3	49,634	43,619
Cancer Center of Vicksburg ¹	1 - Lin-Acc (6-15MV)	5,134	4,950
Central Miss Medical Center	2 - Lin-Acc (6MV& 18MV)	14,043	12,596
Miss Baptist Medical Center	2 - Lin-Acc (6-18MV)	12,873	13,687
St. Dominic Hospital	2 - Lin-Acc (6-18MV)	9,641	10,116
University Hospital & Clinics	2 - Lin-Acc (6-18MV)	7,943	2,270
General Hospital Servi	ice Area 4	9,824	10,930
Anderson Cancer Center ¹	3 - Lin-Acc (6-25, 10, 6MV)	9,824	10,930
General Hospital Servi	ice Area 5	8,084	9,914
Cancer Care & Diagnostic Center ¹	1 - Lin-Acc (6MV)	4,127	4,915
Southwest Miss Regional Medical Center	1 - Lin-Acc (6-18MV)	3,957	4,999
General Hospital Servi		15,824	15,057
Forrest General Hospital	2 - Lin-Acc (6MV)	13,194	12,677
South Central Miss Cancer Center ¹	1 - Lin-Acc (6 & 15MV)	2,630	2,380
General Hospital Service Area 7			15,701
Biloxi Radiation Oncology Center ¹	1 - Lin-Acc (6MV)	2,224	2,719
Memorial Hospital at Gulfport	2 - Lin-Acc (6-18 & 15MV)	6,495	7,473
Singing River Hospital	1 - Lin-Acc (6-18MV)	4,294	5,509
State Total		151,528	169,440

¹ Indicates freestanding clinics. Sources: Applications for Renewal of Hospital License for Calendar Years 2007 and 2008; and Fiscal Years 2006 and 2007 Annual Hospital Reports

104.01 Computed Tomographic (CT) Scanning

Should the capital expenditure for the acquisition of fixed or mobile CT scanning services, equipment, and related costs exceed \$1.5 million, the CON proposal will be reviewed under the general review criteria outlined in the most recent *Certificate of Need Review Manual* adopted by the Mississippi State Department of Health and the following utilization standards:

- A proposed unit must be able to generate a minimum of 2,000 HECTs (See Table 11-4 for HECT conversion table) by the second year of operation.
- Providers desiring CT capability must be properly utilizing 20,000 general radiographic imaging procedures per year.

Table 11- 4
Head Equivalent Conversion Table (HECT)

Type of Scan	Yearly Number of Patients	Conversion Factor	HECTs*
Head without Contrast	500	1.00	500
Head with Contrast	500	1.25	625
Head with and without Contrast	200	1.75	350
Body without Contrast	100	1.50	150
Body with Contrast	200	1.75	350
Body with and without Contrast	300	2.75	825

^{*} Formula: Yearly Number of Patients X Conversion Factor = HECTs

104.02 Magnetic Resonance Imaging (MRI)

Magnetic resonance imaging (MRI) is a diagnostic imaging technique that employs magnetic and radio-frequency fields to produce images of the body non-invasively. Magnetic resonance imaging is similar to CT scanning in that it produces cross-sectional and sagittal images without potentially harmful ionizing radiation, producing an image not distorted by bone mass. The equipment and its operational specifications continue to be refined.

One hundred facilities (hospitals and free-standing) in Mississippi operated fixed or mobile based MRI units in FY 2007. These facilities performed a total of 255,662 MRI procedures during the year. Table 11-5 presents the location, type (fixed or mobile and number of units per facility), and utilization of MRI equipment throughout the state in 2006 and 2007.

Table 11 - 5 Location and Number of MRI Procedures by General Hospital Service Area FY 2006 and FY 2007

F 1 2000 and F 1 2007					N	r of MRI	1
Facility	Type of	City	County	Type of		r of MIKI edures	Days/Hours of Operation
racinty	Providers	City	County	Equipment	2006	2,007	2007
General Ho	spital Servi	ce Area 1			52,273	56,309	
Baptist Memorial Hospital - Booneville	Н	Booneville	Prentiss	F	812	941	M-F, 40 Hrs
Baptist Memorial Hospital - Golden Triangle	Н	Columbus	Lowndes	F(2)	3,790	3,877	M-F, 110 Hrs.
Baptist Memorial Hospital - North Miss	Н	Oxford	Lafayette	F(2)	4,266	4,403	M-F, 100 Hrs.
Baptist Memorial Hospital - Union County	Н	New Albany	Union	F	1,739	2,410	M-F, 80 Hrs.
Calhoun Health Services	Н	Calhoun City	Calhoun	M	-	140	Tues., 10 Hrs.
Gilmore Memorial Hospital, Inc.	Н	Amory	Monroe	M	1,374	1,348	M-F, 44 Hrs.
Grenada Lake Medical Center	Н	Grenada	Grenada	F	2,998	3,019	M-F, 40 Hrs.
Imaging Center of Columbus	FS	Columbus	Lowndes	F(2)	4,144	4,510	M-F, 120 Hrs.
Imaging Ctr. of Excellence Institute - MSU	FS	Starkville	Oktibbeha	F	19	954	M-F, 40 Hrs.
Imaging Center of Gloster Creek Village	FS	Tupelo	Lee	F	3,718	3,360	M-F, 60 Hrs.
Magnolia Regional Health Center	Н	Corinth	Alcorn	F(2)	4,859	5,305	M-Su, M-F- 110 Hrs.
Medical Imaging at Barnes Crossing	FS	Tupelo	Lee	M	CON	616	M & Th, 24 Hrs.
Medical Imaging at Crossover Road	FS	Tupelo	Lee	F	2,852	2,929	M-F, 40 Hrs.
North Miss. Medical Center	Н	Tupelo	Lee	F(4)	14,769	14,442	M-Su. & M-F-90 & 150 Hrs.
North Miss. Medical Center - Eupora	Н	Eupora	Webster	M	255	893	M, W, & F - 24 Hrs.
North Miss. Medical Center - Iuka	Н	Iuka	Tishomingo	M	858	837	M-F, 40 Hrs.
North Miss. Medical Center - West Point	Н	West Point	Clay	M	906	873	M-F, 40 Hrs.
North Mississippi Sports Medicine	FS	Tupelo	Lee	F	607	488	M-F, 40 Hrs.
Oktibbeha County Hospital	Н	Starkville	Oktibbeha	F	2,260	2,057	M-Sun., 168 Hrs.
P&L Contracting ¹	MP	Batesville	Panola	M	823	1,327	Tu. & Th., W 24 Hrs.
Pioneer Community Hospital	Н	Aberdeen	Monroe	M	173	359	M, & Th., 12 Hrs.
SMI-Noxubee County Hospital ²	MP	Macon	Noxubee	M	CON	12	M-a.m., 4 Hrs.
Trace Regional Hospital	Н	Houston	Chickasaw	M	273	317	Tu. & Th., 12 Hrs.
Tri-Lakes Medical Center	Н	Batesville	Panola	M	375	362	W & F, 16 Hrs.
Yalobusha Hospital	Н	Water Valley	Yalobusha	M	403	530	M, 5 Hrs. & W-p.m., 4 Hrs.
General Ho	spital Servi	ce Area 2			21,135	22,382	·
Baptist Memorial Hospital - DeSoto	Н	Southaven	DeSoto	F(3)	6,144	7,128	MSun., 336 Hrs.
Bolivar Medical Center	Н	Cleveland	Bolivar	F(1) M(1)	968	339	M-F, 40 Hrs.
Carvel Imaging Center	FS	Olive Branch	DeSoto	F	3,392	1,039	M-F, 72.5 Hrs.
Carvel Imaging Center	FS	Southaven	DeSoto	F	402	2,395	M-F, 52.5 Hrs.
Delta Regional Med. Center	Н	Greenville	Washington	F	3,121	2,599	M-F, 40 Hrs.
Desoto Imaging Specialists	FS	Southaven	DeSoto	M	0	1,012	Tu., W, & F, 28.5 Hrs.
Greenwood Leflore Hospital	Н	Greenwood	Leflore	F	3,872	4,345	M-F,40 Hrs.
Northwest Miss. Regional Medical Center	Н	Clarksdale	Coahoma	M	1,986	1,938	M-F, 40 Hrs.
P&LC-North Sunflower Medical Center ¹	MP	Ruleville	Sunflower	M	CON	113	Tu., 3 Hrs.
P&LC-Quitman County Hospital ¹	MP	Marks	Quitman	M	CON	29	Th., 3 Hrs.
South Sunflower County Hospital	Н	Indianola	Sunflower	M	452	610	W-a.m., 4 Hrs. & W, 5 Hrs.
Tyler Holmes Memorial Hospital	Н	Winona	Montgomery	M	260	326	W a.m., 4 Hrs.
University Hospital Clinics	Н	Lexington	Holmes	M	538	509	M, 10 Hrs.

F – Fixed Unit

 $M-Mobile\ Unit$

Type of Providers: H-Hospital, FS-Freestanding, and MP-Mobile Provider

P&L Contracting,, Inc. is the approved service provider.
 Scott Medical Imaging is the approved service provider.

Table 7-5 (continued) Location and Number of MRI Procedures by General Hospital Service Area FY 2006 and FY 2007

Facility	Type of Providers	City	County	Type of		of MRI	Days/Hours of Operation
	Providers			Equipment	2006	2007	2007
General H	Iospital Serv	ice Area 3			72,280	76,703	
Central Miss. Diagnostics	FS	Jackson	Hinds	F	2,567	2,609	M-F, 40 Hrs.
Central Miss. Medical Center	Н	Jackson	Hinds	F(1) M(1)	6,712	6,127	M-F, 90 Hrs.
HRG -Jefferson Davis Comm. Hospital ³	MP	Prentiss	Jeff Davis	M	349	233	Thp.m., 4 Hrs.
Hardy Wilson Hospital	Н	Hazlehurst	Copiah	M	698	775	Sat., 12 Hrs.
King's Daughters Medical Center	Н	Brookhaven	Lincoln	M	1,142	1,445	M-F, 40 Hrs.
Kosciusko Medical Clinic	FS	Kosciusko	Attala	F	2,211	2,495	M-F, 40 Hrs.
Madison Medical Imaging, LLC	FS	Madison	Madison	F	0	931	M-F, 40 Hrs.
Madison Radiological Group, LLC	FS	Madison	Madison	F	0	273	M-F, 40 Hrs.
Magee General Hospital	Н	Magee	Simpson	F	937	969	Tu Th., 8 Hrs.
Miss. Baptist Medical Center	Н	Jackson	Hinds	F(3)/M(1)	9,912	8,269	M-F, Sat., 144 Hrs.
Miss. Diagnostic Imaging Center	FS	Flowood	Rankin	F(2)	6,421	5,806	M-F, 100 Hrs.
Miss. Sports Medicine & Orthopedic	FS	Jackson	Hinds	F(2)	3,444	3,310	M-F, 90 Hrs.
Monfort Jones Memorial Hospital ⁴	Н	Kosciusko	Attala		305	347	M-F, 10 Hrs.
Open MRI of Jackson	FS	Flowood	Rankin	F	1,637	1,654	M-F, 40 Hrs.
Rankin Medical Center	Н	Brandon	Rankin	M	1,800	1,551	M-F, 40 Hrs.
Ridgeland Diagnostic Center	FS	Ridgeland	Madison	M	364	367	M & Th, 8 Hrs.
River Oaks Hospital	Н	Flowood	Rankin	F	4,239	5,195	M-F, 40 Hrs.
River Region Health System	Н	Vicksburg	Warren	F	3,419	3,318	M-F, 56 Hrs.
SE Lackey Memorial Hospital	Н	Forrest	Scott	M	417	573	W & F, 16 Hrs.
Scott Regional Hospital	Н	Morton	Scott	M	296	204	F-a.m., 4 Hrs.
Sharkey/Issaquena Hospital	Н	Rolling Fork	Sharkey	M	173	148	Tu., 4 Hrs. & W, 3 hrs.
Southern Diagnostic Imaging	FS	Flowood	Rankin	F	5,142	5,477	M-F, 55 Hrs.
SMI-Lawrence County Hospital ²	MP	Monticello	Lawrence	M	192	196	W, 4 Hrs.
SMI Leake Memorial Hospital ²	MP	Carthage	Leake	M	0	204	Tu., 4 Hrs.
SMI-Madison Specialty Clinic ²	MP	Canton	Madison	M	0	378	Tu. & Th., 8 Hrs.
SMI-Simpson General Hospital ²	MP	Mendenhall	Simpson	M	3	87	Tha.m., 4 Hrs.
St. Dominic Hospital	Н	Jackson	Hinds	F(2)/M(1)	10,600	11,783	M-F, 140 Hrs.
University Hospital & Clinics	Н	Jackson	Hinds	F(4)	8,510	11,029	M-F, 250 Hrs.
Vicksburg Diagnostic Imaging	FS	Vicksburg	Warren	M	790	950	M, Tu., & Th., 24 Hrs.
General H	Iospital Serv	ice Area 4			17,263	18,496	
H. C. Watkins Memorial Hospital	Н	Quitman	Clarke	M	256	293	F, 8 Hrs.
Laird Hospital	Н	Union	Newton	M	574	821	M,W, & F, 24 Hrs.
Neshoba General Hospital	Н	Philadelphia	Neshoba	M	1,745	1,542	TuSat., 35 Hrs.
Newton Regional Hospital	Н	Newton	Newton	M	299	212	M-a.m., 4 Hrs.
Orthopaedic Imaging Associates, LLC	FS	Meridian	Lauderdale	M	988	845	Tu. & Th., 19 Hrs.
Regional Medical Support Center, Inc. ⁵	FS	Meridian	Lauderdale	F(3)	7,021	7,535	M-F, 150 Hrs.
Rush Medical Group ⁶	FS	Meridian	Lauderdale	F(2)	6,380	7,248	M-F, 160 Hrs.

F – Fixed Unit

 $M-Mobile\ Unit$

Type of Providers: H-Hospital, FS-Freestanding, and MP-Mobile Provider

² Scott Medical Imaging is the approved service provider.

³ Hattiesburg Radiological Group is the approved service provider.
⁴ Monfort Jones Memorial Hospital shares a fixed unit with Kosciusko Medical Clinic.

⁵ Regional Medical Support Center, Inc. performs MRIs for Jeff Anderson Regional Medical Center, Riley Memorial Hospital, & Rush Foundation Hospital.

⁶ Rush Medical Group performs MRIs for Rush Foundation Hospital.

Table 11-5 (continued) Location and Number of MRI Procedures by General Hospital Service Area FY 2006 and FY 2007

	Type of Cut Type of		Type of	Number	of MRI		
Facility	Providers	City	County	Equipment	Proce		Days/Hours of Operation
Comment		<u> </u>		l * *	2006	2007	2007
	lospital Serv		1		7,011	7,019	
Natchez Community Hospital	Н	Natchez	Adams	M	393	-	N/A
Open Air of Miss Lou-Natchez Reg. M.C.	FS	Natchez	Adams	F(2)	3,247	3,455	M-F, 110 Hrs.
SMI - Walthall County Hospital ²	MP	Tylertown	Walthall	M	86	468	W, 4 Hrs.
Southwest MS Regional Medical Center	Н	McComb	Pike	F	3,285	3,096	M-F, 70 Hrs.
General H	lospital Serv	ice Area 6			36,662	37,759	
Forrest General Hospital	Н	Hattiesburg	Forrest	F(2)	7,008	7,390	M-F, 120 Hrs.
Hattiesburg Clinic, P.A.	FS	Hattiesburg	Forrest	F(2)	8,998	8,509	M-Su. & M-F-112 & 40 Hrs.
Open Air MRI of Laurel	FS	Laurel	Jones	F	4,138	5,300	M-F, 55 Hrs.
SMI - Marion General Hospital ²	MP	Columbia	Marion	M	25	359	Tu., 6 Hrs.
South Central Regional Medical Center	Н	Laurel	Jones	F	3,193	2,714	M-F, 10 Hrs.
Southern Bone & Joint Specialist, PA	FS	Hattiesburg	Forrest	F(2)	6,295	6,466	M-Sat., 140 Hrs.
Southern Medical Imaging	FS	Hattiesburg	Forrest	F	2,126	2,003	M-F, 40 Hrs.
Wayne County Hospital	Н	Waynesboro	Wayne	M	354	429	M-p.m., 4 Hrs.
Wesley Medical Center	Н	Hattiesburg	Lamar	F	4,525	4,589	M-F, 50 Hrs.
General H	lospital Serv	ice Area 7			34,483	36,994	
Biloxi Regional Medical Center	Н	Biloxi	Harrison	F	5,005	4,951	M-Sat., 50 Hrs.
Coastal County Imaging Services	FS	Gulfport	Harrison	F	98	1,414	M& F, 80 Hrs.
Garden Park Medical Center	Н	Gulfport	Harrison	F	1,569	1,488	M-F, 55 Hrs.
George County Hospital	Н	Lucedale	George	F	727	684	M-F, 40 Hrs.
Gulf Coast Medical Center	Н	Biloxi	Harrison	F	1,051	1,351	M-F, 40 Hrs.
Hancock Medical Center	Н	Bay St. Louis	Hancock	F	64	1,486	M-F, 40 Hrs.
Highland Community Hospital	Н	Picayune	Pearl River	M	370	805	M,F- 40 Hrs.
Memorial Hospital at Gulfport	Н	Gulfport	Harrison	F(2)	5,976	5,243	M-F, 155 Hrs.
Ocean Springs Hospital	Н	Ocean Springs	Jackson	F	3,888	2,845	M-F, 40 Hrs.
Open MRI - Cedar Lake	FS	Gulfport	Harrison	F	4,909	5,000	M-F, 40 Hrs.
Open MRI - Compass Site	FS	Gulfport	Harrison	F	4,709	5,269	M-F, 75 Hrs.
OMRI, Inc. dba Open MRI	MP	Ocean S./Pasg.	Jackson	M(2)	2,195	2,051	M-Th, Hrs. Vary
Singing River Hospital	Н	Pascagoula	Jackson	F(1) M(1)	3,922	4,407	M-F, 40 Hrs.
State Total					241,107	255,662	

F – Fixed Unit M – Mobile Unit

Sources: Applications for Renewal of Hospital License for Calendar Years 2008 and 2007; Fiscal Year 2006 and 2007 Annual Hospital Reports; FY 2007 MRI Utilization Survey

Type of Providers: H-Hospital, FS-Freestanding, and MP-Mobile Provider

² Scott Medical Imaging is the approved service provider.

104.03 Digital Subtraction Angiography (DSA)

Digital Subtraction Angiography (DSA) is a diagnostic imaging procedure that combines a digital processing unit with equipment similar to that used for standard fluoroscopic procedures. A radiopaque dye is injected into the patient; a computer then compares the preinjection and post-injection images and subtracts any interfering bone and tissue structures obscuring the arteries. The X-ray pictures are converted to a digital form, which can be electronically manipulated and stored. Through the electronic manipulation, the images can be enhanced and further refined to give detailed information about the patient's vascular anatomy without additional X-ray exposure.

In some cases, the use of DSA may eliminate the need for arterial catheterization, which many times carries a higher risk factor. Because the digital method is more sensitive to contrast materials, a lesser amount is generally needed in a given area, and intravenous injection of contrast may be sufficient. When required, intra-arterial injection can be done using less contrast per study.

Due to its relative safety and good patient acceptance, DSA may be performed on a repeat basis in cases where risk and cost of conventional angiography might otherwise preclude a series of follow-up studies. Such studies can provide valuable information regarding the natural history of a variety of vascular diseases and the long-term results of various therapeutic interventions. DSA also allows safer screening of the elderly, who have a high risk of cerebrovascular disease.

Most DSA studies can be performed in less than one hour and are appropriate as an outpatient procedure, whereas conventional angiography usually requires a hospital stay of one or two days. Twenty-eight hospitals in the state provide DSA and reported 61,567 procedures during 2007.

DSA equipment performs several types of procedures. These procedures include examination of the carotid arteries, intracranial arteries, renal arteries, aortic arch, and peripheral leg arteries. A variety of anatomical and functional studies of the heart and coronary arteries are also performed.

104.04 Positron Emission Tomography (PET)

Positron emission tomography (PET) is a minimally invasive imaging procedure in which positron-emitting radionuclides, produced either by a cyclotron or by a radio-pharmaceutical producing generator, and a gamma camera are used to create pictures of organ function rather than structure. PET scans provide physicians a crucial assessment of the ability of specific tissues to function normally.

PET can provide unique clinical information in an economically viable manner, resulting in a diagnostic accuracy that affects patient management. PET scans provide diagnostic and prognostic patient information regarding cognitive disorders; for example, identifying the differences between Alzheimer's, Parkinson's, dementia, depression, cerebral disorders, and mild memory loss. PET scans also provide information regarding psychiatric disease, brain tumors, epilepsy, cardiovascular disease, movement disorders, and ataxia. Research shows that clinical PET may obviate the need for other imaging procedures.

PET installations generally take one of two forms: a scanner using only generator-produced tracers (basic PET unit) or a scanner with a cyclotron (enhanced PET unit). The rubidium-82 is the only generator approved by the FDA to produce radiopharmaceuticals. Rubidium limits PET services to cardiac perfusion imaging.

A PET scanner supported by a cyclotron can provide the capabilities for imaging a broader range of PET services, such as oncology, neurology, and cardiology. Manufacturers of PET equipment are providing more user-friendly cyclotrons, radiopharmaceutical delivery systems, and scanners which have drastically reduced personnel and maintenance requirements. These changes have made the cost of PET studies comparable to those of other high-technology studies.

Table 11-6 presents the location, type (fixed or mobile), and utilization of PET equipment throughout the state in 2007.

105 Extracorporeal Shock Wave Lithotripsy (ESWL)

The lithotripter is a medical device which disintegrates kidney or biliary stones (gallstones) by using shock waves. ESWL treatment is noninvasive and therefore avoids surgical intervention. The FDA has approved ESWL for the treatment of kidney stones, but has not approved an ESWL machine for the treatment of biliary stones. Mississippi no longer requires a Certificate of Need for this service as of July 1, 2006.

Thirty-five Mississippi hospitals and three free-standing facilities provided 4,118 ESWL procedures during FY 2007. Table 11-7 presents the location, type (fixed or mobile), and utilization of ESWL equipment by facility by hospital service areas.

106 Cardiac Catheterization

Cardiac catheterization, predominately a diagnostic tool that is an integral part of cardiac evaluation, brings together two disciplines: cardiac catheterization (the evaluation of cardiac function) and angiography (X-ray demonstration of cardiac anatomy). Cardiac catheterization includes various therapeutic interventions: dilation of coronary obstructions by percutaneous transluminal coronary angioplasty (PTCA), acute lysis of coronary clots in evolving myocardial infarctions by injection of intracoronary streptokinase, electrical ablation of abnormal conduction pathways, and closure of patent ductus arteriosus in infants.

Any facility performing diagnostic cardiac catheterizations without open-heart surgery capability must maintain formal referral agreements with a nearby facility to provide emergency cardiac services, including open-heart surgery. Such a facility must also delineate the steps it will take to ensure that high-risk or unstable patients are not catheterized in the facility. Additionally, a facility without open-heart surgery capability must document that more complex procedures are not performed in the facility. Such procedures include, but are not limited to: PTCA, transseptal puncture, transthoracic left ventricular puncture, and myocardial biopsy.

Note: Percutaneous Transluminal Coronary Angioplasty (PTCA) is an angiographic technique to improve myocardial blood flow by dilating focal atherosclerotic stenoses in coronary arteries. The technique consists of mechanically induced coronary vasodilation and recanalization. It is expected to result in the restoration of blood flow through segmentally diseased coronary

arteries. PTCA involves the passage of a balloon-tipped flexible catheter into a site of arterial narrowing. The balloon is inflated in situ to dilate and recanalize the obstructed vessel. Specially trained physicians perform the procedure on hospitalized patients with symptomatic coronary artery disease (CAD) who meet the required patient selection criteria.

Section 41-7-191(1)(d), Mississippi Code of 1972, as amended, requires Certificate of Need review for the establishment and/or offering of cardiac catheterization services if the proposed provider has not offered such services on a regular basis within 12 months prior to the time the services would be offered. Table 11-8 presents the utilization of cardiac catheterization services in 2007.

107 Open-Heart Surgery

Open-heart surgery, defined as any surgical procedure in which a heart-lung machine is used to maintain cardiopulmonary functioning, involves a number of procedures, including valve replacement, repair of cardiac defects, coronary bypass, heart transplantation, and artificial heart implant.

Section 41-7-191(1)(d), Mississippi Code of 1972, as amended, requires Certificate of Need review for the establishment and/or offering of open-heart surgery services if the proposed provider has not offered such services on a regular basis within 12 months prior to the time the services would be offered.

Table 11-9 presents the utilization of existing facilities. Map 11-3 in the criteria and standards section of this chapter shows the Cardiac Catheterization/Open-Heart Surgery Planning Areas (CC/OHSPAs) and the location of existing services.

Table 11- 6 Location and Number of PET Procedures by General Hospital Service Area FY 2007

Facility	Location	Type of Equipment	Number of PET Procedures					
General Hospital S	General Hospital Service Area 1							
Baptist Memorial Hospital - Golden Triangle	Columbus	M	435					
Baptist Memorial Hospital - North Miss	Oxford	F	469					
Grenada Diagnostics Radiology, LLC	Grenada	M	314					
Magnolia Regional Health Center	Corinth	M	417					
North Miss Medical Center	Tupelo	M	1,920					
TIC at Gloster Creek Village	Tupelo	M	60					
General Hospital S	ervice Area 2		453					
Baptist Memorial Hospital - DeSoto	Southhaven	M	270					
Greenwood Leflore Hospital	Greenwood	M	183					
General Hospital S	ervice Area 3		3,524					
Central Miss Medical Center	Jackson	F	572					
Miss Baptist Medical Center	Jackson	F	1,642					
St. Dominic Hospital	Jackson	F	298					
University Hospital & Clinics	Jackson	F	1,012					
General Hospital S	ervice Area 4		325					
Jeff Anderson Regional Medical Center	Meridan	M	325					
General Hospital S	ervice Area 5		154					
Natchez Regional Medical Center	Natchez	M	154					
General Hospital S	ervice Area 6	•	1,546					
Hattiesburg Clinic, P.A.	Hattiesburg	M	375					
South Central Regional Medical Center	Laurel	F	526					
Wesley Medical Center	Hattiesburg	F	645					
General Hospital S	ervice Area 7		1,067					
Biloxi Regional Medical Center	Biloxi	M	81					
Garden Park Medical Center	Gulfport	M	36					
Memorial Hospital at Gulfport	Gulfport	M	479					
Ocean Springs Hospital	Ocean Springs	M	87					
Singing River Hospital	Pascagoula	M	384					
State Total			10,684					

F – Fixed Unit; M – Mobile Unit

Sources: Applications for Renewal of Hospital License for Calendar Year 2008, Fiscal Year 2007 Annual Hospital Report, and 2007 Freestanding PET Survey

Table 11 - 7
Extracorporeal Shock Wave Lithotripsy Utilization
by General Hospital Service Area
FY 2007

	2007	Type of	Renal
Facility	County	Equipment	Procedures
General Hospital Servi	ice Area 1	Equipment	1,089
Baptist Memorial Hospital - Booneville	Prentiss	M	0
Baptist Memorial Hospital - Golden Triangle	Lowndes	M	80
Baptist Memorial Hospital - North Miss	Lafayette	M	209
Baptist Memorial Hospital - Union County	Union	M	64
Magnolia Regional Health Center	Alcorn	M	51
North Miss Ambulatory Surgery Center	Lee	M	163
North Miss Medical Center	Lee	F	331
Oktibbeha County Hospital	Oktibbeha	M	183
Tri-Lakes Medical Center	Panola	M	8
General Hospital Servi			161
Baptist Memorial Hospital - DeSoto	DeSoto	M	0
Bolivar Medical Center	Bolivar	M	20
Delta Regional Medical Center	Washington	M	89
Greenwood Leflore Hospital	Leflore	M	52
Northwest Miss Regional Medical Center	Coahoma	M	0
General Hospital Servi			1,351
Central Miss Medical Center	Hinds	M	122
King's Daughters Medical Center - Brookhaven	Lincoln	M	447
Miss Baptist Medical Center	Hinds	M	331
River Oaks Hospital	Rankin	M	17
River Region Health System	Warren	M	328
St. Dominic Hospital	Hinds	M	90
University Hospital & Clinics	Hinds	M	16
General Hospital Servi	ice Area 4		210
Jeff Anderson Regional Medical Center	Lauderdale	M	109
Riley Memorial Hospital	Lauderdale	M	12
Rush Foundation Hospital	Lauderdale	M	89
General Hospital Servi	ice Area 5		67
Natchez Community Hospital	Adams	M	19
Southwest Miss Regional Medical Center	Pike	F	48
General Hospital Servi	ce Area 6		943
Forrest General Hospital	Forrest	M	288
Hattiesburg Clinic, P.A.	Forrest	M	478
South Central Regional Medical Center	Jones	M	59
Wesley Medical Center	Lamar	M	118
General Hospital Servi	ice Area 7		297
Biloxi Regional Medical Center	Harrison	2M	11
Garden Park Medical Center	Harrison	M	0
Gulf Coast Medical Center	Harrison	M	0
Hancock Medical Center	Hancock	M	9
Memorial Hospital at Gulfport	Harrison	2F	117
Ocean Springs Surgical and Endoscopy Center	Jackson	M	11
Ocean Springs Hospital	Jackson	M	51
Singing River Hospital	Jackson	M	98
State Total			4,118

Table 11 - 8
Cardiac Catheterizations by Facility and Type
by Cardiac Catherization/Open Heart Planning Area (CC/OHSPA)
FY 2006 and FY 2007

F 1 2000 and F 1 2007									
					ediatric				
		Total Adult	Procedures		dures		Procedures	# Labs	
Facility	County	2006	2007	2006	2007	2006	2007	2007	
CC/OHSPA 1		12,655	12,206	0	0	605	565	10	
BMH-Golden Triangle	Lowndes	2,022	2,444	0	0	0	157	1	
BMH-North Mississippi	Lafayette	1,099	1,100	0	0	242	248	2	
Grenada Lake Medical Center*	Grenada	243	228	0	0	0	0	1	
Magnolia Regional Health Center*	Alcorn	1,090	1,041	0	0	203	0	2	
North Mississippi Medical Center	Lee	8,201	7,393	0	0	160	160	4	
CC/OHSPA 2		2,548	2,527	0	0	479	683	6	
BMH-DeSoto	DeSoto	997	1,149	0	0	440	603	2	
Delta Regional Medical Center	Washington	858	800	0	0	39	80	2	
Greenwood Leflore Hospital	Leflore	0	0	0	0	0	0	1	
NW Mississippi Regional Med Center*	Coahoma	693	578	0	0	0	0	1	
CC/OHSPA 3		13,089	13,025	432	558	3,420	3,476	18	
Central Mississippi Medical Center	Hinds	658	464	0	0	269	144	2	
Mississippi Baptist Medical Center	Hinds	5,378	4,916	0	0	1,683	1,582	4	
Rankin Cardiology Center*•	Rankin	52	214	0	0	0	0	1	
River Region Health System	Warren	1,742	2,100	0	0	300	480	3	
St. Dominic-Jackson Memorial Hospital	Hinds	2,269	2,388	0	0	747	903	4	
University Hospital & Clinics	Hinds	2,990	2,943	432	558	421	367	4	
CC/OHSPA 4		1,531	2,154	0	0	912	968	5	
Jeff Anderson Medical Center	Lauderdale	1,268	1,260	0	0	637	696	3	
Riley Hospital*	Lauderdale	n/a	149	0	0	n/a	20	0	
Rush Foundation Hospital	Lauderdale	263	745	0	0	275	252	2	
CC/OHSPA 5		1,841	1,280	0	0	499	489	4	
Natchez Regional Medical Center*	Adams	457	20	0	0	0	1	1	
SW Miss Regional Medical Center	Pike	1,384	1,260	0	0	499	488	3	
CC/OHSPA 6		3,848	3,088	0	0	1,473	1,276	7	
Forrest General Hospital	Forrest	2,261	2,020	0	0	1,075	867	4	
South Central Regional Medical Center*	Jones	570	0	0	0	0	0	1	
Wesley Medical Center	Lamar	1,017	1,068	0	0	398	409	2	
CC/OHSPA 7		5,274	5,494	0	0	2,694	3,364	9	
Biloxi Regional Medical Center*	Harrison	122	235	0	0	0	0	1	
Memorial Hospital at Gulfport	Harrison	2,975	2,975	0	0	2,137	2,299	4	
Ocean Springs Hospital	Jackson	1,015	1,073	0	0	0	480	2	
Singing River Hospital	Jackson	1,162	1,211	0	0	557	585	2	
State Total		40,786	39,774	432	558	10,082	10,821	59	

^{*}Diagnostic Catheterizations only

Sources: Applications for Renewal of Hospital License for Calendar Years 2007 and 2008, and Fiscal Years 2006 and 2007 Annual Hospital Reports

[•]Provides Diagnostic Cardiac Catheterizations for Rankin Medical Center, Women's Hospital, and River Oaks Hospital patients, at River Oaks Hospital Campus

Table 11 - 9
Number of Open-Heart Surgeries by Facility and Type
By Cardiac Catheterization/Open Heart Surgery Planning Area (CC/OHSPA)
FY 2006 and FY 2007

		Number of A Heart Pro	cedures	Number of Open-Heart	Procedures	Heart Procedures (Excluding Open- Heart)		
Facility	County	2006	2007	2006	2007	2006	2007	
CC/OHSPA 1		1,055	975	0	0	0	0	
BMH-Golden Triangle	Lowndes	54	75	0	0	0	0	
BMH-North Mississippi	Lafayette	89	91	0	0	0	0	
Magnolia Regional Medical Center	Alcorn	CON	CON	-	-	-	-	
North Miss Medical Center	Lee	912	809	0	0	0	0	
CC/OHSPA 2		291	262	0	0	0	0	
Baptist Memorial Hospital - DeSoto	DeSoto	227	193	0	0	0	0	
Delta Regional Medical Center	Washington	64	69	0	0	0	0	
CC/OHSPA 3		826	727	102	117	16	16	
Central Miss Medical Center	Hinds	88	66	0	0	0	0	
Miss Baptist Medical Center	Hinds	257	231	0	0	0	0	
River Region Health System	Warren	42	48	0	0	0	0	
St. Dominic Hospital	Hinds	311	264	0	0	0	0	
University Hospital & Clinics	Hinds	128	118	102	117	16	16	
CC/OHSPA 4		260	204	0	0	0	0	
Jeff Anderson Medical Center	Lauderdale	164	154	0	0	0	0	
Rush Foundation Hospital	Lauderdale	96	50	0	0	0	0	
CC/OHSPA 5		205	154	0	0	0	0	
Southwest Miss Regional Med Center	Pike	205	154	0	0	0	0	
CC/OHSPA 6		641	671	0	0	0	0	
Forrest General Hospital	Forrest	517	534	0	0	0	0	
Wesley Medical Center	Lamar	124	137	0	0	0	0	
CC/OHSPA 7		360	295	0	0	0	0	
Memorial Hospital at Gulfport	Harrison	248	253	0	0	0	0	
Ocean Springs Hospital	Jackson	52	13	0	0	0	0	
Singing River Hospital	Jackson	60	29	0	0	0	0	
State Total		3,638	3,288	102	117	16	16	

Sources: Applications for Renewal of Hospital License for Calendar Years 2007 and 2008, and Fiscal Years 2006 and 2007 Annual Hospital Reports

CERTIFICATE OF NEED CRITERIA AND STANDARDS FOR ACUTE CARE

108 Certificate of Need Criteria and Standards for General Acute Care

Note: Should the Mississippi State Department of Health receive a Certificate of Need application regarding the acquisition and/or otherwise control of major medical equipment or the provision of a service for which specific CON criteria and standards have not been adopted, the application shall be deferred until the Department of Health has developed and adopted CON criteria and standards. If the Department has not developed CON criteria and standards within 180 days of receiving a CON application, the application will be reviewed using the general CON review criteria and standards presented in the *Mississippi Certificate of Need Review Manual* and all adopted rules, procedures, and plans of the Mississippi State Department of Health.

108.01 Policy Statement Regarding Certificate of Need Applications for General Acute Care Hospitals and General Acute Care Beds

- 1. <u>Acute Care Hospital Need Methodology</u>: With the exception of psychiatric, chemical dependency, and rehabilitation hospitals, the Mississippi State Department of Health (MSDH) will use the following methodologies to project the need for general acute care hospitals:
 - a. **Counties Without a Hospital** The MSDH shall determine hospital need by multiplying the state's average annual occupied beds (1.72 in FY 2007) per 1,000 population by the estimated 2010 county population to determine the number of beds the population could utilize. A hospital with a maximum of 100 beds may be considered for approval if: (a) the number of beds needed is 100 or more; (b) there is strong community support for a hospital; and (c) a hospital can be determined to be economically feasible.
 - b. **Counties With Existing Hospitals** The MSDH shall use the following formula to determine the need for an additional hospital in a county with an existing hospital:

$$ADC + K(\sqrt{ADC})$$

Where: ADC = Average Daily Census

K = Confidence Factor of 2.57

The formula is calculated for each facility within a given General Hospital Service Area (GHSA); then beds available and beds needed under the statistical application of the formula are totaled and subtracted to determine bed need or excess within each GHSA. Map 11-2 delineates the GHSAs. The MSDH may consider approval of a hospital with a maximum of 100 beds if: (a) the number of beds needed is 100 or more; (b) there is strong community support for a hospital; and (c) a hospital can be determined to be economically feasible.

2. Need in Counties Without a Hospital: Seven counties in Mississippi do not have a hospital: Amite, Benton, Carroll, Issaquena, Itawamba, Kemper, and Tunica. Most of these counties do not have a sufficient population base to indicate a potential need for the establishment of a hospital, and all appear to receive sufficient inpatient acute care services from hospitals in adjoining counties.

- 3. <u>Expedited Review</u>: The MSDH may consider an expedited review for Certificate of Need applications that address only license code deficiencies, project cost overruns, and relocation of facilities or services.
- 4. <u>Capital Expenditure</u>: For the purposes of Certificate of Need review, transactions which are separated in time but planned to be undertaken within 12 months of each other and which are components of an overall long-range plan to meet patient care objectives shall be reviewed in their entirety without regard to their timing. For the purposes of this policy, the governing board of the facility must have duly adopted the long-range plan at least 12 months prior to the submission of the CON application.
- 5. No health care facility shall be authorized to add any beds or convert any beds to another category of beds without a Certificate of Need.
- 6. If a health care facility has voluntarily delicensed some of its existing bed complement, it may later relicense some or all of its delicensed beds without the necessity of having to acquire a Certificate of Need. The Department of Health shall maintain a record of the delicensing health care facility and its voluntarily delicensed beds and continue counting those beds as part of the state's total bed count for health care planning purposes.

108.02 Certificate of Need Criteria and Standards for the Establishment of a General Acute Care Hospital

The Mississippi State Department of Health (MSDH) will review applications for a Certificate of Need to construct, develop, or otherwise establish a new hospital under the applicable statutory requirements of Sections 41-7-173, 41-7-191, and 41-7-193, Mississippi Code of 1972, as amended. The MSDH will also review applications for Certificate of Need according to the general criteria listed in the *Mississippi Certificate of Need Review Manual*; all adopted rules, procedures, and plans of the MSDH; and the specific criteria and standards listed below.

- 1. Need Criterion: The applicant shall document a need for a general acute care hospital using the appropriate need methodology as presented in this section of the Plan. In addition, the applicant must meet the other conditions set forth in the need methodology.
- 2. The application shall document that the applicant will provide a "reasonable amount" of indigent/charity care as described in Chapter I of this *Plan*.

108.03 Certificate of Need Criteria and Standards for Construction, Renovation, Expansion, Capital Improvements, Replacement of Health Care Facilities, and Addition of Hospital Beds

The Mississippi State Department of Health (MSDH) will review applications for a Certificate of Need for the addition of beds to a health care facility and projects for construction, renovation, expansion, or capital improvement involving a capital expenditure in excess of \$2,000,000 under the applicable statutory requirements of Sections 41-7-173, 41-7-191, and 41-7-193, Mississippi Code of 1972, as amended. The MSDH will also review applications for Certificate of Need according to the general criteria listed in the *Mississippi Certificate of Need*

Review Manual; all adopted rules, procedures, and plans of the MSDH; and the specific criteria and standards listed below.

The construction, development, or other establishment of a new health care facility, the replacement and/or relocation of a health care facility or portion thereof, and changes of ownership of existing health care facilities are reviewable regardless of capital expenditure.

1. Need Criterion:

- a. **Projects which do not involve the addition of any acute care beds**: The applicant shall document the need for the proposed project. Documentation may consist of, but is not limited to, citing of licensure or regulatory code deficiencies, institutional long-term plans (duly adopted by the governing board), recommendations made by consultant firms, and deficiencies cited by accreditation agencies (JCAHO, CAP, etc.). In addition, for projects which involve construction, renovation, or expansion of emergency department facilities, the applicant shall include a statement indicating whether the hospital will participate in the statewide trauma system and describe the level of participation, if any.
- b. **Projects which involve the addition of beds**: The applicant shall document the need for the proposed project. In addition to the documentation required as stated in Need Criterion (1)(a), the applicant shall document that the facility in question has maintained an occupancy rate of at least 70 percent for the most recent two (2) years.
- 2. <u>Bed Service Transfer/Reallocation/Relocation</u>: Applications proposing the transfer, reallocation, and/or relocation of a specific category or sub-category of bed/service from another facility as part of a renovation, expansion, or replacement project shall document that the applicant will meet all regulatory/licensure requirements for the type of bed/service being transferred/reallocated/relocated.
- 3. <u>Charity/Indigent Care</u>: The application shall affirm that the applicant will provide a "reasonable amount" of indigent/charity care as described in Chapter I of this *Plan*.
- 4. The application shall demonstrate that the cost of the proposed project, including equipment, is reasonable in comparison with the cost of similar projects in the state.
 - a. The applicant shall document that the cost per square foot (per bed if applicable) does not exceed the median construction costs, as determined by the MSDH, for similar projects in the state within the most recent 12-month period by more than 15 percent. The Glossary of this *Plan* provides the formulas to be used by MSDH staff in calculating the cost per square foot for construction and/or construction/renovation projects.
 - b. If equipment costs for the project exceed the median costs for equipment of similar quality by more than 15 percent, the applicant shall provide justification for the excessive costs. The median costs shall be based on projects submitted during the most recent sixmonth period and/or estimated prices provided by acceptable vendors.
- 5. The applicant shall specify the floor areas and space requirements, including the following factors:
 - a. The gross square footage of the proposed project in comparison to state and national norms for similar projects.

- b. The architectural design of the existing facility if it places restraints on the proposed project.
- c. Special considerations due to local conditions.
- 6. If the cost of the proposed renovation or expansion project exceeds 85 percent of the cost of a replacement facility, the applicant shall document their justification for rejecting the option of replacing said facility.
- 7. The applicant shall document the need for a specific service (i.e. perinatal, ambulatory care, psychiatric, etc.) using the appropriate service specific criteria as presented in this and other sections of the *Plan*.

Alcorn DeSoto Marshall Benton Tisho Tunica Prentiss Tippah Union Panola Lafayette Itawamba 1 Pontotoc Coahoma Yalobusha Quitman Bolivar Monroe Calhoun Chickasaw Tallahatchie Grenada Clay Webster Carroll Montgomery Washington Oktibbeha Leflore, 2 Sunflower Lowndes Noxubee Humphreys Winston Attala Holmes Issaquena Leake Kemper Neshoba Madison Sharkey Warren Scott Newton Lauderdale Hinds 4 3 Smith Jasper Clarke Rankin Claiborne Copiah Simpson Jefferson Wayne Covington Jones Lawrence Lincoln 6 Franklin Jefferson Davis Lamar Forrest Greene Perry Amite Pike Marion 5 Wilkinson Walthall George Pearl River Mississippi Department of Health Source: Harrison Jackson Hancock

Map 11- 2 General Hospital Service Areas

108.04 Certificate of Need Criteria and Standards for Swing-Bed Services

The Mississippi State Department of Health will review applications for a Certificate of Need (CON) to establish swing-bed services under the applicable statutory requirements of Sections 41-7-173, 41-7-191, and 41-7-193, Mississippi Code of 1972, as amended. The MSDH will also review applications for CON according to the general criteria listed in the *Mississippi Certificate of Need Review Manual*; all adopted rules, procedures, and plans of the MSDH; and the specific criteria and standards listed below.

- 1. Need Criterion: The application shall document that the hospital will meet all federal regulations regarding the swing-bed concept. However, a hospital may have more licensed beds or a higher average daily census (ADC) than the maximum number specified in federal regulations for participation in the swing-bed program.
- 2. The applicant shall provide a copy of the Resolution adopted by its governing board approving the proposed participation.
- 3. If the applicant proposes to operate and staff more than the maximum number of beds specified in federal regulations for participation in the swing-bed program, the application shall give written assurance that only private pay patients will receive swing-bed services.
- 4. The application shall affirm that upon receiving CON approval and meeting all federal requirements for participation in the swing-bed program, the applicant shall render services provided under the swing-bed concept to any patient eligible for Medicare (Title XVIII of the Social Security Act) who is certified by a physician to need such services.
- 5. The application shall affirm that upon receiving CON approval and meeting all federal requirements for participation in the swing-bed program, the applicant shall not permit any patient who is eligible for both Medicaid and Medicare or is eligible only for Medicaid to stay in the swing-beds of a hospital for more than 30 days per admission unless the hospital receives prior approval for such patient from the Division of Medicaid.
- 6. The application shall affirm that if the hospital has more licensed beds or a higher average daily census than the maximum number specified in federal regulations for participation in the swing-bed program, the applicant will develop a procedure to ensure that, before a patient is allowed to stay in the swing-beds of the hospital, there are no vacant nursing home beds available within a 50-mile radius (geographic area) of the hospital. The applicant shall also affirm that if the hospital has a patient staying in the swing-beds of the hospital and the hospital receives notice from a nursing home located within a 50-mile radius that there is a vacant bed available for that patient, the hospital shall transfer the swing-bed patient to the nursing home within five days, exclusive of holidays and weekends, unless the patient's physician certifies that the transfer is not medically appropriate.
- 7. The applicant shall provide copies of transfer agreements entered into with each nursing facility within the applicant's geographic area.
- 8. An applicant subject to the conditions stated in Criterion #5 shall affirm in the application that they will be subject to suspension from participation in the swing-bed program for a reasonable period of time by the Department of Health if the Department, after a hearing complying with due process, determines that the hospital has failed to comply with any of those requirements.

CERTIFICATE OF NEED CRITERIA AND STANDARDS FOR THERAPEUTIC RADIATION SERVICES

109 Certificate of Need Criteria and Standards for Therapeutic Radiation Services

Note: Should the Mississippi State Department of Health receive a Certificate of Need application regarding the acquisition and/or otherwise control of major medical equipment or the provision of a service for which specific CON criteria and standards have not been adopted, the application shall be deferred until the Department of Health has developed and adopted CON criteria and standards. If the Department has not developed CON criteria and standards within 180 days of receiving a CON application, the application will be reviewed using the general CON review criteria and standards presented in the *Mississippi Certificate of Need Review Manual* and all adopted rules, procedures, and plans of the Mississippi State Department of Health.

- 109.01 Policy Statement Regarding Certificate of Need Applications for the Acquisition or Otherwise Control of Therapeutic Radiation Equipment, and/or the Offering of Therapeutic Radiation Services (other than Stereotactic Radiosurgery)
- 1. <u>Service Areas</u>: The Mississippi State Department of Health shall determine the need for therapeutic radiation services/units/equipment by using the General Hospital Service Areas as presented in this chapter of the *Plan*. The MSDH shall determine the need for therapeutic radiation services/units/equipment within a given service area independently of all other service areas. Map 11-2 shows the General Hospital Service Areas.
- 2. Equipment to Population Ratio: The need for therapeutic radiation units (as defined) is determined to be one unit per 157,908 population (see methodology in this section of the *Plan*). The MSDH will consider out-of-state population in determining need only when the applicant submits adequate documentation acceptable to the Mississippi State Department of Health, such as valid patient origin studies.
- 3. <u>Limitation of New Services</u>: When the therapeutic radiation unit-to-population ratio reaches one to 157,908 in a given general hospital service area, no new therapeutic radiation services may be approved unless the utilization of all the existing machines in a given hospital service area averaged 8,000 treatments or 320 patients per year for the two most recent consecutive years as reported on the "Renewal of Hospital License and Annual Hospital Report." For the purposes of this policy Cesium-137 teletherapy units, Cobalt-60 teletherapy units designed for use at less than 80 cm SSD (source to skin distance), old betatrons and van de Graaf Generators, unsuitable for modern clinical use, shall not be counted in the inventory of therapeutic radiation units located in a hospital service area.
- 4. Expansion of Existing Services: The MSDH may consider a CON application for the acquisition or otherwise control of an additional therapeutic radiation unit by an existing provider of such services when the applicant's existing equipment has exceeded the expected level of patient service, i.e., 320 patients per year or 8,000 treatments per year for the two most recent consecutive years as reported on the facility's "Renewal of Hospital License and Annual Hospital Report."
- 5. <u>Equipment Designated for Backup</u>: Therapeutic radiation equipment designated by an applicant as "backup" equipment shall not be counted in the inventory for CON purposes.

- Any treatments performed on the "backup" equipment shall be attributed to the primary equipment for CON purposes.
- 6. <u>Definition of a Treatment</u>: For health planning and CON purposes a patient "treatment" is defined as one individual receiving radiation therapy during a visit to a facility which provides megavoltage radiation therapy regardless of the complexity of the treatment or the number of "fields" treated during the visit.
- 7. <u>Use of Equipment or Provision of Service</u>: Before the equipment or service can be utilized or provided, the applicant desiring to provide the therapeutic radiation equipment or service shall have CON approval or written evidence that the equipment or service is exempt from CON approval, as determined by the Mississippi State Department of Health.
 - 109.02 Certificate of Need Criteria and Standards for the Acquisition or Otherwise Control of Therapeutic Radiation Equipment and/or the Offering of Therapeutic Radiation Services (other than Stereotactic Radiosurgery)

The Mississippi State Department of Health will review Certificate of Need applications for the acquisition or otherwise control of therapeutic radiation equipment and/or the offering of therapeutic radiation services under the applicable statutory requirements of Sections 41-7-173, 41-7-191, and 41-7-193, Mississippi Code of 1972, as amended. The MSDH will also review applications for Certificate of Need according to the general criteria listed in the *Mississippi Certificate of Need Review Manual*; all adopted rules, procedures, and plans of the Mississippi State Department of Health; and the specific criteria and standards listed below.

The acquisition or otherwise control of therapeutic radiation equipment is reviewable if the equipment cost exceeds \$1,500,000. The offering of therapeutic radiation services is reviewable if the proposed provider has not provided those services on a regular basis within the period of twelve (12) months prior to the time such services would be offered.

- 1. Need Criterion: The applicant shall document a need for therapeutic radiation equipment/service by complying with any one of the following methodologies:
 - a. the need methodology as presented in this section of the *Plan*;
 - b. demonstrating that all existing machines in the service area in question have averaged 8,000 treatments per year or all machines have treated an average of 320 patients per year for the two most recent consecutive years; or
 - c. demonstrating that the applicant's existing therapeutic equipment has exceeded the expected level of patients service, i.e. 320 patients per year/unit, or 8,000 treatments per year/unit for the most recent 24-month period.; or
- 2. The applicant must document that access to diagnostic X-ray, CT scan, and ultrasound services is readily available within 15 minutes normal driving time of the therapeutic radiation unit's location.
- 3. An applicant shall document the following:

- a. The service will have, at a minimum, the following full-time dedicated staff:
 - i. One board-certified radiation oncologist-in-chief
 - ii. One dosimetrist
 - iii. One certified radiation therapy technologist certified by the American Registry of Radiation Technologists
 - iv. One registered nurse
- b. The service will have, at a minimum, access to a radiation physicist certified or eligible for certification by the American Board of Radiology.

Note: One individual may act in several capacities. However, the application shall affirm that when a staff person acts in more than one capacity, that staff person shall meet, at a minimum, the requirements for each of the positions they fill.

- 4. The applicant shall affirm that access will be available as needed to brachytherapy staff, treatment aides, social workers, dietitians, and physical therapists.
- 5. Applicants shall document that all physicians who are responsible for therapeutic radiation services in a facility, including the radiation oncologist-in-chief, shall reside within 60 minutes normal driving time of the facility.
- 6. The application shall affirm that the applicant will have access to a modern simulator capable of precisely producing the geometric relationships of the treatment equipment to a patient. This simulator must produce high quality diagnostic radiographs. The applicant shall also affirm that the following conditions will be met as regards the use of the simulator:
 - a. If the simulator is located at a site other than where the therapeutic radiation equipment is located, protocols will be established which will guarantee that the radiation oncologist who performs the patient's simulation will also be the same radiation oncologist who performs the treatments on the patient.
 - b. If the simulator uses fluoroscopy, protocols will be established to ensure that the personnel performing the fluoroscopy have received appropriate training in the required techniques related to simulation procedures.

Note: X-rays produced by diagnostic X-ray equipment and photon beams produced by megavoltage therapy units are unsuitable for precise imaging of anatomic structures within the treatment volume and do not adequately substitute for a simulator.

7. The application shall affirm that the applicant will have access to a computerized treatment planning system with the capability of simulation of multiple external beams, display isodose distributions in more than one plane, and perform dose calculations for brachytherapy implants.

Note: It is highly desirable that the system have the capability of performing CT based treatment planning.

- 8. The applicant shall affirm that all treatments will be under the control of a board certified or board eligible radiation oncologist.
- 9. The applicant shall affirm that the proposed site, plans, and equipment shall receive approval from the MSDH Division of Radiological Health before service begins.
- 10. The application shall affirm that the applicant will establish a quality assurance program for the service, as follows:
 - a. The therapeutic radiation program shall meet, at a minimum, the physical aspects of quality assurance guidelines established by the American College of Radiology (ACR) within 12 months of initiation of the service.
 - b. The service shall establish a quality assurance program which meets, at a minimum, the standards established by the American College of Radiology.
- 11. The applicant shall affirm understanding and agreement that failure to comply with criterion #10 (a) and (b) may result in revocation of the CON (after due process) and subsequent termination of authority to provide therapeutic radiation services.

109.02.01 Therapeutic Radiation Equipment/Service Need Methodology

- 1. Treatment/Patient Load: A realistic treatment/patient load for a therapeutic radiation unit is 8,000 treatments or 320 patients per year.
- 2. Incidence of Cancer: The American Cancer Society (ACS) estimates that Mississippi will experience 13,400 new cancer cases in 2007 (excluding basal and squamous cell skin cancers and in-situ carcinomas except urinary bladder cancer). Based on a population of 2,975,551 (year 2010) as estimated by the Center for Policy Research and Planning, the cancer rate of Mississippi is 4.50 cases per 1,000 population.
- 3. Patients to Receive Treatment: The number of cancer patients expected to receive therapeutic radiation treatment is set at 45 percent.
- 4. Population to Equipment Ratio: Using the above stated data, a population of 100,000 will generate 450 new cancer cases each year. Assuming that 45 percent will receive radiation therapy, a population of 157,908 will generate approximately 320 patients who will require radiation therapy. Therefore, a population of 157,908 will generate a need for one therapeutic radiation unit.

109.02.02 Therapeutic Radiation Equipment Need Determination Formula

1. Project annual number of cancer patients.

General Hospital Service 4.50 cases*

Area Population X = 1,000 population = New Cancer Cases

*Mississippi cancer incidence rate

2. Project the annual number of radiation therapy patients.

New Cancer Cases X 45% = Patients Who Will Likely Require Radiation Therapy

3. Estimate number of treatments to be performed annually.

Radiation Therapy Patients X 25 Treatments per Patient (Avg.) = Estimated Number of Treatments

4. Project number of megavoltage radiation therapy units needed.

<u>Est. # of Treatments</u> = Projected Number of Units Needed 8,000 Treatments per Unit

5. Determine unmet need (if any)Projected Number of Units Needed — Number of Existing Units = Number of Units Required (Excess)

109.03 Policy Statement Regarding Certificate of Need Applications for the Acquisition or Otherwise Control of Stereotactic Radiosurgery Equipment and/or the Offering of Stereotactic Radiosurgery.

- 1. <u>Service Areas:</u> The Mississippi State Department of Health shall determine the need for stereotactic radiosurgery services/units/equipment by using the actual stereotactic radiosurgery provider's service area.
- 2. Equipment to Population Ratio: The need for stereotactic radiosurgery units is determined to be the same as for radiotherapy, for 2007, a population of 157,908. The therapeutic radiation need determination formula is outlined in Section 109.02.02 above.
- 3. Accessibility: Nothing contained in these CON criteria and standards shall preclude the University of Mississippi School of Medicine from acquiring and operating stereotactic radiosurgery equipment, provided the acquisition and use of such equipment is justified by the School's teaching and/or research mission. However, the requirements listed under the section regarding the granting of "appropriate scope of privileges for access to the stereotactic radiosurgery equipment to any qualified physician" must be met.
- 4. Expansion of Existing Services: The MSDH may consider a CON application for the acquisition or otherwise control of an additional stereotactic radiosurgery unit by an existing provider of such services when the applicant's existing equipment has exceeded the expected level of patient service, i.e., 900 treatments per year for the two most recent consecutive years as reported on the facility's "Renewal of Hospital License and Annual Hospital Report."
- Facilities requesting approval to add stereotactic radiosurgery services should have an
 established neurosurgery program and must be able to demonstrate previous radiosurgery
 service experience.
- 6. All stereotactic radiosurgery services should have written procedures and policies for discharge planning and follow-up care for the patient and family as part of the institution's overall discharge planning program.

- 7. All stereotactic radiosurgery services should have established protocols for referring physicians to assure adequate post-operative diagnostic evaluation for radiosurgery patients.
- 8. The total cost of providing stereotactic radiosurgery services projected by prospective providers should be comparable to the cost of other similar services provided in the state.
- 9. The usual and customary charge to the patient for stereotactic radiosurgery should be commensurate with cost.

109.04 Certificate of Need Criteria and Standards for the Acquisition or Otherwise Control of Stereotactic Radiosurgery Equipment and/or the Offering of Stereotactic Radiosurgery

The Mississippi State Department of Health will review Certificate of Need applications for the acquisition or otherwise control of stereotactic radiosurgery equipment and/or the offering of stereotactic radiosurgery services under the applicable statutory requirements of Sections 41-7-173, 41-7-191, and 41-7-193, Mississippi Code of 1972, as amended. The MSDH will also review applications for Certificate of Need according to the general criteria listed in the *Mississippi Certificate of Need Review Manual*; all adopted rules, procedures, and plans of the Mississippi State Department of Health; and the specific criteria and standards listed below.

The acquisition or otherwise control of stereotactic radiosurgery equipment is reviewable if the equipment cost exceeds \$1,500,000. The offering of stereotactic radiosurgery services is reviewable if the proposed provider has not provided those services on a regular basis within the period of twelve (12) months prior to the time such services would be offered.

1. Need Criterion: The applicant shall document a need for stereotactic radiosurgery equipment/service by reasonably projecting that the proposed new service will perform at least 900 stereotactic radiosurgery treatments in the third year of operation. No additional new stereotactic radiosurgery services should be approved unless the number of stereotactic radiosurgery treatments performed with existing units in the state average 900 treatments or more per year.

2. Staffing:

- a. The radiosurgery programs must be established under the medical direction of two codirectors, one with specialty training and board certification in neurosurgery and the other with specialty training and board certification in radiation oncology, with experience in all phases of stereotactic radiosurgery.
- b. In addition to the medical co-directors, all stereotactic radiosurgery programs should have a radiation physicist who is certified in radiology, or who holds an advanced degree in physics with two to three years experience working under the direction of a radiation oncologist, and a registered nurse present for each stereotactic radiosurgery performed.
- c. The applicant shall document that the governing body of the entity offering stereotactic radiosurgery services will grant an appropriate scope of privileges for access to the stereotactic radiosurgery equipment to any qualified physician who applies for privileges. For the purpose of this criterion, "Qualified Physician" means a doctor of medicine or

osteopathic medicine licensed by the State of Mississippi who possesses training in stereotactic radiosurgery and other qualifications established by the governing body.

3. Equipment:

- a. Facilities providing stereotactic radiosurgery services should have dosimetry and calibration equipment and a computer with the appropriate software for performing stereotactic radiosurgery.
- b. The facility providing stereotactic radiosurgery services should also have access to magnetic resonance imaging, computed tomography, and angiography services.

CERTIFICATE OF NEED CRITERIA AND STANDARDS FOR DIAGNOSTIC IMAGING SERVICES

110 Certificate of Need Criteria and Standards for Diagnostic Imaging Services

Note: Should the Mississippi State Department of Health receive a Certificate of Need application regarding the acquisition and/or otherwise control of major medical equipment or the provision of a service for which specific CON criteria and standards have not been adopted, the application shall be deferred until the Department of Health has developed and adopted CON criteria and standards. If the Department has not developed CON criteria and standards within 180 days of receiving a CON application, the application will be reviewed using the general CON review criteria and standards presented in the *Mississippi Certificate of Need Review Manual* and all adopted rules, procedures, and plans of the Mississippi State Department of Health.

110.01 Magnetic Resonance Imaging Services (MRI)

110.01.01 Policy Statement Regarding Certificate of Need Applications for the Acquisition or Otherwise Control of Magnetic Resonance Imaging (MRI) Equipment and/or the Offering of MRI Services

- 1. CON Review Requirements: The Certificate of Need process regarding the acquisition or otherwise control of MRI equipment and/or the offering of MRI services involves separate requirements for CON review: (a) an entity proposing to acquire or otherwise control MRI equipment must obtain a CON to do so if the capital expenditure for the MRI unit and related equipment exceeds \$1,500,000; and (b) an entity proposing to offer MRI services must obtain a CON before providing such services.
- 2. <u>CON Approval Preference</u>: The Mississippi State Department of Health shall give preference to those applicants proposing to enter into joint ventures utilizing mobile and/or shared equipment. However, the applicant must meet the applicable CON criteria and standards provided herein and the general criteria and standards contained in the currently approved *Mississippi Certificate of Need Review Manual*.
- 3. For purposes of this Plan, a mobile MRI unit is defined as an MRI unit operating at two or more host sites and that has a central service coordinator. The mobile MRI unit shall operate under a contractual agreement for the provision of MRI services at each host site on a regularly scheduled basis.
- 4. The conversion from mobile MRI service to fixed MRI service is considered the establishment of a new MRI service and requires CON review.
- 5. <u>Utilization of Existing Units</u>: No new MRI services shall be approved unless all existing MRI service in the applicant's defined service area performed an average of 1,700 MRI procedures per existing and approved MRI scanner during the most recent 12 month reporting period and the proposed new services would not reduce the utilization of existing providers in the service area.

- 6. Population-Based Formula: The MSDH shall use a population-based formula as presented at the end of this chapter when calculating MRI need. Also, the formula will use historical and projected use rates by service area and patient origin data. The population-based formula is based on the most recent population projections prepared by the Center for Policy Research and Planning of the Institutions of Higher Learning. The applicant shall project a reasonable population base to justify the provision of 2,700 procedures by the second year of operation.
- 7. The required minimum service volumes for the establishment of services and the addition of capacity for mobile services shall be prorated on a "site by site" basis based on the amount of time the mobile services will be operational at each site.
- 8. Addition of a Health Care Facility: An equipment vendor who proposes to add a health care facility to an existing or proposed route must notify the Department in writing of any proposed changes, i.e. additional health care facilities or route deviations, from those presented in the Certificate of Need application prior to such change.

110.01.02 Certificate of Need Criteria and Standards for the Acquisition or Otherwise Control of Magnetic Resonance Imaging (MRI) Equipment and/or the Offering of MRI Services

The Mississippi State Department of Health will review applications for a Certificate of Need for the acquisition or otherwise control of MRI equipment and/or the offering of MRI services under the applicable statutory requirements of Sections 41-7-173, 41-7-191, and 41-7-193, Mississippi Code of 1972, as amended. The MSDH will also review applications for Certificate of Need according to the general criteria listed in the *Mississippi Certificate of Need Review Manual*; all adopted rules, procedures, and plans of the Mississippi State Department of Health; and the specific criteria and standards listed below.

The acquisition or otherwise control of MRI equipment is reviewable if the equipment cost is in excess of \$1,500,000; if the equipment and/or service is relocated; and if the proposed provider of MRI services has not provided such services on a regular basis within the period of twelve (12) months prior to the time such services would be offered.

110.01.03 Certificate of Need Criteria and Standards for the Acquisition or Otherwise Control of MRI Equipment

- 1. Need Criterion: The entity desiring to acquire or otherwise control the MRI equipment shall demonstrate a minimum of 2,700 procedures per year by the end of the second year of operation. This criterion includes both fixed and mobile MRI equipment. The applicant must show the methodology used for the projections.
- a. Applicants for non-hospital based MRI facilities may submit affidavits from referring physicians. MRI procedures projected in affidavits shall be based on actual MRI procedures referred during the year.

- b. The applicant shall document a reasonable population base to document a minimum of 2,700 procedures will be performed per proposed MRI unit.
- c. The applicant shall demonstrate that all existing units within its defined service area have performed an average of 1,700 procedures for the most recent 12-month period.

It is recognized that an applicant desiring to acquire or otherwise control an MRI unit may make or propose to make the MRI unit available to more than one provider of MRI services, some of which may be located outside of Mississippi. In such cases all existing or proposed users of the MRI unit must jointly meet the required service volume of 2,700 procedures annually. If the MRI unit in question is presently utilized by other providers of MRI services, the actual number of procedures performed by them during the most recent 12-month period may be used.

- 2. In order to receive CON approval to acquire or otherwise control MRI equipment, the applicant shall provide a copy of the proposed contract and document the following:
 - a. that the equipment is FDA approved;
 - b. that only qualified personnel will be allowed to operate the equipment; and
 - c. that if the equipment is to be rented, leased, or otherwise used by other qualified providers on a contractual basis, no fixed/minimum volume contracts will be permitted.
- 3. Applicants shall provide written assurance that they will record and maintain, at a minimum, the following information and make it available to the Mississippi State Department of Health:
 - a. all facilities which have access to the equipment;
 - b. utilization by each facility served by the equipment, e.g., days of operation, number of procedures, and number of repeat procedures;
 - c. financial data, e.g., copy of contracts, fee schedule, and cost per scan; and
 - d. demographic and patient origin data for each facility.

In addition, if required by the Department, the above referenced information and other data pertaining to the use of MRI equipment will be made available to the MSDH within 15 business days of request. The required information may also be requested for entities outside of Mississippi that use the MRI equipment in question.

- 4. The entity desiring to acquire or otherwise control the MRI equipment must be a registered entity authorized to do business in Mississippi.
- 5. Before the specified equipment can be utilized, the applicant desiring to provide the MRI equipment shall have CON approval or written evidence that the equipment is exempt from CON approval, as determined by the Mississippi State Department of

Health. Each specified piece of equipment must be exempt from or have CON approval.

110.01.04 Certificate of Need Criteria and Standards for the Offering of fixed or mobile MRI Services

An entity proposing to offer MRI services shall obtain Certificate of Need (CON) approval before offering such services.

- 1. Need Criterion: The entity desiring to offer MRI services must document that the equipment shall perform a minimum of 2,700 procedures by the end of the second year of operation. This criterion includes both fixed and mobile MRI equipment. The applicant must show methodology used for the projections.
 - a. Applicants for non-hospital based MRI facilities may submit affidavits from referring physicians. MRI procedures projected in affidavits shall be based on actual MRI procedures referred during the year.
 - b. The applicant shall document a reasonable population within its service area to justify 2,700 procedures per proposed MRI unit.
 - c. The applicant shall demonstrate that all existing units within its defined service area have performed an average of 1,700 procedures for the most recent 12-month period.

It is recognized that a particular MRI unit may be utilized by more than one provider of MRI services, some of which may be located outside of Mississippi. In such cases all existing or proposed providers of MRI services must jointly meet the required service volume of 2,700 procedures annually by the end of the second year of operation. If the MRI unit in question is presently utilized by other providers of MRI services, the actual number of procedures performed by them during the most recent 12-month period may be used instead of the formula projections.

- An applicant desiring to offer MRI services must document that a full range of diagnostic imaging modalities for verification and complementary studies will be available at the time MRI services begin. These modalities shall include, but not be limited to, computed tomography (full body), ultrasound, angiography, nuclear medicine, and conventional radiology.
- 3. All applicants proposing to offer MRI services shall give written assurance that, within the scope of its available services, neither the facility where the service is provided nor its participating medical personnel shall have policies or procedures which would exclude patients because of race, color, age, sex, ethnicity, or ability to pay.
- 4. The applicant must document that the following staff will be available:
 - a. Director A full-time, board eligible radiologist or nuclear medicine imaging physician, or other board eligible licensed physician whose primary responsibility during the prior three years has been in the acquisition and interpretation of

- clinical images. The Director shall have knowledge of MRI through training, experience, or documented post-graduate education. The Director shall document a minimum of one week of full-time training with a functional MRI facility.
- b. One full-time MRI technologist-radiographer or a person who has had equivalent education, training, and experience, who shall be on-site at all times during operating hours. This individual must be experienced in computed tomography or other cross-sectional imaging methods, or must have equivalent training in MRI spectroscopy.
- 5. The applicant shall document that when an MRI unit is to be used for experimental procedures with formal/approved protocols, a full-time medical physicist or MRI scientist (see definition in Glossary) with at least one year of experience in diagnostic imaging shall be available in the facility.
- 6. The applicant shall provide assurances that the following data regarding its use of the MRI equipment will be kept and made available to the Mississippi State Department of Health upon request:
- a. Total number of procedures performed
- b. Number of inpatient procedures
- c. Number of outpatient procedures
- d. Average MRI scanning time per procedure
- e. Average cost per procedure
- f. Average charge per procedure
- g. Demographic/patient origin data
- h. Days of operation

In addition to the above data recording requirements, the facility should maintain the source of payment for procedures and the total amounts charged during the fiscal year when it is within the scope of the recording system.

7. Before the service can be provided, the CON applicant desiring to offer MRI services shall provide written evidence that the specified MRI equipment provider has received CON approval or is exempt from CON approval as determined by the Mississippi State Department of Health. Each specified piece of equipment must be exempt from or have CON approval.

110.01.05 Population-Based Formula for Projection of MRI Service Volume

 $X * Y \div 1.000 = V$

Where, X = Applicant's Defined Service area population

Y = Mississippi MRI Use Rate*

V = Expected Volume

*Use Rate shall be based on information in the State Health Plan

110.02 Certificate of Need Criteria and Standards for Digital Subtraction Angiography

The Mississippi State Department of Health will review applications for a Certificate of Need for the acquisition or otherwise control of Digital Subtraction Angiography (DSA) equipment and associated costs under the applicable statutory requirements of Sections 41-7-173, 41-7-191, and 41-7-193, Mississippi Code of 1972, as amended. The MSDH will also review applications for Certificate of Need according to the general criteria listed in the *Mississippi Certificate of Need Review Manual*; all adopted rules, procedures, and plans of the Mississippi State Department of Health; and the specific criteria and standards listed below.

Certificate of Need review is required when the capital expenditure for the purchase of Digital Subtraction Angiography equipment and associated costs exceed \$1,500,000, or when the equipment is to be used for invasive procedures, i.e., the use of catheters. The offering of diagnostic imaging services of an invasive nature, i.e. invasive digital angiography, is reviewable if those services have not been provided on a regular basis by the proposed provider of such services within the period of twelve (12) months prior to the time such services would be offered.

1. Need Criterion: The applicant for DSA services shall demonstrate that proper protocols for screening, consultation, and medical specialty backup are in place before services are rendered by personnel other than those with specialized training.

For example, if a radiologist without specialized training in handling cardiac arrhythmia is to perform a procedure involving the heart, a cardiologist/cardiosurgeon must be available for consultation/backup.

The protocols shall include, but are not limited to, having prior arrangements for consultation/backup from:

- a. a cardiologist/cardiosurgeon for procedures involving the heart;
- b. a neurologist/neurosurgeon for procedures involving the brain; and

- c. a vascular surgeon for interventional peripheral vascular procedures.
- 2. Before utilizing or providing the equipment or service, the applicant desiring to provide the digital subtraction angiography equipment or service shall have CON approval or written evidence that the equipment or service is exempt from CON approval as determined by the Mississippi State Department of Health.

110.03 Positron Emission Tomography (PET) Equipment and Services

110.03.01 Policy Statement Regarding Certificate of Need Applications for the Acquisition or Otherwise Control of a Positron Emission Tomography (PET) Scanner and Related Equipment

- 1. <u>CON Review Requirements:</u> Applicants proposing the acquisition or otherwise control of a PET scanner shall obtain a CON to do so if the capital expenditure for the scanner and related equipment exceeds \$1,500,000.
- 2. <u>Indigent/Charity Care:</u> An applicant shall be required to provide a "reasonable amount" of indigent/charity care as described in Chapter I of this Plan.
- 3. <u>Service Areas</u>: The state as a whole shall serve as a single service area in determining the need for a PET scanner.
- 4. Equipment to Population Ratio: The need for a PET scanner is estimated to be one scanner per 300,000 population. The MSDH will consider out-of-state population in determining need only when the applicant submits adequate documentation acceptable to the MSDH, such as valid patient origin studies.
- 5. <u>Access to Supplies</u>: Applicants must have direct access to appropriate radiopharmaceuticals.
- 6. <u>Services and Medical Specialties Required</u>: The proposed PET unit must function as a component of a comprehensive inpatient or outpatient diagnostic service. The proposed PET unit must have the following modalities (and capabilities) on-site or through contractual arrangements:
 - a. Computed tomography (whole body)
 - b. Magnetic resonance imaging (brain and whole body)
 - c. Nuclear medicine (cardiac, SPECT)
 - d. Conventional radiography
 - e. The following medical specialties during operational hours:
 - i. Cardiology
 - ii. Neurology
 - iii. Neurosurgery
 - iv. Oncology

- v. Psychiatry
- vi. Radiology
- 7. <u>Hours of Operation</u>: PET facilities should have adequate scheduled hours to avoid an excessive backlog of cases.
- 8. <u>CON Approval Preference</u>: The MSDH may approve applicants proposing to enter joint ventures utilizing mobile and/or shared equipment.
- 9. <u>CON Requirements</u>: The criteria and standards contained herein pertain to both fixed and/or mobile PET scanner equipment.
- 10. CON Exemption: Nothing contained in these CON criteria and standards shall preclude the University of Mississippi School of Medicine from acquiring and operating a PET scanner, provided the acquisition and use of such equipment is justified by the School's teaching and/or research mission. However, the requirements listed under the section regarding the granting of "appropriate scope of privileges for access to the scanner to any qualified physician" must be met. The MSDH shall not consider utilization of equipment/services at any hospital owned and operated by the state or its agencies when reviewing CON applications.
- 11. Addition to a Health Care Facility: An equipment vendor who proposes to add a health care facility to an existing or proposed route must notify the Department in writing of any proposed changes from those presented in the Certificate of Need application prior to such change, i.e., additional health care facilities or route deviations.
- 12. <u>Equipment Registration</u>: The applicant must provide the Department with the registration/serial number of the CON-approved PET scanner.
- 13. <u>Certification:</u> If a mobile PET scanner, the applicant must certify that only the single authorized piece of equipment and related equipment vendor described in the CON application will be utilized for the PET service by the authorized facility/facilities.
- 14. <u>Conversion from mobile to fixed service</u>: The conversion from mobile PET service site to a fixed PET service site is considered the establishment of a new service and requires CON review.

110.03.02 Certificate of Need Criteria and Standards for the Acquisition or Otherwise Control of a Positron Emission Tomography (PET) Scanner and Related Equipment

The Mississippi State Department of Health will review applications for a Certificate of Need for the acquisition or otherwise control of a PET scanner and related equipment under the applicable statutory requirements of Sections 41-7-173, 41-7-191, and 41-7-193, Mississippi Code of 1972, as amended. The MSDH will also review applications for Certificate of Need according to the general review criteria listed in the *Mississippi Certificate of Need Review Manual*; all adopted rules, procedures, and plans of the Mississippi State Department of Health; and the specific criteria and standards listed below.

The acquisition or otherwise control of a PET scanner and related equipment is reviewable if the equipment cost is in excess of \$1,500,000, or if the equipment is relocated. The offering of PET services is reviewable if the proposed provider has not provided those services on a regular basis within the period of twelve (12) months prior to the time such services would be offered.

1. Need Criterion:

- a. The entity desiring to acquire or to otherwise control the PET scanner must project a minimum of 1,000 clinical procedures per year and must show the methodology used for the projection.
- b. The applicant shall document a minimum population of 300,000 per PET scanner unit. The Division of Health Planning and Resource Development population projections shall be used.
- 2. The entity desiring to acquire or otherwise control the PET equipment must be a registered entity authorized to do business in Mississippi.
- 3. The MSDH will approve additional PET equipment in a service area with existing equipment only when it is demonstrated that the existing PET equipment in that service area is performing an average of 1,000 clinical procedures per PET unit per year (six clinical procedures per day x 250 working days per year).
- 4. The application shall affirm that the applicant shall receive approval from the Division of Radiological Health for the proposed site, plans, and equipment before service begins.
- 5. The applicant shall provide assurances that the following data regarding the PET equipment will be kept and made available to the Mississippi State Department of Health upon request:
 - a. total number of procedures performed;
 - b. total number of inpatient procedures (indicate type of procedure);
 - c. total number of outpatient procedures (indicate type of procedure);
 - d. average charge per specific procedure;

- e. hours of operation of the PET unit;
- f. days of operation per year; and
- g. total revenue and expense for the PET unit for the year.
- 6. The applicant shall provide a copy of the proposed contract and document that if the equipment is to be rented, leased, or otherwise used by other qualified providers on a contractual basis, no fixed/minimum volume contracts will be permitted.
- 7. Before the specified equipment can be utilized, the applicant desiring to provide the PET equipment shall have CON approval or written evidence that the equipment is exempt from CON approval as determined by the Mississippi State Department of Health. Each specified piece of equipment must be exempt from or have CON approval.

110.03.03 Certificate of Need Criteria and Standards for the Offering of Fixed or Mobile Positron Emission Tomography (PET) Services

The offering of fixed or mobile PET services is reviewable if the proposed provider has not provided those services on a regular basis within the period of twelve (12) months prior to the time such services would be offered.

- 1. <u>Need Criterion:</u> The entity desiring to offer PET services must document that the equipment shall perform a minimum of 1,000 clinical procedures per year and must show the methodology used for the projection.
- 2. It is recognized that a particular PET unit may be utilized by more than one provider of PET services, some of which may be located outside of Mississippi. In such cases all existing or proposed providers of PET services utilizing the same PET unit must jointly meet the required service volume of 1,000 procedures annually. If the PET unit in question is presently utilized by other providers of PET services, the actual number of procedures performed by them during the most recent 12-month period may be used.
- 3. An applicant proposing to provide new or expanded PET services must include written assurances in the application that the service will be offered in a physical environment that conforms to federal standards, manufacturer's specifications, and licensing agencies' requirements. The following areas are to be addressed:
 - a. quality control and assurance of radiopharmaceutical production of generator or cyclotron-produced agents;
 - b. quality control and assurance of PET tomograph and associated instrumentation;
 - c. radiation protection and shielding; and
 - d. radioactive emissions to the environment.
- 4. The application shall affirm that the applicant shall receive approval from the Division of Radiological Health for the proposed site, plans, and equipment before service begins.
- 5. The applicant shall document provision of an on-site medical cyclotron for radionuclide production and a chemistry unit for labeling radiopharmaceuticals; or an on-site rubidium-82 generator; or access to a supply of cyclotron-produced radiopharmaceuticals from an off-site medical cyclotron and a radiopharmaceutical production facility within a two-hour air transport radius.
- 6. Applicants for PET shall document that the necessary qualified staff are available to operate the proposed unit. The applicant shall document the PET training and experience of the staff. The following minimum staff shall be available to the PET unit:
 - a. If operating a fixed PET unit, one or more nuclear medicine imaging physician(s) available to the PET unit on a full-time basis (e.g., radiologist,

nuclear cardiologist) who have been licensed by the state for the handling of medical radionuclides and whose primary responsibility for at least a one-year period prior to submission of the Certificate of Need application has been in acquisition and interpretation of tomographic images. This individual shall have knowledge of PET through training, experience, or documented postgraduate education. The individual shall also have training with a functional PET facility.

- b. If operating a cyclotron on site, a qualified PET radiochemist or radiopharmacist personnel, available to the facility during PET service hours, with at least one year of training and experience in the synthesis of short-lived positron emitting radiopharmaceuticals. The individual(s) shall have experience in the testing of chemical, radiochemical, and radionuclidic purity of PET radiopharmaceutical syntheses.
- c. Qualified engineering and physics personnel, available to the facility during PET service hours, with training and experience in the operation and maintenance of the PET equipment. Engineering personnel are not required on-site for mobile PET units.
- d. Qualified radiation safety personnel, available to the facility at all times, with training and experience in the handling of short-lived positron emitting nuclides. If a medical cyclotron is operated on-site, personnel with expertise in radiopharmacy, radiochemistry, and medical physics would also be required.
- e. Certified nuclear medicine technologists with expertise in computed tomographic nuclear medicine imaging procedures, at a staff level consistent with the proposed center's expected PET service volume.
- f. Other appropriate personnel shall be available during PET service hours which may include certified nuclear medicine technologists, computer programmers, nurses, and radio-chemistry technicians.
- 7. The applicant shall demonstrate how medical emergencies within the PET unit will be managed in conformity with accepted medical practice.
- 8. The applicant shall affirm that, in addition to accepting patients from participating institutions, facilities performing clinical PET procedures shall accept appropriate referrals from other local providers. These patients shall be accommodated to the extent possible by extending the hours of service and by prioritizing patients according to standards of need and appropriateness rather than source of referral.
- 9. The applicant shall affirm that protocols will be established to assure that all clinical PET procedures performed are medically necessary and cannot be performed as well by other, less expensive, established modalities.
- 10. Applicants will be required to maintain current listings of appropriate PET procedures for use by referring physicians.
- 11. The applicant shall provide assurances that the following data regarding the PET service will be kept and made available to the Mississippi State Department of Health upon request:

- a. total number of procedures performed;total number of inpatient procedures (indicate type of procedure);
- b. total number of outpatient procedures (indicate type of procedure);
- c. average charge per specific procedure;
- d. hours of operation of the PET unit;
- e. days of operation per year; and
- f. total revenue and expense for the PET unit for the year.
- 12. Before the specified service can be provided, the applicant desiring to offer the PET service shall provide written evidence that the specified PET equipment provider has CON approval or written evidence that the equipment is exempt from CON approval as determined by the Mississippi State Department of Health. Each specified piece of equipment must be exempt from or have CON approval.

CERTIFICATE OF NEED CRITERIA AND STANDARDS FOR LONG-TERM ACUTE CARE HOSPITALS/BEDS

111 Certificate of Need Criteria and Standards for Long-Term Acute Care Hospitals/Beds

Note: Should the Mississippi State Department of Health receive a Certificate of Need application regarding the acquisition and/or otherwise control of major medical equipment or the provision of a service for which specific CON criteria and standards have not been adopted, the application shall be deferred until the Department of Health has developed and adopted CON criteria and standards. If the Department has not developed CON criteria and standards within 180 days of receiving a CON application, the application will be reviewed using the general CON review criteria and standards presented in the *Mississippi Certificate of Need Review Manual* and all adopted rules, procedures, and plans of the Mississippi State Department of Health.

111.01 Policy Statement Regarding Certificate of Need Applications for Long-Term Acute Care Hospitals and Long-Term Acute Care Hospital Beds

- 1. <u>Restorative Care Admissions</u>: Restorative care admissions shall be identified as patients with one or more of the following conditions or disabilities:
 - a. Neurological Disorders
 - i. Head Injury
 - ii. Spinal Cord Trauma
 - iii. Perinatal Central Nervous System Insult
 - iv. Neoplastic Compromise
 - v. Brain Stem Trauma
 - vi. Cerebral Vascular Accident
 - vii. Chemical Brain Injuries
 - b. Central Nervous System Disorders
 - i. Motor Neuron Diseases
 - ii. Post Polio Status
 - iii. Developmental Anomalies
 - iv. Neuromuscular Diseases (e.g. Multiple Sclerosis)
 - v. Phrenic Nerve Dysfunction
 - vi. Amyotrophic Lateral Sclerosis

- c. Cardio-Pulmonary Disorders
 - i. Obstructive Diseases
 - ii. Adult Respiratory Distress Syndrome
 - iii. Congestive Heart Failure
 - iv. Respiratory Insufficiency
 - v. Respiratory Failure
 - vi. Restrictive Diseases
 - vii. Broncho-Pulmonary Dysplasia
 - viii. Post Myocardial Infarction
 - ix. Central Hypoventilation
- d. Pulmonary Cases
 - i. Presently Ventilator-Dependent/Weanable
 - ii. Totally Ventilator-Dependent/Not Weanable
 - iii. Requires assisted or partial ventilator support
 - iv. Tracheostomy that requires supplemental oxygen and bronchial hygiene
- 2. <u>Bed Licensure:</u> All beds designated as long-term care hospital beds shall be licensed as general acute care.
- 3. <u>Average Length of Stay:</u> Patients' average length of stay in a long-term care hospital must be 25 days or more.
- 4. <u>Size of Facility:</u> Establishment of a long-term care hospital shall not be for less than 20 beds.
- 5. <u>Long-Term Medical Care:</u> A long-term acute care hospital shall provide chronic or long-term medical care to patients who do not require more than three (3) hours of rehabilitation or comprehensive rehabilitation per day.
- 6. <u>Transfer Agreement:</u> A long-term acute care hospital shall have a transfer agreement with an acute care medical center and a comprehensive medical rehabilitation facility.
- 7. Effective July 1, 1994, no health care facility shall be authorized to add any beds or convert any beds to another category of beds without a Certificate of Need under the authority of Section 41-7-191(1)(c), unless there is a projected need for such beds in the planning district in which the facility is located.

111.02 Certificate of Need Criteria and Standards for the Establishment of a Long-Term Acute Care Hospital and Addition of Long-Term Acute Care Hospital Beds

The Mississippi State Department of Health will review applications for a Certificate of Need for the construction, development, or otherwise establishment of a long-term acute care hospital and bed additions under the applicable statutory requirements of Sections 41-7-173, 41-7-191, and 41-7-193, Mississippi Code of 1972, as amended. The MSDH will also review applications for Certificate of Need according to the general criteria listed in the *Mississippi Certificate of Need Review Manual*; all adopted rules, procedures, and plans of the Mississippi State Department of Health; and the specific criteria and standards listed below.

- 1. Need Criterion: The applicant shall document a need for the proposed project. Documentation shall consist of the following:
 - a. minimum of 450 clinically appropriate restorative care admissions with an average length of stay of 25 days; and
 - b. a projection of financial feasibility by the end of the third year of operation.
- 2. The applicant shall document that any beds which are constructed/converted will be licensed as general acute care beds offering long-term acute care hospital services.
- 3. Applicants proposing the transfer/reallocation/relocation of a specific category or subcategory of bed/service from another facility as part of a renovation, expansion, or replacement project shall document that they will meet all regulatory and licensure requirements for the type of bed/service proposed for transfer/reallocation/relocation.
- 4. The application shall affirm that the applicant will provide a "reasonable amount" of indigent/charity care as described in Chapter 1 of this *Plan*.
- 5. The application shall demonstrate that the cost of the proposed project, including equipment, is reasonable in comparison with the cost of similar projects in the state. The applicant shall document that the cost per square foot (per bed if applicable) does not exceed the median construction costs, as determined by the MSDH, for similar projects in the state within the most recent 12-month period by more than 15 percent. The Glossary of this *Plan* provides the formulas MSDH staff shall use to calculate the cost per square foot of space for construction and/or construction-renovation projects.
- 6. The applicant shall specify the floor areas and space requirements, including the following factors:
 - a. The gross square footage of the proposed project in comparison to state and national norms for similar projects.
 - b. The architectural design of the existing facility if it places restraints on the proposed project.
 - c. Special considerations due to local conditions.
- 7. The applicant shall provide copies of transfer agreements entered into with an acute care medical center and a comprehensive medical rehabilitation facility.

CERTIFICATE OF NEED CRITERIA AND STANDARDS FOR CARDIAC CATHETERIZATION SERVICES AND OPEN-HEART SURGERY SERVICES

112 Certificate of Need Criteria and Standards for Cardiac Catheterization Services and Open-Heart Surgery Services

Note: Should the Mississippi State Department of Health receive a Certificate of Need application regarding the acquisition and/or otherwise control of major medical equipment or the provision of a service for which specific CON criteria and standards have not been adopted, the application shall be deferred until the Department of Health has developed and adopted CON criteria and standards. If the Department has not developed CON criteria and standards within 180 days of receiving a CON application, the application will be reviewed using the general CON review criteria and standards presented in the *Mississippi Certificate of Need Review Manual* and all adopted rules, procedures, and plans of the Mississippi State Department of Health.

112.01 Joint Policy Statement Regarding Certificate of Need Applications for the Acquisition or Otherwise Control of Cardiac Catheterization Equipment and/or the Offering of Cardiac Catheterization Services and the Acquisition of Open-Heart Surgery Equipment and/or the Offering of Open-Heart Surgery Services

Heart disease remains the leading cause of death in Mississippi as incidence rates continue to increase, particularly among the African-American population. Studies show that minorities have a higher cardiovascular death rate than whites and are less likely to receive cardiac catheterization and open-heart surgery services than are whites. The disproportionate impact on minorities' health status in general is recognized elsewhere in this *State Health Plan*.

Innovative approaches to address these problems in the cardiac area are needed. It has been shown that statistical methods, such as population base and optimum capacity at existing providers, are not accurate indicators of the needs of the underserved, nor do they address the accessibility of existing programs to the underserved. The goal of these revisions to the State Health Plan is to improve access to cardiac care and to encourage the establishment of additional cardiac catheterization and open-heart surgery programs within the state that can serve the poor, minorities, and the rural population in greater numbers.

To further this goal, the MSDH adopted the following standards:

- 1. A minimum population base standard of 100,000;
- 2. The establishment of diagnostic cardiac catheterization services with a caseload of 300 diagnostic catheterization procedures;
- 3. The establishment of therapeutic cardiac catheterization services with a caseload of 450 diagnostic and therapeutic catheterization procedures;
- 4. The establishment of open-heart surgery programs with a caseload of 150 open-heart surgeries; and,
- 5. A minimum utilization of equipment/services at existing providers of 450 cardiac catheterizations, diagnostic and therapeutic, and when applicable, 150 open-heart surgeries.

The MSDH also adopted a provision that it shall not consider utilization of equipment/services at any hospital owned and/or operated by the state or its agencies when reviewing CON applications. The MSDH further adopted standards requiring an applicant to report information regarding catheterization and open-heart programs so as to monitor the provision of care to the medically underserved and the quality of that care.

The MSDH shall interpret and implement all standards in this *Plan* in recognition of the stated findings and so as to achieve the stated goal.

112.02 Policy Statement Regarding Certificate of Need Applications for the Acquisition or Otherwise Control of Cardiac Catheterization Equipment and/or the Offering of Cardiac Catheterization Services

- 1. <u>Cardiac Catheterization Services</u>: For purposes of the following CON criteria and standards, the term "cardiac catheterization services" or "catheterization services" shall include diagnostic cardiac catheterization services and therapeutic cardiac catheterization services.
 - a. "Diagnostic cardiac catheterization" services are defined as, and refer to, cardiac catheterization services which are performed for the purpose of diagnosing, identifying, or evaluating cardiac related illness or disease. Diagnostic cardiac catheterization services include, but are not limited to, left heart catheterizations, right heart catheterizations, left ventricular angiography, coronary procedures, and other cardiac catheterization services of a diagnostic nature. Diagnostic cardiac catheterization services do not include percutaneous transluminal coronary angioplasty (PTCA), transseptal puncture, transthoracic left ventricular puncture, myocardial biopsy, and other cardiac catheterization procedures performed specifically for therapeutic, as opposed to diagnostic, purposes.
- b. "Therapeutic cardiac catheterization" services are defined as, and refer to, cardiac catheterization services which are performed for the purpose of actively treating, as opposed to merely diagnosing, cardiac-related illness or disease. Therapeutic cardiac catheterization services include, but are not limited to, PTCA, transseptal puncture, transthoracic left ventricular puncture and myocardial biopsy.
- 2. Open-Heart Surgery Capability: The MSDH shall not approve CON applications for the establishment of therapeutic cardiac catheterization services at any facility that does not have open-heart surgery capability; i.e., new therapeutic cardiac catheterization services may not be established and existing therapeutic cardiac catheterization services may not be extended without approved and operational open-heart surgery services in place. This policy does not preclude approval of a Certificate of Need application proposing the concurrent establishment of both therapeutic cardiac catheterization and open-heart surgery services.
- 3. <u>Service Areas</u>: The need for cardiac catheterization equipment/services shall be determined using the seven designated Cardiac Catheterization/Open-Heart Surgery Planning Areas (CC/OHSPAs) presented in this chapter of the Plan. Map 11-3 shows the CC/OHSPAs.

- 4. <u>CC/OHSPA Need Determination</u>: The need for cardiac catheterization equipment/ services within a given CC/OHSPA shall be determined independently of all other CC/OHSPAs.
- 5. Pediatric Cardiac Catheterization: Because the number of pediatric patients requiring study is relatively small, the provision of cardiac catheterization for neonates, infants, and young children shall be restricted to those facilities currently providing the service. National standards indicate that a minimum of 150 cardiac catheterization cases should be done per year and that catheterization of infants should not be performed in facilities which do not have active pediatric cardiac-surgical programs.
- 6. Present Utilization of Cardiac Catheterization Equipment/Services: The MSDH shall consider utilization of existing equipment/services and the presence of valid CONs for equipment/services within a given CC/OHSPA when reviewing CON applications. The MSDH shall not consider utilization of equipment/services at any hospital owned and/or operated by the state or its agencies when reviewing CON applications. The Mississippi State Department of Health may collect and consider any additional information it deems essential, including information regarding access to care, to render a decision regarding any application.
- 7. <u>CON Application Analysis</u>: At its discretion, the Department of Health may use market share analysis and other methodologies in the analysis of a CON application for the acquisition or otherwise control of cardiac catheterization equipment and/or the offering of cardiac catheterization services. The Department shall not rely upon market share analysis or other statistical evaluations if they are found inadequate to address access to care concerns.
- 8. <u>Minimum CC/OHSPA Population</u>: A minimum population base of 100,000 is required for applications proposing the establishment of cardiac catheterization services. The total population within a given CC/OHSPA shall be used when determining the need for services. Population outside an applicant's CC/OHSPA will be considered in determining need only when the applicant submits adequate documentation acceptable to the Mississippi State Department of Health, such as valid patient origin studies.
- 9. <u>Minimum Caseload</u>: Applicants proposing to offer adult diagnostic cardiac catheterization services must be able to project a caseload of at least 300 diagnostic catheterizations per year. Applicants proposing to offer adult therapeutic cardiac catheterization services must be able to project a caseload of at least 450 catheterizations, diagnostic and therapeutic, per year.
- 10. <u>Residence of Medical Staff</u>: Cardiac catheterizations must be under the control of and performed by personnel living and working within the specific hospital area. No site shall be approved for the provision of services by traveling teams.
- 11. <u>Hospital-Based</u>: All cardiac catheterizations and open-heart surgery services shall be located in acute care hospitals. The MSDH shall not approve Certificate of Need applications proposing the establishment of cardiac catheterization/open-heart surgery services in freestanding facilities or in freestanding ambulatory surgery facilities.

112.03 Certificate of Need Criteria and Standards for the Acquisition or Otherwise Control of Diagnostic Cardiac Catheterization Equipment and/or the Offering of Diagnostic Cardiac Catheterization Services

The Mississippi State Department of Health will review applications for a Certificate of Need for the acquisition or otherwise control of diagnostic cardiac catheterization equipment and/or the offering of diagnostic cardiac catheterization services under the applicable statutory requirements of Sections 41-7-173, 41-7-191, and 41-7-193, Mississippi Code of 1972, as amended. The MSDH will also review applications for Certificate of Need according to the general criteria listed in the *Mississippi Certificate of Need Review Manual*; all adopted rules, procedures and plans of the Mississippi State Department of Health; and the specific criteria and standards listed below.

The acquisition or otherwise control of diagnostic cardiac catheterization equipment is reviewable if the equipment costs exceed \$1,500,000. The offering of diagnostic cardiac catheterization services is reviewable if the proposed provider has not provided those services on a regular basis within the period of twelve (12) months prior to the time such services would be offered.

- 1. Need Criterion: The applicant shall document a minimum population base of 100,000 in the CC/OHSPA where the proposed diagnostic cardiac catheterization equipment/service is to be located. Division of Health Planning and Resource Development population projections shall be used.
- 2. <u>Minimum Procedures</u>: An applicant proposing the establishment of diagnostic cardiac catheterization services only shall demonstrate that the proposed equipment/service utilization will be a minimum of 300 diagnostic cardiac catheterizations per year by its third year of operation.
- 3. Impact on Existing Providers: An applicant proposing to acquire or otherwise control diagnostic cardiac catheterization equipment and/or offer diagnostic cardiac catheterization services shall document that each existing unit, which is (a) in the CC/OHSPA and (b) within forty-five (45) miles of the applicant, has been utilized for a minimum of 450 procedures (both diagnostic and therapeutic) per year for the two most recent years as reflected in data supplied to and/or verified by the Mississippi State Department of Health. No hospital owned and/or operated by the state or its agencies shall be considered an existing unit in the CC/OHSPA under this section. The Mississippi State Department of Health may collect and consider any additional information it deems essential, including information regarding access to care, to render a decision regarding any application.
- 4. <u>Staffing Standards</u>: The applicant shall document that it has, or can obtain, the ability to administer the proposed services, provide sufficiently trained and experienced professional staff, and evaluate the performance of the programs. Mississippi State Department of Health staff shall use guidelines presented in *Optimal Resources for Examination of the Heart and Lungs: Cardiac Catheterization and Radiographic Facilities*, published under the auspices of the Inter-Society Commission for Heart Disease Resources, as resource materials when reviewing these items in an application.

- 5. <u>Staff Residency</u>: The applicant shall certify that medical staff performing diagnostic cardiac catheterization procedures shall reside within forty-five (45) minutes normal driving time of the facility.
- 6. Recording and Maintenance of Data: Applicants shall provide, as required under licensure standards, written assurance that they will record and maintain utilization data for diagnostic cardiac catheterization procedures (e.g., morbidity data, number of diagnostic cardiac catheterization procedures performed, and mortality data, all reported by race, sex, and payor status) and make such data available to the Mississippi State Department of Health annually.
- 7. Referral Agreement: An applicant proposing the establishment of diagnostic cardiac catheterization services only shall document that a formal referral agreement with a facility for the provision of emergency cardiac services (including open-heart surgery) will be in place and operational at the time of the inception of cardiac catheterization services.
- 8. <u>Patient Selection</u>: An applicant proposing to provide diagnostic cardiac catheterization services must (a) delineate the steps which will be taken to insure that high-risk or unstable patients are not catheterized in the facility, and (b) certify that therapeutic cardiac catheterization services will not be performed in the facility unless and until the applicant has received CON approval to provide therapeutic cardiac catheterization services.
- 9. Regulatory Approval: Before utilizing or providing the equipment or service, the applicant desiring to provide the diagnostic cardiac catheterization equipment or service shall have CON approval or written evidence that the equipment or service is exempt from CON approval as determined by the Mississippi State Department of Health. Each specified piece of equipment must be exempt from or have CON approval.

112.04 Certificate of Need Criteria and Standards for the Acquisition or Otherwise Control of Therapeutic Cardiac Catheterization Equipment and/or the Offering Of Therapeutic Cardiac Catheterization Services

The Mississippi State Department of Health will review applications for a Certificate of Need for the acquisition or otherwise control of therapeutic cardiac catheterization equipment and/or the offering of therapeutic cardiac catheterization services under the applicable statutory requirements of Sections 41-7-173, 41-7-191, and 41-7-193, Mississippi Code of 1972, as amended. The MSDH will also review applications for Certificate of Need according to the general criteria listed in the *Mississippi Certificate of Need Review Manual*; all adopted rules, procedures and plans of the Mississippi State Department of Health; and the specific criteria and standards listed below.

The acquisition or otherwise control of therapeutic cardiac catheterization equipment is reviewable if the equipment costs exceed \$1,500,000. The offering of therapeutic cardiac catheterization services is reviewable if the proposed provider has not provided those services on a regular basis within the period of twelve (12) months prior to the time such services would be offered.

1. <u>Need Criterion</u>: The applicant shall document a minimum population base of 100,000 in the CC/OHSPA where the proposed therapeutic cardiac catheterization

equipment/service is to be located. Division of Health Planning and Resource Development population projections shall be used.

- 2. <u>Minimum Procedures</u>: An applicant proposing the establishment of therapeutic cardiac catheterization services shall demonstrate that the proposed equipment/service utilization will be a minimum of 450 cardiac catheterizations, both diagnostic and therapeutic, per year by its third year of operation. An applicant proposing the establishment of therapeutic cardiac catheterization services who presently offers only diagnostic cardiac catheterization may include in its demonstration of a minimum of 450 cardiac catheterizations per year the number of diagnostic catheterizations that it performs.
- 3. Impact on Existing Providers: An applicant proposing to acquire or otherwise control therapeutic cardiac catheterization equipment and/or offer therapeutic cardiac catheterization services shall document that each existing unit which is (a) in the CC/OHSPA and (b) within 45 miles of the applicant, has been utilized for a minimum of 450 procedures (both diagnostic and therapeutic) per year for the two most recent years as reflected in data supplied to and/or verified by the Mississippi State Department of Health. No hospital owned and/or operated by the state or its agencies shall be considered an existing unit in the CC/OHSPA under this section. The Mississippi State Department of Health may collect and consider any additional information it deems essential, including information regarding access to care, to render a decision regarding any application.
- 4. <u>Staffing Standards</u>: The applicant shall document that it has, or can obtain, the ability to administer the proposed services, provide sufficiently trained and experienced professional staff, and evaluate the performance of the programs. Mississippi State Department of Health staff shall use guidelines presented in *Optimal Resources for Examination of the Heart and Lungs: Cardiac Catheterization and Radiographic Facilities*, published under the auspices of the Inter-Society Commission for Heart Disease Resources, as resource materials when reviewing these items in an application.
- 5. <u>Staff Residency:</u> The applicant shall certify that medical staff performing therapeutic cardiac catheterization procedures shall reside within forty-five (45) minutes normal driving time of the facility.
- 6. Recording and Maintenance of Data: Applicants shall provide, as required under licensure standards, written assurance that they will record and maintain separate utilization data for diagnostic and therapeutic cardiac catheterization procedures (e.g., morbidity data, number of diagnostic and therapeutic cardiac catheterization procedures performed and mortality data, all reported by race, sex and payor status) and make that data available to the Mississippi State Department of Health annually.
- 7. <u>Open-Heart Surgery:</u> An applicant proposing the establishment of therapeutic cardiac catheterization services shall document that open-heart surgery services are available or will be available on-site where the proposed therapeutic cardiac catheterization services are to be offered before such procedures are performed.
- 8. Regulatory Approval: Before utilizing or providing the equipment or service, the applicant desiring to provide the cardiac catheterization equipment or service shall have CON approval or written evidence that the equipment or service is exempt from CON approval as determined by the Mississippi State Department of Health. Each specified piece of equipment must be exempt from or have CON approval.

9. <u>Applicants Providing Diagnostic Catheterization Services</u>: An applicant proposing the establishment of therapeutic cardiac catheterization services, who is already an existing provider of diagnostic catheterization services, shall demonstrate that its diagnostic cardiac catheterization unit has been utilized for a minimum of 300 procedures per year for the two most recent years as reflected in the data supplied to and/or verified by the Mississippi State Department of Health.

Policy Statement Regarding Certificate of Need Applications for the Acquisition of Open-Heart Surgery Equipment and/or the Offering of Open-Heart Surgery Services

- 1. <u>Service Areas</u>: The need for open-heart surgery equipment/services shall be determined using the seven designated Cardiac Catheterization/Open-Heart Surgery Planning Areas (CC/OHSPAs) presented in this chapter of the Plan. Map 11-3 shows the CC/OHSPAs.
- 2. <u>CC/OHSPA Need Determination</u>: The need for open-heart surgery equipment/services within a given CC/OHSPA shall be determined independently of all other CC/OHSPAs.
- 3. <u>Pediatric Open-Heart Surgery</u>: Because the number of pediatric patients requiring open-heart surgery is relatively small, the provision of open-heart surgery for neonates, infants, and young children shall be restricted to those facilities currently providing the service.
- 4. Present Utilization of Open-Heart Surgery Equipment/Services: The Mississippi State Department of Health shall consider utilization of existing open-heart surgery equipment/services and the presence of valid CONs for open-heart surgery equipment/services within a given CC/OHSPA when reviewing CON applications. The MSDH shall not consider utilization of equipment/services at any hospital owned and/or operated by the state or its agencies when reviewing CON applications. The Mississippi State Department of Health may collect and consider any additional information it deems essential, including information regarding access to care, to render a decision regarding any application.
- 5. <u>CON Application Analysis</u>: At its discretion, the Department of Health may use market share analysis and other methodologies in the analysis of a CON application for the acquisition or otherwise control of open-heart surgery equipment and/or the offering of open-heart surgery services. The Department shall not rely upon market share analysis or other statistical evaluations if they are found inadequate to address access to care concerns.
- 6. Minimum CC/OHSPA Population: A minimum population base of 100,000 in a CC/OHSPA (as projected by the Division of Health Planning and Resource Development) is required before such equipment/services may be considered. The total population within a given CC/OHSPA shall be used when determining the need for services. Population outside an applicant's CC/OHSPA will be considered in determining need only when the applicant submits adequate documentation acceptable to the Mississippi State Department of Health, such as valid patient origin studies.
- 7. <u>Minimum Caseload</u>: Applicants proposing to offer adult open-heart surgery services must be able to project a caseload of at least 150 open-heart surgeries per year.

8. <u>Residence of Medical Staff</u>: Open-heart surgery must be under the control of and performed by personnel living and working within the specific hospital area. No site shall be approved for the provision of services by traveling teams.

112.06 Certificate of Need Criteria and Standards for the Acquisition or Otherwise Control of Open-Heart Surgery Equipment and/or the Offering of Open-Heart Surgery Services

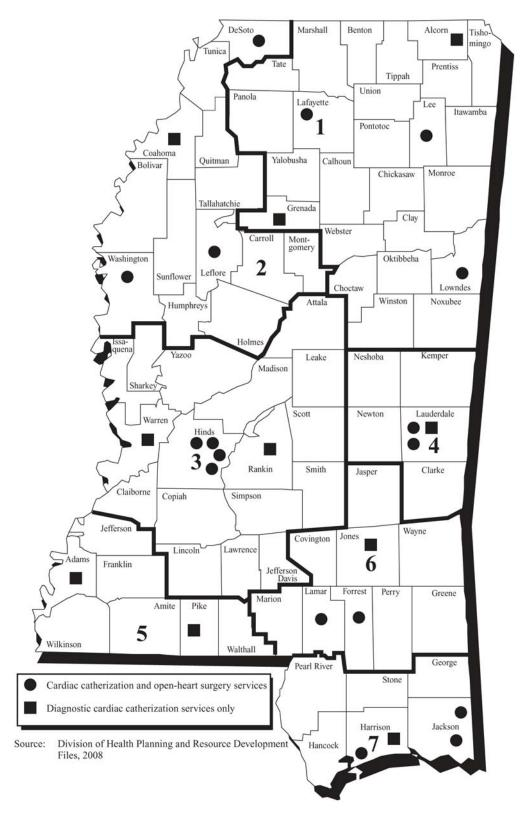
The Mississippi State Department of Health will review applications for a Certificate of Need for the acquisition or otherwise control of open-heart surgery equipment and/or the offering of open-heart surgery services under the applicable statutory requirements of Sections 41-7-173, 41-7-191, and 41-7-193, Mississippi Code of 1972, as amended. The MSDH will also review applications for Certificate of Need according to the general criteria listed in the *Mississippi Certificate of Need Review Manual*; all adopted rules, procedures and plans of the Mississippi State Department of Health; and the specific criteria and standards listed below.

The acquisition or otherwise control of open-heart surgery equipment is reviewable if the equipment cost in excess of \$1,500,000. The offering of open-heart surgery services is reviewable if the proposed provider has not provided those services on a regular basis within twelve (12) months prior to the time such services would be offered.

- 1. <u>Need Criterion</u>: The applicant shall document a minimum population base of 100,000 in the CC/OHSPA where the proposed open-heart surgery equipment/service is to be located. Division of Health Planning and Resource Development population projections shall be used.
- 2. <u>Minimum Procedures</u>: The applicant shall demonstrate that it will perform a minimum of 150 open-heart surgeries per year by its third year of operation.
- 3. Impact on Existing Providers: An applicant proposing to acquire or otherwise control open-heart surgery equipment and/or offer open-heart surgery services shall document that each facility offering open-heart surgery services which is (a) in the CC/OHSPA and (b) within 45 miles of the applicant, has performed a minimum of 150 procedures per year for the two most recent years as reflected in data supplied to and/or verified by the Mississippi State Department of Health. No hospital owned and/or operated by the state or its agencies shall be considered an existing unit in the CC/OHSPA under this section. The Mississippi State Department of Health may collect and consider any additional information it deems essential, including information regarding access to care, to render a decision regarding any application.
- 4. <u>Staffing Standards</u>: The applicant shall document that it has, or can obtain, the ability to administer the proposed services, provide sufficiently trained and experienced professional staff, and evaluate the performance of the programs. Department of Health staff shall use guidelines presented in Optimal Resources for Examination of the Heart and Lungs: Cardiac Catheterization and Radiographic Facilities, published under the auspices of the Inter-Society Commission for Heart Disease Resources, and Guidelines and Indications for Coronary Artery Bypass Graft Surgery: A Report of the American College of Cardiology/American Heart Association Task Force on Assessment of Diagnostic and Therapeutic Cardiovascular Procedures (Subcommittee on Coronary

- Artery Bypass Graft Surgery), published under the auspices of the American College of Cardiology, as resource materials when reviewing these items in an application.
- 5. <u>Staff Residency</u>: The applicant shall certify that medical staff performing open-heart surgery procedures shall reside within forty-five (45) minutes normal driving time of the facility. The applicant shall document that proposed open-heart surgery procedures shall not be performed by traveling teams.
- 6. Recording and Maintenance of Data: Applicants shall provide, as required under licensure standards, written assurance that they will record and maintain utilization data for open-heart surgeries (e.g., morbidity data, number of open-heart surgeries performed and mortality data, all reported by race, sex and payor status) and make such data available to the Mississippi State Department of Health annually.
- 7. Regulatory Approval: Before utilizing or providing the equipment or service, the applicant desiring to provide the open-heart surgery equipment or service shall have CON approval or written evidence that the equipment or service is exempt from CON approval as determined by the Mississippi State Department of Health. Each specified piece of equipment must be exempt from or have CON approval.

Map 11- 3 Cardiac Catherization/Open Heart Surgery Planning Areas (CC/OHSPA) and Location of Existing/CON-Approved Services



CHAPTER 12 COMPREHENSIVE MEDICAL REHABILITATION SERVICES



Chapter 12 Comprehensive Medical Rehabilitation Services

100 Comprehensive Medical Rehabilitation Services

Comprehensive medical rehabilitation (CMR) services are defined as intensive care providing a coordinated multidisciplinary approach to patients with severe physical disabilities that require an organized program of integrated services. Level I facilities offer a full range of CMR services to treat disabilities such as spinal cord injury, brain injury, stroke, congenital deformity, amputations, major multiple trauma, polyarthritis, fractures of the femur, and neurological disorders. Level II facilities offer CMR services to treat disabilities other than spinal cord injury, congenital deformity, and brain injury.

The Blair E. Batson Children's Hospital at the University of Mississippi Medical Center serves as the primary facility in Mississippi providing comprehensive medical rehabilitation services for physically and developmentally disabled children, adolescents, and adults. The hospital contains 98 beds, 25 of which are licensed as comprehensive medical rehabilitation inpatient beds. However, there are several other facilities across the state that offer rehabilitation services, for both Level I and Level II CMR. The bed capacity, number of discharges, average length of stay, and occupancy rates for Level I and Level II CMR facilities are listed in Tables 12-1 and 12-2 respectively.

Table 12 - 1 Hospital-Based Level I CMR Units FY 2007

Facility	Number of Beds	Number of Discharges	0	Occupancy Rate
North Miss Medical Center ¹	30	535	15.01	72.41
Baptist Memorial Hospital - DeSoto	30	405	13.04	47.83
Delta Regional Medical Center ²	24	253	14.97	43.70
University Hospital & Clinics	25	334	15.95	58.37
Miss Methodist Rehab Center	80	866	17.21	50.88
Forrest General Hospital	24	373	14.33	59.00
Memorial Hospital at Gulfport	33	367	14.14	43.48
TOTALS	246	3,133	15.28	52.99

Source: 2007 Report on Hospitals, Mississippi State Department of Health

¹ CON approval for 30 additional beds

² CON approval for 8 additional beds

Table 12 - 2 Hospital-Based Level II CMR Units FY 2007

Fo ::::4	Number	Number of	Average	Occupancy
Facility	of Beds	Discharges	Length of Stay	Rate
Baptist Memorial Hospital - North Miss	13	185	12.57	47.52
Northwest Miss Regional Med Center	14	125	11.66	28.08
Greenwood Leflore Hospital	20	287	10.11	40.86
River Region Health System	25	34	17.50	5.35
Riley Memorial Hospital	20	388	12.74	68.07
Natchez Regional Medical Center	20	206	13.90	39.34
Singing River Hospital	20	334	14.02	64.67
Southwest Miss Regional Med Center	20	94	13.86	17.88
TOTALS	152	1,653	12.68	37.90

Source: 2007 Report on Hospitals, Mississippi State Department of Health

101 Other Habilitation and Rehabilitation Providers

101.01 Mississippi State Department of Health Children's Medical Program

The Children's Medical Program (CMP) provides medical and surgical assistance to low and middle income families of children with eligible special health-care needs. Eligibility for program participation depends upon diagnosis, anticipated level of care required, and family income. Services may include: medical and surgical, nursing, nutritional, social, developmental, pharmaceutical, feeding, durable medical equipment, physical therapy, occupational therapy, speech therapy, case management, care coordination, and informational and referral services.

The Blake Clinic for Children, located in Jackson, Mississippi, is the program's principle multi-specialty facility. The program coordinates pediatric multi-specialty services through the University of Mississippi Medical Center and other state-wide specialists. County health departments provide community-based follow-up and satellite specialty clinics.

101.02 First Steps Early Intervention System for Infants and Toddlers with Disabilities

State and federal laws mandate this collaborative system to identify all children with developmental needs and to provide services for them and their families. As the lead agency, MSDH serves as the single point of intake for the system and coordinates services through staff positions distributed according to need in all nine public health districts. District early intervention system coordinators supervise these service coordinators and work to maintain and expand the service provider network through local interagency coordination councils.

A database of all children referred to the system supplies service tracking, monitoring, and demographic information used for resource allocation. Early intervention services are provided by individual private providers, agencies, and local programs. MSDH serves as the payor of last resort to reimburse providers for needed services if no other payment source was identified.

101.03 Early Hearing Detection and Intervention in Mississippi

Early Hearing Detection and Intervention in Mississippi (EHDI-M) functions as part of the First Steps Infant and Toddler Early Intervention Program. EHDI-M seeks to ensure that all Mississippi neonates born with a congenital hearing impairment are identified through an appropriate hearing screen prior to hospital discharge. The EHDI-M program strives to provide appropriate family-centered diagnostic audiological assessment/evaluation and amplification to ensure that all hearing impaired infants receive developmentally appropriate early intervention in accordance with parents' informed choice.

101.04 Mississippi Department of Rehabilitation Services

The Mississippi Department of Rehabilitation Services divides its operations into the Office of Vocational Rehabilitation, Office of Vocational Rehabilitation for the Blind, Office of Special Disability Programs, Office of Disability Determination Services, and Office of Support Services.

The Office of Vocational Rehabilitation (OVR) assists physically or mentally disabled individuals of employment age who qualify. Services include vocational evaluation, job readiness training, educational assistance, assistive technology, physical restoration, and job placement – all services designed to enhance employability for the client.

The Office of Special Disability Programs administers several programs that help provide Independent Living Services to individuals with the most severe impairments. Services offered significantly assist the individual to improve their ability to function more independently in the home and community. Services include specialized medical equipment and supplies, home modifications, vehicle modifications, and other services indicated in the State Plan for Independent Living.

The Office of Vocational Rehabilitation for the Blind provides an array of specialized services to blind and visually impaired adults in Mississippi. These services include vocational and psychological evaluation, physical restoration, personal adjustment/independent living training, transportation, college training, aids and appliances, counseling and guidance, supported employment, and job placement.

101.05 Mississippi State Department of Education

The Mississippi State Department of Education operates both the Mississippi School for the Blind and School for the Deaf. Legislative appropriations support both schools, requiring no tuition from parents or guardians.

101.05.01 Mississippi School for the Blind

The Mississippi School for the Blind (MSB) provides residential and day programs to enhance the intellectual, social, physical, and vocational development of visually impaired children and youth. Children may enroll in campus programs at five years of age and continue their matriculation until the age of 21.

Other services MSB offers include the Jackson Central Lions Low Vision Clinic and the Mississippi Instructional Resources Center. The Low Vision Clinic provides consultative services for any child in Mississippi between the ages of birth and 21 years. The Mississippi Instructional Resources Center provides large print and Braille textbooks to visually impaired students and training to teachers, teaching assistants, administrators, and other service providers of local school districts and agencies. MSB also provides a Preschool/Homebased Early Intervention Program for any eligible child between birth and the age of five.

101.05.02 Mississippi School for the Deaf

The Mississippi School for the Deaf provides a residential/day school setting to serve the educational needs of hearing impaired students from birth to age 21. Students from birth through three years of age receive services in their homes through the Ski-Hi program, which prepares hearing impaired children for entrance into a classroom.

High school students may pursue vocational, academic, or certificate programs. Vocational students receive certification in the chosen area upon completion of requirements. Programs include graphic and print communications, food services, grounds maintenance/horticulture, and business technology.

102 The Need for Comprehensive Medical Rehabilitation Services

A total of 284 Level I and 152 Level II rehabilitation beds are operational or have CON approval in Mississippi. Map 12-1 at the end of this chapter shows the location of all CMR facilities in the state. The state as a whole serves as a single service area when determining the need for comprehensive medical rehabilitation beds/services. Based on the bed need formula found in the criteria and standards section of this chapter, Mississippi is currently over-bedded by 46 Level I beds but needs 33 additional Level II CMR beds.

103 The Need for Children's Comprehensive Medical Rehabilitation Services

No universally accepted methodology exists for determining the need of children's comprehensive medical rehabilitation services. The bed need methodology in the previous section addresses need for all types of comprehensive medical rehabilitation beds, including those for children.

CERTIFICATE OF NEED CRITERIA AND STANDARDS FOR COMPREHENSIVE MEDICAL REHABILITATION BEDS/SERVICES

104 Certificate of Need Criteria and Standards for Comprehensive Medical Rehabilitation Beds/Services

Note: Should the Mississippi State Department of Health receive a Certificate of Need application regarding the acquisition and/or otherwise control of major medical equipment or the provision of a service for which specific CON criteria and standards have not been adopted, the application shall be deferred until the Department of Health has developed and adopted CON criteria and standards. If the Department has not developed CON criteria and standards within 180 days of receiving a CON application, the application will be reviewed using the general CON review criteria and standards presented in the *Mississippi Certificate of Need Review Manual* and all adopted rules, procedures, and plans of the Mississippi State Department of Health.

104.01 Policy Statement Regarding Certificate of Need Applications for Comprehensive Medical Rehabilitation Beds/Services

- 1. <u>Definition</u>: Comprehensive Medical Rehabilitation Services provided in a freestanding comprehensive medical rehabilitation hospital or comprehensive medical rehabilitation distinct part unit are defined as intensive care providing a coordinated multidisciplinary approach to patients with severe physical disabilities that require an organized program of integrated services. These disabilities include: stroke, spinal cord injury, congenital deformity, amputation, major multiple trauma, fractures or the femur (hip fracture), brain injury, polyarthritis, including rheumatoid arthritis, or neurological disorders, including multiple sclerosis, motor neuron disease, polyneuropathy, muscular dystrophy, and Parkinson's Disease.
- 2. <u>Planning Areas</u>: The state as a whole shall serve as a single planning area for determining the need of comprehensive medical rehabilitation beds/services.
- 3. Comprehensive Medical Rehabilitation Services:
 - Level I Level I comprehensive medical rehabilitation providers may provide treatment services for all rehabilitation diagnostic categories.
 - Level II Level II comprehensive medical rehabilitation providers may provide treatment services for all rehabilitation diagnostic categories except: (1) spinal cord injuries, (2) congenital deformity, and (3) brain injury.
- 4. <u>CMR Need Determination</u>: The Mississippi State Department of Health shall determine the need for Level I comprehensive rehabilitation beds/services based upon a formula of 0.08 beds per 1,000 population for the state as a whole.
 - The Mississippi State Department of Health shall determine need for Level II comprehensive medical rehabilitation beds/services based upon a formula of 0.0623 beds per 1,000 population for the state as a whole. Table 12-3 shows the current need for comprehensive medical rehabilitation beds.
- 5. <u>Present Utilization of Rehabilitation Services</u>: When reviewing CON applications, the MSDH shall consider the utilization of existing services and the presence of valid CONs for services.

- 6. Minimum Sized Facilities/Units: Freestanding comprehensive medical rehabilitation facilities shall contain not less than 60 beds. Hospital-based Level I comprehensive medical rehabilitation units shall contain not less than 20 beds. If the established formula reveals a need for more than ten beds, the MSDH may consider a 20-bed (minimum sized) unit for approval. Hospital-based Level II comprehensive medical rehabilitation facilities are limited to a maximum of 20 beds. New Level II rehabilitation units shall not be located within a 45 mile radius of any other CMR facility.
- 7. Expansion of Existing CMR Beds: Before any additional CMR beds, for which CON review is required, are approved for any facility presently having CMR beds, the currently licensed CMR beds at said facility shall have maintained an occupancy rate of at least 80 percent for the most recent 12-month licensure reporting period or at least 70 percent for the most recent two years.
- 8. Priority Consideration: When reviewing two or more competing CON applications, the MSDH shall use the following factors in the selection process, including, but not limited to, a hospital having a minimum of 160 licensed acute care beds as of January 1, 2000; the highest average daily census of the competing applications; location of more than 45 mile radius from an existing provider of comprehensive medical rehabilitation services; proposed comprehensive range of services; and the patient base needed to sustain a viable comprehensive medical rehabilitation service.
- 9. <u>Children's Beds/Services</u>: Should a CON applicant intend to serve children, the application shall include a statement to that effect.
- 10. Other Requirements: Applicants proposing to provide CMR beds/services shall meet all requirements set forth in CMS regulations as applicable, except where additional or different requirements, as stated in the *State Health Plan* or in the licensure regulations, are required. Level II comprehensive medical rehabilitation units are limited to a maximum size of 20 beds and must be more than a 45 mile radius from any other Level I or Level II rehabilitation facility.
- 11. Enforcement: In any case in which the MSDH finds a Level II Provider has failed to comply with the diagnosis and admission criteria as set forth above, the provider shall be subject to the sanctions and remedies as set forth in Section 41-7-209 of the Mississippi Code of 1972, as amended, and other remedies available to the MSDH in law or equity.
- 12. Effective July 1, 1994, no health care facility shall be authorized to add any beds or convert any beds to another category of beds without a Certificate of Need under the authority of Section 41-7-191(1)(c), unless there is a projected need for such beds in the planning district in which the facility is located.
- 13. Effective March 4, 2003, if a health care facility has voluntarily delicensed some of its existing bed complement, it may later relicense some or all of its delicensed beds without the necessity of having to acquire a Certificate of Need. The Department of Health shall maintain a record of the delicensing health care facility and its voluntarily delicensed beds and continue counting those beds as part of the state's total bed count for health care planning purposes.

104.02 Certificate of Need Criteria and Standards for Comprehensive Medical Rehabilitation Beds/Services

The MSDH will review applications for a CON for the establishment, offering, or expansion of comprehensive medical rehabilitation beds and/or services under the statutory requirements of Sections 41-7-173, 41-7-191, and 41-7-193, Mississippi Code 1972, Annotated, as amended. The MSDH will also review applications for Certificate of Need according to the general criteria listed in the *Mississippi Certificate of Need Review Manual*; all adopted rules, procedures, and plans of the Mississippi State Department of Health; and the specific criteria and standards listed below.

In addition, comprehensive rehabilitation services are reviewable if the proposed provider has not provided such services on a regular basis within twelve (12) months prior to the time such services would be offered. The twenty (20) bed hospital-based comprehensive medical rehabilitation facilities which are operational or approved on January 1, 2001, are *grandfathered* and shall not be required to obtain a Certificate of Need as long as the services are provided continuously by those facilities and are limited to the diagnoses set forth below for Level II comprehensive medical rehabilitation facilities.

1. Need Criterion:

a. **New/Existing Comprehensive Medical Rehabilitation Beds/Services**: The need for Level I comprehensive medical rehabilitation beds in the state shall be determined using a methodology of 0.08 beds per 1,000 population. The state as a whole shall be considered as a single planning area.

The need for Level II comprehensive medical rehabilitation beds in the state shall be determined using a methodology of 0.0623 comprehensive medical rehabilitation beds per 1,000 population. The state as a whole shall be considered a planning area.

- b. **Projects which do not involve the addition of any CMR beds**: The applicant shall document the need for the proposed project. Documentation may consist of, but is not necessarily limited to, citing of licensure or regulatory code deficiencies, institutional long-term plans (duly adopted by the governing board), recommendations made by consultant firms, and deficiencies cited by Accreditation Agencies (JCAHO, CAP).
- c. **Projects which involve the addition of beds**: The applicant shall document the need for the proposed project. Exception: Notwithstanding the service specific need requirements as stated in "a" above, the MSDH may approve additional beds for facilities which have maintained an occupancy rate of at least 80 percent for the most recent 12-month licensure reporting period or at least 70 percent for the most recent two (2) years.
- d. **Level II Trauma Centers**: The applicant shall document the need for the proposed CMR project. Exception: Notwithstanding the forty-five (45) mile radius distance requirement from an existing CMR provider, the MSDH may approve the establishment of a 20-bed Level II CMR unit for any hospital without CMR beds which holds Level II Trauma care designation on July 1, 2003, as well as on the date the Certificate of Need application is filed.

- 2. Applicants proposing to establish Level I comprehensive medical rehabilitation services shall provide treatment and programs for one or more of the following conditions:
 - a. stroke,
 - b. spinal cord injury,
 - c. congenital deformity,
 - d. amputation,
 - e. major multiple trauma,
 - f. fractures of the femur (hip fracture),
 - g. brain injury,
 - h. polyarthritis, including rheumatoid arthritis, or
 - i. neurological disorders, including multiple sclerosis, motor neuron disease, polyneuropathy, muscular dystrophy, and Parkinson's Disease.

Applicants proposing to establish Level II comprehensive medical rehabilitation services shall be prohibited from providing treatment services for the following rehabilitation diagnostic categories: (1) spinal cord injury, (2) congenital deformity, and (3) brain injury.

Facilities providing Level I and Level II comprehensive medical rehabilitation services shall include on their *Annual Report of Hospitals* submitted to the MSDH the following information: total admissions, average length of stay by diagnosis, patient age, sex, race, zip code, payor source, and length of stay by diagnosis.

- 3. Staffing and Services
 - a. Freestanding Level I Facilities
 - i. Shall have a Director of Rehabilitation who:
 - (1) provides services to the hospital and its inpatient clientele on a full-time basis;
 - (2) is a Doctor of Medicine or Osteopathy licensed under state law to practice medicine or surgery; and
 - (3) has had, after completing a one-year hospital internship, at least two years of training in the medical management of inpatients requiring rehabilitation services.
 - ii. The following services shall be provided by full-time designated staff:
 - (1) speech therapy

- (2) occupational therapy
- (3) physical therapy
- (4) social services
- iii. Other services shall be provided as required, but may be by consultant or on a contractual basis.

b. Hospital-Based Units

- i. Both Level I and Level II hospital-based units shall have a Director of Rehabilitation who:
 - (1) is a Doctor of Medicine or Osteopathy licensed under state law to practice medicine or surgery;
 - (2) has had, after completing a one-year hospital internship, at least two years of training or experience in the medical management of inpatients requiring rehabilitation services; and
 - (3) provides services to the unit and its inpatients for at least 20 hours per week.
- ii. The following services shall be available full time by designated staff:
 - (1) physical therapy
 - (2) occupational therapy
 - (3) social services
- iii. Other services shall be provided as required, but may be by consultant or on a contractual basis.

104.03 Certificate of Need Criteria and Standards for Children's Comprehensive Medical Rehabilitation Beds/Services

Until such time as specific criteria and standards are developed, the MSDH will review CON applications for the establishment of children's comprehensive medical rehabilitation services under the general criteria and standards listed in the *Mississippi Certificate of Need Review Manual* in effect at the time of submission of the application, and the preceding criteria and standards listed.

104.04 Comprehensive Medical Rehabilitation Bed Need Methodology

The determination of need for Level I CMR beds/services will be based on 0.08 beds per 1,000 population in the state as a whole for the year 2010. Table 12-3 presents Level I CMR bed need.

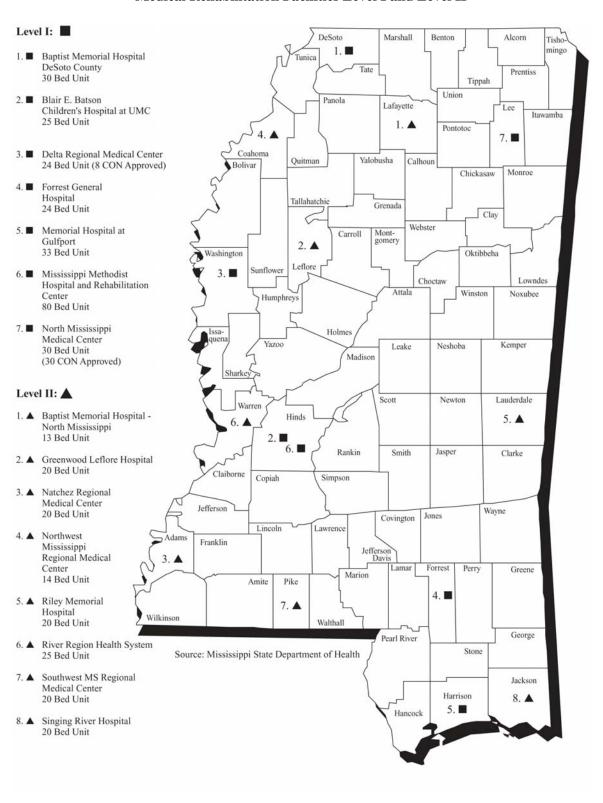
The determination of need for Level II CMR beds/services will be based on 0.0623 beds per 1,000 population in the state as a whole for the year 2110. Table 12-3 presents Level II CMR bed need.

Table 12 - 3 Comprehensive Medical Rehabilitation Bed Need 2007

Level	Estimated Population 2010	Number Licensed/CON- Approved CMR Beds	Number of CMR Beds Needed	Difference
Level I	2,975,551	284	238	-46
Level II	2,975,551	152	185	33

Source: Applications for renewal of hospital license for Fiscal Year 2008; *Mississippi Population Projections 2010, 2015, and 2020,.* Center for Policy Research and Planning, Mississippi Institutions of Higher Learning, August 2005.

Map 12 - 1 Location of Comprehensive Medical Rehabilitation Facilities Level I and Level II



CHAPTER 13 OTHER HEALTH SERVICES



Chapter 13 Other Health Services

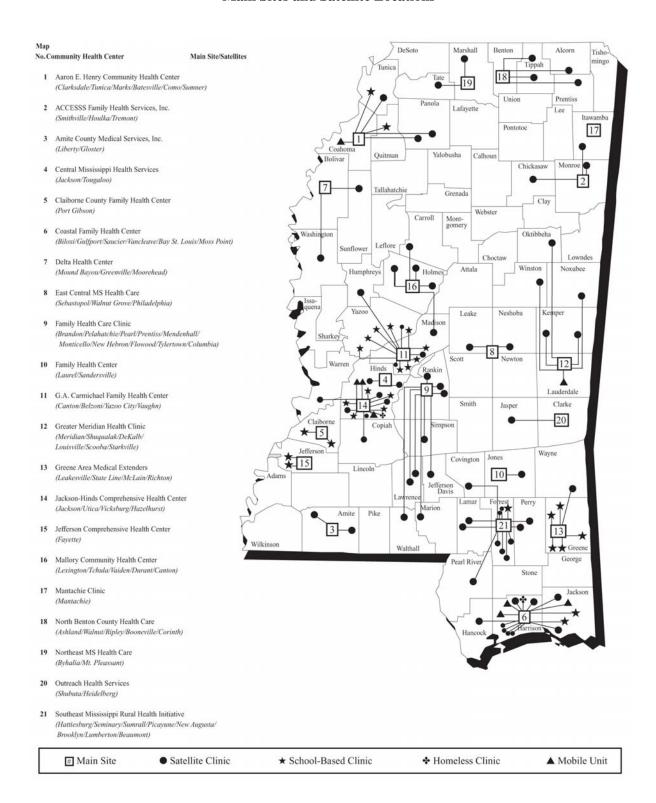
Other ambulatory health services consist of primary, specialty, and supportive medical services provided on an outpatient basis, in contrast to services provided in the home or to persons who are inpatients. The term ambulatory care implies that patients must travel to a location outside the home to receive services that do not require an overnight hospital stay. This chapter describes several organizations which provide ambulatory care in Mississippi. In addition, the chapter discusses home health services in Mississippi.

100 Community Health Centers

Community Health Centers (CHCs) are private, non-profit community-based health care organizations established to provide preventive and primary health care services to people who face significant access barriers to the health care system. The centers receive federal grant funds from the Department of Health and Human Services under Section 330 of the Public Health Service Act. This federal support subsidizes the cost of care for indigent and uninsured individuals and covers the cost of non-reimbursable services such as preventive care and health education. The overall health status and special health needs of the CHC service area population determine the federal funding level. A community-based governing body provides direction and grant fund accountability for each CHC.

CHC staffs include primary care physicians, dentists, nurse practitioners, physician assistants, and other health care providers. The centers provide comprehensive health services, including medical, dental, radiology, pharmacy, nutrition, health education, social services, and transportation. Mississippi now has 22 Community Health Centers with 154 satellite clinics. Map 13-1 shows the location of the 21 community health centers. During calendar year 2006, these centers provided medical, dental, and other services to 305,260 Mississippians and recorded 929,952 patient visits; 44.1 percent of community health center patients serviced in 2006 (latest available data) were uninsured.

Map 13 - 1 Mississippi Community Health Centers (Section 330) Main Sites and Satellite Locations



101 Hospital Outpatient Services

The following table shows the number of visits to hospital emergency rooms and hospital outpatient clinics in FY 2007. These statistics represent an increase over 2006's total of 4,034,170 visits to hospital emergency rooms and outpatient clinics.

Table 13 - 1 Selected Data for Hospital-Based or Affiliated Outpatient Clinics by General Hospital Service Area FY 2007

General Hospital Service Area Mississippi	Number with Emergency Departments	Number of Emergency Room Visits 1,726,950	Number of Hospitals with Organized Outpatient Departments	Number of Outpatient Clinic Visits 2,691,080	Total Outpatient Visits 4,418,030
1	23	379,630	18	486,605	866,235
2	12	219,255	9	360,971	580,226
3	22	423,592	18	786,372	1,209,964
4	7	110,875	6	128,841	239,716
5	7	88,455	6	91,685	180,140
6	8	223,815	7	260,697	484,512
7	10	281,328	8	575,909	857,237

Source: Applications for Renewal of Hospital License for Calendar Year 2008 and FY 2007 Annual Hospital Report, Mississippi State Department of Health

102 Ambulatory Surgery Services

During FY 2007, 72 of the state's medical/surgical hospitals reported a total of 290,840 general surgical procedures. This number included 176,462 ambulatory surgeries, an increase of 9.46 percent over the 161,204 ambulatory surgeries performed in hospitals during 2006. The percentage of surgeries performed on an outpatient basis in hospitals has risen from 6.6 percent in 1981 to 60.7 percent in 2007. Table 13-2 displays hospital affiliated surgery data by general hospital service area.

Mississippi licenses 23 freestanding ambulatory surgery facilities. Table 13-3 shows the distribution of facilities and related ambulatory surgery data. The 23 facilities reported 71,151 procedures during calendar year 2007. Total outpatient surgeries (hospitals and freestanding facilities combined) comprised 68.4 percent of all surgeries performed in the state. The number of procedures performed in freestanding facilities was 19.7 percent of total surgeries in 2007.

Table 13 - 2 Selected Hospital Affiliated Ambulatory Surgery Data by General Hospital Service Area FY 2007

General Hospital Service Area Mississippi	Total Number of Surgeries 290,840	Number of Hospitals 72	Number of Ambulatory Surgeries 176,462	Ambulatory Surgeries / Total Surgeries (Percent of) 60.7	Number of Operating Rooms / Suites 420	Average ¹ Number of Surgical Procedures per Day / Suite 2.77
1	66,863	17	46,586	69.7	82	3.26
2	25,810	8	16,370	63.4	46	2.24
3	92,684	18	50,663	54.7	133	2.79
4	24,085	7	16,732	69.5	48	2.01
5	17,662	6	12,854	72.8	25	2.83
6	22,113	6	10,481	47.4	36	2.46
7	41,623	10	22,776	54.7	50	3.33

¹ Based on 250 working days per year Source: Applications for Renewal of Hospital License for Calendar Year 2008 and FY 2007 Annual Hospital Report

Table 13 - 3
Selected Freestanding Ambulatory Surgery Data by County
CY 2007

Ambulatory Surgery Planning Area	County	Number of Freestanding Ambulatory Surgery Centers	Number Ambulatory Surgeries	Number of Operating Rooms/Suites	Number ¹ of Surgical Procedures Per Day/O.R. Suite
(ASPA)	Mississippi	23	71,151	86	3.31
1	Lafayette	1	2,981	3	3.97
1	Lee	1	6,506	6	4.34
2	DeSoto	1	1,594	2	3.19
3	Hinds	4	17,721	19	3.73
3	Madison	1	48	2	0.10
3	Rankin	1	3,339	5	2.67
6	Forrest	5	18,746	20	3.75
6	Jones	1	3,396	3	4.53
7	Harrison	5	12,695	17	2.99
7	Jackson	3	4,125	9	1.83

¹Based on 250 working days per year

Source: Survey of individual ambulatory surgery centers conducted April 2008; Division of Health Planning and Resource Development, Mississippi State Department of Health

Alcorn DeSoto Marshall Benton Tishomingo Tunica Prentiss Tippah Union Panola Lafayette Itawamba Pontotoc Coahoma Yalobusha Quitman Bolivar Calhoun Monroe Chickasaw Tallahatchie Grenada Clay Webster Mont-Carroll gomery Oktibbeha Washington Leflore 2 Sunflower Choctaw Lowndes Winston Noxubee Humphreys Attala Holmes Issa-Leake Yazoo Kemper Neshoba Madison Sharkey Warren Newton Scott Lauderdale Hinds 4 3 Smith Rankin Jasper Clarke Claiborne Simpson Copiah Jefferson Wayne Jones Covington Lawrence Lincoln Adams 6 Franklin Jefferson Davis Forrest Perry Greene Lamar Amite Pike Marion 5 Wilkinson Walthall Pearl River George Stone Mississippi Department of Health, Office of Policy and Planning Source: Harrison Jackson Hancock

Map 13 - 2 Ambulatory Surgery Planning Areas

103 Home Health Care

Mississippi licensure regulations define a home health agency as: "a public or privately owned agency or organization, or a subdivision of such an agency or organization, properly authorized to conduct business in Mississippi, which is primarily engaged in providing to individuals at the written direction of a licensed physician, in the individual's place of residence, skilled nursing services provided by or under the supervision of a registered nurse licensed to practice in Mississippi, and one or more of the following additional services or items:

- 1. physical, occupational, or speech therapy
- 2. medical social services
- 3. home health aide services
- 4. other services as approved by the licensing agency
- 5. medical supplies, other than drugs and biologicals, and the use of medical appliances
- 6. medical services provided by a resident in training at a hospital under a teaching program of such hospital."

All skilled nursing services and the services listed in items 1 through 4. must be provided directly by the licensed home health agency. For the purposes of this *Plan*, "directly" means either through an agency employee or by an arrangement with another individual not defined as a health care facility in Section 41-7-173 (h), Mississippi Code 1972, as amended. The requirements of this paragraph do not apply to health care facilities which had contracts for the above services with a home health agency on January 1, 1990.

103.01 Home Health Status

Mississippi's 2006 Report on Home Health Agencies (the latest available) indicated that 75,176 Mississippians received home health services during the year, an increase of 13.7 percent from the 66,106 patients served in 2005. There were 2,606,619 home health care visits made in 2006. Each patient (all payor sources) received an average of 35 visits. Mississippi has 15 hospital-based home health agencies, 35 freestanding agencies (including three Memphis agencies providing services in Mississippi), and 10 regional home health agencies operated by the MSDH. Map 13-3 shows the central office locations, by type, of all home health agencies in Mississippi.

Tennessee 🛕 DeSoto Marshall Benton Alcorn Tate Prentiss Tippah Public Health Departments Union Hospital Based Panola Lafayette Itawamba Free-standing Pontotoc Coahoma Quitman Yalobusha Bolivar Calhoun Monroe Chickasaw Tallahatchie Grenada Clay Webster Carroll Montgomery Washington Oktibbeha Leflore Sunflower Arkansas Choctaw Lowndes Alabama Winston Attala Noxubee Humphreys Louisiana Issa-Holmes quena Yazoo Leake Kemper Neshoba Madison Scott Lauderdale Warrer Newton Hinds Rankin Jasper Smith Clarke Claiborne Simpson Copiah Jefferson Jones Wayne Covington Lawrence Lincoln Adam Franklin Jefferson Davis Forrest Perry Greene Lamar Marion Amite Pike Wilkinson Walthall Pearl River George Stone Mississippi State Department of Health, Division of Health Facilities Licensure and Certification and Bureau of Home Health Source: Jackson Hancock

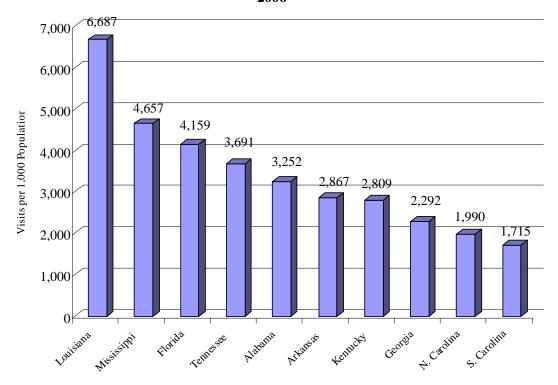
Map 13 - 3 Location of Home Health Agencies

Table 13 - 4
Medicare Home Health Statistics
in the Ten-State Region
January 1, 2006 – December 31, 2006

	2010 Population 65+	2006 Total Medicare-Paid Home Health Visits	Medicare-Paid Home Health Visits per 1,000 Population 65+	Total Medicare Reimbursement	Total Medicare Home Health Patients	Average Reimbursement per Patient	Average Visits per Patient
Region Total	9,575,245	33,391,572	3,487	\$4,122,299,403	838,078	\$4,919	40
Alabama	648,889	2,110,102	3,252	\$277,544,495	59,696	\$4,649	35
Arkansas	412,152	1,181,544	2,867	\$129,696,184	31,713	\$4,090	37
Florida	3,418,697	14,218,211	4,159	\$1,531,933,169	291,701	\$5,252	49
Georgia	980,824	2,247,857	2,292	\$329,441,518	76,134	\$4,327	30
Kentucky	557,471	1,565,802	2,809	\$212,186,704	51,468	\$4,123	30
Louisiana	582,340	3,893,827	6,687	\$462,634,741	69,233	\$6,682	56
Mississippi	379,025	1,765,051	4,657	\$234,162,655	44,152	\$5,304	40
North Carolina	1,161,164	2,311,075	1,990	\$356,714,087	95,212	\$3,747	24
South Carolina	605,660	1,038,474	1,715	\$171,071,228	42,149	\$4,059	25
Tennessee	829,023	3,059,629	3,691	\$416,914,622	76,620	\$5,441	40

Source: Palmetto GBA - Medicare Statistical Analysis Department, HCIS (Health Care Information System), April 20, 2008

Figure 13 - 1
Total Medicare Paid Home Health Visits Per 1,000 Population
Aged 65+ in the Ten-State Region
2006



Note: 2006 Average Home Health Visits per 1,000 Population Aged 65+ in the Ten-State Region is 3487.

10

104 End Stage Renal Disease

End stage renal disease (ESRD) describes the loss of kidney function from chronic renal failure to the extent that the remaining kidney function will no longer sustain life. The kidney's function of filtering waste products from the blood and removing fluid and salts from the body is essential for life; consequently, if untreated, end stage renal disease results in death.

Treatment generally consists of either transplantation or dialysis. Dialysis consists of either peritoneal dialysis or hemodialysis. In peritoneal dialysis, the patient's own abdominal membrane is part of the "equipment". A dialyzing fluid is placed in the abdominal cavity through a plastic tube, and waste products (fluid and salts) exchange across the peritoneal membrane between the patient's blood and the dialyzing fluid. Hemodialysis is the process by which an artificial kidney machine "washes" metabolic waste products from the bloodstream and removes fluids and salts.

The kidney machine or peritoneal dialysis mimics the function normally done by the kidney. Dialysis can be done either by the patient and an assistant in the home, in a facility, or by professional staff in a hospital or limited care facility. Mississippi had 70 ESRD facilities providing maintenance dialysis services as of June 2008, and four additional facilities CON-approved but not yet operational. Map 13-4 shows the facility locations and Table 13-5 shows the number of existing and CON approved ESRD facilities by county.

Kidney transplantation is the treatment of choice for most patients with end stage renal failure. Unfortunately, suitable kidneys will probably never be available in the number that would be required to treat everyone with this mode of therapy. In kidney transplantation, a healthy kidney is removed from a donor and placed into an ESRD patient. Donors for kidney transplantation may come either from a close relative, such as a sibling or parent, or from an emotionally connected donor, such as a spouse or close associate. Kidneys may also be obtained from cadaver donors who have the closest matching tissue type. Living donors are preferred because they function longer than cadaver kidneys – 30 years for a living donor versus 15 years for a cadaver kidney.

The University of Mississippi Medical Center, the only kidney transplant program in the state, performed 98 cadaver and four living-donor transplants during the calendar year 2007. It is certified by membership in the United Network of Organ Sharing, a private agency under contract from the Health Care Financing Administration. Transplant results are comparable to those with transplant programs with similar population basis and can be viewed on the Internet under www.ustransplants.org. Approximately, an additional 50 transplants in Mississippi residents are performed in neighboring states.

Table 13 - 5
Number of Existing and CON Approved ESRD Facilities by County

Number of Existing and CON Approved ESRD Fac	Number of Certified
	and CON Approved
FSDD Facilities by County	Stations
ESRD Facilities by County Adams	Stations 31
RCG of Natchez	31
Red of Funding	31
Alcorn	22
RCG of Corinth	22
Attala	15
Central Dialysis Unit-Kosciusko	15
Bolivar	29
RCG of Cleveland	29 29
RCG of Cicveland	29
Claiborne	9
Renex Dialysis Facility of Port Gibson - Port Gibson	9
Clarke	9
Pachuta Dialysis	9
	24
Coahoma RCG of Clarksdale	34 34
RCG of Clarksdate	34
Copiah	29
Central Dialysis of Hazlehurst	12
NRI of Hazlehurst	17
Covington	21
Collins Dialysis Unit - Collins	21
D.C. 4	40
DeSoto RCG of Southaven	40 40
RCO of Southaven	40
Forrest	50
Hattiesburg Clinic Dialysis Unit	50
,	
Franklin	4
Magnolia Dialysis Meadville	4
Comme	10
George Lucedale Dialysis	12 12
Luccuaic Diarysis	12
Grenada	27
RCG of Grenada	27
Hancock	12
South Miss Kidney Center - Bay St. Louis	12

¹ CON Approved but not yet licensed

Table 13 - 5 (con't)
Number of Existing and CON Approved ESRD Facilities by County

	Number of Certified
	and CON Approved
ECDD Facilities by County	Stations
ESRD Facilities by County Harrison	Stations 82
	22
South Mississippi Center of Biloxi South Miss Kidney Center - Gulfport	20
South Miss Kidney Center - Guirport South Miss Kidney Center - Orange Grove	16
South Miss Kidney Center - Orange Grove South Miss Kidney Center - D'Iberville	8
	8 16
South Miss Kidney Center - North Gulfport	10
Hinds	237
Central Dialysis Unit	38
BMA of Southwest Jackson	29
NRI - Jackson North	50
NRI - Jackson South	31
NRI - Jackson South	18
University Hospital and Clinics Outpatient Dialysis - Jackson	36
University Hospital & Clinics Transplantation	35
Oniversity Hospital & Chines Hansplantation	33
Holmes	17
NRI -Lexington	17
INKI -Lexington	17
Humphreys	6
RCG of Belzoni	6
Red of Belzoni	U
Issaquena	13
RCG of Mayersville	13
Jackson	43
Ocean Springs Dialysis	16
Pascagoula Dialysis	27
Jasper	15
Bay Springs Dialysis Unit - Bay Springs	15
Jones	34
Laurel Dialysis Center - Laurel	34
Lafayette	28
RCG Oxford	28
Lauderdale	56
RCG of Meridian	56
Lawrence	15
Silver Creek Dialysis	15
Leake	15
NRI of Carthage	15

¹ CON Approved but not yet licensed

Table 13-5 (con't)
Number of Existing and CON Approved ESRD Facilities by County

Number of Existing and CON Approved ESRD Facilities by County Number of Certified and	
ESRD Facilities by County	CON Approved Stations
Lee	28
RCG of Tupelo	28
Leflore	28
RCG of Greenwood	28
Lincoln	32
RCG of Brookhaven	32
Lowndes	36
RCG of Columbus	36
Madison	40
Central Dialysis, Inc - Canton	18
NRI of Canton	22
Marion	30
Columbia Dialysis Unit - Columbia	30
Marshall	20
RCG of Holly Springs	20
Monroe	30
RCG of Aberdeen	30
Montgomery	6
RCG of Montgomery County	6
Neshoba	30
RCG of Philadelphia	30
Newton	16
RCG of Newton	16
Noxubee	14
RCG of Macon	14
Oktibbeha	21
RCG of Starkville	21
Panola	24
FMC of Sardis	24
Pearl River	19
Pearl River Dialysis Center - Picayune	19
1 can rever Diarysis Conton - 1 leaguile	17

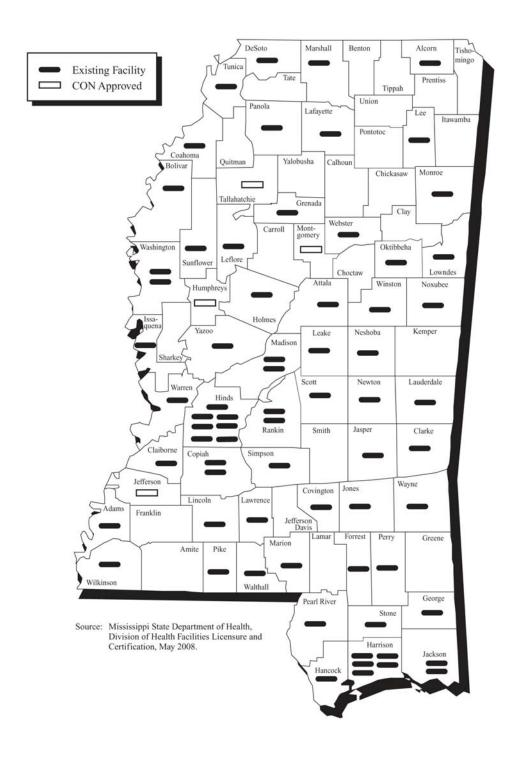
¹ CON Approved but not yet licensed

Table 13-5 (con't)
Number of Existing and CON Approved ESRD Facilities by County

Number of Existing and CON Approved ESRI	
	Number of Certified and
ESRD Facilities by County	CON Approved Stations
Perry	16
Richton Dialysis Unit	16
Pike	28
RCG of McComb	28
Rankin FMC Dialysis Services of Rankin County-Brandon NRI-Brandon	34 14 20
Scott Central Dialysis Unit of Forest	14 14
Simpson Cental Dialysis Unit of Magee	18 18
Stone	12
Wiggins Dialysis Unit - Wiggins	12
Sunflower	21
RCG of Indianola	21
Tunica Tunica Dialysis- Tunica	12 12
Walthall Tylertown Dialysis Unit - Tylertown	20 20
Warren	21
RCG of Vicksburg	21
Washington Mid-Delta Kidney Center, Inc RCG of Greenville	40 2 38
Wayne	15
Waynesboro Renal Dialysis Unit - Waynesboro	15
Webster	13
FMC of Europa	13
Wilkinson	17
RCG of Centerville	17
Winston	17
RCG of Louisville	17
Yazoo	19
FMC - Yazoo City	19
State Total	1,596

¹CON Approved but not yet licensed

Map 13 - 4 End Stage Renal Disease Facilities



CERTIFICATE OF NEED CRITERIA AND STANDARDS FOR OTHER HEALTH SERVICES

105 Certificate of Need Criteria and Standards for Ambulatory Surgery Services

Note: Should the Mississippi State Department of Health receive a Certificate of Need application regarding the acquisition and/or otherwise control of major medical equipment or the provision of a service for which specific CON criteria and standards have not been adopted, the application shall be deferred until the Department of Health has developed and adopted CON criteria and standards. If the Department has not developed CON criteria and standards within 180 days of receiving a CON application, the application will be reviewed using the general CON review criteria and standards presented in the *Mississippi Certificate of Need Review Manual* and all adopted rules, procedures, and plans of the Mississippi State Department of Health.

105.01 Policy Statement Regarding Certificate of Need Applications for Ambulatory Surgery Services

- 1. <u>Ambulatory Surgery Planning Areas (ASPAs)</u>: The Mississippi State Department of Health (MSDH) shall use the ASPAs as outlined on Map 13-2 of this Plan for planning and Certificate of Need (CON) decisions. The need for ambulatory surgery facilities in any given ASPA shall be calculated independently of all other ASPAs.
- 2. Ambulatory Surgery Facility Service Areas: An applicant's Ambulatory Surgery Facility Service Area must have a population base of approximately 60,000 within 30 minutes normal driving time or 25 miles, whichever is greater, of the proposed/established facility. Note: Licensure standards require a freestanding facility to be within 15 minutes traveling time of an acute care hospital and a transfer agreement with said hospital must be in place before a CON may be issued. Additionally, the ambulatory surgery facility service area must have a stable or increasing population.
- 3. <u>Definitions</u>: The Glossary of this Plan includes the definitions in the state statute regarding ambulatory surgery services.
- 4. <u>Surgeries Offered</u>: The MSDH shall not approve single service ambulatory surgery centers. Only multi-specialty ambulatory surgery center proposals may be approved for a CON.
- 5. <u>Minimum Surgical Operations</u>: The minimum of 1,000 surgeries required to determine need is based on five (5) surgeries per operating room per day x 5 days per week x 50 weeks per year x 80 percent utilization rate.
- 6. <u>Present Utilization of Ambulatory Surgery Services</u>: The MSDH shall consider the utilization of existing services and the presence of valid CONs for services within a given ASPA when reviewing CON applications.
- 7. Optimum Capacity: The optimum capacity of an ambulatory surgery facility is 800 surgeries per operating room per year. The MSDH shall not issue a CON for the establishment or expansion of an additional facility(ies) unless the existing facilities within the ASPA have performed in aggregate at least 800 surgeries per operating room per year for the most recent 12-month reporting period, as reflected in data supplied to and/or verified by the MSDH. The MSDH may collect additional

information it deems essential to render a decision regarding any application. Optimum capacity is based on four (4) surgeries per operating room per day x 5 days per week x 50 weeks per year x 80 percent utilization rate.

- 8. <u>Conversion of Existing Service</u>: Applications proposing the conversion of existing inpatient capacity to hospital-affiliated ambulatory surgical facilities located within the hospital shall receive approval preference over detached or freestanding ambulatory surgical facilities if the applicant can show that such conversion is less costly than new construction and if the application substantially meets other adopted criteria.
- 9. <u>Construction/Expansion of Facility</u>: Any applicant proposing to construct a new facility or major renovation to provide ambulatory surgery must propose to build/renovate no fewer than two operating rooms.
- 10. <u>Indigent/Charity Care</u>: The applicant shall be required to provide a "reasonable amount" of indigent/charity care as described in Chapter 1 of this Plan.

105.02 Certificate of Need Criteria and Standards for Ambulatory Surgery Services

The MSDH will review applications for a CON for new ambulatory surgery facilities, as defined in Mississippi law, under the statutory requirements of Sections 41-7-173, 41-7-191, and 41-7-193, Mississippi Code of 1972 Annotated, as amended. The MSDH will also review applications submitted for Certificate of Need in accordance with the rules and regulations in the *Mississippi Certificate of Need Review Manual*; all adopted rules, procedures, and plans of the Mississippi State Department of Health; and the specific criteria and standards listed below.

The offering of ambulatory surgery services is reviewable if the proposed provider has not provided those services on a regular basis within twelve (12) months prior to the time such services would be offered. In addition, ambulatory surgery services require CON review when the establishment or expansion of the services involves a capital expenditure in excess of \$2,000,000.

- 1. Need Criterion: The applicant shall demonstrate that the proposed ambulatory surgery facility shall perform a minimum average of 1,000 surgeries per operating room per year.
- 2. The applicant must document that the proposed Ambulatory Surgery Facility Service Area has a population base of approximately 60,000 within 30 minutes travel time.
- 3. An applicant proposing to offer ambulatory surgery services shall document that the existing facilities in the ambulatory surgery planning area have been utilized for a minimum of 800 surgeries per operating room per year for the most recent 12-month reporting period as reflected in data supplied to and/or verified by the Mississippi State Department of Health. The MSDH may collect additional information it deems essential to render a decision regarding any application.
- 4. The applicant must document that the proposed program shall provide a full range of surgical services in general surgery.

- 5. The applicant must provide documentation that the facility will be economically viable within two years of initiation.
- 6. The proposed facility must show support from the local physicians who will be expected to utilize the facility.
- 7. Medical staff of the facility must live within a 25-mile radius of the facility.
- 8. The proposed facility must have a formal agreement with a full service hospital to provide services which are required beyond the scope of the ambulatory surgical facility's programs. The facility must also have a formal process for providing follow-up services to the patients (e.g., home health care, outpatient services) through proper coordination mechanisms.
- 9. <u>Indigent/Charity Care</u>: The applicant shall affirm that the applicant will provide a "reasonable amount" of indigent/charity care by stating the amount of indigent/charity care the applicant intends to provide.

106 Certificate of Need Criteria and Standards for Home Health Agencies/Services

Note: Should the Mississippi State Department of Health receive a Certificate of Need application regarding the acquisition and/or otherwise control of major medical equipment or the provision of a service for which specific CON criteria and standards have not been adopted, the application shall be deferred until the Department of Health has developed and adopted CON criteria and standards. If the Department has not developed CON criteria and standards within 180 days of receiving a CON application, the application will be reviewed using the general CON review criteria and standards presented in the *Mississippi Certificate of Need Review Manual* and all adopted rules, procedures, and plans of the Mississippi State Department of Health.

106.01 Policy Statement Regarding Certificate of Need Applications for the Establishment of a Home Health Agency and/or the Offering of Home Health Services

- 1. <u>Service Areas</u>: The need for home health agencies/services shall be determined on a county by county basis.
- 2. <u>Determination of Need</u>: A possible need for home health services may exist in a county if for the most recent calendar year available that county had fewer home health care visits per 1,000 elderly (65+) population than the average number of visits received per 1,000 elderly (65+) in the "ten-state region" consisting of Alabama, Arkansas, Florida, Georgia, Kentucky, Louisiana, Mississippi, North Carolina, South Carolina, and Tennessee. That number is currently 3,487, as shown in Table 13-4 (CY 2006 is most recent data available).
- 3. <u>Unmet Need</u>: If it is determined that an unmet need exists in a given county, the unmet need must be equivalent to 50 patients in each county proposed to be served. Based on 2006 data 2,000 visits approximates 50 patients.

4. All CON applications for the establishment of a home health agency and/or the offering of home health services shall be considered substantive and will be reviewed accordingly.

106.02 Certificate of Need Criteria and Standards for the Establishment of a Home Health Agency and/or the Offering of Home Heath Services

If the present moratorium were removed or partially lifted, the MSDH would review applications for a CON for the establishment of a home health agency and/or the offering of home health services under the applicable statutory requirements of Sections 41-7-173, 41-7-191, and 41-7-193, Mississippi Code of 1972, as amended. The MSDH will also review applications submitted for CON according to the general criteria as listed in the *Mississippi Certificate of Need Review Manual*; all adopted rules, procedures, and plans of the MSDH; and the specific criteria and standards listed below.

The development or otherwise establishment of a home health agency requires CON. The offering of home health services is reviewable if the proposed provider has not provided those services on a regular basis within the period of twelve (12) months prior to the time such services would be offered.

- 1. Need Criterion: The applicant shall document that a possible need for home health services exists in each county proposed to be served using the methodology contained in this section of the *Plan*.
- 2. The applicant shall state the boundaries of the proposed home health service area in the application.
- 3. The applicant shall document that each county proposed to be served has an unmet need equal to 50 patients, using a ratio of 2,000 patient visits equals 50 patients.
- 4. The applicant shall document that the home office of a new home health agency shall be located in a county included in the approved service area of the new agency. An existing agency receiving CON approval for the expansion of services may establish a sub-unit or branch office if such meets all licensing requirements of the Division of Licensure.
- 5. The application shall document the following for each county to be served:
 - a. Letters of intent from physicians who will utilize the proposed services.
 - b. Information indicating the types of cases physicians would refer to the proposed agency and the projected number of cases by category expected to be served each month for the initial year of operation.
 - c. Information from physicians who will utilize the proposed service indicating the number and type of referrals to existing agencies over the previous 12 months.
 - d. Evidence that patients or providers in the area proposed to be served have attempted to find services and have not been able to secure such services.

- e. Projected operating statements for the first three years, including:
 - i. total cost per licensed unit;
 - ii. average cost per visit by category of visit; and
 - iii. average cost per patient based on the average number of visits per patient.
- 6. Information concerning whether proposed agencies would provide services different from those available from existing agencies.

106.03 Statistical Need Methodology for Home Health Services

The methodology used to calculate the average number of visits per 1,000 elderly (65+) in the 10-state region is:

- 1. The 10-state region consists of Alabama, Arkansas, Florida, Georgia, Kentucky, Louisiana, Mississippi, North Carolina, South Carolina, and Tennessee.
- 2. The 2010 projected population aged 65 and older are estimates from each state.
- 3. Table 13-4 shows the average number of Medicare paid home health visits per 1,000 elderly (65+) for the 10-state region, according to 2006 data from Palmetto GBA Medicare Statistical Analysis Department of the Centers for Medicare and Medicaid Services. Figure 13-1 shows the total number of Medicare paid home health visits per 1,000 elderly in the 10-state region.
- 4. In 2006, the region average of home health visits per 1,000 population aged 65 and older was 3,487. An average patient in the region received 40 home health visits. Therefore 2,000 visits equal 50 patients. Note: The Mississippi average for 2006 was 4,657 visits (Medicare reimbursed) per 1,000 population aged 65 and older, and an average patient received 40 visits.

107 Certificate of Need Criteria and Standards for End Stage Renal Disease Facilities

Note: Should the Mississippi State Department of Health receive a Certificate of Need application regarding the acquisition and/or otherwise control of major medical equipment or the provision of a service for which specific CON criteria and standards have not been adopted, the application shall be deferred until the Department of Health has developed and adopted CON criteria and standards. If the Department has not developed CON criteria and standards within 180 days of receiving a CON application, the application will be reviewed using the general CON review criteria and standards presented in the *Mississippi Certificate of Need Review Manual* and all adopted rules, procedures, and plans of the Mississippi State Department of Health.

107.01 Policy Statement Regarding Certificate of Need Applications for the Establishment of End Stage Renal Disease (ESRD) Facilities

- 1. <u>Establishment of an ESRD Facility</u>: The provision or proposed provision of maintenance dialysis services constitutes the establishment of an ESRD facility if the proposed provider has not provided those services on a regular basis within the period of twelve (12) months prior to the time such services would be offered.
- 2. <u>Annual Review Cycle</u>: The MSDH shall accept and process CON applications proposing the establishment of ESRD facilities in accordance with the following review cycle:
 - a. Applications may be submitted only during the period beginning July 1 and ending September 1 (5:00 p.m.) each year.
 - b. All applications received during this period (July 1 through September 1 each year) which are deemed "complete" by October 1 of the year of submission, will be entered into the 90-day review cycle (October-December cycle).
 - c. The State Health Officer will make CON decisions on "complete" applications in the month of December each year.
 - d. Any CON application received other than in accordance with the above review cycle shall not be accepted by the Department, but shall be returned to the applicant.
- 3. <u>Type of Review</u>: CON applications for ESRD services shall be considered substantive as defined under the appropriate *Mississippi State Health Plan*, and "complete" competing applications from the same ESRD Facility Service Area shall be batched.
- 4. <u>ESRD Facility Service Area</u>: An ESRD Facility Service Area is defined as the area within thirty (30) highway miles of an existing or proposed ESRD facility. ESRD Facility Service Areas, including the Service Areas of existing facilities which overlap with the proposed Service Area, shall be used for planning purposes.

- 5. <u>CON Approval</u>: A CON application for the establishment of an ESRD facility shall be considered for approval only when each individual facility within an applicant's proposed ESRD Facility Service Area has maintained, at a minimum, an annual or prorated utilization rate of 80 percent as verified by the MSDH. The 12 months prior to the month of submission of the CON application shall be used to determine utilization, if such information is available and verifiable by the Department.
- 6. Need Threshold: For planning and CON purposes a need for an additional ESRD facility may exist when each individual operational ESRD station within a given ESRD Facility Service Area has maintained an annual utilization rate of 80 percent, i.e. an average of 749 dialyses per station per year.

7. Utilization Definitions:

- a. Full Utilization: For planning and CON purposes, full (100 percent) utilization is defined as an average of 936 dialyses per station per year.
- b. Optimum Utilization: For planning and CON purposes, optimum (75 percent) utilization is defined as an average of 702 dialyses per station per year.
- c. Need Utilization: For planning and CON purposes, need (80 percent) utilization is defined as an average of 749 dialyses per station per year.

These utilization definitions are based upon three (3) shifts per day six (6) days per week, or eighteen (18) shifts per week. Only equipment (peritoneal or hemodialysis) that requires staff assistance for dialysis and is in operation shall be counted in determining the utilization rate. Utilization of equipment in operation less than twelve (12) months shall be prorated for the period of time in actual use.

- 8. <u>Outstanding CONs</u>: ESRD facilities that have received CON approval but are not operational shall be considered to be operating at 50 percent, which is the minimum utilization rate for a facility the first year of operation.
- 9. <u>Utilization Data</u>: The Department may use any source of data, subject to verification by the Department, it deems appropriate to determine current utilization or projected utilization of services in existing or proposed ESRD facilities. The source of data may include, but is not limited to, Medicare Certification records maintained by the Division of Health Facilities Licensure and Certification, ESRD Network #8 data, and Centers for Medicare and Medicaid Services (CMS) data.
- 10. <u>Minimum Expected Utilization</u>: It is anticipated that a new ESRD facility may not be able to reach optimum utilization (75 percent) of four ESRD stations during the initial phase of operation. Therefore, for the purposes of CON approval, an application must demonstrate how the applicant can reasonably expect to have 50 percent utilization of a minimum of four ESRD stations by the end of the first full year of operation; 65 percent utilization by the end of the second full year of operation; and 75 percent utilization by the end of the third full year of operation.
- 11. <u>Minimum Size Facility</u>: No CON application for the establishment of a new ESRD facility shall be approved for less than four (4) stations.

- 12. <u>Non-Discrimination</u>: An applicant shall affirm that within the scope of its available services, neither the facility nor its staff shall have policies or procedures which would exclude patients because of race, color, age, sex, ethnicity, or ability to pay.
- 13. <u>Indigent/Charity Care</u>: An applicant shall be required to provide a "reasonable amount" of indigent/charity care as described in Chapter 1 of this *Plan*.
- 14. <u>Staffing</u>: The facility must meet, at a minimum, the requirements and qualifications for staffing as contained in 42 CFR 405.2100. In addition, the facility must meet all staffing requirements and qualifications contained in the service specific criteria and standards.
- 15. <u>Federal Definitions</u>: The definitions contained in 42 CFR 405.2100 through 405.2310 shall be used as necessary in conducting health planning and CON activities.
- 16. <u>Affiliation with a Renal Transplant Center</u>: ESRD facilities shall be required to enter into a written affiliation agreement with a renal transplant center.

107.02 Certificate of Need Criteria and Standards for End Stage Renal Disease (ESRD) Facilities

The Mississippi State Department of Health will review applications for a Certificate of Need for the establishment of an ESRD facility under the applicable statutory requirements of Sections 41-7-173, 41-7-191, and 41-7-193, Mississippi Code of 1972, as amended. The MSDH will also review applications for Certificate of Need according to the general criteria as listed in the *Mississippi Certificate of Need Review Manual*; all adopted rules, procedures, and plans of the Mississippi State Department of Health; and the specific criteria and standards listed below.

When a provider proposes to offer ESRD services in an ESRD facility service area where he does not currently provide services or proposes to transfer an existing ESRD unit(s) from a current location into a different ESRD facility service area, it will constitute the establishment of a new ESRD health care facility. (Note: The transfer of dialysis stations from an existing ESRD facility to any other location is a relocation of a health care facility or portion thereof and requires Certificate of Need review. Likewise, new dialysis stations placed into service at a site separate and distinct from an existing ESRD facility constitutes the establishment of a new health care facility and requires Certificate of Need review. Dialysis stations placed into service in an individual patient's home or residence, solely for the treatment of the individual patient concerned, are exempt from this regulation.)

107.02.01 Establishment of an End Stage Renal Disease (ESRD) Facility

1. Need Criterion: An applicant proposing the establishment of a limited care renal dialysis facility or the relocation of a portion of an existing ESRD facility's dialysis stations to another location shall demonstrate, subject to verification by the Mississippi State Department of Health, that each individual existing ESRD facility in the proposed ESRD Facility Service Area has (a) maintained a minimum annual utilization rate of eighty (80) percent, or (b) that the location of the proposed ESRD facility is in a county which does not currently have an

existing ESRD facility but whose ESRD relative risk score using current ESRD Network 8 data is 1.5 or higher. Note: ESRD Policy Statements 2, 4, 5, and 6 do not apply to criterion 1(b).

- 2. <u>Number of Stations</u>: The applicant shall state the number of ESRD stations that are to be located in the proposed facility. No new facility shall be approved for less than four (4) dialysis stations.
- 3. <u>Minimum Utilization</u>: The application shall demonstrate that the applicant can reasonably expect to meet the minimum utilization requirements as stated in ESRD Policy Statement #10.
- 4. <u>Minimum Services</u>: The application shall affirm that the facility will provide, at a minimum, social, dietetic, and rehabilitative services. Rehabilitative services may be provided on a referral basis.
- 5. <u>Access to Needed Services</u>: The application shall affirm that the applicant will provide for reasonable access to equipment/facilities for such needs as vascular access and transfusions required by stable maintenance ESRD patients.
- 6. <u>Hours of Operation</u>: The application shall state the facility's hours of operation each day of the week. The schedule should accommodate patients seeking services after normal working hours.
- 7. <u>Home Training Program</u>: The application shall affirm that the applicant will make a home training program available to those patients who are medically eligible and receptive to such a program. The application shall affirm that the applicant will counsel all patients on the availability of and eligibility requirements to enter the home/self-dialysis program.
- 8. <u>Indigent/Charity Care</u>: The application shall affirm that the applicant will provide a "reasonable amount" of indigent/charity care. The application shall also state the amount of indigent/charity care the applicant intends to provide.
- 9. <u>Facility Staffing</u>: The application shall describe the facility's staffing by category (i.e., registered nurse, technologist, technician, social worker, dietician) as follows:
 - a. Qualifications (minimum education and experience requirements)
 - b. Specific Duties
 - c. Full Time Equivalents (FTE) based upon expected utilization
- 10. <u>Staffing Qualifications</u>: The applicant shall affirm that the staff of the facility will meet, at a minimum, all requirements and qualifications as stated in 42 CFR, Chapter 4, Subpart U.

11. Staffing Time:

- a. The applicant shall affirm that when the unit is in operation, at least one (1) R.N. will be on duty. There shall be a minimum of two (2) persons for each dialysis shift, one of which must be an R.N.
- b. The applicant shall affirm that the medical director or a designated physician will be on-site or on-call at all times when the unit is in operation. It is desirable to have one other physician to supplement the services of the medical director.
- c. The applicant shall affirm that when the unit is not in operation, the medical director or designated physician and a registered nurse will be on-call.
- 12. <u>Data Collection</u>: The application shall affirm that the applicant will record and maintain, at a minimum, the following utilization data and make this data available to the Mississippi State Department of Health as required. The time frame for the submission of the utilization data shall be established by the Department.
 - a. Utilization data, e.g., days of operation, shifts, inventory and classification of all stations, number of patients in dialysis, transplanted, or expired.
 - b. The number of charity/indigent patients (as defined in this *Plan*) served by the facility and the number of dialysis procedures provided to these patients free of charge or at a specified reduced rate.
- 13. <u>Staff Training</u>: The application shall affirm that the applicant will provide an ongoing program of training in dialysis techniques for nurses and technicians at the facility.
- 14. <u>Scope of Privileges</u>: The applicant shall affirm that the facility shall provide access to doctors of medicine or osteopathic medicine licensed by the State of Mississippi who possess qualifications established by the governing body of the facility.
- 15. <u>Affiliation with a Renal Transplant Center</u>: The applicant shall affirm that within one year of commencing operation the facility will enter into an affiliation agreement with a transplantation center. The written agreement shall describe the relationship between the transplantation facility and the ESRD facility and the specific services that the transplantation center will provide to patients of the ESRD facility. The agreement must include at least the following:
 - a. time frame for initial assessment and evaluation of patients for transplantation,
 - b. composition of the assessment/evaluation team at the transplant center,
 - c. method for periodic re-evaluation,
 - d. criteria by which a patient will be evaluated and periodically re-evaluated for transplantation, and
 - e. signatures of the duly authorized persons representing the facilities and the agency providing the services.

f. Furthermore, the application shall affirm that the applicant understands and agrees that failure to comply with this criterion may (after due process) result in revocation of the Certificate of Need.

107.02.02 Establishment of a Renal Transplant Center

- 1. Need Criterion: The applicant shall document that the proposed renal transplant center will serve a minimum population of 3.5 million people.
- 2. The applicant shall document that the proposed facility will provide, at a minimum, the following:
 - a. medical-surgical specialty services required for the care of ESRD transplant patients;
 - b. acute dialysis services;
 - c. an organ procurement system;
 - d. an organ preservation program; and
 - e. a tissue typing laboratory.
- 3. The applicant shall document that the facility will perform a minimum of 25 transplants annually.

SECTION C

GLOSSARY



Glossary

Accessibility — a measure of the degree to which the health care delivery system inhibits or facilitates an individual's ability to receive its services, including geographic, architectural, transportation, social, time, and financial considerations.

Ambulatory Surgery — surgical procedures that are more complex than office procedures performed under local anesthesia but less complex than major procedures requiring prolonged post-operative monitoring and hospital care to ensure safe recovery and desirable results. General anesthesia is used in most cases. The patient must arrive at the facility and expect to be discharged on the same day. Ambulatory surgery shall be performed only by physicians or dentists licensed to practice in the State of Mississippi.

Examples of procedures performed include, but are not limited to:

- Tonsillectomies and adenoidectomies
- Nasal polypectomy
- Submucosa resection
- Some cataract procedures
- Cosmetic procedures
- Breast biopsy
- Augmentation mammoplasty
- Hand surgery
- Cervical conization
- Laparoscopy and tubal sterilization
- Circumcision
- Urethral dilation
- Simple hernia repairs
- Stripping and ligation of varicose veins

Ambulatory Surgical Facility — a publicly or privately owned institution which is primarily organized, constructed, renovated, or otherwise established for the purpose of providing elective surgical treatment of outpatients whose recovery, under normal and routine circumstances, will not require inpatient care. Such facility as herein defined does not include the offices of private physicians or dentists whether practicing individually or in groups, but does include organizations or facilities primarily engaged in such outpatient surgery, whether using the name "ambulatory surgical facility" or a similar or different name. Such organization or facility, if in any manner considered to be operated or owned by a hospital or a hospital holding, leasing, or management company, either for-profit or not-for-profit, is required to comply with all Mississippi Department of Health ambulatory surgical licensure standards governing a hospital affiliated facility as adopted under Section 41-9-1 et seq., Mississippi Code of 1972; provided that such organization or facility does not intend to seek federal certification as an ambulatory surgical facility as provided for 42 CFR, Parts 405 and 416. Further, if such organization or facility is to be operated or owned by a hospital or a hospital holding, leasing, or management company and intends to seek federal certification as an

ambulatory facility, then such facility is considered to be freestanding and must comply with all Mississippi State Department of Health ambulatory surgical licensure standards governing a freestanding facility. If such organization or facility is to be owned or operated by an entity or person other than a hospital or hospital holding, leasing, or management company, then such organization or facility must comply with all Mississippi Department of Health ambulatory surgical facility standards governing a freestanding facility.

Bed Need Methodologies — quantitative approaches to determining present and future needs for inpatient beds.

Capital Improvements — costs other than construction which will yield benefits over a period of years. Examples of capital improvements are painting, refurbishing, and land improvements, such as improving driveways, fences, parking lots, and sprinkler systems.

Capitalized Interest — interest incurred during the construction period, which is included in debt borrowing.

Construction Formulas —

New Construction/Renovation

(Prorated Project): $Cost/square foot = \underline{A+C+D+(E+F+G(A\%^*))}$

New Const. Square Feet

Cost/square foot = $\underline{B+(E+F+G(B\%))}**+\underline{H}$

Renov. Square Feet

New Construction

(No Renovation Involved): $Cost/square foot = \underline{A+C+D+E+F+G}$

Square Feet

Renovation

(No New Construction): Cost/square foot = B+C+E+F+G+H

Square Feet

When: A = New Construction E = Fees

B = Renovation F = Contingency

 $C = Fixed \ Equipment$ $G = Capitalized \ Interest$ $D = Site \ Preparation$ $H = Capital \ Improvement$

Example: ABC Health Care's project for construction/renovation consists of 10,000 square feet of new construction and 9,000 square feet of renovation, for a total of 19,000 square feet.

A% = 10,000 or 53%

19,000

B% = 9.000 or 47%

19,000

^{*}A% - refers to the percentage of square feet allocated to new construction.

^{**}B% - refers to the percentage of square feet allocated to renovation.

Continuing Care Retirement Community — a comprehensive, cohesive living arrangement for the elderly which is offered under a contract that lasts for more than one year or for the life of the resident and describes the service obligations of the CCRC and the financial obligations of the resident. The contract must obligate the CCRC to provide, at a minimum, room, board, and nursing care to an individual not related by consanguinity or affinity to the provider furnishing such care. The contract explicitly provides for full lifetime nursing home care as required by the resident. The resident may be responsible for the payment of some portion of the costs of his/her nursing home care, and the CCRC sponsor is responsible for the remaining costs as expressly set forth in the contract. Depletion of the contractee's personal resources does not affect the contribution of the CCRC sponsor.

Conversion — describes a major or proportional change that a health care facility undertakes in its overall mission, such as the change from one licensure category to another, from one organizational tax status to another, or from one type of health care facility to another, etc.

Cost Containment — the control of the overall costs of health care services within the health care delivery system.

Criteria — guidelines or pre-determined measurement characteristics on which judgment or comparison of need, appropriateness, or quality of health services may be made.

Distinct Part Skilled Nursing Unit: - Medicare eligible certified units which meet the current definition of "Distinct Part of an Institution as SNF" as defined in the current Medicare Part A Intermediary Manual by the Centers for Medicare and Medicaid Services (CMS) of the U.S. Department of Health and Human Services.

Existing Provider — an entity that has provided a service on a regular basis during the most recent 12-month period.

Facilities — collectively, all buildings constructed for the purpose of providing health care (including hospitals, nursing homes, clinics, or health centers, but not including physician offices); encompasses physical plant, equipment, and supplies used in providing health services.

Feasibility Study — a report prepared by the chief financial officer, CPA or an independent recognized firm of accountants demonstrating that the cash flow generated from the operation of the facility will be sufficient to complete the project being financed and to pay future annual debt service. The study includes the financial analyst's opinion of the ability of the facility to undertake the debt obligation and the probable effect of the expenditure on present and future operating costs.

Freestanding Ambulatory Surgical Facility — a separate and distinct facility or a separate and distinct organized unit of a hospital owned, leased, rented, or utilized by a hospital or other persons for the primary purpose of performing ambulatory surgery procedures. Such facility must be separately licensed as herein defined and must comply with all licensing standards promulgated by the Mississippi Department of Health regarding a freestanding ambulatory surgical facility. Further, such facility must be a separate, identifiable entity and must be physically, administratively, and financially independent and distinct from other operations of any other health facility and shall maintain a separate organized medical and administrative staff. Furthermore, once licensed as a freestanding ambulatory surgical facility, such facility shall not become a component of any other health facility without securing a Certificate of Need to do so.

Group Home — a single dwelling unit whose primary function is to provide a homelike residential setting for a group of individuals, generally 8 to 20 persons, who neither live in their own home nor require institutionalization. Group homes are used as a vehicle for normalization.

Habilitation — the combined and coordinated use of medical, social, educational, and vocational measures for training individuals who are born with limited functional ability as contrasted with people who have lost abilities because of disease or injury.

Home Health Agency — certain services must be provided directly by a licensed home health agency and must include all skilled nursing services; physical, occupational, or speech therapy; medical social services; part-time or intermittent services of a home health aide; and other services as approved by the licensing agency for home health agencies. In this instance, "directly" means either through an agency employee or by an arrangement with another individual not defined as a health care facility.

Hospital Affiliated Ambulatory Surgical Facility — a separate and distinct organized unit of a hospital or a building owned, leased, rented, or utilized by a hospital and located in the same county in which the hospital is located for the primary purpose of performing ambulatory surgery procedures. Such facility is not required to be separately licensed and may operate under the hospital's license in compliance with all applicable requirements of Section 41-9-1 et seq.

Limited Care Renal Dialysis Facility — a health care facility which provides maintenance or chronic dialysis services on an ambulatory basis for stable ESRD patients. The limited care renal dialysis facility is considered a substitute for home dialysis to be used by patients who cannot dialyze at home. The facility provides follow-up and back-up services for home dialysis patients.

Magnetic Resonance Imaging (MRI) Scientist — a professional with similar skills and job qualifications as a medical physicist, who holds a comparable degree in an allied science, such as chemistry or engineering, and shows similar experience as the medical physicist with medical imaging and MRI imaging spectroscopy.

Market Share — historical data used to define a primary or secondary geographic service area, i.e. patient origin study, using counties, zip codes, census tracts, etc.

Occupancy Rate — measure of average percentage of hospital beds occupied; determined by dividing available bed-days (bed capacity) by patient days actually used during a specified time period.

Outpatient Facility — a medical institution designed to provide a limited or full spectrum of health and medical services (including health education and maintenance services, preventive services, diagnosis, treatment, and rehabilitation) to individuals who do not require hospitalization or institutionalization.

Pediatric Skilled Nursing Facility — a pediatric skilled nursing facility is an institution or a distinct part of an institution that is primarily engaged in providing to inpatients skilled nursing care and related services for persons under 21 years of age who require medical, nursing care, or rehabilitation services for the rehabilitation of injured, disabled, or sick persons.

Policy Statement — a definite course of action selected in light of given conditions to guide and determine present and future decisions.

Positron Emission Tomography (PET) — a non-invasive imaging procedure in which positron-emitting radionuclides, that are produced either by a cyclotron or a radiopharmaceutical producing generator, and a nuclear camera are used to create pictures of organ function rather than structure. PET, therefore, has the potential for providing unique, clinically important information about disease processes. Key applications for PET are in coronary artery disease and myocardial infarction, epilepsy, cerebral gliomas, and dementia.

Radiation Therapy — the use of ionizing radiations for the treatment of tumors.

Renal Dialysis Center — a health care facility which provides dialysis services to hospital patients who require such services. The dialysis provided in a renal dialysis center functions primarily as a backup program for ESRD patients dialyzing at home or in a limited care facility who are placed in a hospital. A renal dialysis center may also serve as an initial dialysis setting for newly diagnosed ESRD patients who are in the hospital. A center may also provide acute dialysis services as needed.

Renal Transplant Center — a health care facility which provides direct transplant and other medical-surgical specialty services required for the care of the ESRD transplant patient. Services provided include, but are not limited to, acute renal dialysis, organ procurement system, organ preservation program, and tissue typing laboratory.

Standard — a quantitative level to be achieved regarding a particular criterion to represent acceptable performance as judged by the agency establishing the standard.

Therapeutic Radiation Services — therapeutic radiation treatments/procedures delivered through the use of a linear accelerator or 60Co teletherapy unit.

Therapeutic Radiation Unit/Equipment — a linear accelerator or 60Co teletherapy unit. This equipment is also commonly referred to as a "megavoltage therapeutic radiation unit/equipment."

SECTION D

GUIDELINES FOR THE OPERATION OF PERINATAL UNITS (OBSTETRICS AND NEWBORN NURSERY)

Guidelines for the Operation of Perinatal Units (Obstetrics and Newborn Nursery)

100 Organization

Obstetrics and newborn nursery services shall be under the direction of a member of the staff of physicians who has been duly appointed for this service and who has experience in maternity and newborn care.

There shall be a qualified professional registered nurse responsible at all times for the nursing care of maternity patients and newborn infants.

Provisions shall be made for pre-employment and annual health examinations for all personnel on this service.

Physical facilities for perinatal care in hospitals shall be conducive to care that meets the normal physiologic and psychosocial needs of mothers, neonates and their families. The facilities provide for deviations from the norm consistent with professionally recognized standards/guidelines.

The obstetrical service should have facilities for the following components:

- 1. Antepartum care and testing
- 2. Fetal diagnostic services
- 3. Admission/observation/waiting
- 4. Labor
- 5. Delivery/cesarean birth
- 6. Newborn nursery
- 7. Newborn intensive care (Specialty and Subspecialty care only)
- 8. Recovery and postpartum care
- 9. Visitation

101 Staffing

The facility is staffed to meet its patient care commitments consistent with professionally recognized guidelines. There must be a registered nurse immediately available for direct patient care.

102 Levels of Care

102.01 Basic Care-Level 1

- 1. Surveillance and care of all patients admitted to the obstetric service, with an established triage system for identifying high-risk patients who should be transferred to a facility that provides specialty or sub-specialty care
- 2. Proper detection and supportive care of unanticipated maternal-fetal problems that occur during labor and delivery
- 3. Capability to begin an emergency cesarean delivery within 30 minutes of the decision to do so
- 4. Availability of blood bank services on a 24-hour basis
- 5. Availability of anesthesia, radiology, ultrasound, and laboratory services available on a 24-hour basis
- 6. Care of postpartum conditions
- 7. Evaluation of the condition of healthy neonates and continuing care of these neonates until their discharge
- 8. Resuscitation and stabilization of all neonates born in hospital
- 9. Stabilization of small or ill neonates before transfer to a specialty or sub-specialty facility
- 10. Consultation and transfer agreement
- 11. Nursery care
- 12. Parent-sibling-neonate visitation
- 13. Data collection and retrieval
- 14. Quality improvement programs, maximizing patient safety

102.02 Specialty Care-Level 2

- 1. Performance of basic care services as described above
- 2. Care of high-risk mothers and fetuses both admitted and transferred from other facilities
- 3. Stabilization of ill newborns prior to transfer
- 4. Treatment of moderately ill larger preterm and term newborns

102.03 Sub-specialty Care-Level 3

- 1. Provision of comprehensive perinatal care services for both admitted and transferred mothers and neonates of all risk categories, including basic and specialty care services as described above
- 2. Evaluation of new technologies and therapies

- 3. Maternal and neonate transport.
- 4. Training of health-care providers

103 Perinatal Care Services

103.01 Antepartum Care

There should be policies for the care of pregnant patients with obstetric, medical, or surgical complications and for maternal transfer.

103.02 Intra-partum Services: Labor and Delivery

Intra-partum care should be both personalized and comprehensive for the mother and fetus. There should be written policies and procedures in regard to:

- 1. Assessment
- 2. Admission
- 3. Medical records (including complete prenatal history and physical)
- 4. Consent forms
- 5. Management of labor including assessment of fetal well-being:
 - a. Term patient
 - b. Preterm patients
 - c. Premature rupture of membranes
 - d. Preeclampsia/eclampsia
 - e. Third trimester hemorrhage
 - f. Pregnancy Induced Hypertension (PIH)
- 6. Patient receiving oxytocics or tocolytics
- 7. Patients with stillbirths and miscarriages
- 8. Pain control during labor and delivery
- 9. Management of delivery
- 10. Emergency cesarean delivery (capability within 30 minutes)
- 11. Assessment of fetal maturity prior to repeat cesarean delivery or induction of labor
- 12. Vaginal birth after cesarean delivery
- 13. Assessment and care of neonate in the delivery room
- 14. Infection control in the obstetric and newborn areas
- 15. A delivery room shall be kept that will indicate:

- a. The name of the patient
- b. Date of delivery
- c. Sex of infant
- d. Apgar
- e. Weight
- f. Name of physician
- g. Name of person assisting
- h. What complications, if any, occurred
- i. Type of anesthesia used
- j. Name of person administering anesthesia
- 16. Maternal transfer
- 17. immediate postpartum/recovery care
- 18. Housekeeping

103.03 Newborn Care

There shall be policies and procedures for providing care of the neonate including:

- 1. Immediate stabilization period
- 2. Neonate identification and security
- 3. Assessment of neonatal risks
- 4. Cord blood, Coombs, and serology testing
- 5. Eye care
- 6. Subsequent care
- 7. Administration of Vitamin K
- 8. Neonatal screening
- 9. Circumcision
- 10. Parent education
- 11. Visitation
- 12. Admission of neonates born outside of facility
- 13. Housekeeping

14. Care of or stabilization and transfer of high-risk neonates

103.04 Postpartum Care

There shall be policies and procedures for postpartum care of mother:

- 1. Assessment
- 2. Subsequent care (bed rest, ambulation, diet, care of the vulva, care of the bowel and bladder functions, bathing, care of the breasts, temperature elevation)
- 3. Postpartum sterilization
- 4. Immunization: RHIG and Rubella
- 5. Discharge planning

Source: Guidelines for Perinatal Care, Second, Fourth, and Sixth Editions, American Academy of Pediatrics and the American College of Obstetricians and Gynecologists, 1988, 1992, and 2007.