Public Health Districts (Local El Programs) Annual Performance Report (APR) FFY 2019



Indicator 1: Timely Services

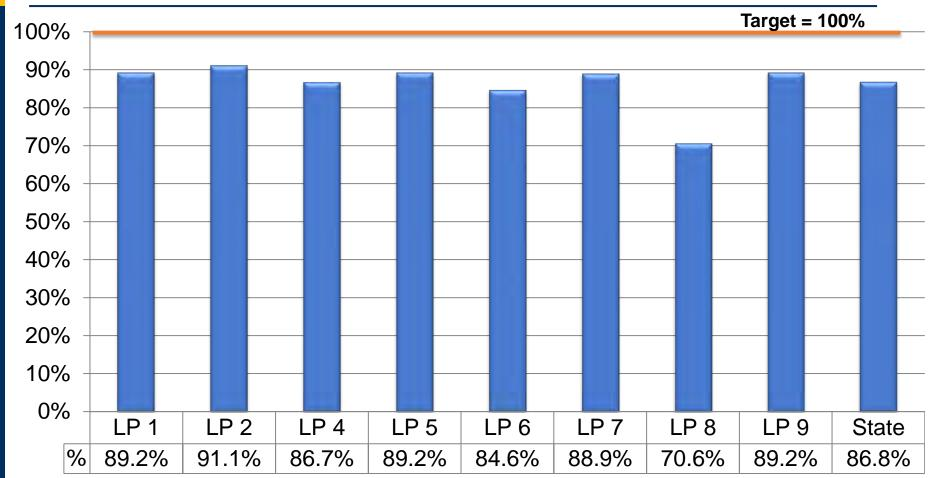
Compliance indicator:

Percent of infants and toddlers with Individual Family Service Plans (IFSPs) who receive the early intervention services on their IFSPs in a timely manner.

(20 U.S.C. 1416(a)(3)(A) and 1442)



Indicator 1: Timely Services Local Program Data for FFY 2019



Indicator 2: Natural Environments

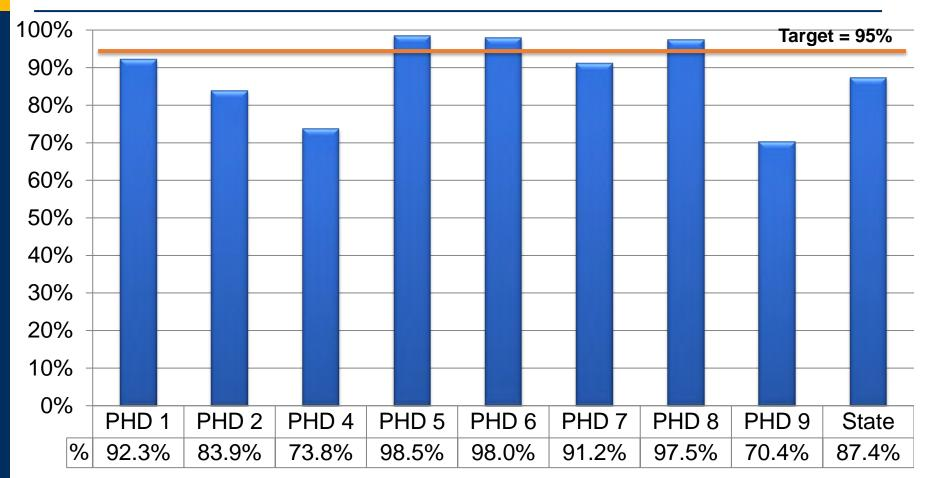
Results indicator:

Percent of infants and toddlers with IFSPs who primarily receive early intervention services in the home or community-based settings.

(20 U.S.C. 1416(a)(3)(A) and 1442)



Indicator 2: Natural Environments Public Health District Data for FFY 2019





Indicator 3: Early Childhood Outcomes

Results indicator:

Percent of infants and toddlers with IFSPs who demonstrate improved:

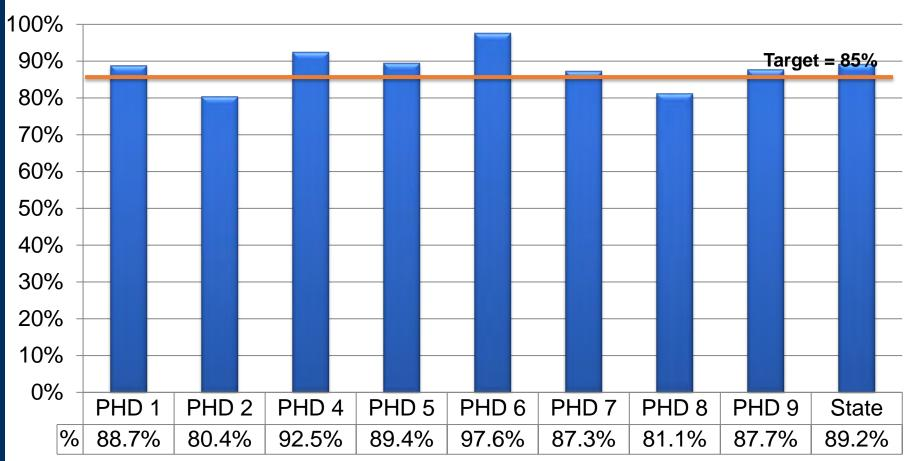
- A Positive social-emotional skills (social relationships)
- **B** Acquisition and use of knowledge and skills (early language/communication)
- **C** Use of appropriate behaviors to meet their needs.

Summary Statement 1: percent of children who entered below age expectations and substantially increased their rate of growth by the time they turned 3 or exited the program

(20 U.S.C. 1416(a)(3)(A) and 1442)

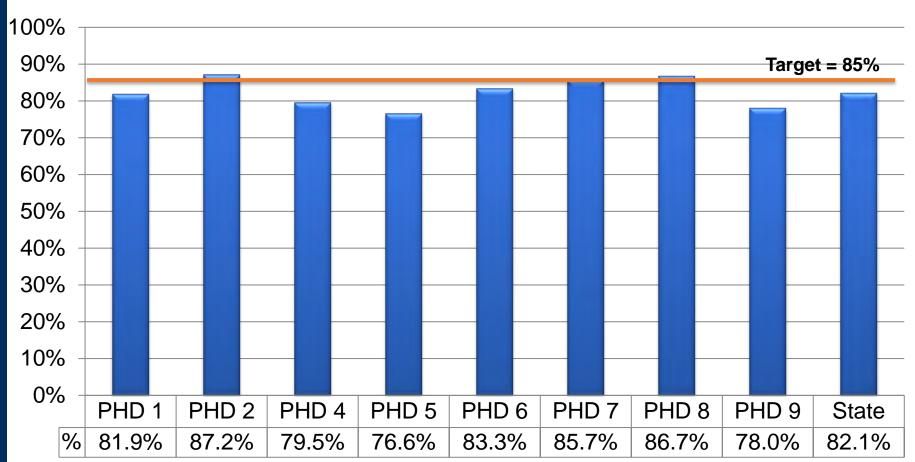


Indicator 3-A1: Early Childhood Outcomes Public Health Districts Data for FFY 2019



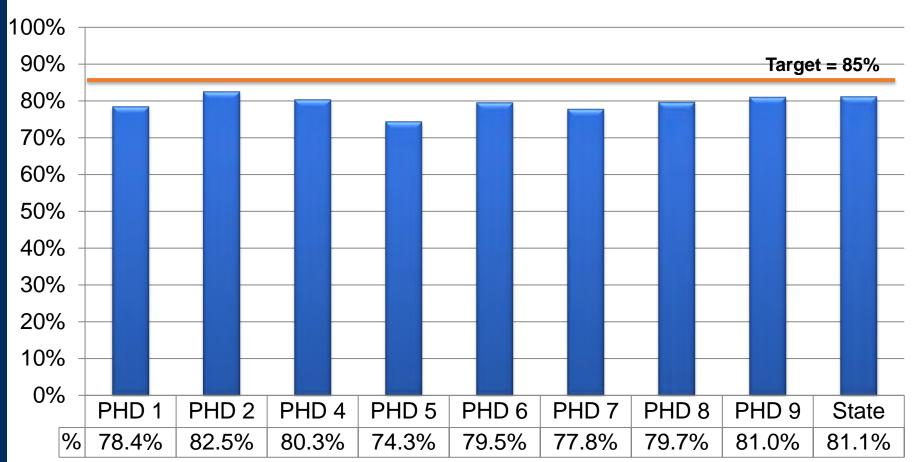


Indicator 3-B1: Early Childhood Outcomes Public Health Districts Data for FFY 2019





Indicator 3-C1: Early Childhood Outcomes Public Health Districts Data for FFY 2019





Indicator 3: Early Childhood Outcomes

Results indicator:

Percent of infants and toddlers with IFSPs who demonstrate improved:

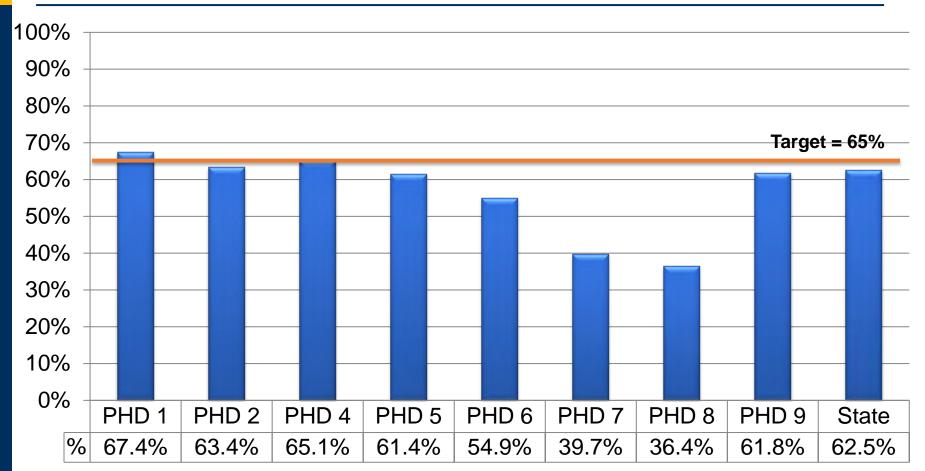
- A Positive social-emotional skills (social relationships)
- **B** Acquisition and use of knowledge and skills (early language/communication)
- **C** Use of appropriate behaviors to meet their needs.

Summary Statement 2: Percent of children functioning within age expectations by the time they turned 3 or exited the program.

(20 U.S.C. 1416(a)(3)(A) and 1442)

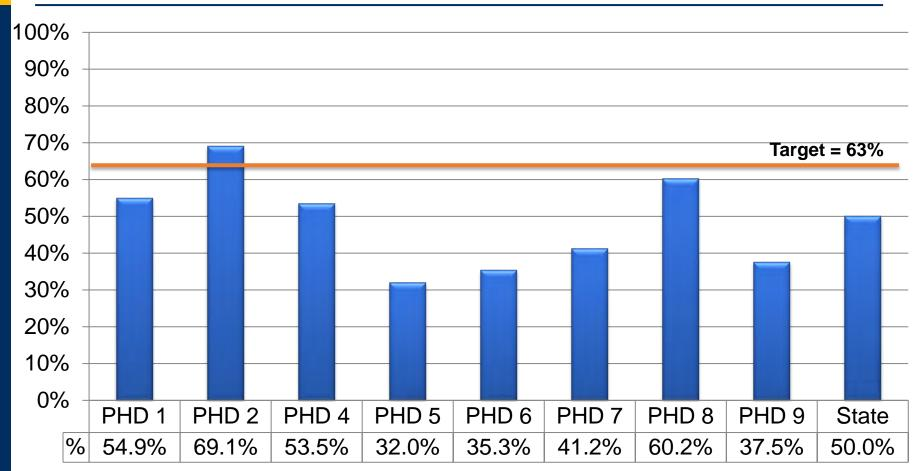


Indicator 3-A2: Early Childhood Outcomes Public Health Districts Data for FFY 2019



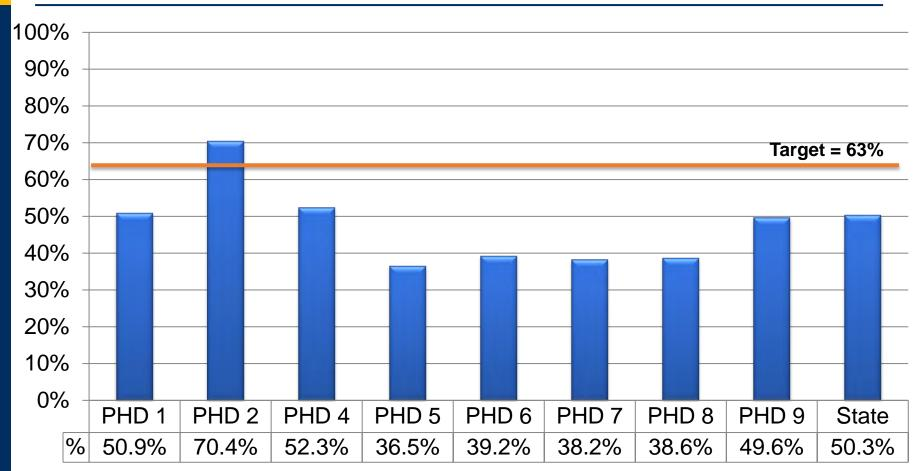


Indicator 3-B2: Early Childhood Outcomes Public Health Districts Data for FFY 2019





Indicator 3-C2: Early Childhood Outcomes Public Health Districts Data for FFY 2019





Indicator 4: Family Involvement

Results indicator:

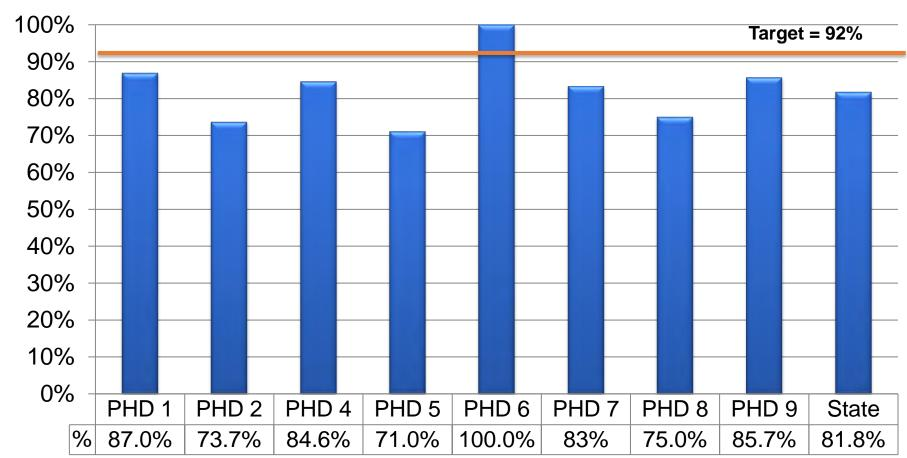
Percent of families participating in Part C who report that early intervention services have helped the family:

- A Know their rights
- **B** Effectively communicate their children's needs
- C Help their children develop and learn

(20 U.S.C. 1416(a)(3)(A) and 1442)

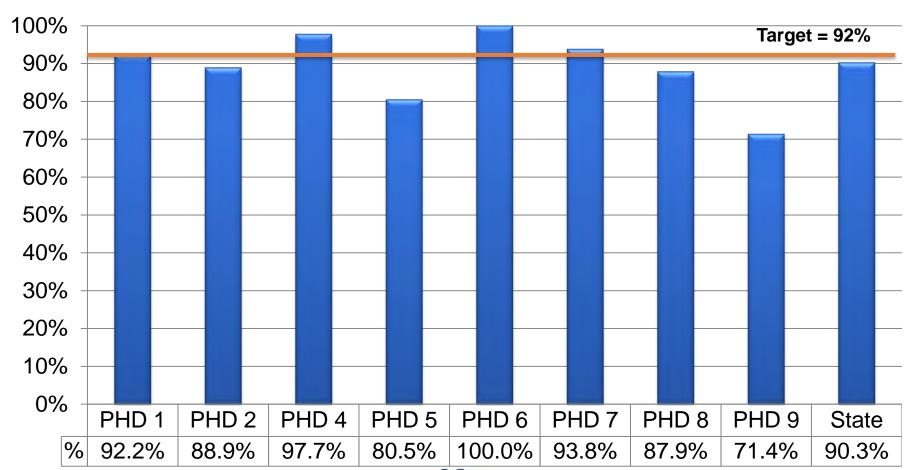


Indicator 4A: Family Outcomes Public Health District Data for FFY 2019

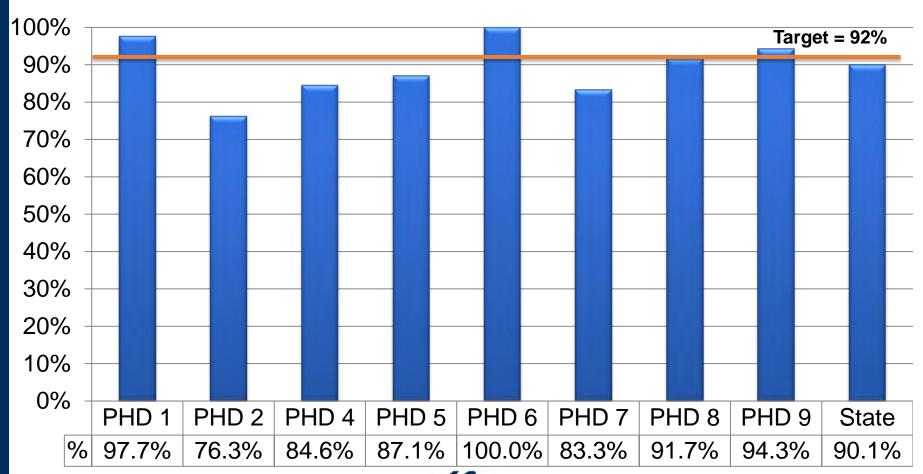




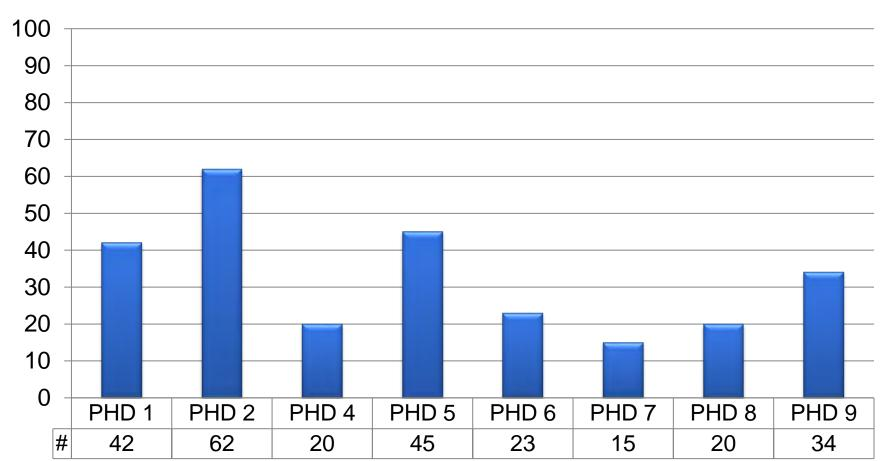
Indicator 4B: Family Outcomes Public Health District Data for FFY 2019



Indicator 4C: Family Outcomes Public Health District Data for FFY 2019

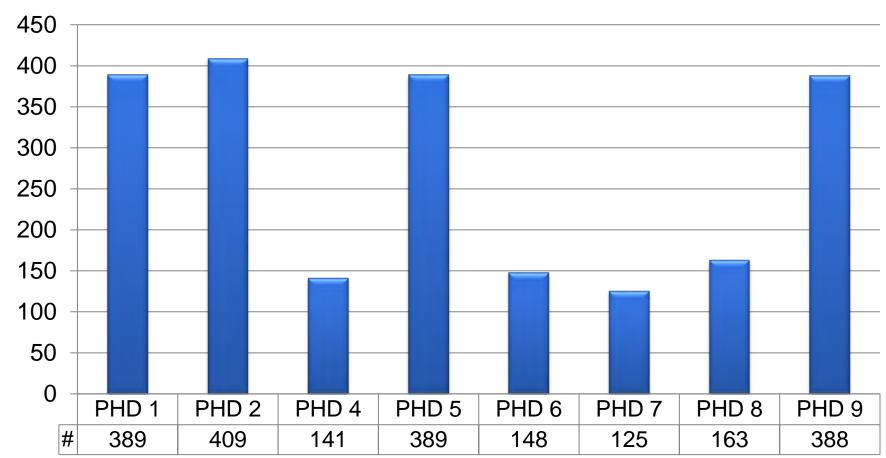


Indicator 5: Child Find - Birth to 1 Public Health District Data for FFY 2019





Indicator 6: Child Find - Birth to three Public Health District Data for FFY 2019





Indicator 7: Referral to IFSP (45 Day)

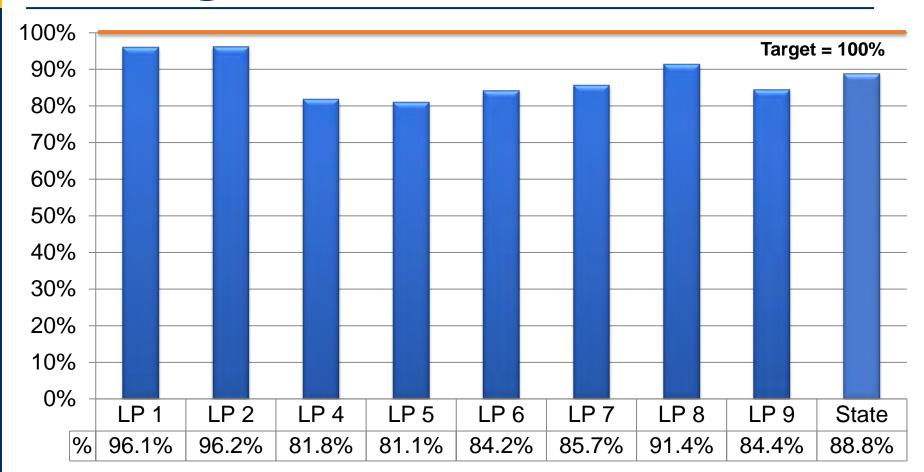
Compliance indicator:

Percent of eligible infants and toddlers with IFSPs for whom an initial evaluation and initial assessment and an initial IFSP meeting were conducted within Part C's 45-day timeline.

(20 U.S.C. 1416(a)(3)(B) and 1442)



Indicator 7: Referral to IFSP (45 Day) Local Program Data for FFY 2019





Indicator 8: Early Childhood Transition

Compliance indicator:

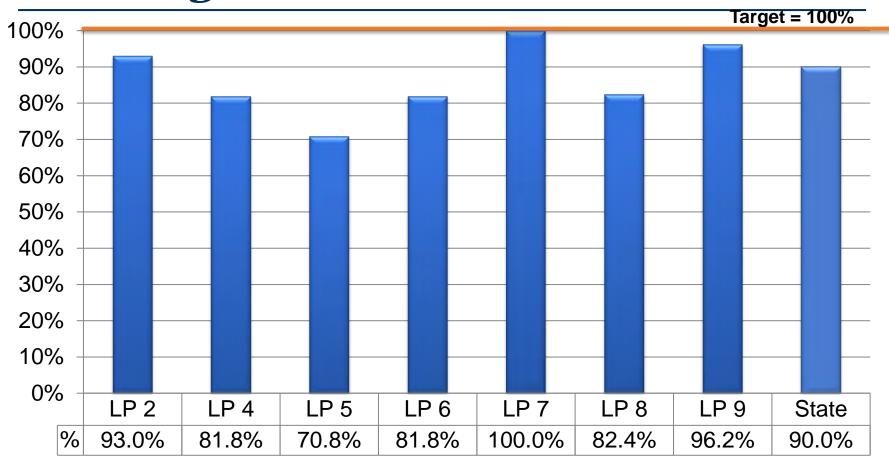
Percent of toddlers with disabilities exiting Part C with timely transition planning for whom the Lead Agency has:

A - Developed an IFSP with transition steps and services at least 90 days, and at the discretion of all parties, not more than nine months, prior to the toddler's third birthday

(20 U.S.C. 1416(a)(3)(B) and 1442)



Indicator 8A: Transition Steps & Services Local Program Data for FFY 2019





Indicator 8B: Early Childhood Transition

Compliance indicator:

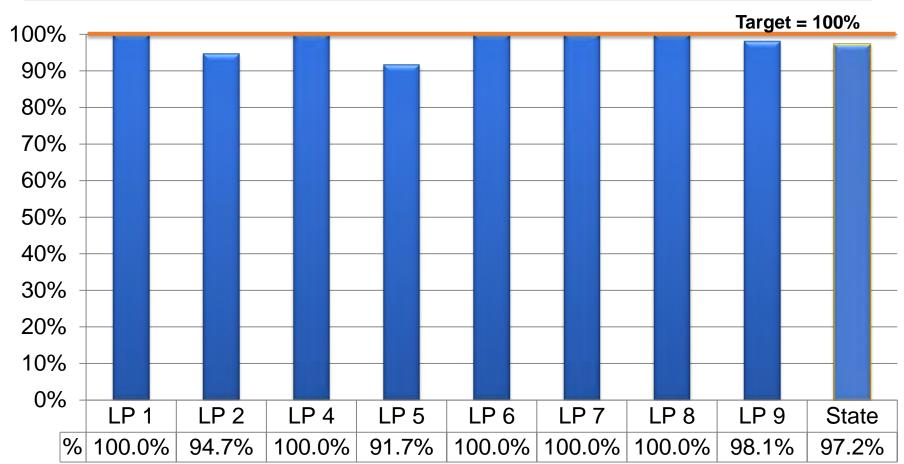
Percent of toddlers with disabilities exiting Part C with timely transition planning for whom the Lead Agency has:

B - Notified (consistent with any opt-out policy adopted by the State) the SEA and the LEA where the toddler resides at least 90 days prior to the toddler's third birthday for toddlers potentially eligible for Part B preschool services

(20 U.S.C. 1416(a)(3)(B) and 1442)



Indicator 8B: Notification to SEA & LEA Local Program Data for FFY 2019





Indicator 8C: Early Childhood Transition

Compliance indicator:

Percent of toddlers with disabilities exiting Part C with timely transition planning for whom the Lead Agency has:

C - Conducted the transition conference held with the approval of the family at least 90 days, and at the discretion of all parties, not more than nine months, prior to the toddler's third birthday for toddlers potentially eligible for Part B preschool services.

(20 U.S.C. 1416(a)(3)(B) and 1442)



Indicator 8C: Transition Conference Meeting Local Program Data for FFY 2019

