MS First Steps Early Intervention Program Updates ANNUAL PERFORMANCE REPORT (APR) FFY 2017 - LOCAL EARLY INTERVENTION PROGRAMS



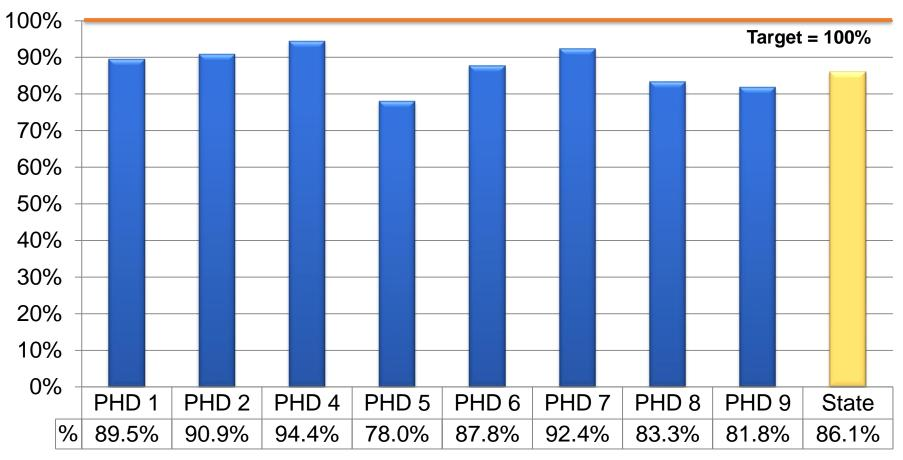
Indicator 1: Timely Services

Compliance indicator:

Percent of infants and toddlers with Individual Family Service Plans (IFSPs) who receive the early intervention services on their IFSPs in a timely manner.



Indicator 1: Timely Services *Public Health District Data for FFY 2017*





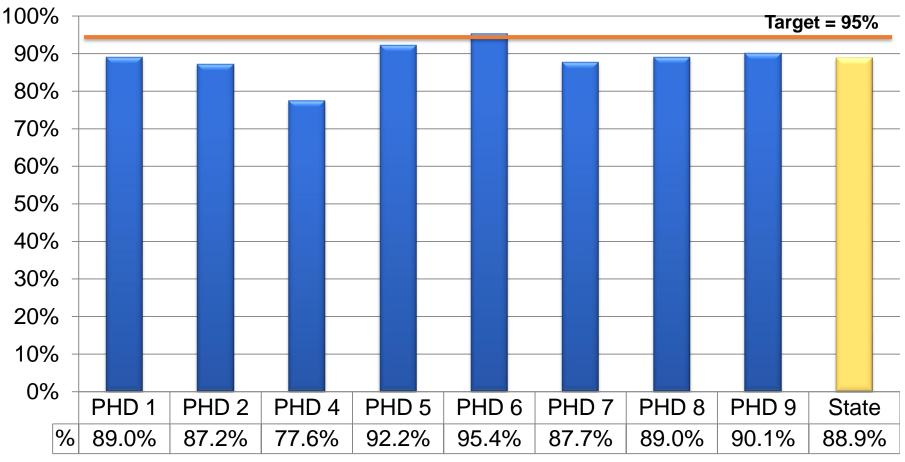
Indicator 2: Natural Environments

Results indicator:

Percent of infants and toddlers with IFSPs who primarily receive early intervention services in the home or community-based settings.



Indicator 2: Natural Environments *Public Health District Data for FFY 2017*





Indicator 3: Early Childhood Outcomes

Results indicator:

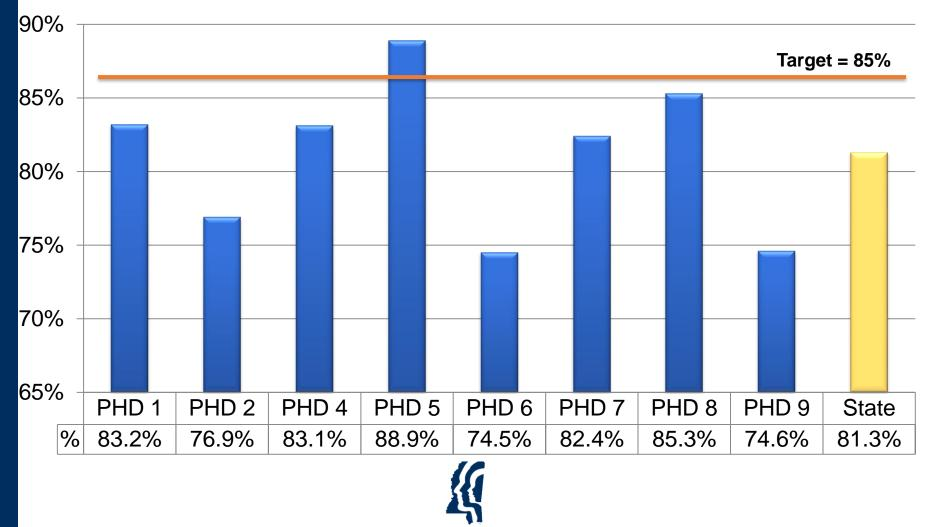
Percent of infants and toddlers with IFSPs who demonstrate improved:

- A Positive social-emotional skills (social relationships)
- **B** Acquisition and use of knowledge and skills (early language/communication)
- **C** Use of appropriate behaviors to meet their needs.

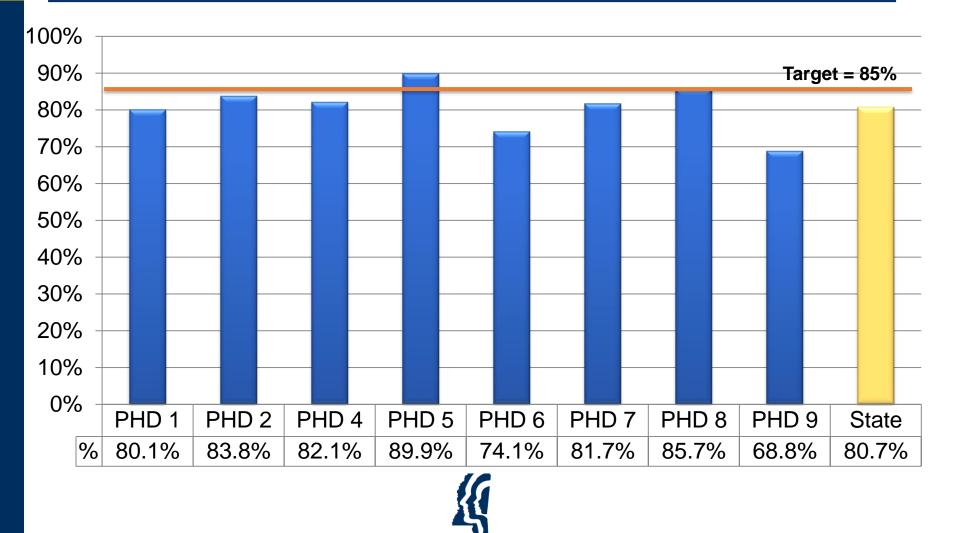
Summary Statement 1: percent of children who entered below age expectations and substantially increased their rate of growth by the time they turned 3 or exited the program



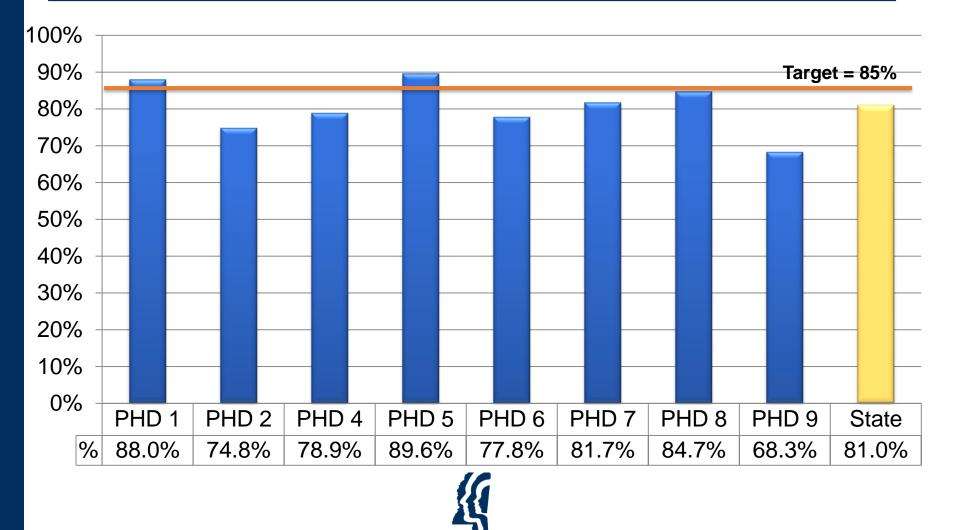
Indicator 3-A1: Early Childhood Outcomes Public Health Districts Data for FFY 2017



Indicator 3-B1: Early Childhood Outcomes *Public Health Districts Data for FFY 2017*



Indicator 3-C1: Early Childhood Outcomes *Public Health Districts Data for FFY 2017*



Indicator 3: Early Childhood Outcomes

Results indicator:

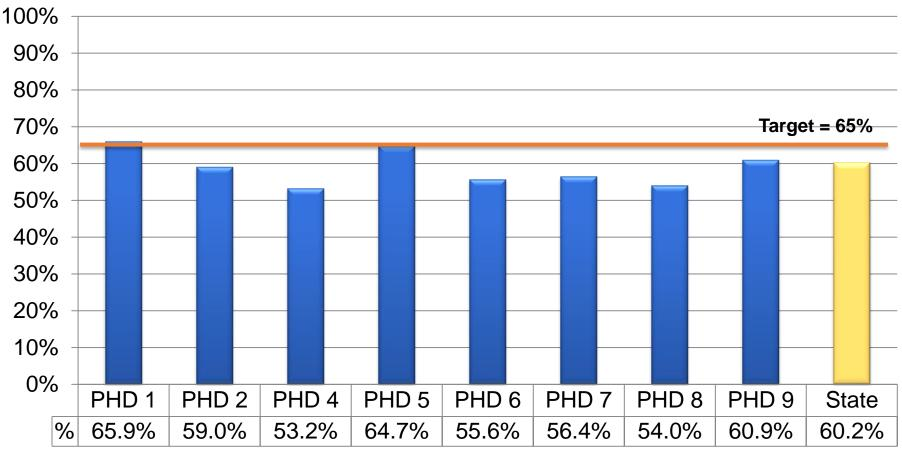
Percent of infants and toddlers with IFSPs who demonstrate improved:

- A Positive social-emotional skills (social relationships)
- **B** Acquisition and use of knowledge and skills (early language/communication)
- **C** Use of appropriate behaviors to meet their needs.

Summary Statement 2: Percent of children functioning within age expectations by the time they turned 3 or exited the program.

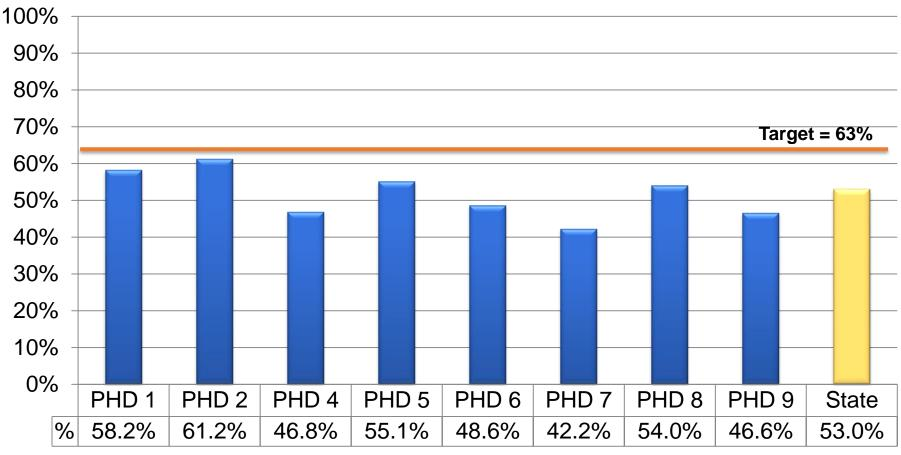


Indicator 3-A2: Early Childhood Outcomes Public Health Districts Data for FFY 2017



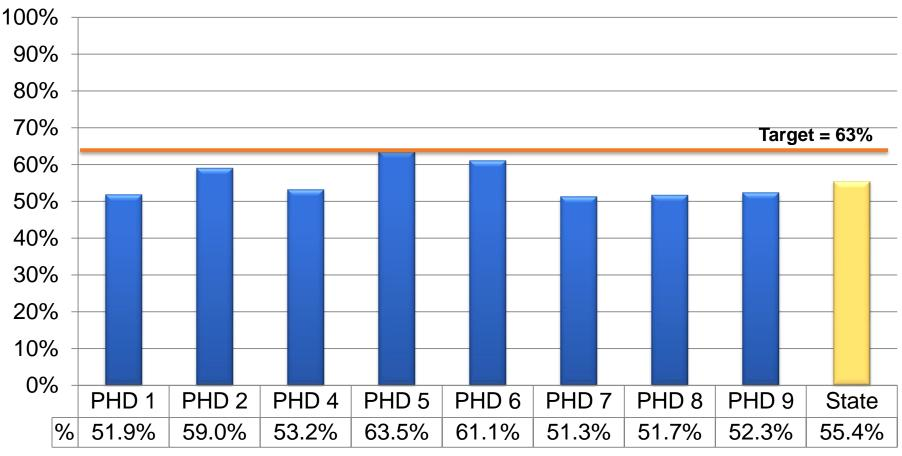


Indicator 3-B2: Early Childhood Outcomes Public Health Districts Data for FFY 2017





Indicator 3-C2: Early Childhood Outcomes Public Health Districts Data for FFY 2017





Indicator 4: Family Involvement

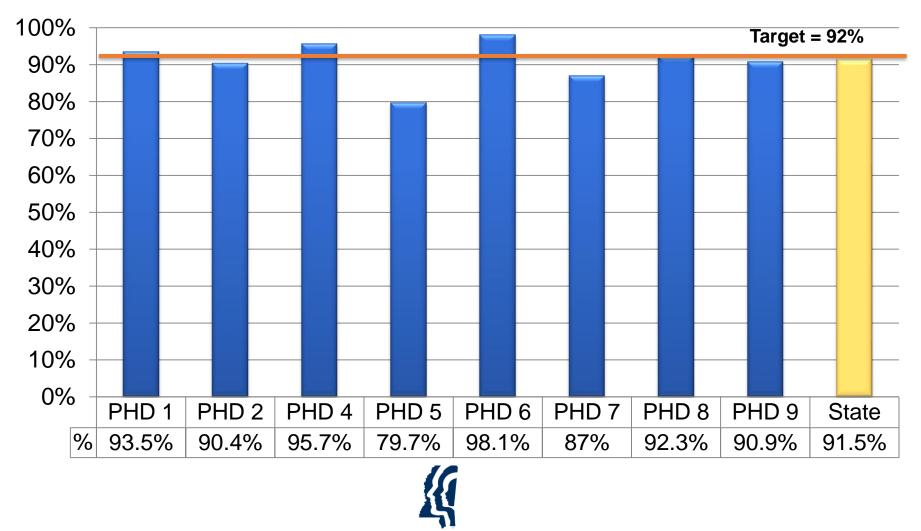
Results indicator:

Percent of families participating in Part C who report that early intervention services have helped the family:

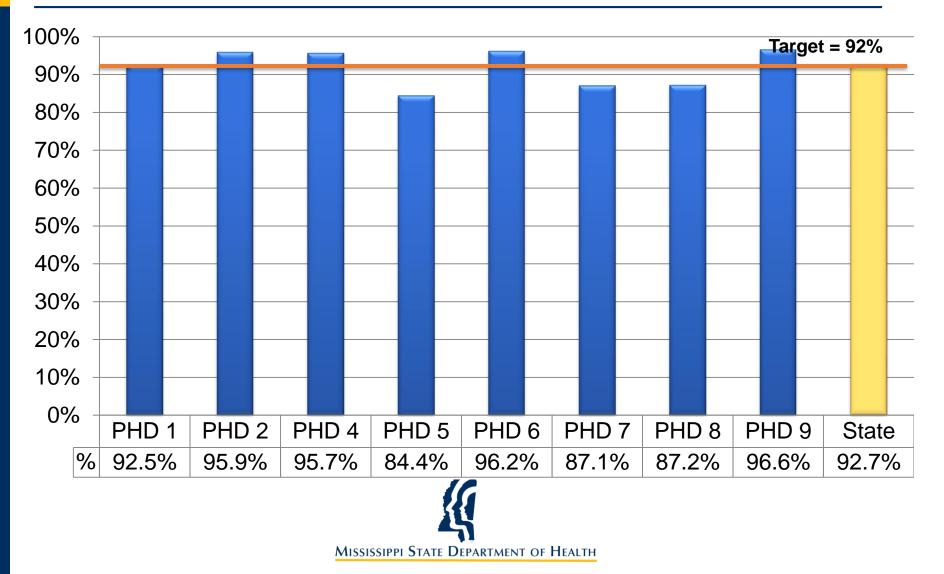
- A Know their rights
- **B** Effectively communicate their children's needs
- **C** Help their children develop and learn



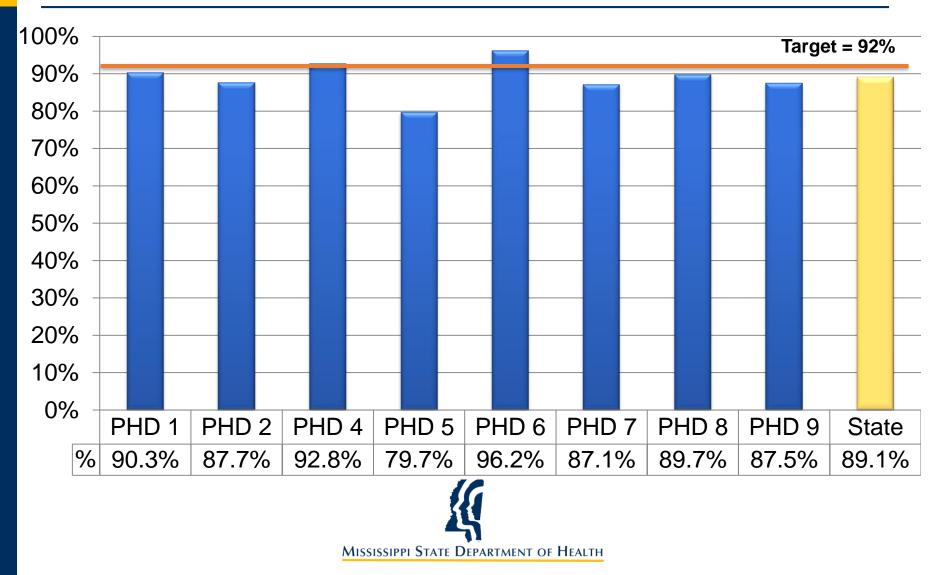
Indicator 4A: Family Outcomes *Public Health District Data for FFY 2017*



Indicator 4B: Family Outcomes *Public Health District Data for FFY 2017*



Indicator 4C: Family Outcomes *Public Health District Data for FFY 2016*



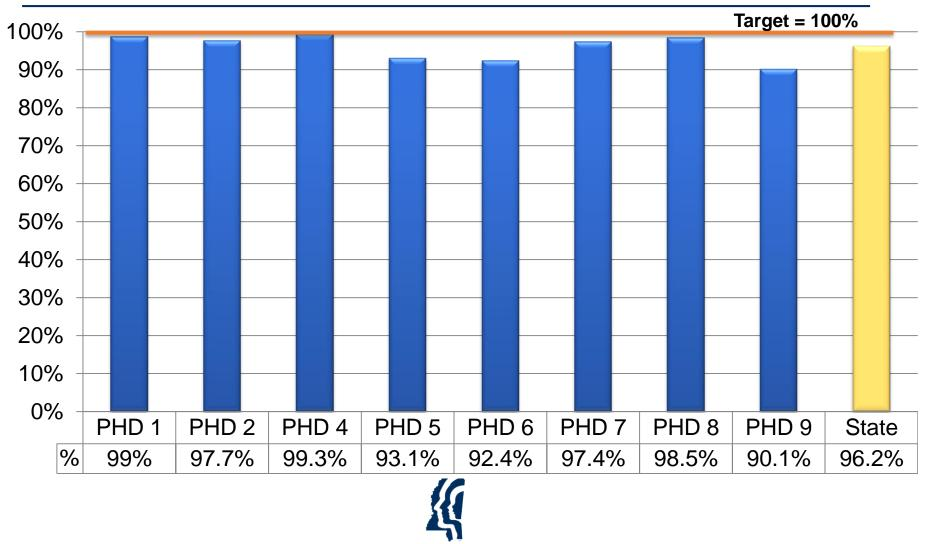
Indicator 7: Referral to IFSP (45 Day)

Compliance indicator:

Percent of eligible infants and toddlers with IFSPs for whom an initial evaluation and initial assessment and an initial IFSP meeting were conducted within Part C's 45day timeline.



Indicator 7: Referral to IFSP (45 Day) Public Health District Data for FFY 2017



Indicator 8: Early Childhood Transition

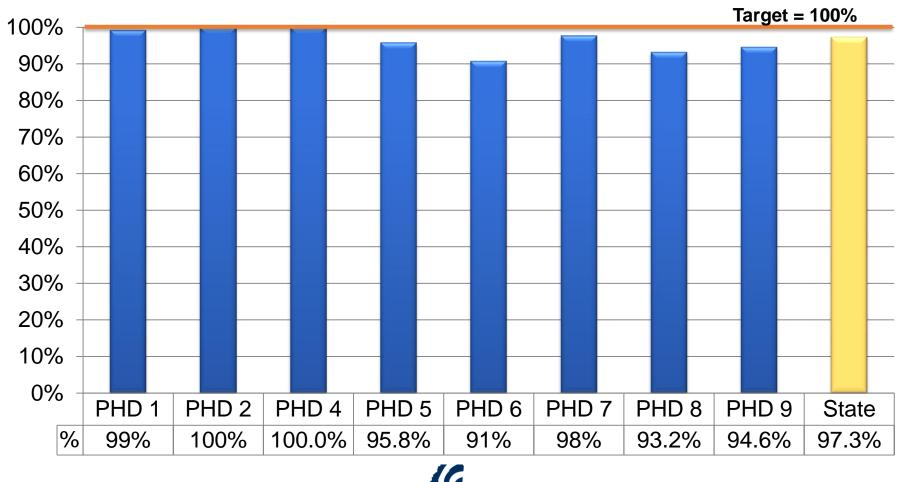
Compliance indicator:

Percent of toddlers with disabilities exiting Part C with timely transition planning for whom the Lead Agency has:

A - Developed an IFSP with transition steps and services at least 90 days, and at the discretion of all parties, not more than nine months, prior to the toddler's third birthday



Indicator 8A: Transition Steps & Services *Public Health District Data for FFY 2017*



Mississippi State Department of Health

Indicator 8: Early Childhood Transition

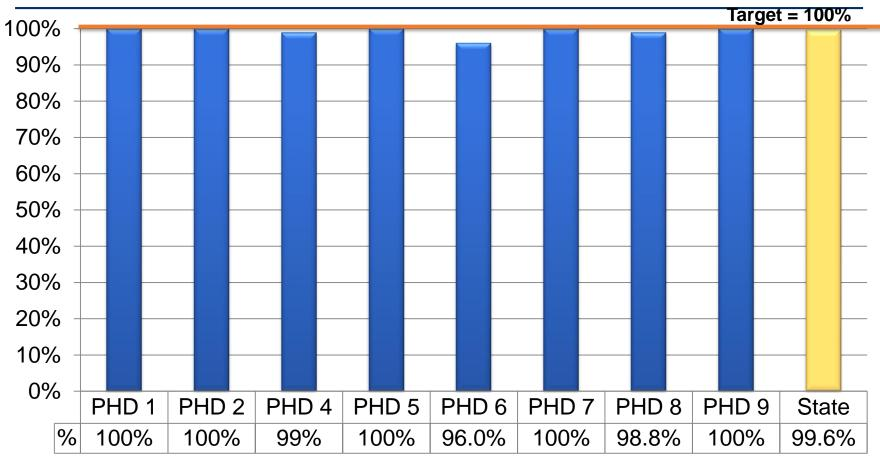
Compliance indicator:

Percent of toddlers with disabilities exiting Part C with timely transition planning for whom the Lead Agency has:

B - Notified (consistent with any opt-out policy adopted by the State) the SEA and the LEA where the toddler resides at least 90 days prior to the toddler's third birthday for toddlers potentially eligible for Part B preschool services



Indicator 8B: Notification to SEA & LEA *Public Health District Data for FFY 2017*





Indicator 8: Early Childhood Transition

Compliance indicator:

Percent of toddlers with disabilities exiting Part C with timely transition planning for whom the Lead Agency has:

C - Conducted the transition conference held with the approval of the family at least 90 days, and at the discretion of all parties, not more than nine months, prior to the toddler's third birthday for toddlers potentially eligible for Part B preschool services.



Indicator 8C: Transition Conference Meeting Public Health District Data for FFY 2017

