# 2002 Report on Institutions for the Aged or Infirm

### Li censed by

Division of Health Facilities Licensure and Certification

August 2003

### 2002 Annual Report on Institutions for the Aged or Infirm

Li censed by
Mississippi State Department of Health
P. O. Box 1700
Jackson, Mississippi 39216

Published August 2003

Health Facilities Licensure and Certification Karen Selestak, Chief

and

Public Health Statistics Judy Moulder, Director

### Table of Contents

Preface	
Map I:	Distribution of Nursing Facilities by County as of December 31, 20021
Table I:	Nursing Facility Bed Count, Patient Census, Patients Served, and New Admissions as of December 31, 2002
Table II:	Nursing Facility Ownership and Percentage Distribution by Number of Nursing Homes and Licensed Beds as of December 31, 2002
Table III:	Nursing Facility Employees and Percentage Distribution by Title and Whether Full-Time or Part-Time as of December 31, 2002
Table IV:	Licensed Bed Capacity and Beds Set Up and Staffed for Nursing Facilities as of December 31, 20025
Table V:	2002 Nursing Facility Licensed Beds, Occupancy Rates and Average Daily Census10
Table VI:	Nursing Facility Bed Count by County and Type of Accommodation as of December 31, 200220
Table VII:	Nursing Facility Bed Count and Percentage Distribution by Type of Accommodation as of December 31, 2002
Table VIII:	Nursing Facilities by Bed Size as of December 31, 200222
Map II:	Distribution of Nursing Facilities by Bed Size and County as of December 31, 200223
Table IX:	Nursing Facilities by Bed Size and County as of December 31, 200224
Table X:	Patients Served During 2002 in Nursing Facilities by Age Group and sex
Table XI:	Number of Nursing Facility Patients by Sex in 200227
Table XII:	Ambulation Status of Patients in Nursing Facilities as of December 31, 2002 and Total Days of Patient Care During 200227
Table XIII:	2002 Nursing Facility Admissions28

Table XIV:	2002 Nursing Facility Admissions by Fee Source28
Table XV:	Destination of Patients Discharged from Nursing Facilities During 200229
Table XVI:	2002 Selected Nursing Facility Data by County30
Map III:	Distribution of ICF/MRs by County as of December 31, 2002
Table XVII:	ICF/MR Bed Count, Patient Census, Patients Served, and New Admissions as of December 31, 200233
Table XVIII:	ICF/MR Ownership and Percentage Distribution by Number of Nursing Homes and Licensed Beds as of December 31, 2002
Table XIX	ICF/MR Employees and Percentage Distribution by Title and Whether Full-Time or Part-Time as of December 31, 200235
Table XX:	Licensed Bed Capacity and Beds Set Up and Staffed for ICF/MRs as of December 31, 2002
Table XXI:	2002 ICF/MR Licensed Beds, Occupancy Rates and Average Daily Census
Table XXII:	ICF/MR Bed Count by County and Type of Accommodation as of December 31, 200238
Table XXIII:	ICF/MR Bed Count and Percentage Distribution by Type of Accommodation as of December 31, 200238
Map IV:	Distribution of ICF/MRs by Bed Size and County as of December 31, 200239
Table XXIV:	ICF/MRs by Bed Size as of December 31, 200240
Table XXV:	ICF/MRs by Bed Size and County as of December 31, 200240
Table XXVI:	ICF/MR Patients Served During 2002 by Age Group and Sex41
Table XXVII:	Number of ICF/MR Patients by Sex in 200242
Table XXVIII:	Ambulation Status of ICF/MR patients as of December 31, 2002 and Total Days of Patient Care During 200242
Table XXIX:	2002 I CF/MR Admissions43
Table XXX:	2002 ICF/MR Admissions by Fee Source43

lable XXXI:	Destination of Patients Discharged from ICF/MRS  During 200244
Table XXXII:	Selected ICF/MR Data by County44
Map V:	Distribution of Psychiatric Residential Treatment Facilities by County as of December 31, 200245
Table XXXIII:	Psychiatric Residential Treatment Facility Bed Count, Patient Census, Patients Served, and New Admissions as of December 31, 200246
Table XXXIV:	Psychiatric Residential Treatment Facility Ownership and Percentage Distribution by Number of Nursing Homes and Licensed Beds as December 31, 200247
Table XXXV:	Psychiatric Residential Treatment Facility Employees and Percentage Distribution by Title and Whether Full-Time or Part-Time as of December 31, 200248
Table XXXVI:	Licensed Bed Capacity and Beds Set Up and Staffed for Psychiatric Residential Treatment Facilities as of December 31, 200249
Table XXXVII:	2002 Psychiatric Residential Treatment Facilities Licensed Beds, Occupancy Rates and Average Daily Census49
Table XXXVIII:	Psychiatric Residential Treatment Facility Bed Count by County and Type of Accommodation as of December 31, 2002
Table XXXIX:	Psychiatric Residential Treatment Facilities by Bed Size as of December 31, 200250
Table XL:	Patients Served During 2002 in Psychiatric Residential Treatment Facilities by Age Group and Sex
Table XLI:	Number of Psychiatric Residential Treatment Facility Patients by Sex in 200252
Table XLII:	Ambulation Status of Patients in Residential Treatment Facility as of December 31, 2002 and Total Days of Patient Care During 200252
Table XLIII:	2002 Psychiatric Residential Treatment Facility Admissions53
Table XLIV:	2002 Psychiatric Residential Treatment Facility Admissions by Fee Source

Table XLV:	Destination of Patients Discharged from Psychiatric Residential Treatment Facilities	54
Table XLVI:	Selected Psychiatric Residential Treatment Facility Data by County	54
Map VI:	Distribution of Personal Care Homes by County as of December 31, 2002	55
Table XLVII:	Personal Care Homes, Bed Count, Patient Census, Patients Served, and New Admissions as of December 31, 2002	56
Table XLVIII:	Personal Care Home Ownership and Percentage Distribution by Number of Personal Care Homes and Licensed Beds as of December 31, 2002	57
Table XLIX:	Personal Care Home Employees and Percentage Distribution by Title and Whether Full-Time or Part-Time as of December 31, 2002	58
Table L:	Licensed Bed Capacity and Beds Set Up and Staffed for Personal Care Homes as of December 31, 2002	59
Table LI:	2002 Personal Care Home Licensed Beds, Occupancy Rates and Average Daily Census	54
Table LII:	Personal Care Home Bed Count by County and Type of Accommodation as of December 31, 2002	72
Table LIII:	Personal Care Home Bed Count and Percentage Distribution by Type of Accommodation as of December 31, 2002	74
Table LIV:	Personal Care Homes by Bed Size as of December 31, 2002	74
Map VII:	Distribution of Personal Care Homes by Bed Size and County as of December 31, 2002	75
Table LV:	Personal Care Homes by Bed Size and County as of December 31, 2002	76
Table LVI:	Patients Served During 2002 in Personal Care Homes by Age Group and Sex	78
Table LVII:	Number of Personal Care Home Patients by Sex in 2002	79
Table LVIII:	Ambulation Status of Patients in Personal Care Homes as of December 31, 2002 and Total Days of Patient Care During 2002	79

Table LIX:	2002 Personal Care Home Admissions80
Table LX:	2002 Personal Care Home Admissions by Fee Source80
Table LXI:	Destination of Patients Discharged from Personal Care Homes During 200281
Table LXII:	Selected Personal Care Home Data82
Table LXIII:	Assisted Living Homes84
Table LXIV	Personal Care Homes with Alzheimers Units85
Appendi x A:	Questi onnaire and Instructions86
Appendi x B:	Table I for Years 1961 - 199990
Appendi x C:	Nursing Home Beds by County 1972 - 2002105
Appendi x D:	Licensed and Certified Long-Term Care Facilities as of December 31, 2002120

#### Preface

#### Skilled Nursing Facilities

Overvi ew

One-hundred ninety-nine licensed skilled nursing facilities, 13 intermediate care facilities for the mentally retarded, 5 psychiatric residential treatment facilities and 194 licensed personal care homes responded to the 2002 survey. The data in this report is based upon the information supplied by these respondents.

Five nursing facilities changed names during the reporting period.

Old Name

New Name

Benchmark Health Care
Beverly Health Care of Centreville
Beverly Health Care Grenada
Conva-Rest Warren Hall
Greenville Convalescent Home

Guardian Angel Health Care Wilkinson County Nursing Center Grenada Living Center Bedford Care Center Warren Hall Legacy Manor Nursing & Rehab

The following nursing facilities changed licensed bed capacity during the reporting period:

The Arbor from 60 to 120
Beverly Health Care Amory from 130 to 152
Beverly Health Care Ripley from 130 to 140
Clinton Health & Rehab from 135 to 145
Comfort Care Nursing Center from 60 to 66
The Grove from 73 to 80
Highland Home from 60 to 120
Lakeview Nursing Center from 60 to 105
Madison County Nursing Home from 66 to 95
Willow Creek Retirement from 80 to 88
Woodland Village Nursing Center from 99 to 132

The following facilities were licensed during 2002:

River Chase Village, Jackson County The Landmark Nursing & Rehab Center, Prentiss County

Map I shows that all but one county, Issaquena, has a nursing homes. This coverage represents 98.8% of all 82 Mississippi counties.

Since 1981, personal care home data has been shown and discussed separately to give a clearer picture of nursing care homes in Mississippi. Also, the classification of nursing homes was changed in 1981 making comparisons of data collected before and after 1981

difficult. Nursing home classifications changed again in 1989. Now nursing homes are either licensed as skilled nursing facilities, intermediate/care facilities for the mentally retarded, or psychiatric residential treatment facilities.

In order to more accurately reflect data for current and subsequent years, Table I for years 1961-1999 is a separate table found in Appendix B. There were 18,896 skilled nursing facility beds. This figure represents an increase of 330 beds from the previous year.

The total patient census on December 31, 2002, was 16,619. This represents a statewide skilled nursing facility occupancy rate of 89.6%. The patient count also represents an average of 83.5 patients per nursing home.

The total number of patients served during the year, 29,465, was an increase of 334 from 2001. New admissions to nursing homes increased by 66 patients.

#### Ownershi p

Table II shows that 139 or 69.8% of the nursing homes had proprietary ownership and accounted for 71.8% of all licensed nursing home beds. In contrast, nonprofit nursing homes accounted for 44 or 22.1% of all nursing homes and 19.4% of the licensed nursing home beds. The remaining 16 or 7.5% of nursing homes were publicly owned and leased with 8.7% of the licensed nursing home beds.

#### Empl oyees

Table III shows that 19,490 people were employed in Skilled Nursing Facilities in Mississippi in 2002. Full-time employees were 15,642 or 80.3% of this number while 3,848 or 19.7% were part-time employees. Nursing service employees including R. N. s, L. P. N. s, Aides, and Orderlies accounted for 12,788 or 65.6% of the total number of employees.

#### Beds

Table IV lists the 199 skilled nursing facilities in alphabetical order, showing that all but 82 of the 18,896 licensed nursing home beds are set up and staffed. County of location is also shown.

Table V shows a state skilled nursing facility occupancy rate of 89.6%, and an average daily census of 16,594.7. Occupancy rates are calculated on licensed beds, therefore occupancy rates calculated on beds set up and staffed would be higher.

Tables VI gives a breakdown by county of the number of licensed nursing home beds and the type of accommodation available by number of beds set up and staffed. The county having the most Skilled Nursing

Facility beds was Hinds, with 1,577 beds licensed and 1,575 set up and staffed for use.

Table VII shows that there were 18,896 licensed nursing care beds in Mississippi, an increase of 330 beds over 2001. Semi-private rooms accounted for 14,823 or 78.4% of the beds set up and staffed; private rooms accounted for 2,526 or 13.4% and wards accounted for 1,465 or 7.8%.

Table VIII shows that 105 or 52.8% of all nursing care facilities had between 60 and 119 beds, 64 facilities or 32.2% had between 120-179 beds, 20 facilities or 10% had less than 60 beds, 9 or 4.5% had between 180 and 239, and one facility reported more than 240 beds.

Map II gives a pictorial view of the distribution of Skilled Nursing Facilities by bed size and county and Table IX shows the bed count groups by county.

#### Patient Characteristics

Table X shows that there were 29,465 patients served by the 199 nursing homes in Mississippi during 2002, for an average of 148 patients served per facility. There was an increase of 334 patients reported served in 2002 than 2001. There were 21,737 patients, age 75 years and older, accounting for 73.8% of all patients served. Females comprised 20,416 or 69.3% of the patients served during 2002.

Beginning and ending patient census by sex are shown in Table XI. On December 31, 2002 there were 16,619 patients in skilled nursing facilities.

Total patient days are shown in Table XII along with the ambulation status of nursing home patients. During 2002 nursing homes reported 6,051,599 patient days, a slight increase from 6,039,511 patient days reported in 2001. Approximately 43% skilled nursing facility patients were ambulant.

#### New Admissions

Table XIII indicates that 12,767 new patients were admitted in 2002, for an average of 64 new admissions per facility. New admissions increased by 135. Admissions from hospitals accounted for 8,759 or 68.6%; admissions from own or relatives home accounted for 1,986 or 15.6%; admissions from another nursing home accounted for 1,270 or 10% and the remaining 752 or 5.8% were admitted from other places.

#### Source of Payments

Table XIV reveals the fee sources for the 12,767 new admissions in 2002. The combined 11,065 Medicare and Medicaid funded patients

were 86.7% of all fee sources. One thousand one hundred seventy or 9.2%, of admissions were self-pay. VA sponsored admissions were 175 or 1.4% of fee sources. Other sources of pay accounted for 2.8 percent of the total.

Discharges and Deaths

Table XV shows that live discharges accounted for 68.5% of patients discharged from nursing homes. The majority of these were to hospitals 44.0%, or homes 35%. Approximately 15% were transferred to another nursing facility, and the remaining 6% were discharged to other locations.

Table XVI displays total patient days, total admissions and total patients served by county for skilled nursing facilities.

#### Intermediate Care Facilities for the Mentally Retarded

Map III shows the location of the 13 ICF/MRs. Jones County has the most ICF/MRs with 4, followed by Simpson County with 2, Coahoma County, Harrison County, Lafayette County, Lincoln County, Madison County, Oktibbeha County and Rankin County with 1 each.

ICF/MR licensed beds remained the same, 2,639. Approximately 26% of ICF/MR beds are located in Jones County.

The total patient census on December 31, 2002, was 2,584. This represents an ICF-MR occupancy rate of 98.4%. The patient count also represents an average of 198.8 patients per facility.

The total number of patients served during the year, 2,843 was an decrease of 87 from 2001.

#### Ownershi p

Table XVIII shows that 7 or 53.8% of the ICF/MRs were publicly owned and accounted for approximately 60% of all licensed ICF/MR beds. Proprietary ownership accounted for 5 or 38.5% of the homes. The remaining 395 beds were non-profit.

#### Empl oyees

Employees at ICF/MRs are depicted in Table XIX. In 2002 4,492 people were employed at ICF/MR facilities. Approximately 95% of the employees are full-time. Nursing service employees including R.N.s, L.P.N.s, Aides, and Orderlies accounted for 2,482 or 55% of the total number of employees.

#### Beds

Table XX lists the 13 nursing homes in alphabetical order, showing that all but 10 of the 2,639 licensed nursing home beds are set up and staffed. County of location is also shown.

Licensed beds, occupancy rates and average daily census are shown by county in Table XXI. Occupancy rates are calculated on licensed beds, therefore occupancy rates calculated on beds set up and staffed would be higher.

The state ICF-MR occupancy was 98.4% and the average daily census was 2,669.5.

Table XXII gives a breakdown by county of the number of licensed nursing home beds and the type of accommodation available by number of beds set up and staffed. The county having the most ICF/MR beds was Jones, with 687 beds licensed, followed by Lafayette County with 430 beds, Rankin County with 395, Simpson with 323 beds, Harrison with

260, Lincoln with 140 and Coahoma, Madison and Oktibbeha with 132 each.

Table XXIII shows that there were 2,639 licensed ICF/MR beds in Mississippi. Semi-private rooms accounted for 1,558 or 59.3% of the beds set up and staffed; wards accounted for 981 or 37.3%; and private rooms accounted for 90 or 3.4%.

Map IV gives a pictorial view of the distribution of ICF/MRs by bed size and county. Table XXIV shows that 7 or 53.8% of all nursing care facilities had between 120 and 179 beds, 4 facilities had more than 240 beds, 1 or 7.7% had between 180 and 239, and 1 had between 60-119. A county listing of licensed beds by type is depicted in Table XXV.

#### Patient Characteristics

Table XXVI shows that there were 2,843 patients served by the 13 ICF/MRs in Mississippi during 2002, for an average of 218 patients served per facility. There was a slight decrease of patients reported served in 2002 than 2001. Approximately 61% of ICF/MR patients were under 45 years of age, 31.5% were aged 45 to 64, and 7.2% were aged 65 and older. Males made up 57.1% of the ICF/MR population.

Beginning and ending patient census by sex are shown in Table XXVII. On December 31, 2001 there were 2,581 patients in ICF/MRs, and on December 31, 2002 there were 2,584 patients in ICF/MRs.

Total patient days by classification are shown in Table XXVIII along with the ambulation status of ICF/MR patients. During 2002 ICF/MRs reported 947, 384 patient days, a slight increase from 936, 510 patient days reported in 2001. Approximately 78% ICF/MR patients were ambulant.

#### New Admissions

Table XXIX indicates that 262 new patients were admitted in 2002, for an average of 20 new admissions per facility. New admissions decreased by 118. Admissions from home or relatives home accounted for 144 or 55% of all new admissions, 34 or 13% were admitted from hospitals, 50 or 19% were admitted from other nursing homes. The remaining 34 admissions, 13%, were admitted from other places.

#### Source of Payments

Table XXX reveals the fee sources for the 262 new admissions in 2002. Approximately 91.6% were Medicaid admissions. The remaining 8.4% came from Medicare, patients and/or relatives and other sources.

#### Discharges and Deaths

Live discharges and deaths decreased from 2001 statistics. Total number of live discharges and deaths shown in Table XXXI. ICF/MR live discharges accounted for 82%. The majority of live discharges, 52.6%, were to homes, 10.3% were discharged to hospitals, 26.3% were transferred to another nursing home, and 10.8% were discharged to other places.

Table XXXII displays total patient days, total admissions and total patients served by county for ICF/MRs.

#### Psychiatric Residential Treatment Facilities

Map V shows the location of the 5 psychiatric residential treatment facilities. Diamond Grove Center re-opened during 2002.

Total patient census on December 31, 2002 was 178. This represents a slight increase over 2001.

#### Ownershi p

Table XXXIV shows that 71.2% of the 208 beds were proprietary and 28.8% were nonprofit.

#### Employees

Employees at psychiatric residential treatment facilities are depicted in Table XXXV. In 2002, 523 people were employed, of which 75% were full-time. Nursing service employees including R.N.s, L.P.N.s, Aides and Orderlies accounted for 295 or 56.4% of the total number of employees.

#### Beds

Table XXXVI shows that all 208 licensed beds are set up and staffed.

Licensed beds, occupancy rates and average daily census are shown by county in Table XXXVII. The state psychiatric residential treatment facility occupancy rate was 81.7% and average daily census was 171.3.

Table XXXVIII gives a breakdown by county of the number of licensed psychiatric residential treatment facility beds and the type of accommodation available by number of beds set up and staffed.

Table XXXIX shows that there were 208 licensed psychiatric residential treatment facility beds in Mississippi. Semi-private rooms accounted for 112 or 53.8% of the beds set up and staffed, wards accounted for 79 or 38%.

#### Patient Characteristics

Table XL shows that there were 535 patients served by the 5 facilities. All but 29 patients were under 18.

Beginning and ending patient census by sex are shown in Table XLI. On December 31, 2001 there were 165 patients in psychiatric residential treatment facilities and on December 31, 2002 there were 178 patients.

Total patient days are shown in Table XLII along with ambulation status. There were 62,047 patient days reported in 2002 and all 178 patients were ambulant.

#### New Admissions

Of the 370 new patients admitted during 2002, 46.5% were admitted from hospitals, 27% were admitted from home, and the remaining 26.2% were admitted from other places.

#### Source of Payments

Table XLIV reveals that 331, 89.5%, new admissions during 2002 were admitted under Medicaid. The remaining 10.5% were admitted by other sources.

#### Discharges and Deaths

Of the 357 discharges, 66.1% returned home, 15.4% transferred to other places, 10.9 transferred to another nursing home, and the remaining 7.6% were transferred to hospitals.

Table XLVI displays total patient days, total admissions and total patients served by county.

#### Personal Care Homes

One hundred ninety-four personal care homes responded to the survey, which represents an increase of 4 over those responding in 2001. Map VI shows the distribution by county of licensed personal care homes.

The following ten personal care homes opened during 2002.

County	Personal Care Home
Bolivar Forrest	Indywood Estate Country Comfort
Hancock	Woodland Village Nursing Center
Harri son	Lakeview Nursing Center
	Southern Heritage Personal Care Home
Hi nds	Hope Personal Care Home
Jones	Extra Care
Neshoba	Beehive Home of Philadelphia
Newton	Okahatta Care Center
Scott	Magnolia Manor

The following two personal care homes changed names during 2002.

New Name Old Name

Golden Age Home George County Retirement

Center

Northview Care Center Northview Villa PCH

The following 25 personal care homes changed licensed bed capacity during the reporting period.

200	)1 Beds	2002 Beds
The Arrington	42	55
Belmont Place Personal Care	7	11
Beverly Healthcare Ripley Personal Care Home	20	10
Cherub's Personal Care Home	10	13
Christopher's Personal Care	40	46
Dogwood Plantation Assisted	24	40
Dunbar Village Courtyard	35	24
Fairfield of Batesville	32	46
Flowers Glen	26	24
The Gardens	36	25
Gautier Personal Care Home	39	20
Gol den Meadow	23	20
Gracel and of Grenada	38	36
Gracel and of Grenada North	36	32

	2001 Beds	2002 Beds
Hermi tage Garden of Oxford Hermi tage Gardens of Southaven	66 66	60 60
Indywood Glen	38	40
Magnolia Gardens Assisted Living	12	13
Magnolia House	53	40
Ramsey Springs Village	31	20
Ri verbi rch Resi dence	15	25
Samaritan Garden Personal Care Home	30	32
Seasons	34	10
Southern Magnolia Estates	31	34
Wellington Place of Greenville	55	52

The following 12 personal care homes closed or did not respond to the survey.

Adams Forrest	Prosperity House Tender, Love and Care				
Harri son	Twin Oaks at Pass Christian				
Hi nds	Moore Personal Care Home				
Leake	Madden Memories				
Madi son	Chateau Ridgeland Retirement				
Stone	Parkway Manor				
Uni on	Haven Hills				
Washi ngton	Greenville Residential Care Center				
Wayne	Azal ea Pl ace				
Winston	Community Care Inn				
	K & M Serenity Home				

Map I
Distribution of Nursing Facilities by County
As of December 31, 2002

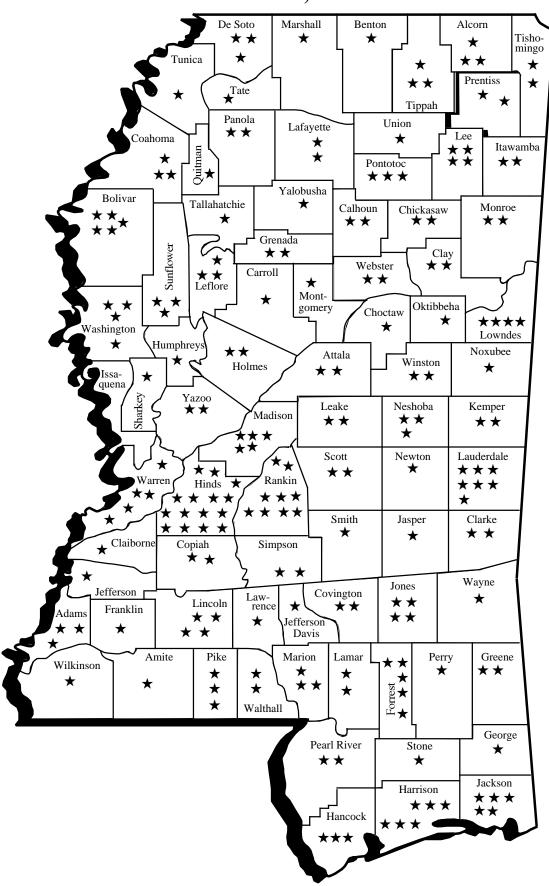


Table I

Nursing Facility Bed Count, Patient Census, Patients Served, and New Admissions as of December 31, 2002

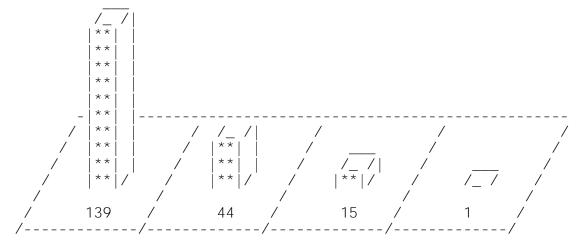
	2000	2001	2002
Counties with Nursing Facilities on December 31:	80	81	81
Nursing Homes on December 31:	189	193	199
Bed Count on December 31:	18, 161	18, 566	18, 896
Patients on December 31:	16, 504	16, 720	16, 619
Patients Served During the Year:	28, 384	29, 131	29, 465
New Admissions During the Year:	11, 798	12, 632	12, 767
Live Discharges During the Year:	7, 923	8, 532	8, 801
Deaths During the Year:	3, 957	3, 879	4, 045
Patient Days During the Year: 6	, 033, 737	6, 039, 511	6, 051, 599

Appendix B has data for 1961-1999

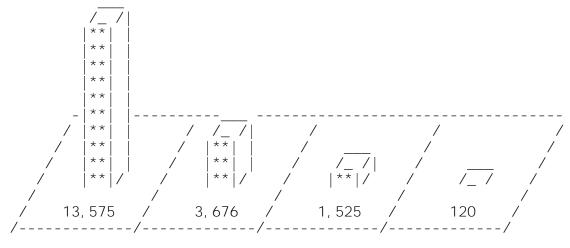
Table II

Nursing Facility Ownership and Percentage Distribution
by Number of Nursing Homes and Licensed Beds as of December 31, 2002

		ng Homes	Li censed Beds		
	Number	Percent	Number	Percent	
Total	199	100. 0	18, 896	100. 0	
Proprietary Nonprofit Public Public Leased	139 44 15 1	69. 8 22. 1 7. 5 0. 5	13, 575 3, 676 1, 525 120	71. 8 19. 4 8. 1 0. 6	



Proprietary Nonprofit Public Public Leased Nursing Homes by Type of Ownership



Proprietary Nonprofit Public Public Leased Licensed Beds by Type of Ownership

Table III

Nursing Facility Employees and Percentage Distribution
By Title and Whether Full-Time or Part-Time as of December 31, 2002

	То	Total Full-Time Part-T		Full-Time		Ti me
Employees by Type	Number	Percent	Number	Percent	Number	<u>Percent</u>
Total	19, 490	100. 0	15, 642	100. 0	3, 848	100. 0
Admi ni strator	234	1. 2	224	1. 4	10	0. 3
CI eri cal	576	3. 0	523	3.3	53	1.4
R. N.	1, 398	7. 2	916	5. 9	482	12. 5
L. P. N.	3, 086	15. 8	2, 375	15. 2	711	18. 5
Aide, Orderly	8, 304	42. 6	7, 184	45. 9	1, 120	29. 1
Maid, Housekeeper	1, 291	6. 6	1, 100	7. O	191	5.0
Laundry Worker	670	3. 4	539	3.4	131	3. 4
Dietitian (ADA)	164	0.8	15	0. 1	149	3. 9
Food Service Supervisor	213	1. 1	198	1. 3	15	0.4
Cook, Other Food Worker	1, 857	9. 5	1, 487	9. 5	370	9. 6
Physi cal Therapi st	198	1. 0	60	0.4	138	3. 6
Pharmacist	165	0.8	15	0. 1	150	3. 9
Other	1, 334	6. 8	1, 006	6. 4	328	8. 5

Table IV

Licensed Bed Capacity and Beds Set Up and Staffed for Nursing Facilities as of December 31, 2002

Nursing Facility	County	Li censed Beds	Beds Set up and Staffed
Total		18, 896	18, 814
Adams County Nursing Center Adventist Health Center Alcorn County Rehab and Health The Arbor Skilled Nursing Facility Arnold Avenue Nursing Home Attala County Nursing Center Aurora Australis Lodge Autumn Leaves Nursing Home Azalea Gardens Nursing Center Baptist Progressive Care Center Bedford Care Center Monroe Hall Bedford Care Center of Hattiesburg Bedford Care Center of Hattiesburg Bedford Care Center of Petal Bel Aven Nursing Center Beverly Heal thcare Amory Beverly Heal thcare Broadmoor Beverly Heal thcare Broadmoor Beverly Heal thcare Crossgate Beverly Heal thcare Eason Blvd Beverly Heal thcare Lakel and Beverly Heal thcare Lakel and Beverly Heal thcare Manhattan Beverly Heal thcare Ripley Beverly Heal thcare Ripley Beverly Heal thcare Ruleville Beverly Heal thcare Ruleville Beverly Heal thcare Tupel o Beverly Heal th & Rehab Center Bolivar Medical Center The Boyington	Adams Lamar Al corn Madi son Washi ngtor Attal a Lowndes Washi ngtor Stone DeSoto Forrest Forrest Forrest Forrest Hi nds Monroe Panol a Lauderdal e Li ncol n Bol i var Ranki n Lee Webster Hi nds Hi nds Hi nds Hi nds Hi nds Ti ppah Sunfl ower DeSoto Pi ke Lee Wal thal I Harri son Bol i var Bol i var Bol i var	120 120 149 120 120 100 192 60 120 60 152 130	116 120 125 60 60 120 120 120 120 120 100 120 100 192 60 120 60 60 152 130 120 230 120 230 120 119 100 105 180 119 140 108 140 108 140 120 60 77 240 75 35 120
The Boyrngton	нан н 50н	120	120

Table IV Continued

Nursing Facility	County	Li censed Beds	Beds Set up and Staffed
Brandon Court Nursing Home	Ranki n	100	100
Briar Crest Extended Care	Benton	60	60
Briar Hill Rest Home	Ranki n	60	60
Brookwood Manor	Greene	60	60
Bruce Nursing Center	Cal houn	35	35
Calhoun County Nursing Home	Cal houn	120	120
Camellia Estates	Pi ke	30	30
Care Center of Aberdeen	Monroe	120	120
Care Center of Clinton	Hi nds	121	121
Care Center of Laurel	Jones	130	130
Care Center of Louisville	Winston	60	60
Carthage Health Care Center	Leake	99	99
Cedars Heal th Center	Lee	140	140
Choctaw County Nursing Center	Choctaw	73	60
Choctaw Residential Center	Neshoba	120	120
Claiborne County Nursing Center	Cl ai borne	77	77
Clarksdale Nursing Center	Coahoma	120	120
Clinton Health & Rehab	Hinds	145	145
Columbia Health & Rehab Center	Mari on	119	119
Community Nursing Center	Jones	66	65 40
Community Nursing Home	Hi nds	60	60
Compere's Nursing Home	Hi nds	60	60 60
Copi ah Living Center Corinth Health & Rehab Center	Copi ah Al corn	60 95	95
	Hi nds	120	120
Cottage Grove Nursing Home Countrybrook Living Center	Li ncol n	120	121
Courtyards Community Living	Itawamba	66	66
Covington County Nursing Center	Covi ngton	60	60
Dani el Heal th Care	Itawamba	130	130
Dixie White House Nursing Home	Harri son	60	60
Driftwood Nursing Center	Harri son	151	151
Dugan Memorial Home	Clay	60	50
Dunbar Village Terrace	Hancock	60	60
Floy Dyer Manor	Chi ckasaw	66	66
Forest Hill Nursing Center	Hi nds	87	87
Glenburney Nursing Home	Adams	96	96
Gl enoaks Nursi ng Center	George	60	60
Gol den Age	Lefl ore	180	180
Gracel and Care Center Oxford	Lafayette	180	180
Gracel and Care Center Pontotoc	Pontotoc	60	60
Gracel and Care Center of New Albany	Uni on	120	120
Greenbough Nursing Center	Coahoma	66	60

Table IV Continued

			Beds
Newschine Facility		_i censed	Set up
Nursing Facility	County	Beds	and Staffed
Greene Rural Health Center	Greene	60	60
Greenwood Health & Rehab Center	Lefl ore	110	110
Grenada Health & Rehab	Grenada	137	137
Grenada Living Center	Grenada	120	120
The Grove	Mari on	80	80
Guardi an Angel Health Care	Lauderdal e	128	128
H.C. Watkins Memorial Hospital	Clarke	15	15
Hatti esburg Conval escent Center	Forrest	184	184
Haven Hall Nursing Center	Li ncol n	81	81
Heritage Home Nursing Center	Warren	60	60
Heritage Manor Rolling Fork	Sharkey	60	60
Highland Home	Madi son	120	120
Hillcrest Nursing Center	Si mpson	120	120
Hill top Manor	Neshoba	60	60
Holly Springs Health & Rehab	Marshall	120	120
Hotel Reed Nursing Center	Hancock	98	89
Humphreys County Nursing Home	Humphreys	60	60
Indianola Health & Rehab Center	Sunflower	75	75
Jaquith Nursing Home Adams Inn	Ranki n	59	59
Jaquith Nursing Home Jaquith Inn	Ranki n	87	87
Jaquith Nursing Home Jefferson Inn	Ranki n	86	86
Jaquith Nursing Home Madison Inn	Ranki n	85	85
Jaquith Nursing Home Monroe Hall	Ranki n	88	88
Jaquith Nursing Home Washington Inn	Ranki n	74	74
Jasper County Nursing Home	Jasper	110	110
Jefferson County Nursing Home	Jefferson	60	60
Jones County Rest Home	Jones	122	122
Kemper Homeplace Nursing Facility	Kemper	21	21
King's Daughters & Sons Rest Home	Lauderdal e	120	120
Lackey Convalescent Home	Scott	30	30
Lakesi de Living Center	Clarke	120 105	120
Lakeview Nursing Center The Landmark Nursing & Rehab	Harri son Prenti ss	80	105 80
Landmarke of DeSoto	DeSoto	60	60
Laurel wood Community Living Center	Jones	60	60
Lawrence Co Nursing Center	Lawrence	60	60
Leake Memorial ECF	Leake	44	44
Legacy Manor Nursing & Rehab	Washi ngton	120	120
Lexington Manor Nursing Center	Holmes	68	68
Liberty Community Living Center	Ami te	80	80
Longwood Community Living Center	Prentiss	64	64
Mississippi State Veterans Home Collins	Covi ngton	150	150

Table IV Continued

		, ,	Beds
Nursing Facility	County	i censed Beds	Set up and Staffed
Nut Strig Tactifity	Courty	Deus	and Starred
Mississippi State Veterans Home Jackson	Hi nds	150	150
Mississippi State Veterans Home Kosciusko	Attala	150	150
Mississippi State Veterans Home Oxford	Lafayette	150	150
Madison County Nursing Home	Madi son	95	95
Magnolia Nursing Center	Hi nds	60	60
Martha Coker Convalescent Home	Yazoo	41	41
McComb Extended Care	Pi ke	145	145
Meadville Convalescent Home	Franklin	60	60
Meridian Community Living Center	Lauderdal e	58	58
Miramar Lodge Nursing Center	Harri son	180	180
Mississippi Care Center of Greenville	Washi ngton	116	116
Mississippi Care Center of Morton	Scott	120	120
Mississippi Care Center of Dekalb	Kemper	60	60
The Myrtles Nursing Center	Mari on	98	98
NMMC/Baldwyn Nursing Facility	Lee	107	107
Neshoba County Nursing Home	Neshoba	118	118
Northwest Mississippi Regional Medical Center	Coahoma	20	20
Noxubee County Nursing Home	Noxubee	60	60
Oak Grove Retirement Home	Bol i var	60	60
Ocean Springs Nursing Center	Jackson	115	115
Pearl River County Nursing Home	Pearl River		66
Pemberton Manor	Lefl ore	120	120
Perry County Nursing Center	Perry	73	60
Pi cayune Conval escent Center	Pearl River		120
Pine Crest Guest Home	Copi ah	120	120
Pine View Health Care Center	Wayne	90	90
Plaza Community Living Center	Jackson	120 120	120 120
Pleasant Hills Community Living Center	Hi nds Pontotoc	44	44
Pontotoc Nursing Home Prentiss Regional ECF	Jeff Davis	60	60
Queen City Nursing Center	Lauderdal e	84	84
Quitman County Nursing Home	Qui tman	60	60
Reginald P. White Nursing Facility	Lauderdal e	228	226
Rest Haven Nursing Home	Ti ppah	60	60
Riley Nursing Center	Lauderdal e	82	82
River Chase Village	Jackson	60	60
River Region Skilled Nursing	Warren	31	16
Rolling Acres Retirement Center	Smi th	121	121
Sardis Community Nursing Home	Panol a	60	60
Senatobia Convalescent Center	Tate	120	120
Shady Lawn Nursing Home	Warren	100	100
Shearer Richardson Memorial Nursing Home	Chi ckasaw	73	73

Table IV Continued

			Beds
	Li	censed	Set up
Nursing Facility	County	Beds	and Staffed
Shel by Nursing & Rehab Center	Bolivar	120	120
Silver Cross Home	Li ncol n	60	60
Singing River Rehab & Nursing	Jackson	160	160
St Catherine's Village Siena	Madi son	120	120
Starkville Manor	Okti bbeha	119	119
Sunplex Subacute Center	Jackson	73	73
Sunshi ne Rest Home	Pontotoc	60	60
Tallahatchie General Hospital	Tal I ahatchi e	e 68	68
Tippah County Nursing Home	Ti ppah	40	40
Tishomingo Community Living Center	Ti shomi ngo	73	73
Ti shomi ngo Manor Nursi ng Home	Ti shomi ngo	120	120
Trace Haven Health & Rehab	Adams	58	58
Tri ni ty Heal thcare Center	Lowndes	60	60
Tuni ca Conval escent Center	Tuni ca	60	60
University Nursing Center Durant	Holmes	80	80
Vaiden Community Living Center	Carrol I	60	60
Vicksburg Convalescent Home	Warren	100	100
Vi cksburg Trace Haven	Warren	120	120
Vineyard Court Nursing Center	Lowndes	60	60
Walter B. Crook Nursing Facility	Sunflower	52	52
Webster Health Services	Webster	36	35
West Point Community Living Center	Clay	120	120
Whitfield Nursing Home	Al corn	44	44
Wilkinson County Nursing Home	Wilkinson	105	105
Willard F. Bond Home	Madi son	60	60
Willow Creek Retirement Center	Hi nds	88	88
Windham House	Lamar	30	28
The Windsor Place Nursing & Rehab Center	Lowndes	60	60
Winona Manor Nursing Home	Montgomery	120	120
Winston County Nursing Home	Winston	120	120
Woodland Village Nursing Center	Hancock	132	132
Yalobusha County Nursing Home	Yal obusha	72	72
Yazoo City Health & Rehab Center	Yazoo	180	180

Table V

2002 Nursing Facility Licensed Beds, Occupancy Rates and Average Daily Census

	Li censed Beds	Occupancy Rate	Average Daily Census
Total	18, 896	89. 63	16, 594. 66
Adams County Adams County Nursing Center Glenburney Nursing Home Trace Haven Health & Rehab	274	86. 88	238. 06
	120	90. 12	108. 14
	96	80. 48	77. 26
	58	90. 79	52. 66
Alcorn County	264	91. 11	240. 53
Alcorn County Rehab and Health	125	90. 13	112. 66
Corinth Health & Rehab Center	95	90. 40	85. 88
Whitfield Nursing Home	44	95. 44	41. 99
Amite County Liberty Community Living Center	80	93. 74	74. 99
Attala County	270	94. 64	255. 55
Attala County Nursing Center	120	96. 03	115. 24
Mississippi State Veterans Home Kosciusk	.o 150	93. 54	140. 31
Benton County Briar Crest Extended Care	60	90. 48	54. 29
Bolivar County Beverly Healthcare Cleveland Bolivar Health & Rehab Center Bolivar Medical Center Long Term Care Oak Grove Retirement Home Shelby Nursing & Rehab Center	410	76. 89	315. 26
	120	84. 72	101. 67
	75	79. 77	59. 83
	35	99. 12	34. 69
	60	78. 04	46. 82
	120	60. 21	72. 25
Calhoun County	155	93. 98	145. 67
Bruce Nursing Center	35	96. 98	33. 94
Calhoun County Nursing Home	120	93. 11	111. 73
Carroll Vaiden Community Living Center	60	62. 66	37. 59
Chickasaw County	139	98. 94	137. 52
Floy Dyer Manor	66	99. 49	65. 66
Shearer Richardson Memorial Nursing Home	73	98. 44	71. 86

Table V Continued

2002 Nursing Facility Licensed Beds, Occupancy Rates and Average Daily Census

	Li censed Beds	Occupancy Rate	Average Daily Census
Choctaw County Choctaw County Nursing Center	73	78. 12	57. 02
Claiborne County Claiborne County Nursing Center	77	81. 14	62. 48
Clarke County	135	98. 21	132. 59
H.C. Watkins Memorial Hospital	15	92. 15	13. 82
Lakeside Living Center	120	98. 97	118. 77
Clay County	180	82. 93	149. 27
Dugan Memorial Home	60	58. 50	35. 10
West Point Community Living Center	120	95. 14	114. 17
Coahoma County	206	87. 01	179. 24
Clarksdale Nursing Center	120	86. 95	104. 34
Greenbough Nursing Center	66	85. 37	56. 34
Northwest Mississippi Regional Medical	Center 20	92. 81	18. 56
Copiah County	180	84. 58	152. 24
Copiah Living Center	60	88. 13	52. 88
Pine Crest Guest Home	120	82. 80	99. 36
Covington County	210	95. 05	199. 60
Covington County Nursing Center	60	95. 46	57. 27
Mississippi State Veterans Home Collins	150	94. 88	142. 33
DeSoto County Baptist Progressive Care Center Beverly Healthcare Southaven Landmarke of DeSoto *Based on 200 beds/ 70, 263 days	320	96. 26*	192. 50
	120	N/A	N/A
	140	96. 47	135. 05
	60	95. 74	57. 45
Forrest County Bedford Care Center of Hattiesburg Bedford Care Center of Petal Hattiesburg Convalescent Center Bedford Care Center Monroe Hall Bedford Care Center Warren Hall *Based on 536 beds / 188,503 days	656	96. 35*	516. 44
	192	96. 73	185. 72
	60	96. 54	57. 92
	184	98. 07	180. 44
	120	N/A	N/A
	100	92. 36	92. 36

Table V Continued

2002 Nursing Facility Licensed Beds, Occupancy Rates and Average Daily Census

	Li censed Beds	Occupancy Rate	Average Daily Census
Franklin County Meadville Convalescent Home	60	98. 91	59. 35
George County Glenoaks Nursing Center	60	96. 81	58. 08
Greene County	120	91. 00	109. 20
Brookwood Manor	60	91. 45	54. 87
Greene Rural Health Center	60	90. 54	54. 33
Grenada County	257	89. 54	230. 13
Grenada Health & Rehab	137	88. 43	121. 15
Grenada Living Center	120	90. 82	108. 98
Hancock County	290	62. 08	180. 03
Dunbar Village Terrace	60	91. 22	54. 73
Hotel Reed Nursing Center	98	23. 30	22. 84
Woodland Village Nursing Center	132	86. 57	102. 46
Harrison County Biloxi Community Living Center The Boyington Dixie White House Nursing Home Driftwood Nursing Center Lakeview Nursing Center Miramar Lodge Nursing Center	856	68. 04	582. 45
	240	53. 77	129. 05
	120	74. 71	89. 65
	60	91. 85	55. 11
	151	84. 24	127. 21
	105	83. 10	59. 28
	180	67. 86	122. 15

Table V Continued

2002 Nursing Facility Licensed Beds, Occupancy Rates and Average Daily Census

	Li censed Beds	Occupancy Rate	Average Daily Census
Hinds County Bel haven Nursing Center Beverly Healthcare Inglewood Beverly Healthcare Lakeland Beverly Healthcare Manhattan Beverly Healthcare Northwest Care Center of Clinton Clinton Health & Rehab Community Nursing Home Compere's Nursing Home Cottage Grove Nursing Home Forest Hill Nursing Center Magnolia Nursing Center Miss State Veterans Home Jackson Pleasant Hills Community Living Center Willow Creek Retirement Center	1, 577 60 102 105 180 119 121 145 60 60 120 87 60 150 120 88	88. 60 91. 41 93. 38 94. 75 97. 26 79. 43 87. 07 89. 61 78. 26 94. 09 72. 00 85. 18 95. 10 92. 73 85. 97 93. 16	1, 397. 26 54. 84 95. 24 99. 49 175. 07 94. 52 105. 36 129. 94 46. 96 56. 45 86. 39 74. 10 57. 06 139. 10 100. 76 81. 98
Holmes County Lexington Manor Nursing Center University Nursing Center Durant	148 68 80	95. 19 97. 16 93. 51	140. 88 66. 07 74. 81
Humphreys Humphreys County Nursing Home	60	95. 68	56. 21
Itawamba County Courtyards Community Living Daniel Health Care	196 66 130	93. 07 95. 73 91. 73	182. 42 63. 18 119. 24
Jackson County Ocean Springs Nursing Center Plaza Community Living Center River Chase Village Singing River Rehab & Nursing Sunplex Subacute Center	528 115 120 60 160 73	77. 57 91. 65 96. 05 36. 65 69. 26 89. 33	418. 67 105. 39 115. 26 21. 99 110. 82 65. 21
Jasper County Jasper County Nursing Home	110	99. 06	108. 97
Jefferson County Jefferson County Nursing Home	60	88. 44	53. 06

Table V Continued

2002 Nursing Facility Licensed Beds, Occupancy Rates and Average Daily Census

	Li censed Beds	Occupancy Rate	Average Daily Census
Jeff Davis County Prentiss Regional ECF	60	89. 09	53. 45
Jones County	378	93. 78	354. 48
Care Center of Laurel	130	90. 71	117. 93
ComfortCare Nursing Center	66	98. 28	59. 39
Jones County Rest Home	122	98. 00	119. 56
Laurelwood Community Living Center	60	96. 00	57. 60
Kemper County	81	96. 29	78. 00
Kemper Homeplace Nursing Facility	21	90. 79	19. 07
Mississippi Care Center of Dekalb	60	98. 22	58. 93
Lafayette County	330	97. 04	320. 23
Graceland Care Center Oxford	180	98. 93	178. 07
Mississippi State Veterans Home Oxford	150	94. 78	142. 16
Lamar County	150	92. 12	138. 18
Adventist Health Center	120	94. 60	113. 52
Windham House	30	82. 20	24. 66
Lauderdale County Beverly Healthcare Broadmoor Guardian Angel Health Care King's Daughters & Sons Rest Home Meridian Community Living Center Queen City Nursing Center Reginald P. White Nursing Facility Riley Nursing Center	820	91. 61	751. 18
	120	97. 92	117. 51
	128	91. 15	116. 67
	120	88. 15	105. 78
	58	90. 68	52. 59
	84	96. 42	80. 99
	228	87. 17	198. 74
	82	96. 22	78. 90
Lawrence County Lawrence County Nursing Center	60	97. 64	58. 59
Leake County	143	94. 22	134. 74
Carthage Health Care Center	99	99. 24	98. 24
Leake Memorial ECF	44	82. 95	36. 50
Lee County Beverly Healthcare Eason Blvd Beverly Healthcare Tupelo Cedars Health Center NMMC/Baldwyn Nursing Facility	487	97. 61	475. 38
	120	97. 44	116. 93
	120	97. 01	116. 41
	140	98. 84	138. 37
	107	96. 89	103. 67

Table V Continued

2002 Nursing Facility Licensed Beds, Occupancy Rates and Average Daily Census

	Li censed Beds	Occupancy Rate	Average Daily Census
Leflore County	410	93. 92	385. 09
Golden Age	180	99. 12	178. 41
Greenwood Health & Rehab Center	110	84. 56	93. 01
Pemberton Manor	120	94. 72	113. 67
Lincoln County Beverly Healthcare Brookhaven Countrybrook Living Center Haven Hall Nursing Center Silver Cross Home	320	94. 94	303. 81
	58	99. 46	57. 68
	121	90. 99	110. 10
	81	96. 36	78. 05
	60	96. 63	57. 98
Lowndes County Aurora Australis Lodge Trinity Healthcare Center Vineyard Court Nursing Center The Windsor Place Nursing & Rehab Center	300	96. 28	288. 82
	120	96. 45	115. 74
	60	97. 77	58. 66
	60	95. 09	57. 05
	60	95. 61	57. 37
Madison County The Arbor Skilled Nursing Facility Highland Home Madison County Nursing Home St Catherine's Village Siena Willard F. Bond Home	455	81. 97	372. 95
	60	73. 21	43. 93
	120	76. 65	89. 84
	95	93. 11	73. 09
	120	90. 34	108. 41
	60	96. 14	57. 68
Marion County	297	88. 29	262. 21
Columbia Health & Rehab Center	119	79. 82	94. 99
The Grove	80	97. 88	76. 43
The Myrtles Nursing Center	98	92. 64	90. 79
Marshall County Holly Springs Health & Rehab	120	88. 25	105. 90
Monroe County	272	93. 93	250. 69
Beverly Healthcare Amory	152	95. 01	139. 27
Care Center of Aberdeen	120	92. 85	111. 42
Montgomery County Winona Manor Nursing Home	120	97. 83	117. 39

Table V Continued

2002 Nursing Facility Licensed Beds, Occupancy Rates and Average Daily Census

	Li censed Beds	Occupancy Rate	Average Daily Census
Neshoba County	298	95. 59	284. 86
Choctaw Residential Center	120	93. 68	112. 42
Hilltop Manor	60	91. 47	54. 88
Neshoba County Nursing Home	118	99. 63	117. 56
Newton County Bedford Care Center of Newton	120	93. 78	112. 53
Noxubee County Noxubee County Nursing Home	60	97. 82	58. 69
Oktibbeha County Starkville Manor	119	96. 74	115. 12
Panola County	190	96. 11	182. 61
Beverly Healthcare Batesville	130	97. 69	127. 00
Sardis Community Nursing Home	60	92. 68	55. 61
Pearl River County	186	91. 34	169. 89
Pearl River County Nursing Home	66	99. 67	65. 78
Picayune Convalescent Center	120	86. 76	104. 11
Perry County Perry County Nursing Center	73	76. 59	55. 91
Pike County	315	89. 11	280. 71
Beverly Healthcare Southwest	140	93. 68	131. 15
Camellia Estates	30	87. 92	26. 38
McComb Extended Care	145	84. 95	123. 18
Pontotoc County	164	99. 07	162. 48
Gracel and Care Center Pontotoc	60	99. 19	59. 51
Pontotoc Nursing Home	44	98. 96	43. 54
Sunshine Rest Home	60	99. 05	59. 43
Prentiss County	144	69. 99	96. 42
The Landmark Nursing & Rehab	80	42. 69	34. 15
Longwood Community Living Center	64	97. 29	62. 27
Quitman County Quitman County Nursing Home	60	97. 64	58. 59

Table V Continued

2002 Nursing Facility Licensed Beds, Occupancy Rates and Average Daily Census

	Li censed Beds	Occupancy Rate	Average Daily Census
Rankin County Beverly Healthcare Crossgate Brandon Court Nursing Home Briar Hill Rest Home Jaquith Nursing Home Jaquith Inn Jaquith Nursing Home Adams Inn Jaquith Nursing Home Jefferson Inn Jaquith Nursing Home Madison Inn Jaquith Nursing Home Monroe Hall Jaquith Nursing Home Washington Inn	869 230 100 60 87 59 86 85 88 74	93. 17 91. 85 93. 60 94. 75 93. 02 95. 34 95. 68 94. 59 94. 99 87. 12	809. 63 211. 26 93. 60 56. 85 80. 92 56. 25 82. 29 80. 40 83. 59 64. 47
Scott County Lackey Convalescent Home Mississippi Care Center of Morton	150 30 120	96. 02 84. 13 99. 00	144. 04 25. 24 118. 80
Sharkey County Heritage Manor Rolling Fork	60	72. 34	43. 40
Simpson County Bedford Care Center of Mendenhall Hillcrest Nursing Center	180 60 120	92. 42 92. 99 92. 14	166. 35 55. 79 110. 56
Smith County Rolling Acres Retirement Center	121	91. 74	111. 01
Stone County Azalea Gardens Nursing Center	149	63. 95	95. 29
Sunflower County Beverly Healthcare Ruleville Indianola Health & Rehab Center Walter B. Crook Nursing Facility	236 109 75 52	74. 24 50. 37 91. 37 99. 59	175. 22 54. 90 68. 53 51. 79
Tallahatchie County Tallahatchie General Hospital	68	99. 71	67. 80
Tate County Senatobia Convalescent Center	120	98. 55	118. 27

Table V Continued

2002 Nursing Facility Licensed Beds, Occupancy Rates and Average Daily Census

	Li censed Beds	Occupancy Rate	Average Daily Census
Tippah County	240	92. 53	216. 99
Beverly Healthcare Ripley	140	92. 13	125. 52
Rest Haven Nursing Home	60	86. 43	51. 86
Tippah County Nursing Home	40	99. 02	39. 61
Ti shomi ngo County	193	81. 53	157. 36
Ti shomi ngo Communi ty Li vi ng Center	73	75. 57	55. 17
Ti shomi ngo Manor Nursi ng Home	120	85. 16	102. 19
Tuni ca County Tuni ca Conval escent Center	60	95. 79	57. 47
Union County Gracel and Care Center of New Albany	120	97. 83	117. 40
Walthall County	137	95. 72	131. 13
Beverly Healthcare Tylertown	60	98. 09	58. 85
Billdora Nursing Home	77	93. 87	72. 28
Warren County Heritage Home Nursing Center River Region Skilled Nursing Shady Lawn Nursing Home Vicksburg Convalescent Home Vicksburg Trace Haven	411	87. 83	361. 00
	60	89. 67	53. 80
	31	43. 00	13. 33
	100	93. 45	93. 45
	100	87. 82	87. 82
	120	93. 83	112. 60
Washington County Arnold Avenue Nursing Home Autumn Leaves Nursing Home Legacy Manor Nursing & Rehab Mississippi Care Center of Greenville	356	89. 33	318. 01
	60	93. 24	55. 94
	60	91. 28	54. 77
	120	77. 39	92. 86
	116	98. 65	114. 44
Wayne County Pine View Health Care Center	90	90. 45	81. 41
Webster County	155	95. 32	147. 74
Beverly Healthcare Eupora	119	94. 82	112. 84
Webster Health Services	36	96. 96	34. 90
Wilkinson County Wilkinson County Nursing Home	105	84. 91	89. 16

Table V

2002 Nursing Facility Licensed Beds, Occupancy Rates and Average Daily Census

	Li censed Beds	Occupancy Rate	Average Daily Census
Winston County	180	96. 29	173. 32
Care Center of Louisville	60	92. 63	55. 58
Winston County Nursing Home	120	98. 12	117. 74
Yalobusha County Yalobusha County Nursing Home	72	98. 38	70. 84
Yazoo County	221	88. 40	195. 37
Martha Coker Convalescent Home	41	90. 92	37. 28
Yazoo City Health & Rehab Center	180	87. 83	158. 09

Table VI

Nursing Facility Bed Count by County and Type of Accommodation as of December 31, 2002

Table VI Continued

Nursing Facility Bed Count by County and Type of Accommodation as of December 31, 2002

Table VII

Nursing Facility Bed Count and Percentage Distribution by Type of Accommodation as of December 31, 2002

	Total	Percent
Licensed Bed Capacity	18, 896	100.0
Total Beds Set Up	18, 814	99. 6
Pri vate	2, 526	13. 4
Semi -Pri vate	14, 823	78. 4
Ward	1, 465	7. 8

Table VIII

Nursing Facilities by Bed Size as of December 31, 2002

Bed Size	Total	Percent
Total	199	100. 0
< 60	20	10. 0
60 to 119	105	52. 8
120 to 179	64	32. 2
180 to 239	9	4. 5
>= 240	1	0. 5

мар п Distribution of Nursing Facilities by Bed Size and County as of December 31, 2002

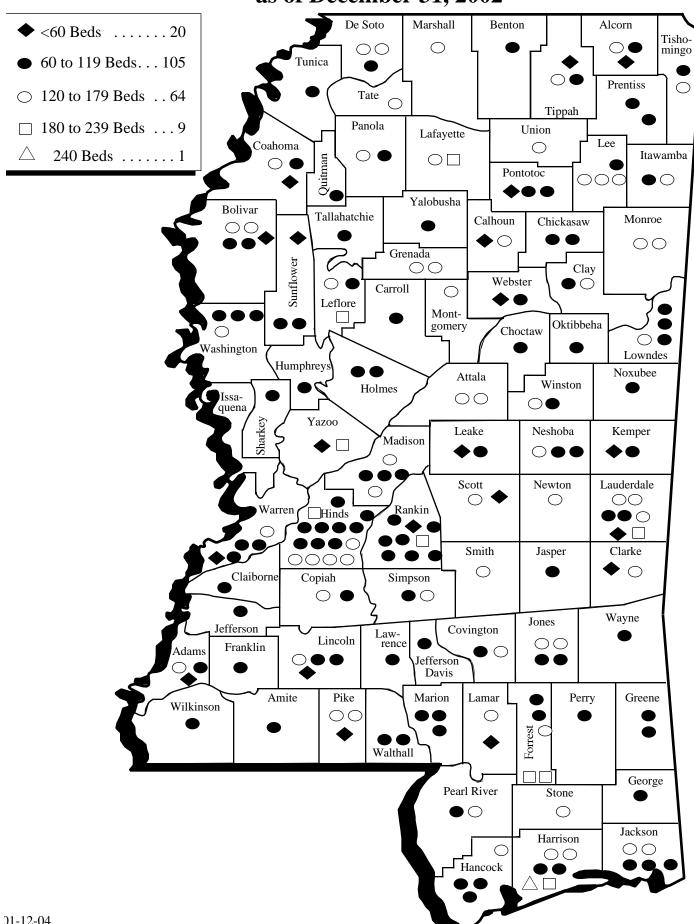


Table IX

Nursing Facilities by Bed Size and County as of December 31, 2002

	< 60	60 to 119	120 to 179	180 to 239	>=240	Total
Total	20	105	64	9	1	199
Adams	1	1	1	Ο	0	3
Al corn	1	1	1	0	0	3
Ami te	0	1	0	0	0	1
Attala	0	0	2	0	0	2
Benton	0	1	0	0	0	1
Bolivar	1	2	2	0	0	5
Cal houn	1	0	1	0	0	2
Carrol I	0	1	0	0	0	1
Chi ckasaw	0	2	0	0	0	2
Choctaw	0	1	0	0	0	1
Cl ai borne	0	1	0	0	0	1
Clarke	1	0	1	0	0	2
CI ay	0	1	1	0	0	2
Coahoma	1	1	1	0	0	3
Copi ah	0	1	1	0	0	2
Covi ngton	0	1	1	0	0	2
DeSoto	0	1	2	0	0	
Forrest	0	2	1	2	0	5
Franklin	0	1	0	0	0	1
George	0	1	0	0	0	1
Greene	0	2	0	0	0	2
Grenada	0	0	2	0	0	2
Hancock	0	2	1	0	0	3
Harri son	0	2	2	1	1	6
Hi nds	0	9	5	1	0	15
Hol mes	0	2	0	0	0	2
Humphreys	0	1	0	0	0	1
Itawamba	0	1	1	0	0	2
Jackson	0	3	2	0	0	5
Jasper	0	1	0	0	0	1
Jefferson	0	1	0	0	0	1
Jeff Davis	0	1	0	0	0	1
Jones	0	2	2	0	0	4
Kemper	1	1	0	0	0	2 2 2
Lafayette	0	0	1	1	0	2
Lamar		0	1	0	0	2
Lauderdal e	1	2	3	1	0	7
Lawrence	0	1	0	0	0	1
Leake	.]	1	0	0	0	2
Lee	0	1	3	0	0	4
Lefl ore	0	1	1	1	0	3
Li ncol n	1	2	1	0	0	4

Table IX Continued

Nursing Facilities by Bed Size and County as of December 31, 2002

	< 60	60 to 119	120 to 179	180 to 239	>=240	Total
Lowndes	0	3	1	0	0	4
Madi son	Ö	3	2	Ö	Ö	5
Mari on	Ō	3	0	Ö	Ō	3
Marshall	0	0	1	0	0	1
Monroe	0	0	2	0	0	2
Montgomery	0	0	1	0	0	1
Neshoba	0	2	1	0	0	3
Newton	0	0	1	0	0	1
Noxubee	0	1	0	0	0	1
Okti bbeha	0	1	0	0	0	1
Panol a	0	1	1	0	0	2
Pearl River	0	1	1	0	0	2
Perry	0	1	0	0	0	1
Pi ke	1	0	2	0	0	3
Pontotoc	1	2 2	0	0	0	3 2
Prentiss Quitman	0 0	1	0 0	0 0	0	1
Ranki n	1	7	0	1	0	9
Scott	1	Ó	1	Ö	0	2
Sharkey	Ö	1	Ö	0	0	1
Simpson	Ö	1	1	Ö	0	2
Smi th	Ö	Ö	1	Ö	Ö	1
Stone	Ō	Ō	1	Ö	Ō	1
Sunflower	1	2	0	0	0	3
Tal I ahatchi e	0	1	0	0	0	1
Tate	0	0	1	0	0	1
Ti ppah	1	1	1	0	0	3
Ti shomi ngo	0	1	1	0	0	2
Tuni ca	0	1	0	0	0	1
Uni on	0	0	1	0	0	1
Wal thall	0	2	0	0	0	2
Warren	1	3	1	0	0	5
Washi ngton	0	3	1	0	0	4
Wayne	0	1	0	0	0	1
Webster	1	1	0	0	0	2
Wilkinson Winston	0 0	 1	0 1	0 0	0	1 2
Yal obusha	0	1	0	0	0	1
Yazoo	1	0	0	1	0	2
14200	ı	O	O	ı	J	_

Table X

Patients Served During 2002
in Nursing Facilities by Age Group and Sex

Age	Total	Percent
Total	29, 465	100. 0
<18	7	*
18-44	431	1. 5
45-64	2, 602	8.8
65-74	4, 688	15. 9
75-84	10, 055	34. 1
>=85	11, 682 	39. 7
Sex	29, 465	100. 0
Male	9, 049	30. 7
Femal e	20, 416	69. 3

<sup>\*</sup>Less than 0.0005

Table XI

Number of Nursing Home Patients by Sex in 2002

	Total	Male	<u>Female</u>
Total Patients December 31, 2001	16, 698	4, 652	12, 046
New Admissions 2002	12, 767	4, 397	8, 370
Li ve Di scharges	8, 801	2, 999	5, 802
Deaths	4, 045	1, 276	2, 769
Total Patients December 31, 2002	16, 619	4, 774	11, 845

Table XII

Ambulation Status of Patients in Nursing Facilities as of December 31, 2002 and Total Days of Patient Care During 2002

	Total	Percent
Total Patients	16, 619	100. 0
Ambulant Patients	7, 114	42. 8
Non-ambul ant	9, 505	57. 2
Total Patient Days	6, 051, 599	

Table XIII
2002 Nursing Facility Admissions

	Total	<u>Percent</u>
Total	12, 767	100. 0
Hospi tal	8, 759	68. 6
Another Nursing Home	1, 270	10.0
Own or Relative's Home	1, 986	15. 6
Other	752	5. 8

Table XIV
2002 Nursing Home Admissions by Fee Source

	Total	Percent
Total	12, 767	100. 0
Medi care	7, 321	57. 3
Medi cai d	3, 744	29. 3
Patients and/or Relatives	1, 170	9. 2
VA Sponsored	175	1. 4
Welfare Only	0	0.0
Welfare and Other Sources	0	0. 0
All Other Sources	357	2. 8

Table XV

Destination of Patients Discharged from Nursing Facilities During 2002

	Total	Percent
Total	12, 846	100. 0
Deaths	4, 045	31. 5
Li ve Di scharges	8, 801	68. 5
Returned to Own or Relatives Home	3, 081	35. 0
Transferred to Hospital	3, 870	44. 0
Transferred to Another Nursing Home	1, 292	14. 7
All Others	558	6. 3

Table XVI
2002 Selected Skilled Nursing Facility Data by County

	Pati ent Days	Total Admi ssi ons	Total Pati ents Served
Total	6, 051, 599	12, 767	29, 465
Adams Al corn Ami te Attal a Benton Bol i var Cal houn Carrol I Chi ckasaw Choctaw Cl ai borne Cl arke Cl ay Coahoma Copi ah Covi ngton DeSoto Forrest Frankl i n George Greene Grenada Hancock Harri son Hi nds Hol mes Humphreys I tawamba Jackson Jasper Jefferson Jeff Davi s Jones Kemper Lafayette Lamar Lauderdal e Lawrence Leake	86, 893	181	424
	87, 794	316	557
	27, 372	43	121
	93, 273	129	392
	19, 815	30	83
	115, 071	224	535
	53, 171	61	208
	13, 722	92	106
	50, 196	46	183
	20, 814	20	82
	22, 804	39	114
	48, 395	58	191
	54, 483	72	219
	65, 426	134	328
	55, 569	119	253
	72, 854	139	335
	78, 326	463	706
	195, 169	446	979
	21, 662	13	72
	21, 201	41	97
	39, 856	78	191
	83, 995	211	437
	65, 710	322	508
	212, 591	647	1, 246
	510, 007	1, 168	2, 578
	51, 421	86	229
	20, 515	19	78
	66, 585	378	561
	149, 497	621	1, 010
	39, 774	34	142
	19, 368	16	73
	19, 511	31	91
	129, 386	194	557
	28, 469	35	116
	116, 885	155	479
	50, 435	251	388
	274, 179	462	1, 245
	21, 384	36	94
	49, 180	40	179
Lee	173, 514	388	870
Lefl ore	140, 558	168	557

Table XVI Continued

2002 Selected Skilled Nursing Facility Data by County

	Pati ent Days	Total Admissions	Total Pati ents <u>Served</u>
Lincoln Lowndes Madison Marion Marshall Monroe Montgomery Neshoba Newton Noxubee Oktibbeha Panola Pearl River Perry Pike Pontotoc Prentiss Quitman Rankin Scott Sharkey Simpson Smith Stone Sunflower Tallahatchie Tate Tippah Tishomingo Tunica Union Walthall Warren Washington Wayne Webster		197 180 390 222 58 166 38 128 72 22 71 116 125 40 254 54 116 18 418 65 26 104 40 90 98 20 54 193 113 23 51 76 585 151 49 97	Pati ents <u>Served</u> 499 478 730 476 162 407 155 418 185 80 185 304 298 95 526 215 179 77 1, 238 211 72 271 156 190 282 82 171 405 277 82 167 206 950 473 135 248
Wilkinson Winston Yalobusha Yazoo	21, 844 63, 263 25, 855 71, 308	65 69 29 78	142 247 101 276

Map III

Distribution of ICF/MRs by County
as of December 31, 2002

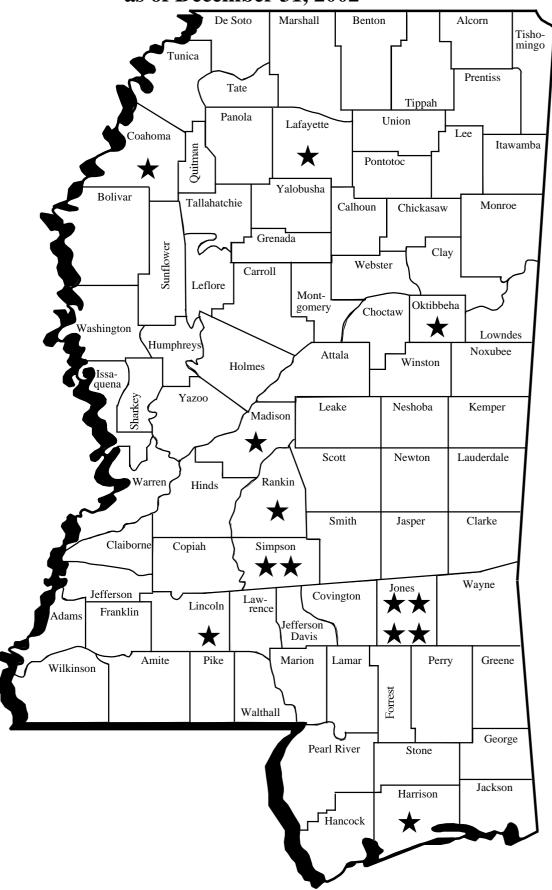


Table XVII

ICF/MR Bed Count, Patient Census, Patients Served, and New Admissions as of December 31, 2002

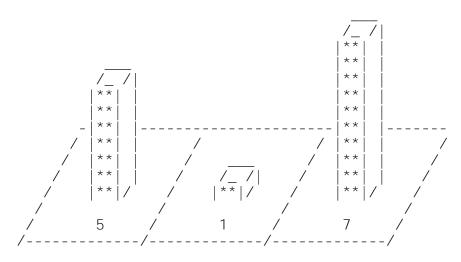
	2000	2001	2002
Counties with ICF/MRs on December 31:	9	9	9
ICF/MRs on December 31:	13	13	13
Bed Count on December 31:	2, 611	2, 639	2, 639
Patients on December 31:	2, 484	2, 581	2, 584
Patients Served During the Year:	2, 881	2, 930	2, 843
New Admissions During the Year:	397	380	262
Live Discharges During the Year:	279	307	213
Deaths During the Year:	52	42	46
Patient Days During the Year:	925, 759	936, 510	947, 384

Appendix B has data for 1961-1999

Table XVIII

ICF/MR Ownership and Percentage Distribution by Number of Nursing Homes and Licensed Beds as of December 31, 2002

	I CF/MR		Li censed Beds
	Number	Percent	Number Percent
Total	13	100. 0	2, 639 100. 0
Propri etary Nonprofi t Public	5 1 7	38. 5 7. 7 53. 8	669 25. 4 395 15. 0 1, 575 59. 7



Proprietary Nonprofit Public ICF/MRs by Type of Ownership

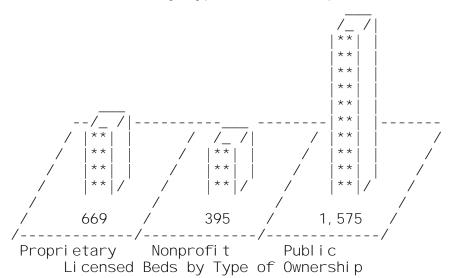


Table XIX

ICF/MR Employees and Percentage Distribution

By Title and Whether Full-Time or Part-Time as of December 31, 2002

	To	tal	Full	-Ti me	Part	-Time
Employees by Type	Number	Percent	Number	Percent	Number	Percent
Total	4, 492	100. 0	4, 288	100. 0	204	100. 0
Admi ni strator	94	2. 1	93	2. 2	1	0. 5
CI eri cal	148	3. 3	140	3. 3	8	3. 9
R. N.	93	2. 1	88	2. 1	5	2. 5
L. P. N.	260	5.8	245	5. 7	15	7.4
Ai de, Orderl y	2, 129	47.4	2, 039	47.6	90	44. 1
Maid, Housekeeper	88	2. 0	80	1. 9	8	3. 9
Laundry Worker	37	0.8	30	0. 7	7	3. 4
Dietitian (ADA)	21	0. 5	15	0. 3	6	2. 9
Food Service Supervisor	19	0.4	19	0.4	0	0. 0
Cook, Other Food Worker	149	3. 3	135	3. 1	14	6. 9
Physi cal Therapi st	20	0.4	7	0. 2	13	6. 4
Pharmaci st	19	0.4	6	0. 1	13	6. 4
Other	1, 415	31. 5	1, 391	32. 4	24	11. 8

Table XX

Licensed Bed Capacity and Beds Set Up and Staffed for ICF/MRs as of December 31, 2002

I CF/MR	County	Li censed Beds	Beds Set Up <u>and Staffed</u>
Total		2, 639	2, 629
Canton Manor Clover Circle ICF/MR Delta Manor Hudspeth Regional Center Lakeview ICF/MR Lincoln Residential Center Meadow Manor ICF/MR Millcreek ICF/MR Pecan Grove ICF/MR Rollings Hills Developmental South Miss Regional Center W. L. Jaquith ICF/MR Woodlane ICF/MR	Madi son Jones Coahoma Ranki n Jones Li ncol n Jones Si mpson Jones Okti bbeha Harri son Si mpson Lafayette	132 172 132 395 94 140 138 125 283 140 260 198 430	132 167 132 393 94 140 138 125 282 140 258 198 430

Table XXI
2002 ICF/MR Licensed Beds, Occupancy Rates and Average Daily Census

I CF/MR	Li censed Beds	Occupancy Rate	Average Daily Census
Total	2, 639	98. 35	2, 669. 53
Coahoma County Delta Manor	132	99. 98	131. 98
Harrison County South Miss Regional Center	260	98. 95	257. 27
Jones County Clover Circle ICF/MR Lakeview ICF/MR Meadow Manor ICF/MR Pecan Grove ICF/MR	687 172 94 138 283	95. 10 96. 58 80. 50 98. 73 97. 28	653. 34 166. 11 75. 67 136. 25 275. 31
Lafayette County Woodlane ICF/MR	430	99. 56	428. 10
Lincoln County Lincoln Residential Center	140	99. 91	139. 87
Madison County Canton Manor	132	99. 73	131. 64
Oktibbeha County Rollings Hills Developmental	140	99. 88	139. 83
Rankin County Hudspeth Regional Center	395	100.00	396. 76
Simpson County Millcreek ICF/MR W.L. Jaquith ICF/MR	323 125 198	98. 08 100. 00 96. 85	390. 74 125. 00 265. 74

Table XXII

ICF/MR Bed Count by County and Type of Accommodation as of December 31, 2002

	Total Li censed Beds	Beds Set Up & Staffed	Pri vate	Semi - Private	Ward
Total	2, 639	2, 629	90	1, 558	981
Coahoma Harri son Jones Lafayette Li ncol n Madi son Okti bbeha Ranki n Si mpson	132 260 687 430 140 132 140 395 323	132 258 681 430 140 132 140 393 323	5 8 20 7 7 3 5 23 12	58 250 258 420 124 60 66 134 188	69 0 403 3 9 69 69 236 123

Table XXIII

ICF/MR Bed Count and Percentage Distribution by Type of Accommodation as of December 31, 2002

	Total	<u>Percent</u>
Licensed Bed Capacity	2, 639	100. 0
Total Beds Set Up	2, 629	99. 6
Pri vate	90	3. 4
Semi -Pri vate	1, 558	59. 3
Ward	981	37. 3

Map IV
Distribution of ICF/MRs by Bed Size and County
as of December 31, 2002

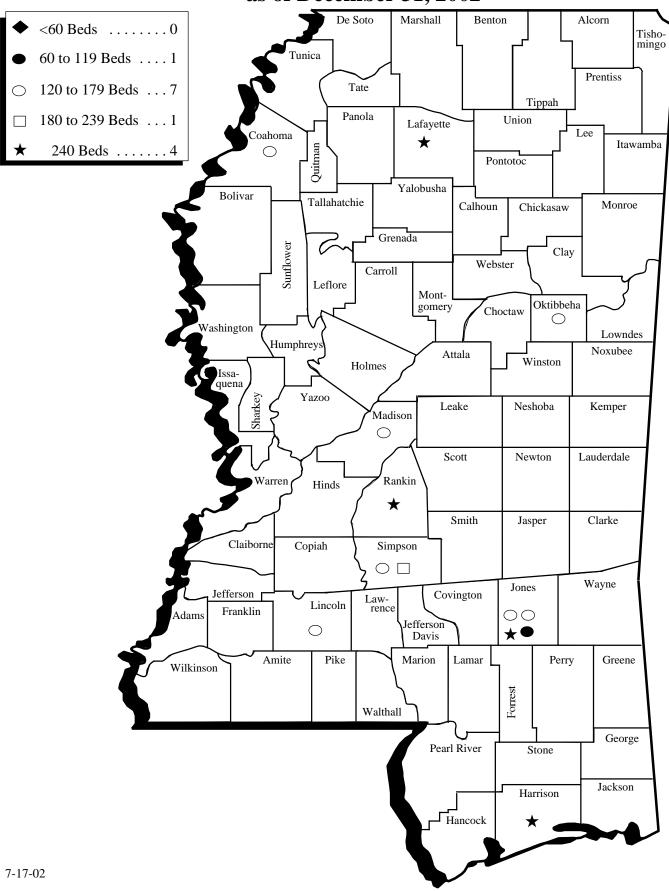


Table XXIV

ICF/MRs by Bed Size as of December 31, 2002

Bed Si ze	Total	Percent
Total	13	100.0
<60	0	0. 0
60 to 119	1	7. 7
120 to 179	7	53.8
180 to 239	1	7. 7
>=240	4	30. 8

Table XXV

ICF/MRs by Bed Size and County as of December 31, 2002

	<60	60 to 119	120 to 179	180 to 239	>=240	Total
Total	0	1	7	1	4	13
Coahoma	0	0	1	0	0	1
Harri son	0	0	0	0	1	1
Jones	0	1	2	0	1	4
Lafayette	0	0	0	0	1	1
Li ncol n	0	0	1	0	0	1
Madi son	0	0	1	0	0	1
Okti bbeha	Ο	0	1	0	0	1
Ranki n	0	0	0	0	1	1
Si mpson	0	0	1	1	O	2

Table XXVI

ICF/MR Patients Served during 2002 by Age Group and Sex

Age	Total	Percent
Total	2, 843	100. 0
<18	319	11. 2
18-44	1, 424	50. 1
45-64	896	31. 5
65-74	152	5. 4
75-84	41	1. 4
>=85	11	0.4
Sex		
Total	2, 843	100. 0
Mal e	1, 623	57. 1
Female	1, 220	42. 9

Table XXVII

Number of ICF/MR Patients by Sex in 2002

	Total	Male	<u>Female</u>
Total Patients December 31, 2001	2, 581	1, 474	1, 107
New Admissions 2002	262	149	113
Li ve Di scharges 2002	213	114	99
Deaths	46	27	19
Total Patients December 31, 2002	2, 584	1, 482	1, 102

Table XXVIII

Ambulation Status of ICF/MR Patients
as of December 31, 2002 and Total Days of Patient Care During 2002

	Total	Percent
Total Patients	2, 584	100. 0
Ambulant Patients Non Ambulant Patients	2, 020 564	78. 2 21. 8
Total Patient Days	947, 384	

Table XIX
2002 ICF/MR Admissions

	Total	Percent
Total	262	100.0
Hospital Another Nursing Home Own or Relative's Home Other	34 50 144 34	13. 0 19. 0 55. 0 13. 0

Table XXXX

2002 ICF/MR Admissions by Fee Source

	Total	Percent
Total	262	100. 0
Medi care	14	5. 3
Medi cai d	240	91. 6
Patients and/or Relatives	3	1. 2
VA Sponsored	0	0. 0
Welfare Only	0	0. 0
Welfare and Other Sources	0	0. 0
All Other Sources	5	1. 9

Table XXXI

Destination of ICF/MR Patients Discharged During 2002

	Total	Percent
Total	259	100. 0
Deaths	46	17.8
Li ve Di scharges	213	82. 2
Returned to Own or Relatives Home	112	52. 6
Transferred to Hospital	22	10. 3
Transferred to Another Nursing Home	56	26. 3
All Others	23	10. 8

Table XXXII
Selected ICF/MR Data by County

	Pati ent Days	Total Admi ssi ons	Total Pati ents Served
Total	947, 384	262	2, 843
Coahoma Harri son Jones Lafayette Li ncol n Madi son Okti bbeha Ranki n Si mpson	48, 172 93, 904 238, 465 156, 256 51, 052 48, 049 51, 039 144, 810 115, 637	8 14 63 60 18 17 11 25 46	140 272 713 490 158 149 151 407 363

Map V
Psychiatric Residential Treatment Facilities as of December 31, 2002

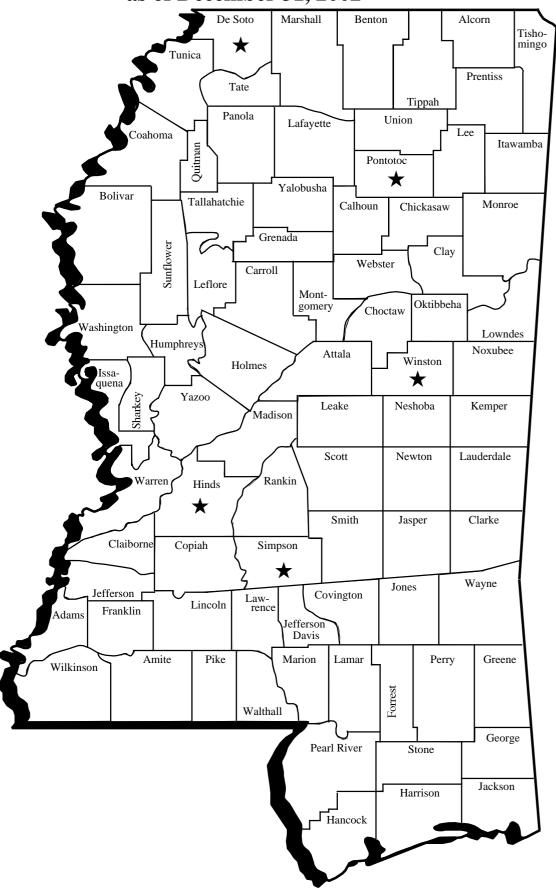


Table XXXIII

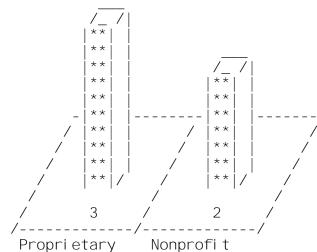
Psychiatric Residential Treatment Facility Bed Count, Patient Census, Patients Served, and New Admissions as of December 31, 2002

	20	00	2001	2002
Counting with Doy/Dog Facility on Dogombor	21.	г	1	_
Counties with Psy/Res Facility on December	31:	5	4	5
Facilities on December 31:		5	4	5
Bed Count on December 31:	2	03	173	208
Patients on December 31:	1	84	165	178
Patients Served During the Year:	5	75	546	535
New Admissions During the Year:	4.	33	382	370
Live Discharges During the Year:	3	91	381	357
Deaths During the Year:		0	0	0
Patient Days During the Year:	61, 9	28	60, 549	62, 047

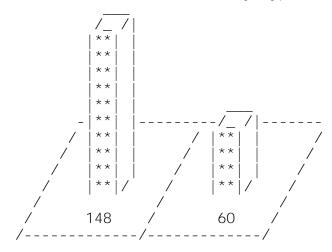
Table XXXIV

Psychiatric Residential Treatment Facility Ownership and Percentage Distribution by Number of Facilities and Licensed Beds as of December 31, 2002

	Faci	lities	Li cense	ed Beds
	Number	Number Percent		Percent
Total	5	100.0	208	100. 0
Propri etary Nonprofi t	3 2	60. 0 40. 0	148 60	71. 2 28. 8



Psychiatric Residential Facilities by Type of Ownership



Proprietary Nonprofit Licensed Beds by Type of Ownership

Table XXXV

Psychiatric Residential Treatment Facility Employees and Percentage Distribution By Title and Whether Full-Time or Part-Time as of December 31, 2002

Employees by Type	To Number	tal Percent	Ful Number	I-Time Percent		-Time Percent
	110111001	1 01 00111	Hamber	1 01 00110	TTGIII G	1 01 00111
Total	523	100. 0	392	100. 0	131	100. 0
Admi ni strator	6	1. 1	5	1. 3	1	0.8
CI eri cal	22	4. 2	17	4. 3	5	3.8
R. N.	28	5. 4	19	4.8	9	6. 9
L. P. N.	31	5. 9	25	6. 4	6	4. 6
Ai de, Orderl y	236	45. 1	158	40. 3	78	59. 5
Maid, Housekeeper	21	4. 0	18	4.6	3	2. 3
Laundry Worker	5	1. 0	2	0. 5	3	2. 3
Dietitian (ADA)	5	1. 0	0	0. 0	5	3.8
Food Service Supervisor	5	1. 0	2	0. 5	3	2. 3
Cook, Other Food Worker	24	4. 6	19	4.8	5	3. 8
Physical Therapist	2	0. 4	0	0. 0	2	1. 5
Pharmaci st	5	1. 0	1	0. 3	4	3. 1
Other	133	25. 4	126	32. 1	7	5. 3

Table XXXVI

Licensed Bed Capacity and Beds Set Up and Staffed for Psychiatric Residential Treatment Facilities as of December 31, 2002

<u>Facility</u>	County	Li censed Beds	Beds Set Up and Staffed
Total		208	208
Cares Center, Inc. Diamond Grove Center Millcreek Psy Res Treatment Millcreek of Pontotoc Parkwood Behavioral Health	Hinds Winston Simpson Pontotoc DeSoto	30 30 57 51 40	30 30 57 51 40

Table XXXVII

2002 Psychiatric Residential Treatment Facility Licensed Beds,
Occupancy Rates and Average Daily Census

County	Li censed Beds	Occupancy Rate	Average Daily Census
Total	208	81. 73	171. 34
DeSoto County Parkwood Behavioral Health	40	88. 24	35. 30
Hinds County Cares Center, Inc.	30	95. 00	28. 50
Pontotoc County Millcreek of Pontotoc	51	98. 22	49. 63
Simpson County Millcreek Psychiatric Residentia Treatment Facility	il 57	100. 00	56. 11
Winston County Diamond Grove Center	30	6. 01	1. 80

Table XXXVIII

Psychiatric Residential Treatment Facility Bed Count by County and Type of Accommodation as of December 31, 2002

	Li censed Bed			Semi-	
County	Total	Total	Pri vate	Pri vate	Ward
Total	208	208	17	112	79
DeSoto Hi nds Pontotoc Si mpson Wi nston	40 30 51 57 30	40 30 51 57 30	0 0 15 2 0	0 30 0 52 30	40 0 36 3 0

Table XXXIX

Psychiatric Residential Treatment Facility Bed Count and Percentage Distribution as of December 31, 2002

	Total	Percent
Licensed Bed Capacity	208	100. 0
Total Beds Set Up	208	100.0
Pri vate	17	8. 2
Semi -Pri vate	112	53. 8
Ward	79	38. 0

Table XL

Patients Served During 2002
in Psychiatric Residential Treatment Facilities
by Age Group and Sex

Total       535       100.0         <18       506       94.6         18-44       29       5.4         Sex	Age	Total	Percent
18-44     29     5. 4       Sex     Total     535     100. 0       Mal e     318     59. 4	Total	535	100.0
Sex         Total       535       100.0         Mal e       318       59.4	<18	506	94.6
Total       535       100.0         Mal e       318       59.4	18-44	29	5. 4
Male 318 59.4	Sex		
	Total	535	100. 0
Femal e 217 40.6	Male	318	59. 4
	Femal e	217	40. 6

Table XLI

Number of Psychiatric Residential Treatment Facility
Patients by Sex in 2002

Total	Mal e	<u>Female</u>
165	101	64
370	217	153
357	201	156
0	0	Ο
178	117	61
	165 370 357 0	165     101       370     217       357     201       0     0

Table XLII

Ambulation Status of Patients in Psychiatric Residential Treatment Facilities as of December 31, 2002 and Total Days of Patients Care During 2002

	Total	Percent
Total Patients	178	100. 0
Ambulant Patients	178	100. 0
Non Ambulant Patients	0	0. 0
Total Patient Days	62, 047	

Table XLIII
2002 Psychiatric Residential Treatment Facility Admissions

	Total	Percent
Total	370	100. 0
Hospi tal	172	46. 5
Another Nursing Home	1	0. 3
Own or Relative's Home	100	27. 0
Other	97	26. 2

Table XLIV

2002 Psychiatric Residential Treatment Facility Admissions by Fee Source

	Total	Percent
Total	370	100.0
Medi care	0	0.0
Medi cai d	331	89. 5
Patients and/or Relatives	2	0. 5
VA Sponsored	0	0.0
Welfare Only	0	0. 0
Welfare and Other Sources	0	0.0
All Other Sources	37	10. 0

Table XLV

Destination of Patients Discharged
from Psychiatric Residential Treatment Facilities During 2002

	Total	Percent
Total	357	100. 0
Deaths	0	0. 0
Li ve Di scharges	357	100.0
Returned to Own or Relatives Home	236	66. 1
Transferred to Hospi tal	27	7. 6
Transferred to Another Nursing Home	39	10. 9
All Others	55	15. 4

Table XLVI Selected Psychiatric Residential Treatment Facility Data by County

	Pati ent Days	Total Admi ssi ons	Total Pati ents Served
Total	62, 047	370	535
DeSoto Hinds Pontotoc Simpson Winston	12, 883 10, 402 18, 115 20, 481 166	107 69 92 100 2	143 95 140 155 2

Map VI **Distribution of Personal Care Homes by County**as of December 31, 2002

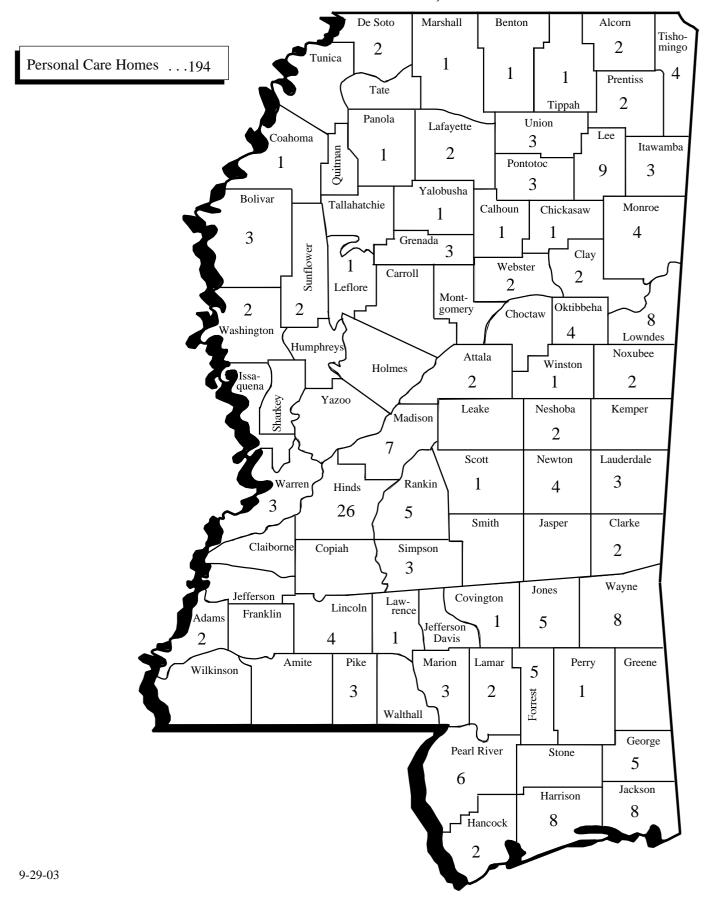


Table XLVII

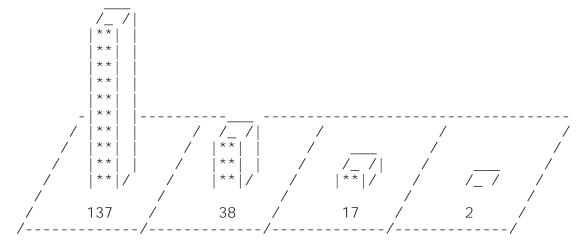
Personal Care Home Bed Count, Patient Census, Patients Served, and New Admissions as of December 31, 2002

2000	2001	2002
53	57	56
203	190	194
5, 013	4, 826	4, 783
3, 360	3, 191	3, 552
5, 028	5, 174	5, 349
2, 045	1, 983	1, 976
1, 413	1, 462	1, 423
260	334	374
89, 382	917, 944	956, 586
•	53 203 5, 013 3, 360 5, 028 2, 045 1, 413 260	53       57         203       190         5, 013       4, 826         3, 360       3, 191         5, 028       5, 174         2, 045       1, 983         1, 413       1, 462         260       334

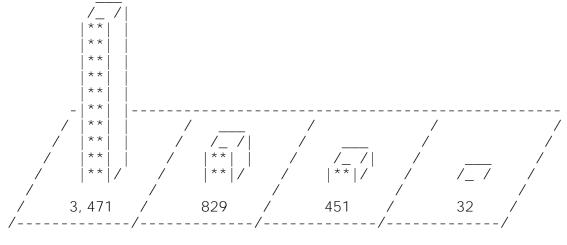
Table XLVIII

Personal Care Home Ownership and Percentage Distribution by Number of Homes and Licensed Beds as of December 31, 2002

	Personal	Personal Care Homes		ed Beds
	Number	Percent	Number	<u>Percent</u>
Total	194	100. 0	4, 783	100.0
Propri etary Nonprofi t	137 38	70. 6 19. 6	3, 471 829	72. 6 17. 3
Public	17	8. 8	451	9. 4
Public Leased	2	1. 0	32	0. 7



Proprietary Nonprofit Public Public Leased Personal Care Homes by Type of Ownership



Proprietary Nonprofit Public Public Leased Licensed Beds by Type of Ownership

Table XLIX

Personal Care Home Employees and Percentage Distribution
By Title and Whether Full-Time or Part-Time as of December 31, 2002

	Tota	al	Full	-Ti me	Part	-Ti me
Employees by Type	Number	Percent	Number	Percent	Number	<u>Percent</u>
Total	3, 310	100. 0	2, 361	100. 0	949	100. 0
Admi ni strator	179	5.4	167	7. 1	12	1. 3
CI eri cal	121	3. 7	87	3. 7	34	3. 6
R. N.	97	2. 9	50	2. 1	47	5. 0
L. P. N.	303	9. 2	222	9. 4	81	8. 5
Aide, Orderly	1, 520	45. 9	1, 100	46. 6	420	44. 3
Maid, Housekeeper	230	6. 9	179	7.6	51	5.4
Laundry Worker	62	1. 9	39	1. 7	23	2. 4
Dietitian (ADA)	31	0. 9	8	0. 3	23	2. 4
Food Service Supervisor	77	2. 3	66	2.8	11	1. 2
Cook, Other Food Worker	459	13. 9	288	12. 2	171	18. 0
Physi cal Therapi st	10	0. 3	4	0. 2	6	0.6
Pharmaci st	12	0.4	2	0. 1	10	1. 1
Other	209	6. 3	149	6. 3	60	6. 3

Table L

Licensed Bed Capacity and Beds Set Up and Staffed for Personal Care Homes as of December 31, 2002

Personal Care Home	County	Li censed Beds	Beds Set Up and Staffed
Total	-	4, 783	4, 241
Aldersgate Personal Care Home Alpha Personal Care Home Alpha/Omega Personal Care Home Alternative Personal Care Home Ammons Personal Care Home Arnold's Personal Care Home Arnold's Personal Care Home The Arrington Aston Court Retirement Community Atwood Personal Care Home #1 Atwood Personal Care Home #2 Autumn Light Avonlea Assisted Living & Retirement Azalea Place Azalea Villas Bar-Sel Personal Care Home Beehive Home of Philadelphia Belmont Gardens Personal Care Belmont Place Personal Care Benndale Personal Care Home Beverly Healthcare Eupora Beverly Healthcare Ruleville Beverly Healthcare Southwest Brandon Court Nursing Home Briar Hill Rest Home Brooksville Assisted Living Home Brookwood Villa Bruce Nursing Center Bryant's Residential Care Facility Burns Assisted Living Camellia Estates Cantrell's Personal Care Home Carrington House The Castin House Catherine's Personal Care Home	Lauderdal e Harri son Hi nds Jackson Hi nds Adams Lowndes Pi ke Attal a Attal a Hi nds Lee Wayne Lafayette Mari on Neshoba Warren George Webster Ti ppah Sunfl ower Pi ke Ranki n Ranki n Noxubee Wayne Cal houn Si mpson Hi nds Pi ke Okti bbeha Ti shomi ngo Si mpson Hi nds	4, 783 60 14 13 12 8 15 55 50 9 22 23 56 6 24 11 12 25 11 10 11 10 6 4 10 24 20 21 22 48 15 18 15 6	4, 241  53 14 13 12 8 15 43 22 9 22 23 44 6 18 11 11 10 11 10 6 3 8 20 20 21 21 48 15 10 15 6
Central Mississippi Personal Care Home Chapman Oaks Inc Chateau Ray Cherub's Personal Care Home	Hi nds Harri son Si mpson Lowndes	13 15 14 13	13 14 14 7
Christian Care Assisted Living	Madi son	31	31

Table L Continued

Licensed Bed Capacity and Beds Set Up and Staffed for Personal Care Homes as of December 31, 2002

Personal Care Home	County	Li censed Beds	Beds Set Up and Staffed
1 of Sorial Car C Homo	oodiity	<u> </u>	ana otarrea
Christopher's Personal Care	Marshall	46	38
Church Street Personal Care	Pontotoc	14	14
Collegeview Personal Care Home	Lowndes	6	6
Community Welfare & Health Center	Hi nds	14	14
Connecting Hearts	Harri son	10	9
Cornerstone Personal Care Home	Bolivar	16	16
Cottonwood Manor	Jones	24	18
Country Comfort	Forrest	24	12
Country Cottage Assisted Living	Al corn	29	26
Countrywood Plantation	Itawamba	16	16
Covington Ridge Retirement	Covi ngton	29	24
Dogwood Plantation	Lee	24	20
Dogwood Plantation #2	Lee	24	22
Dogwood Plantation #3	Lee	24	18
Dogwood Plantation Assisted	Al corn	40	24
Dogwood Plantation of Fulton	Itawamba	24	22
Dorcester Arms	Jackson	34	34
Dunbar Village Courtyard	Hancock	24	24
Eldercare Personal Care Home	Hi nds	11	11
Elderly Care Center	Noxubee	15	10
Erie Personal Care Home	Hi nds	5	5
Extra Care	Jones	12	12
Fairfield of Batesville	Panol a	46	43
Family Estate Personal Care	Lee	10	10
Flowers Glen	Coahoma	24	24
Fondern's Personal Care Home	CI ay	7	7
Friend's Personal Care Home	Perry	10	10
Garden Suites Assisted Living	Monroe	22	19
The Gardens	Jackson	25	20
The Gardens at Bay Towers	Jackson	48	48
Gautier Personal Care Home	Jackson	20	20
Gena's Four Seasons Personal Care Home	Hi nds	8	8
Golden Age Care Home	Lowndes	9	9
George County Retirement Center	George	10	10
Golden Meadow	Clarke	20	20
Gracel and of Grenada	Grenada	36	36
Gracel and of Grenada North	Grenada	32	32
Green Oak Manor	Uni on	12	12
H.C.Watkins Mem Hosp Personal Care Home	Clarke	3	3
Hartford Place	Forrest	20	19
Haven Hall Personal Care Center	Li ncol n	15	15
Heritage House Assisted Living	Warren	41	41

Table L Continued

Licensed Bed Capacity and Beds Set Up and Staffed for Personal Care Homes as of December 31, 2002

Personal Care Home	County	Li censed Beds	Beds Set Up and Staffed
1 CF 30Har Gar C Hollic	County	DCGS	and Starred
Heritage House Wing Care Heritage House of Castlewood	Pontotoc Ranki n	10 100	7 84
Heritage Manor Personal Care Home	Lawrence	12	12
Hermi tage Garden of Oxford	Lafayette	60	60
Hermi tage Gardens of Southaven	DeSoto	60	60
Home Place of Columbus	Lowndes	60	60
Hope Personal Care Home	Hi nds	18	18
Indywood	Sunflower	27	20
Indywood Estate	Bolivar	38	12
Indywood Glen	Lefl ore	40	40
Izora's Personal Care Home	Hi nds	12	12
JRS & J Adult Care Center	Wi nston	9	9
Jamison Personal Care Home	Forrest	10	10
Lakeview Nursing Center	Harri son	10	10
Lakewood Personal Care	Lowndes	7	7
The Landmark Community	Prenti ss	40	40
Langford's Magnolia Personal Care Home	Chi ckasaw	20	20
Lawson Personal Care Home	Bolivar	13	13
Lou's Personal Care Home	Hi nds	6	6
Loyal ton of Biloxi	Harri son	83	91
Loyal ton of Hattiesburg	Forrest	83	73
Magnolia Bend Personal Care	Prenti ss	18	17
Magnolia Gardens Assisted Living	Jones	13	13
Magnolia Gardens of Greenville	Washi ngton	48	48
Magnolia House	Adams	40	35
Magnolia Manor	Scott	13	13
Magnolia Personal Care	Pearl River	78	48
Magnolia Place	Lamar	15	14
Magnolia Place of New Albany	Uni on	39	30
Magnolia Regional Personal Care	Newton	14	14
Magnolia South Personal Care	Newton	18	18
Majestic Personal Care Home	Jackson	20	20
McAllister's Personal Care	Hinds	11	11
McCoy Personal Care Home	Lauderdal e	15	15
Mitchell Center Personal Care	Lee	60	53
Monroe County Rest Home	Monroe	12	12
Myles Retreat Home for the Golden Age	Hi nds	43	43
Neshoba County Nursing Home	Neshoba	2	2
New Country Living Personal Care Home	Pearl River	14 8	14 8
New Dawn Retirement Center	Li ncol n		
Newell Personal Care Home North Grove Personal Care Home	Lowndes Hinds	16 34	16 34

Table L Continued

Licensed Bed Capacity and Beds Set Up and Staffed for Personal Care Homes as of December 31, 2002

Personal Care Home	County	Li censed Beds	Beds Set Up and Staffed
1 OF SOLID OUT O THOMS	oodiity	Deas	ana starrea
Northvi ew Care Center	Jones	54	33
O'Brian East Personal Care Home	Okti bbeha	22	22
O'Brians Personal Care Home	Okti bbeha	12	4
0' McDougle's Love & Care Home	Ranki n	11	11
Oak Hill Personal Care Home	Benton	46	46
Oak Tree Plantation	Monroe	34	34
Okahatta Care Center	Newton	12	9
Old Ladies Home	Madi son	20	20
The Orchard Personal Care Home	Madi son	61	56
Our Place II	Pearl River	9	8
Our Place Personal Care Home	Pearl River	12	9
Parker's Personal Care Home	Hi nds	16	16
Peach Orchard Assisting Living	Hi nds	29	29
Peach Tree Village	Ranki n	71	71
Personal Care Retirement Home	Wayne	11	11
Phillips Personal Care Home	l tawamba	14	14
Pillars of Aberdeen	Monroe	73	23
Pillars of Laurel	Jones	73 52	31
Pine Meadow Special Care Center	Forrest	56	56
Pine View Health Care Center		3	3
	Wayne Hi nds	6	6
Pope Personal Care Home		20	
Ramsey Springs Village	George	20 12	20 12
Ramsey's Personal Care Home	Hi nds	12	12
Restoration Adult Extended Care	Jackson		82
Ridgel and Pointe Assisted Living	Madi son	100	
Riggs Manor Retirement Community	Hi nds	32	26
Riverbirch Residence	Lee	25 75	25
Rosewood Residence Personal Care Home	Lee	75 22	62
Samaritan Garden Personal Care Home	Lee	32	29
Sandy Hook Estate	Mari on	14	14
Scribner's Personal Care Home	Okti bbeha	18	18
Seashore Personal Care	Harri son	50	50
Seasons	Madi son	10	3
Serenity Personal Care Home	Li ncol n	9	9
Settler's Point	Jackson	10	10
Shady Oaks Personal Care Home	Li ncol n	10	10
Shady Oaks of Carriere	Pearl River	11	10
Silvercrest	George	9	8
Silverleaf Manor	Lauderdal e	80	34
Smith Manor	George	14	14
Sougl angi ana Pl ace	Wayne	10	8
Southern Heritage Personal Care Home	Harri son	11	10

Table L Continued

Licensed Bed Capacity and Beds Set Up and Staffed for Personal Care Homes as of December 31, 2002

			Beds
		Li censed	Set Up
Personal Care Home	County	Beds	and Staffed
		,	,
Southern Living	Wayne	6	6
Southern Magnolia Estates	Ti shomi ngo	34	33
Southern Magnolia Estates II	Ti shomi ngo	18	17
Southern Pines Assisted Care	Pearl River	20	20
Southern Plantation Personal Care Home	Wayne	8	8
St David's Personal Care Home	Hi nds	8	8
St. Catherine's Village Campbell Cove	Madi son	36	36
St. Catherine's Village Marian Hall	Madi son	60	60
Stanford House Personal Care	Grenada	7	7
Star B Rest Personal Care Home	Mari on	23	23
Strickland's Personal Care Home	Hi nds	6	6
Sunshi ne I nn	Uni on	20	16
T's Personal Care Home	Hi nds	10	10
Tishomingo Community Living Center	Ti shomi ngo	35	35
Total Care	Wayne	10	7
Trace Pointe	Hi nds	88	76
Trinity Personal Care Center	Lowndes	62	50
Vickers Personal Care Home	Webster	13	13
Waverly Care Home	CI ay	21	21
Wellington Place of Greenville	Wasȟi ngton	52	52
Wells Personal Care Home	Hi nds	5	5
Wesley Meadows Personal Care	DeSoto	30	24
Westchester Personal Care Home	Harri son	23	20
Wi ndham House	Pontotoc	40	40
Windham House of Hattiesburg	Lamar	37	37
Woodland Court Personal Care	Newton	24	22
Woodland Village Nursing Center	Hancock	2	2
Yal obusha County Assisted Living	Yal obusha	2	2 2

Table LI

2002 Personal Care Home Licensed Beds, Occupancy Rates and Average Length of Stay

Personal Care Home	Li censed Beds	Occupancy Rate	Average Daily Census
Total	4, 783	74. 38	2, 686. 27
Adams County Arnold's Personal Care Home Magnolia House	55 15 40	75. 03 85. 10 64. 96	46. 03 12. 76 33. 27
Alcorn County Country Cottage Assisted Living Dogwood Plantation Assisted	69 29 40	84. 56 95. 43 73. 69	49. 43 27. 67 21. 76
Attala County Atwood Personal Care Home #1 Atwood Personal Care Home #2	31 9 22	81. 12 77. 32 84. 93	88. 28 69. 60 18. 68
Benton County Oak Hill Personal Care Home	46	108. 53	49. 92
Bolivar County Cornerstone Personal Care Home Indywood Estate Lawson Personal Care Home	67 16 38 13	70. 50 N/A N/A 70. 50	9. 16 N/A N/A 9. 16
Cal houn County Bruce Nursing Center	20	49. 79	9. 96
Chickasaw County Langford's Magnolia Personal Care Home	20	80. 58	16. 12
Clarke County Golden Meadow H.C.Watkins Memorial Hosp Personal Care F	23 20 Jome 3	89. 95 N/A 89. 95	2.70 N/A 2.70
Clay County Fondern's Personal Care Home Waverly Care Home	28 7 21	71. 67 80. 70 62. 64	18. 80 5. 65 13. 15
Coahoma County Flowers Glen	24	97. 18	23. 32
Covington County Covington Ridge Retirement	29	N/A	N/A

Table LI Continued

2002 Personal Care Home Licensed Beds, Occupancy Rates and Average Length of Stay

Personal Care Home	Li censed Beds	Occupancy Rate	Average Daily Census
DeSoto County	90	78. 81	73. 91
Hermitage Gardens of Southaven	60	77. 21	49. 79
Wesley Meadows Personal Care	30	80. 41	24. 12
Forrest County Country Comfort Hartford Place Jamison Personal Care Home Loyalton of Hattiesburg Pine Meadow Special Care Center	193	80. 05	128. 99
	24	N/A	N/A
	20	80. 00	16. 00
	10	N/A	N/A
	83	86. 34	71. 66
	56	73. 80	41. 33
George County Benndale Personal Care Home George County Retirement Center Ramsey Springs Village Silvercrest Smith Manor	64 11 10 20 9 14	50. 81 N/A N/A 50. 81 N/A N/A	11. 54 N/A N/A 11. 54 N/A
Grenada County	75	69. 63	62. 28
Gracel and of Grenada	36	91. 72	33. 02
Gracel and of Grenada North	32	84. 89	27. 16
Stanford House Personal Care	7	30. 02	2. 10
Hancock County	26	63. 37	21. 01
Dunbar Village Courtyard	24	63. 37	21. 01
Woodland Village Nursing Center	2	N/A	N/A
Harrison County Alpha Personal Care Home Chapman Oaks Inc Connecting Hearts Lakeview Nursing Center Loyalton of Biloxi Seashore Personal Care Southern Heritage Personal Care Home Westchester Personal Care Home	216	78. 78	135. 21
	14	76. 01	10. 64
	15	68. 91	10. 34
	10	N/A	N/A
	10	N/A	N/A
	83	88. 24	73. 24
	50	81. 97	40. 99
	11	N/A	N/A
	23	N/A	N/A

Table LI Continued

2002 Personal Care Home Licensed Beds, Occupancy Rates and Average Length of Stay

Personal Care Home	Li censed Beds	Occupancy Rate	Average Daily Census
Hinds County Al pha/Omega Personal Care Home Ammons Personal Care Home Autumn Light Burns Assisted Living Catherine's Personal Care Home Central Mississippi Personal Care Home Community Welfare & Health Center Eldercare Personal Care Home Erie Personal Care Home Gena's Four Seasons Personal Care Home Hope Personal Care Home Izora's Personal Care Home Lou's Personal Care Home McAllister's Personal Care Myles Retreat Home for the Golden Age North Grove Personal Care Home Parker's Personal Care Home Pach Orchard Assisting Living Pope Personal Care Home Riggs Manor Retirement Community St David's Personal Care Home Strickland's Personal Care Home T's Personal Care Home Trace Pointe Wells Personal Care Home	459 13 8 23 22 6 13 14 11 5 8 18 12 6 11 43 34 16 29 6 12 32 8 6 10 88 5	71. 44 100. 00	168. 71 13. 00 N/A N/A N/A N/A N/A N/A N/A 7. 98 N/A 5. 90 N/A N/A 11. 00 N/A N/A 15. 79 8. 51 N/A 10. 32 25. 70 N/A 2. 46 6. 47 59. 40 2. 18
Itawamba County Countrywood Plantation Dogwood Plantation of Fulton Phillips Personal Care Home	54 16 24 14	66. 70 75. 63 85. 05 39. 41	37. 55 12. 10 19. 93 5. 52
Jackson County Alternative Personal Care Home Dorcester Arms The Gardens The Gardens at Bay Towers Gautier Personal Care Home Majestic Personal Care Home Restoration Adult Extended Care Settler's Point	180 12 34 25 48 20 20 11	76. 08 94. 50 87. 90 79. 60 78. 65 52. 48 63. 34 N/A	126. 50 11. 34 29. 88 18. 08 37. 75 16. 78 12. 67 N/A N/A

Table LI Continued

2002 Personal Care Home Licensed Beds, Occupancy Rates and Average Length of Stay

Personal Care Home	Li censed Beds	Occupancy Rate	Average Daily Census
Jones County Cottonwood Manor Extra Care Magnolia Gardens Assisted Living Northview Care Center Pillars of Laurel	155	62. 19	72. 27
	24	91. 93	22. 06
	12	N/A	N/A
	13	N/A	N/A
	54	50. 51	27. 27
	52	44. 12	22. 94
Lafayette County	84	59. 19	35. 52
Azalea Villas	24	N/A	N/A
Hermitage Garden of Oxford	60	59. 19	35. 52
Lamar County	52	73. 28	27. 11
Magnolia Place	15	N/A	N/A
Windham House of Hattiesburg	37	73. 28	27. 11
Lauderdale County	155	70. 44	97. 02
Aldersgate Personal Care Home	60	88. 33	53. 00
McCoy Personal Care Home	15	83. 65	12. 55
Silverleaf Manor	80	39. 34	31. 47
Lawrence County Heritage Manor Personal Care Home	12	N/A	N/A
Lee County Avonlea Assisted Living & Retirement Cen Dogwood Plantation Dogwood Plantation #2 Dogwood Plantation #3 Family Estate Personal Care Mitchell Center Personal Care Riverbirch Residence Rosewood Residence Personal Care Home Samaritan Garden Personal Care Home	330	87. 60	200. 27
	ter 56	69. 35	38. 84
	24	82. 42	19. 78
	24	98. 46	23. 63
	24	77. 11	18. 51
	10	N/A	N/A
	60	95. 67	57. 40
	25	105. 00	16. 24
	75	N/A	N/A
	32	85. 16	25. 87
Leflore County Indywood Glen	40	83. 98	25. 72
Lincoln County Haven Hall Personal Care Center New Dawn Retirement Center Serenity Personal Care Home Shady Oaks Personal Care Home	42	73. 42	24. 55
	15	65. 44	9. 82
	8	N/A	N/A
	9	75. 19	6. 77
	10	79. 64	7. 96

Table LI Continued

2002 Personal Care Home Licensed Beds, Occupancy Rates and Average Length of Stay

Personal Care Home	Li censed Beds	Occupancy Rate	Average Daily Census
Lowndes County The Arrington Cherub's Personal Care Home Collegeview Personal Care Home Golden Age Care Home Home Place of Columbus Lakewood Personal Care Newell Personal Care Home Trinity Personal Care Center	228	86. 46	150. 83
	55	70. 28	36. 40
	13	N/A	N/A
	6	95. 20	5. 59
	9	N/A	N/A
	60	81. 42	48. 85
	7	99. 92	6. 99
	16	N/A	N/A
	62	85. 48	53. 00
Madison County Christian Care Assisted Living Old Ladies Home The Orchard Personal Care Home Ridgeland Pointe Assisted Living St. Catherine's Village Campbell Cove St. Catherine's Village Marian Hall Seasons	318	353. 45	70. 69
	31	N/A	N/A
	20	97. 04	19. 41
	61	67. 01	40. 88
	100	N/A	N/A
	36	83. 92	30. 21
	60	88. 98	53. 39
	10	16. 50	4. 12
Marion County	48	88. 92	43. 27
Bar-Sel Personal Care Home	11	90. 91	10. 00
Sandy Hook Estate	14	79. 77	11. 17
Star B Rest Personal Care Home	23	96. 09	22. 10
Marshall County Christopher's Personal Care	46	N/A	N/A
Monroe County Garden Suites Assisted Living Monroe County Rest Home Oak Tree Plantation Pillars of Aberdeen	141	88. 80	29. 07
	22	77. 60	17. 07
	12	100. 00	12. 00
	34	N/A	N/A
	73	N/A	N/A
Neshoba County	14	66. 14	5. 88
Beehive Home of Philadelphia	12	32. 29	3. 88
Neshoba County Nursing Home	2	100. 00	2. 00
Newton County Magnolia Regional Personal Care Home Magnolia South Personal Care Home Okahatta Care Center Woodland Court Personal Care	68	65. 71	34. 77
	14	87. 16	12. 20
	18	63. 77	11. 48
	12	0. 00	N/A
	24	46. 20	11. 09

Table LI Continued

2002 Personal Care Home Licensed Beds, Occupancy Rates and Average Length of Stay

Personal Care Home	Li censed Beds	Occupancy Rate	Average Daily Census
Noxubee County	25	40. 39	9. 90
Brooksville Assisted Living Home	10	44. 47	4. 45
Elderly Care Center	15	36. 31	5. 45
Oktibbeha County Cantrell's Personal Care Home O'Brians Personal Care Home O'Brian East Personal Care Home Scribner's Personal Care Home	67	82. 36	55. 73
	15	89. 57	13. 44
	12	66. 99	8. 04
	22	78. 43	17. 25
	18	94. 43	17. 00
Panola County Fairfield Assisted Living	46	95. 12	32. 19
Pearl River County Magnolia Personal Care New Country Living Personal Care Home Our Place Personal Care Home Our Place II Shady Oaks of Carriere Southern Pines Assisted Care	144	65. 28	79. 33
	78	53. 19	41. 48
	14	63. 82	8. 93
	12	52. 05	6. 25
	9	79. 94	7. 19
	11	N/A	N/A
	20	77. 41	15. 48
Perry County Friend's Personal Care Home	10	N/A	N/A
Pike County	108	52. 95	69. 50
Aston Court Retirement Community	50	42. 82	21. 41
Beverly Healthcare Southwest	10	20. 00	2. 00
Camellia Estates	48	96. 02	46. 09
Pontotoc County	64	57. 26	22. 90
Church Street Personal Care	14	N/A	N/A
Heri tage House Wing Care	10	N/A	N/A
Windham House	40	57. 26	22. 90
Prentiss County	58	58. 12	23. 25
The Landmark Community	40	58. 12	23. 25
Magnolia Bend Personal Care Home	18	0. 00	N/A

Table LI Continued

2002 Personal Care Home Licensed Beds, Occupancy Rates and Average Length of Stay

Personal Care Home	Li censed Beds	Occupancy Rate	Average Daily Census
Rankin County Brandon Court Nursing Home Briar Hill Rest Home Heritage House of Castlewood O'McDougle's Love & Care Home Peach Tree Village	192	68. 60	133. 80
	6	86. 99	5. 22
	4	40. 00	1. 60
	100	76. 93	76. 93
	11	N/A	N/A
	71	70. 49	50. 05
Scott County Magnolia Manor	13	N/A	N/A
Simpson County	50	89. 68	44. 80
Bryant's Residential Care Facility	21	89. 52	18. 80
The Castin House	15	86. 67	13. 00
Chateau Ray	14	92. 86	13. 00
Sunflower County	38	77. 38	20. 89
Indywood	27	77. 38	20. 89
Beverly Healthcare Ruleville	11	N/A	N/A
Tippah County Beverly Healthcare Ripley Personal (	Care Home 10	76. 69	10. 36
Tishomingo County Carrington House Southern Magnolia Estates Southern Magnolia Estates II Tishomingo Community Living Center	105	30. 14	12. 46
	18	50. 75	9. 13
	34	N/A	N/A
	18	N/A	N/A
	35	9. 52	3. 33
Union County	71	77. 96	23. 72
Green Oak Manor	12	89. 29	10. 72
Magnolia Place of New Albany	39	N/A	N/A
Sunshine Inn	20	66. 64	13. 00
Warren County	77	88. 76	67. 99
Belmont Gardens Personal Care	25	84. 00	21. 00
Belmont Place Personal Care	11	91. 72	9. 86
Heritage House Assisted Living	41	90. 56	37. 13
Washington County	100	80. 42	80. 96
Magnolia Gardens of Greenville	48	81. 36	39. 05
Wellington Place of Greenville	52	79. 47	41. 91

Table LI Continued

2002 Personal Care Home Licensed Beds, Occupancy Rates and Average Length of Stay

Personal Care Home	Li censed Beds	Occupancy Rate	Average Daily Census
Wayne County Azalea Place Brookwood Villa Personal Care Retirement Home Pine View Health Care Center Personal Car Souglangiana Place Southern Living Southern Plantation Personal Care Home Total Care	78 6 24 11 ce 3 10 6 8 10	71. 54 N/A 71. 54 N/A N/A N/A N/A N/A	17. 17 N/A 17. 17 N/A N/A N/A N/A N/A
Webster County Beverly Healthcare Eupora Vickers Personal Care Home	14 1 13	100. 00 100. 00 N/A	1.00 1.00 N/A
Winston County JRs & J Adult Care Center	9	51. 17	4. 61
Yalobusha County Yalobusha County Assisted Living Center	2	100. 00	2. 00

Table LII

Personal Care Home Bed Count by County and Type of Accommodation as of December 31, 2002

	Li censed Bed			Semi -	
County	Total	Total	Pri vate	Pri vate	Ward
Total	4, 783	4, 241	2, 716	1, 072	453
Adams	55	50	38	12	0
Alcorn	69	50	44	6	0
Amite	0	0	0	0	0
Attala	31	31	25	6	0
Benton	46	46	5	6	35
Bolivar	67	41	16	2	23
Carroll	20	20	14 0	6	0
Carrol I Chi ckasaw	0 20	0 20	12	O 4	O 4
Choctaw	0	0	0	0	0
Clai borne	0	0	0	0	0
Clarke	23	23	9	14	0
Clay	28	28	20	8	0
Coahoma	24	24	24	0	0
Copi ah	0	0	0	Ö	Ö
Covi ngton	29	24	24	Ö	Ö
DeSoto	90	84	70	14	Ō
Forrest	193	170	92	72	6
Franklin	0	0	0	0	0
George	64	63	34	26	3
Greene	0	0	0	0	0
Grenada	75	75	67	8	0
Hancock	26	26	24	2	0
Harri son	216	218	153	52	13
Hi nds	459	440	118	176	146
Hol mes	0	0	0	0	0
Humphreys	0	0	0	0	0
Issaquena	0	0	0	0	0
Itawamba	54	52	36	10	6
Jackson	180	175	108	34	33
Jasper	0	0	0	0	0
Jefferson Jeff Davis	0	0	0	0 0	0
Jones	0 155	107	84	16	0 7
Kemper	0	0	0	0	0
Lafayette	84	78	68	10	0
Lamar	52	51	41	10	0
Lauderdal e	155	102	77	10	15
Lawrence	12	12	5	4	3
Leake	0	0	Ö	Ó	0

Table LII Continued

Personal Care Home Bed Count by County and Type of Accommodation as of December 31, 2002

	Li censed			Comi	
County	Bed Total	Total	Pri vate	Semi - Private	Ward
Lee	330	283	178	86	19
Lefl ore	40	40	40	0	Ó
Li ncol n	42	42	16	26	Ō
Lowndes	228	198	160	38	Ö
Madi son	318	288	217	40	31
Mari on	48	48	14	16	18
Marshall	46	38	32	6	0
Monroe	141	88	75	12	1
Montgomery	0	0	0	0	0
Neshoba	14	7	5	2	0
Newton	68	63	12	44	7
Noxubee	25	18	12	6	0
Okti bbeha	67	59	59	0	0
Panol a	46	43	41	2	0
Pearl River	144	109	42	64	3
Perry	10	10	0	2	8
Pi ke	108	80	72	8	0
Pontotoc	64	61	32	18	11
Prenti ss	58	57	57	0	0
Qui tman	0	0	0	0	0
Ranki n	192	175	125	50	0
Scott	13	13	1	4	8
Sharkey	0 50	0 50	0	0	0
Simpson Smith	0	0	4 0	6 0	40 0
Stone	0	0	0	0	0
Sunflower	38	31	21	10	0
Tal I ahatchi e	0	0	0	0	0
Tate	Ö	0	Ö	Ö	0
Ti ppah	10	10	10	Ö	0
Ti shomi ngo	105	95	87	8	Ö
Tuni ca	0	Ō	0	0	Ö
Uni on	71	58	27	24	7
Walthall	0	0	0	0	0
Warren	77	73	65	2	6
Washi ngton	100	100	70	30	0
Wayne	78	69	25	44	0
Webster	14	14	6	8	0
Wilkinson	0	Ο	0	0	Ο
Wi nston	9	9	1	8	0
Yal obusha	2	2	2	0	0
Yazoo	0	0	0	0	0

Table LIII

Personal Care Home Bed Count and Percentage Distribution by Type of Accommodation as of December 31, 2002

	Total	Percent
Licensed Bed Capacity	4, 783	100.0
Total Beds Set Up Private Semi-Private Ward	4, 241 2, 716 1, 072 453	88. 7 64. 0 25. 3 10. 7

 $\label{total conditions} \mbox{Table LIV}$  Personal Care Homes by Bed Size as of December 31, 2002

	Total	Percent
Total	194	100. 00
<15	85	43. 81
15 to 29	55	28. 35
30 to 44	22	11. 34
45 to 59	14	7. 22
>=60	18	9. 28

Map VII

Distribution of Personal Care Homes by Bed Size and County as of December 31, 2002

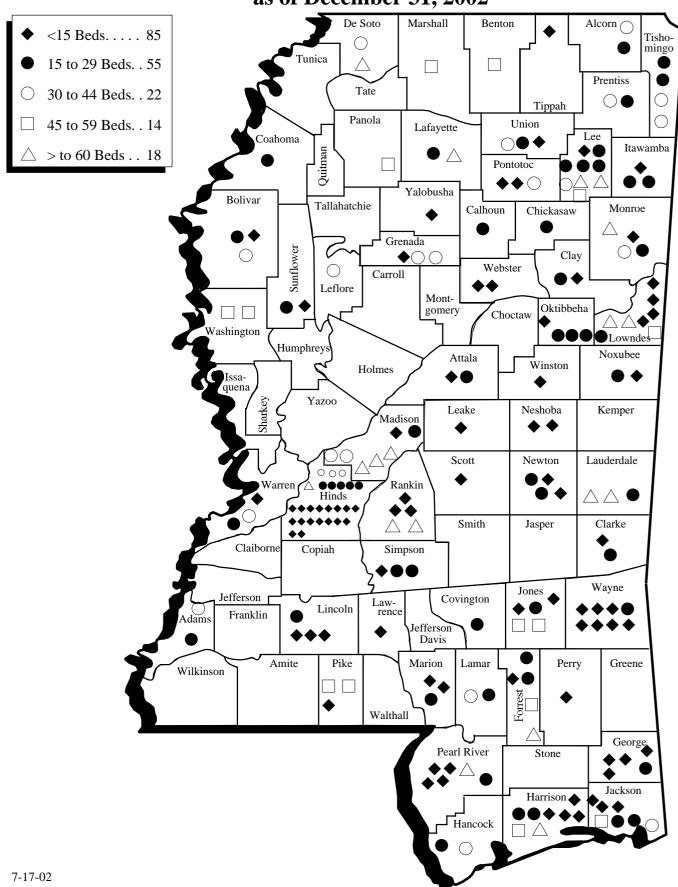


Table LV

Personal Care Homes by Bed Size and County as of December 31, 2002

	< 15	15 to 29	30 to 44	45 to 59	>=60	Total
Total	85	55	22	14	18	194
Adams	0	1	1	0	Ο	2
Alcorn	0	1	1	0	0	2
Attala	1	1	0	0	0	2
Benton	0	0	0	1	0	1
Bolivar Calhoun	1	1	1	0	0	3 1
Chi ckasaw	0	1	0	0 0	0 0	1
Clarke	1	1	0	0	0	2
Clay	1	1	0	0	0	2
Coahoma	Ó	1	0	0	0	1
Covi ngton	0	1	Ö	Ö	0	1
DeSoto	Ö	Ö	1	Ö	1	
Forrest	1	2	Ô	1	1	5
George	4	1	0	0	0	2 5 5 3
Grenada	1	0	2	0	0	3
Hancock	1	1	0	0	0	2 8
Harri son	4	2	0	1	1	
Hi nds	17	5	3	0	1	26
Itawamba	1	2	0	0	0	3
Jackson	3	3	1	1	0	8
Jones	2	1	0	2	0	5 2 2 3
Lafayette	0	1	0	0	1	2
Lamar	0	1	1	0	0	2
Lauderdal e	0	1	0	0	2	
Lawrence	1	0	0	0	0	1
Lee Lefl ore	0	4	1 1	1 0	2	9 1
Li ncol n	3	0	0	0	0	4
Lowndes	4	1	0	1	2	8
Madi son	1	1	2	Ö	3	7
Mari on	2	1	0	0	0	3
Marshall	0	Ö	Ö	1	0	1
Monroe	1	1	1	Ö	1	4
Neshoba		Ō	Ö	Ö	Ó	2
Newton	2 2	2	0	0	0	4
Noxubee	1	1	0	0	0	2
Okti bbeha	1	3	Ο	Ο	0	4
Panol a	0	0	0	1	0	1
Pearl River	4	1	0	0	1	6
Perry	1	Ο	Ο	0	0	1
Pi ke	1	Ο	Ο	2	0	1 3 3
Pontotoc	2	0	1	Ο	0	3

Table LV Continued

Personal Care Homes by Bed Size and County as of December 31, 2002

		40 01 <b>D</b> 00		2002		
	< 15	15 to 29	30 to 44	45 to 59	>=60	<u>Total</u>
Prentiss	0	1	1	0	O	2
Ranki n	3	0	Ο	0	2	5
Scott	1	0	0	0	0	1
Si mpson	1	2	0	0	0	3
Sunflower	1	1	Ο	0	Ο	2
Ti ppah	1	0	0	0	0	1
Ti shomi ngo	0	2	2	0	Ο	4
Uni on	1	1	1	0	Ο	3
Warren	1	1	1	0	Ο	3
Washi ngton	0	0	0	2	0	2
Wayne	7	1	0	0	Ο	8
Webster	2	0	0	0	Ο	2
Wi nston	1	0	0	0	Ο	1
Yal obusha	1	Ο	0	0	0	1

Table LVI
Patients Served during 2002 in Personal Care Homes by Age Group and Sex

<u>Age</u>	Total	Percent
Total	5, 349	100. 0
<18	0	0. 0
18 to 44	194	3. 6
45 to 64	419	7.8
65 to 74	433	8. 1
75 to 84	1, 878	35. 1
>=85	2, 425	45. 3
Sex	Total	Percent
Total	5, 349	100.0
Male	1, 481	27. 7
Femal e	3, 868	72. 3

Table LVII

Number of Personal Care Home Patients by Sex in 2002

	Total	Mal e	Female
Total Patients December 31, 2001	3, 373	877	2, 496
New Admissions 2002	1, 976	604	1, 372
Live Discharges 2002	1, 423	418	1, 005
Deaths	374	110	264
Total Patients December 31, 2002	3, 552	953	2, 599

Table XVIII

Ambulation Status of Patients in Personal Care Homes as of December 31, 2002 and Total Days of Patient Care During 2002

	Total	Percent
Total Patients	3, 548	100.0
Ambulant Patients	3, 412	96. 2
Non-ambulant Patients	136	3.8
Total Patient Days	956, 586	

Table LIX
2002 Personal Care Home Admissions

	Total	Percent
Total	1, 976	100. 0
Hospi tal	461	23. 3
Another Nursing Home	266	13. 5
Own or Relative's Home	1, 031	52. 2
Other	218	11. 0

Table LX
2002 Personal Care Home Admissions by Fee Source

	Total	Percent
Total	1, 976	100.0
Medi care	0	0.0
Medi cai d	0	0. 0
Patients and/or Relatives	1, 886	95. 5
VA Sponsored	5	0. 2
Wel fare only	4	0. 2
Welfare and Other Sources	11	0. 6
All Other Sources	70	3. 5

Table LXI

Destination of Patients Discharged from Personal Care Homes
During 2002

-	Total	Percent
Total	1, 797	100. 0
Deaths	374	20. 8
Li ve Di scharges	1, 423	79. 2
Returned to Own or Relatives Home	385	27. 1
Transferred to Hospi tal	364	25. 6
Transferred to Another Nursing Home	514	36. 1
All Others	160	11. 2

Table LXII
Selected Personal Care Home Facility Data

Table LXII Continued

Selected Personal Care Home Facility Data

			Total
	Pati ent	Total	Pati ents
	Days	Admi ssi ons	Served
	· ·		
Pontotoc	8, 360	27	61
Prentiss	8, 486	14	54
Ranki n	48, 836	90	233
Scott	0	8	8
Si mpson	16, 352	6	55
Sunflower	7, 626	7	32
Ti ppah	3, 781	12	18
Ti shomi ngo	4, 550	30	83
Uni on	8, 656	28	72
Warren	24, 818	33	79
Washi ngton	29, 553	29	110
Wayne	6, 267	25	83
Webster	365	4	13
Wi nston	1, 681	7	7
Yal obusha	730	0	2

Table LXIII
Assisted Living Homes

		County	Li censed Beds
1 2	Avonlea of Tupelo Beverly Healthcare - Ripley	Lee Ti ppah	56 10
3	Beverly Healthcare - Southwest Personal Care	Pi ke	10
4	Brandon Court	Ranki n	6
5	Briar Hill Personal Care	Ranki n	4
6	Bruce Personal Care Home	Cal houn	20
7	Camellia Estates	Pi ke	48
8 9	Eupora Personal Care Gena's Four Seasons	Webster Hinds	1 8
10	H.C. Watkins Personal Care Home	Clarke	3
11	Heri tage House Assisted Living Center	Warren	41
12	Hope Personal Care Home	Hi nds	18
13	Loyal ton of Hattiesburg	Forrest	83
14	Loyal ton of Biloxi	Harri son	83
15	Oak Tree Plantation	Monroe	34
16 17	Peachtree Village Phillips Personal Care Home	Rankin Itawamba	71 14
18	Pillars of Laurel	Jones	52
19	Ridgeland Point Assisted Living	Madi son	100
20	Ri verbi rch Resi dence	Lee	25
21	Rosewood Residence Personal Care Home	Lee	75
22	St. Catherine's Village Marian Hall	Madi son	60
23	Samaritan Garden	Lee	32
24	Seasons Silveries Manage	Madi son	10
25 26	Silverleaf Manor Trace Point Assisted Living	George Hi nds	9 88
27	The Windham House of Hattiesburg	Lamar	37
28	Windham House Main Unit	Pontotoc	40
29	Yalobusha County Assisted Living	Yal obusha	2
	Total		1, 040

 $\label{thm:conditional} \mbox{Table LXIX}$  Personal Care Homes with Alzheimers Units

			Li censed
		County	Beds
1	Christopher's Personal Care Home	Marshall	46
2	Hermi tage Gardens of Oxford	Lafayette	60
3	Hermi tage Gardens of Southaven	DeSoto	60
4	Heritage House of Castlewoods	Ranki n	100
5	Pine Meadow Personal Care Home	Forrest	56
6	St. Catherine's Village Campbell Cove	Madi son	36
7	Wellington Place of Greenville	Washi ngton	52
	<u> </u>	G	
	Total		410

## INSTRUCTIONS FOR PREPARATION

OF

## ANNUAL REPORT FOR INSTITUTION FOR THE AGED OR INFIRM PAGE 1

The information to be entered on Page 1 is mostly self-explanatory with the possible exception of the section regarding "Number of employees as of December 31, 2002." Only those workers who are employees of the institution and are paid by the institution should be shown. A full-time employee is one who works approximately forty (40) hours per week in the institution. A consultant should be counted as part-time.

In reporting the number of employees for the distinct parts - report only those employees that staff the distinct part.

## PAGE 2

SECTION A. Number of patients by race and sex.

- Line 1. Enter number of patients in the facility at midnight on date shown. Enter race and sex in appropriate column. The entries on Line 1 must correspond with Line 5 of the 2000 report.
- Line 2. Enter number of patients admitted during the year by race and sex. It is possible that a person might have been admitted more than one time during the year.
- Line 3. Enter live discharges by race and sex.
- Line 4. Enter number of patients by race and sex who died in the facility.
- Line 5. Enter the number of patients by race and sex who were in the facility at midnight on date shown. The figures shown on Line 5 must equal the total of Lines 3 and 4 subtracted from the total of Lines 1 and 2. These figures must check both horizontally and vertically.
- SECTION B. Source of fees at the time of admission for all patients admitted in 2002.

The source of fees for patients in 2002 will be the admissions in Section A, Line 2. Enter source of fees for payment at the time of admission. The total shown in Section B, Line 8, must be identical to the total shown in Section A, Line 2. Do not make any entry on Line 7 that will apply in Lines 1 through 6. Explain any entry on line 7 in "Remarks/Comments" section below.

- SECTION C. Place from which patients were admitted in 2002. Enter number of patients admitted from each of the places shown. Do not make any entry on Line 4 that will apply in Lines 1 through 3. Explain any entry on Line 4 in "Remarks/Comments" section below.
- SECTION D. Number of patients served by age group during 2002 Show all patients served during the calendar year of 2002 in the appropriate age and sex group. This will be the same number of patients shown in Section A, Lines 1 and 2. Line 7 must equal the total of Lines 1 and 2 in Section A.
- SECTION E. Total days of patient care rendered by facility during 2002.

Each day that a patient is in the facility is considered a patient day. Section E is the total of days for all patients served during the day.

- SECTION F. Ambulation status of patients in the facility on December 31, 2002.

  Note that Section F asks for ambulation status on one particular day, December 31, 2002. The total on Line 3 must be the same as the total on Line 5, Section A.
- SECTION G. Disposition of live discharges in 2002. Enter number of patients who were discharged from the facility to each of the places shown. Explain any entry on Line 4 in "Remarks/Comments" section below. The total shown on Line 5 must be the same as shown on Line 3 in Section A.

Please keep a copy of the completed annual report for reference in completing next year's report.

## 2002 ANNUAL REPORT

NAME OF INSTITUTION	ON:				_
STREET ADDRESS: _					<u> </u>
CI TY:		ZI P	COUNTY	TELEPHONE NO.	
NAME OF LICENSEE:					
NAME OF ADMINISTRA	ATOR:				
Ownership of Fac. Medicare Cert Beds Bed count-number of 12-31-01(total num Number of rooms win Other accommodation TOTAL NUMBER of both Number of employed category in which Licensed practical	12/31/02Medical section of beds instance of beds instance of the section of	Public	Public Leased edsTota et up for pat t exceed bed 2	PSY/RESPersona Non-profitPro I Licensed Beds ients or residents or capacity shown on lice; Number of beds; Number of beds; Number of beds; Number of beds; Number of beds; s on 12/31/02 oyee only in the major red professional nursion, enter on administ Itant should be count	oprietary  cense).  or  se or a
CATEGORY	FULL-TIME	PART-TIME		FULL-TIME P	'ART-TI ME
R N 'S	I DS		PHYSICAL THE PHARMACISTOTHER WORKER	DA) SUPERVI SOR WORKERS RAPI ST  EES	
	ame, license			number and shift wor d. List only those w	
NAME	REC	S. NO. FOR	R. N. LIC. N	O. FOR L. P. N. SHIFT	WORKED

SEC	ΓΙΟΝ Α. NUMBER OF PATIEN <sup>7</sup>				ER	BLACK	WHITE FEMALES	OTHER
1. 2. 3. 4. 5.	Total Patients 12/31/01 New admissions 2002 Live discharges 2002 Died TOTAL patients 12/31/02			MALE		FEMALES	FEMALES	
	TION B. SOURCE OF FEES A'SSION FOR PATIENTS ADMIT				TOTA	ΓΙΟΝ Ε. AL days ο	f patient	care
1. 2. 3. 4.	Medicare Medicaid Patients and/or relatives VA sponsored	S	<u> </u>		duri CTION F	ng 2002_ 	facility  ATION STA	TUS OF
5. 6. 7. 8.	Welfare only Welfare and other sources Other (specify) TOTAL admissions in 2002	S		1. 2.	Ambul Non-a	ant <u> </u>	AS OF 12/ s 12/31/0	
WERE 1. 2. 3.	FION C. PLACE FROM WHICH  E ADMITTED IN 2002.  Hospital  Another nursing home  Own or relative's home  Other (specify)  TOTAL admissions in 2002		1. 2. 3.	DIS Ret Tra Tra	SCHARGE curned ansfermansferm	ES IN 200 to own o red to a red to an	r relativ	re's home
DURI 1. 2. 3.	FION D. NUMBER OF PATIENT NG 2002 BY AGE GROUP: Under 18 years 18 - 44 years 45 - 64 years 65 - 74 years		5 6 7	. 75 . 85 . TO	5 - 84 5 years DTAL pa uring 2	years s and old atients s 2000_	er erved	
Mi ni	mum Rate \$	per mor	nth: max					
	ase attach current rate so arks:							
l ce Date	ertify that the above info							

Table I Nursing Homes, Bed Count, Patient Census, Patients Served, And New Admissions by Type of Nursing Home and Year All as of December 31, 1961-1999

Item and Type of Institution	1961	1962	1963	1964	1965
Counties with Institutions					
on December 31	36	36	39	39	39
Institutions on December 31:	96	97	102	99	93
Intensive Nursing Care	*	*	*	*	*
Skilled Nursing Care	*	*	*	*	*
Intermediate Nürsing Care	*	*	*	*	*
Bed Count on December 31:	2, 626	2, 699	2, 797#	2, 811#	2, 853
Intensive Nursing Care	*	*	*	*	*
Skilled Nursing Care	*	*	*	*	*
Intermediate Nursing Care	*	*	*	*	*
Patients on December 31:	1, 958	2, 107	2, 221#	2, 349	2, 382
Intensive Nursing Care	*	*	*	*	*
Skilled Nursing Care	*	*	*	*	*
Intermediate Nürsing Care	*	*	*	*	*
Patients Served during Year:	3, 702	4, 025	4, 063#	4, 259#	4, 234
Intensive Nursing Care	*	*	*	*	*
Skilled Nursing Care	*	*	*	*	*
Intermediate Nürsing Care	*	*	*	*	*
New Admissions During Year:	2, 002	2, 081	1, 977#	2, 084#	1, 981
Intensive Nursing Čare	*	*	*	*	*
Skilled Nursing Čare	*	*	*	*	*
Intermediate Nürsing Care	*	*	*	*	*

Institutions were not classified by type until 1966. Excludes beds or patients in one home for which no information was available.

Table I 1961-1999 Continued

Item and Type of Institution	1966	1967	1968	1969	1970
Counties with Institutions					
on December 31:	37	40	42	47	51
Institutions on December 31:	64	69	83	94	104
Intensive Nursing Care	2	2	2	3	2
Skilled Nursing Care	19	33	51	63	72
Intermediate Nursing Care	43	34	30	28	30
Bed Count on December 31:	2, 838	3, 230	4, 314	5, 334	6, 126
Intensive Nursing Care	140	141	171	275	167
Skilled Nursing Care	957	1, 848	3, 008	3, 954	4, 736
Intermediate Nursing Care	1, 741	1, 241	1, 135	1, 105	1, 223
Patients on December 31:	2, 202	2, 809	3, 642	4, 064	4, 995
Intensive Nursing Care	47	98	115	160	91
Skilled Nursing Care	648	1, 631	2, 592	2, 971	3, 861
Intermediate Nursing Care	1, 507	1, 080	935	933	1, 043
Patients Served during Year:	3, 846	5, 610	7, 759	9, 806	11, 059
Intensive Nursing Care	90	302	527	590	450
Skilled Nursing Care	1, 138	3, 502	5, 756	7, 791	9, 012
Intermediate Nursing Care	2, 618	1, 806	1, 476	1, 425	1, 597
New Admissions During Year:	1, 894	3, 455	4, 956	6, 194	7, 016
Intensive Nursing Care	67	249	429	475	379
Skilled Nursing Care	620	2, 497	4, 029	5, 198	6, 089
Intermediate Nursing Care	1, 207	709	498	521	548

Table I 1961-1999 Continued

Item and Type of Institution	1971	1972	1973	1974	1975
Counties with Institutions					
on December 31:	52	53	54	60	61
Institutions on December 31:	109	112	114	126	130
Intensive Nursing Care	1	1	1	1	1
Skilled Nursing Care	73	79	84	99	102
Intermediate Nursing Care	35	32	29	26	27
Bed Count on December 31:	6, 710	7, 072	7, 346	8, 159	8, 821
Intensive Nursing Care	63	64	64	64	41
Skilled Nursing Care	4, 925	5, 426	5, 901	6, 792	7, 308
Intermediate Nursing Care	1, 722	1, 582	1, 381	1, 303	1, 472
Patients on December 31:	5, 859	5, 866	6, 980	7, 737	8, 384
Intensive Nursing Care	37	31	32	30	36
Skilled Nursing Care	4, 263	4, 953	5, 667	6, 502	6, 968
Intermediate Nursing Care	1, 559	1, 444	1, 281	1, 205	1, 380
Patients Served during Year:	11, 775	11, 460	12, 382	13, 572	14, 130
Intensive Nursing Care	82	55	64	65	64
Skilled Nursing Care	9, 348	9, 222	10, 441	11, 728	12, 032
Intermediate Nursing Care	2, 345	2, 183	1, 877	1, 779	2, 034
New Admissions During Year:	6, 898	5, 667	5, 923	6, 345	6, 559
Intensive Nursing Care	43	18	33		34
Skilled Nursing Care	6, 020				
Intermediate Nursing Care	835	781	630	561	925

Table I 1961-1999 Continued

Item and Type of Institution	1976	1977	1978	1979	1980
Counties with Institutions					
on December 31:	63	66	67	67	68
Institutions on December 31:	146	151	158	163&	165
Intensive Nursing Care	1	0	0	Ο	0
Skilled Nursing Care	110	116	126	130	128
Intermediate Nursing Care	35	35	32	32	37
Bed Count on December 31:	10, 393	11, 220	12, 399	13, 417	14, 038
Intensive Nursing Care	41	0	0	0	0
Skilled Nursing Care	8, 046	8, 763		10, 920	11, 032
Intermediate Nursing Care	2, 306	2, 457		2, 497	3, 006
Patients on December 31:	9, 740	10, 600	11, 760+	12, 812	13, 093*
Intensive Nursing Care	35	0	0	0	0
Skilled Nursing Care	7, 665	8, 357		10, 474	10, 631
Intermediate Nursing Care	2, 040	2, 243		2, 338	2, 462
Patients Served during Year:	15, 941	17, 161	18, 881+	19, 925	19, 721*#
Intensive Nursing Care	51	0	0	0	0
Skilled Nursing Care	12, 790	13, 936	15, 728	16, 724	16, 319
Intermediate Nursing Care	3, 100	3, 225	3, 153	3, 201	3, 402
New Admissions During Year:	7, 649	7, 478	8, 432+	8, 148	7, 185*#
Intensive Nursing Care	15	0	0	0	0
Skilled Nursing Care	5, 916	· · · · · · · · · · · · · · · · · · ·			
Intermediate Nursing Care	1, 718	1, 322	1, 252	1, 178	1, 318

& - Excludes patients in three facilities for which no information was available.

<sup>+ -</sup> In the original 1979 report four facilities which closed during the year were inadvertently included.
\* - Excludes patients in two facilities for which no information

was available.

<sup># -</sup> Includes patients from one facility which closed during the year.

Table I 1961-1999 Continued

Item and Type of Nursing Home	1981	1982	1983	1984
Counties with Nursing Homes				
on December 31:	72	72	72	72
Nursing Homes on December 31:	163	165	167	170
Skilled Nursing Care	32	32	32	35
Intermediate Nursing Care	29	27	28	31
Skilled/Intermediate	102	106	107	104
Bed Count on December 31:	13, 455	13, 793	14, 091	14, 171
Skilled Nursing Care	2, 122	2, 285	2, 290	2, 435
Intermediate Nursing Care	1, 730	1, 659	1, 778	2, 021
Skilled/Intermediate	9, 603	9, 849	10, 023	9, 715
Patients on December 31:	12, 961	13, 456	13, 807	13, 796
Skilled Nursing Care	1, 998	2, 236	2, 227	2, 356
Intermediate Nursing Care	1, 636	1, 586	1, 640	1, 906
Skilled/Intermediate	9, 327	9, 634	9, 940	9, 534
Patients Served During the Year:	19, 753	19, 866	19, 813	20, 904
Skilled Nursing Care	3, 401	3, 524	3, 348	3, 927
Intermediate Nursing Care	2, 453	2, 387	2, 361	2, 945
Skilled/Intermediate	13, 899	13, 955	14, 104	14, 032
New Admissions During the Year:	7, 573	6, 831	6, 351	7, 214
Skilled Nursing Care	1, 408	1, 315	1, 111	1, 700
Intermediate Nursing Care	904	853	857	1, 099
Skilled/Intermediate	5, 261	4, 663	4, 383	4, 415

Table I 1961-1999 Continued

Item and Type of Nursing Home	1985	1986	1987	1988	1989
Counties with Nursing Homes on December 31:	71	72	72	73	74
Nursing Homes on December 31:	174	182	189	163	172
Skilled Nursing Care Intermediate Nursing Care Skilled/Intermediate Bed Count on December 31:	37 36 101 14, 472	47 44 91 14, 613	65 47 77 14, 763	35 21 107 14, 949	38 21 113 15, 450
Skilled Nursing Care Intermediate Nursing Care Skilled/Intermediate Patients on December 31: Skilled Nursing Care Intermediate Nursing Care Skilled/Intermediate	2, 637 2, 216 9, 619 14, 047 2, 522 2, 063 9, 462	3, 281 2, 990 8, 342 14, 128 3, 122 2, 831 8, 175	4, 813 2, 736 7, 214 14, 303 4, 668 2, 586 7, 049	4, 451 2, 816 7, 682 14, 524 4, 310 2, 740 7, 474	4, 012 2, 408 9, 030 14, 867 3, 779 2, 319 8, 769
Patients Served During the Year:	21, 142	21, 680	21, 695	21, 684	22, 220
Skilled Nursing Care Intermediate Nursing Care Skilled/Intermediate	4, 423 3, 089 13, 630	5, 649 4, 295 11, 736	8, 120 3, 638 9, 937	7, 327 3, 842 10, 515	6, 518 3, 162 12, 540
New Admissions During the Year:	7, 324	7, 683	7, 614	7, 475	7, 696
Skilled Nursing Care Intermediate Nursing Care Skilled/Intermediate	1, 949 1, 126 4, 249	2, 487 1, 526 3, 670	3, 173 1, 419 3, 022		2, 806 871 4, 019

Table I 1961-1999 Continued

Item and Type of Nursing Home	1990	1991	1992	1993
Counties with Nursing Homes				
on December 31:	74	77	77	78
Nursing Homes on December 31:	166	170	173	173
Bed Count on December 31:	15, 322	15, 768	16, 051	16, 251
Patients on December 31:	15, 000	15, 374	15, 693	15, 781
Patients Served During the Year:	21, 923	22, 126	22, 084	23, 007
New Admissions During the Year:	7, 344	7, 121	6, 713	7, 361
Live Discharges During the Year:	3, 864	3, 842	3, 486	4, 140
Deaths During the Year:	3, 059	2, 910	2, 905	3, 086
Patient Days During the Year:	5, 397, 817	5, 512, 559	5, 682, 504	5, 703, 676

Table I

### 1961-1999 Continued

Item and Type of Nursing Home	1994	1995	1996	1997
Counties with Nursing Homes				
on December 31:	79	79	79	79
Nursing Homes on December 31:	174	175*	179	179
Bed Count on December 31:	16, 371	16, 531	17, 208	17, 335
Patients on December 31:	15, 942	15, 897	16, 326	16, 576
Patients Served During the Year:	23, 717	24, 402	25, 352	27, 211
New Admissions During the Year:	8, 008	8, 545	9, 423	10, 957
Live Discharges During the Year:	4, 568	5, 285	5, 677	7, 144
Deaths During the Year:	3, 207	3, 220	3, 349	3, 491
Patient Days During the Year:	5, 728, 105	5, 763, 387	5, 870, 540	5, 967, 856
*The Myrtles in Marion County did	not submit a	1995 annual	report.	

Table I 1961-1999 Continued

Item and Type of Nursing Home	1998	1999
Counties with Nursing Homes		
on December 31:	79	79
Nursing Homes on December 31:	179*	181
Bed Count on December 31:	17, 376	17, 631
Patients on December 31:	16, 508	16, 588
Patients Served During the Year:	27, 798	28, 003
New Admissions During the Year:	11, 280	11, 460
Live Discharges During the Year:	7, 670	7, 729
Deaths During the Year:	3, 620	3, 686
Patient Days During the Year:	5, 991, 645	6, 026, 899

<sup>\*</sup>Crawford Nursing Home in Hinds County is not included.

Table II

ICF/MR, Bed Count, Patient Census, Patients Served,
And New Admissions as of December 31, 1981-1999

And New Admi SSI ons	as or Dec	telliber 3 i	, 1981-1	999	
Item and Type of Institution	1981	1982	1983	1984	
Counties with ICF/MRs on December 31: ICF/MRs on December 31: Bed Count on December 31: Patients on December 31: Patients Served During the Year: New Admissions During the Year:	1, 294 1, 503	10 14 1, 577 1, 518 1, 791 497	10 14 1, 582 1, 553 1, 812 289	10 14 1, 582 1, 556 1, 771 218	
	Table II				
1981-	-1999 Cont	i nued			
Item and Type of Institution	1985	1986	1987	1988	1989
Counties with ICF/MRs on December 31: ICF/MRs on December 31: Bed Count on December 31:	9 13 1, 565	9 13 1, 572	9 12 1, 622	12	12
Patients on December 31: Patients Served During the Year: New Admissions During the Year:	1, 526 1, 759 225	1, 546 1, 824 297	1, 559 1, 832 286	1, 570 1, 820 260	1, 850
	Table II				
1981-	-1999 Cont	i nued			
Item and Type of Institution	1990	19	991	1992	1993
Counties with ICF/MRs on December 31: ICF/MR Facilities on December 31: Bed Count on December 31: Patients on December 31: Patients Served During the Year: New Admissions During the Year: Live Discharges During the Year: Deaths During the Year: Patient Days During the Year:	9 12 1, 876 1, 820 2, 110 292 281 9 655, 672	1, 8 1, 7 2, 0 2	798 )25 205 215 12	9 12 1, 856 1, 815 1, 977 179 143 19 56, 806	9 12 1, 970 1, 931 2, 124 309 176 19 690, 919

Table II

1981-1999 Continued

	1994	1995	1996	1997
Counties with ICF/MRs				
on December 31:	9	9	9	9
ICF/MR Facilities on December 31:	12	12	12	13
Bed Count on December 31:	2, 065	2, 131	2, 225	2, 409
Patients on December 31:	2, 020	2, 109	2, 190	2, 335
Patients Served During the Year:	2, 202	2, 321	2, 394	2, 775
New Admissions During the Year:	271	301	285	514
Live Discharges During the Year:	164	186	174	406
Deaths During the Year:	18	26	30	34
Patient Days During the Year:	717, 814	757, 021	772, 670	834, 604

### Table II

#### 1981-1999 Continued

	1998	1999
Counties with ICF/MRs on December 31: ICF/MR Facilities on December 31: Bed Count on December 31: Patients on December 31: Patients Served During the Year: New Admissions During the Year: Live Discharges During the Year: Deaths During the Year:	9 13 2, 480 2, 409 2, 665 329 218 39	9 13 2, 538 2, 484 2, 740 331 223 33
Patient Days During the Year:	834, 604	893, 381

Table III

Psychiatric Residential Treatment Facility Bed count, Patient Census, Patients Served, and New Admissions as of December 31, 1994-1999

	1994	1995	1996
Counties with Psy/Res Treatment Fac. on December 31: Psy/Res Treatment Fac. on December 31: Bed Count on December 31: Patients on December 31: Patients Served During the Year: New Admissions During the Year: Live Discharges During the Year: Deaths During the Year: Patient Days During the Year:	2 88 107 170 73 63 0 8, 038	4 158 111 234 147 123 0 35, 103	274
	1997	1998	1999
Counties with Psy/Res Treatment Fac. on December 31: Psy/Res Treatment Fac. on December 31: Bed Count on December 31: Patients on December 31: Patients Served During the Year: New Admissions During the Year: Live Discharges During the Year: Deaths During the Year: Patient Days During the Year:	5 5 177 135 480 382 345 0 44, 965	367 0	142 476 332 334 0

Table IV Personal Care Homes, Bed Count, Patient Census, Patients Served, And New Admissions as of December 31, 1966-1999

And New Admir	001 0110 40 0	Docombo	1 01, 170	0 1777	
Counties with Dorsonal Care He	1966	1967	1968	1969	1970
Counties with Personal Care Ho on December 31: Institutions on December 31: Bed Count on December 31: Patients on December 31: Patients Served during Year: New Admissions During Year: Live Discharges During Year: Deaths During Year: Inpatient Days During Year:	14 22 324 280 597 314 92 24 103, 270	13 18 277 235 510 294 51 28 72, 283	12 16 223 197 476 277 44 9 60, 085	12 15 207 175 248 74 65 8 63, 003	11 12 165 150 187 43 35 2 52, 363
	Tabl	e IV			
	1966-1999	Conti nue	d		
Counties with Personal Care Ho on December 31: Institutions on December 31: Bed Count on December 31: Patients on December 31: Patients Served during Year: New Admissions During Year: Live Discharges During Year: Deaths During Year: Inpatient Days During Year:	1971 omes 12 13 266 208 263 43 42 13 74, 455 Table I		1973 11 12 252 168 221 29 42 11 66, 930	1974 N/A 8 167 105 130 19 19 6 N/A	1975 N/A 9 189 111 137 16 21 5 N/A
	1976	1977	1978	1979	1980
Counties with Institutions on December 31: Institutions on December 31: Bed Count on December 31: Patients on December 31: Patients Served During Year: New Admissions During Year: Live Discharges During Year:	9 9 187 110 135 24	7 9 199 121 159 39	8 9 161 107 135 22	N/A 9 155 112 130 20	8 11 177 139 188 54

21

4

N/A

Live Discharges During Year:

Inpatient Days During Year:

Deaths During Year:

35

3

N/A

27

1

40, 528

11

7

39, 064

40

9

47,006

Table IV
1966-1999 Continued

	1981	1982	1983	1984
Counties with Personal Care Homes				
on December 31:	6	7	11	15
Personal Care Homes on December 31:	14	18	33	41
Bed Count on December 31:	193	293	509	617
Patients on December 31:	168	240	421	493
Patients Served During the Year:	N/A	294	586	720
New Admissions During the Year:	N/A	152	337	296
Live Discharges During the Year:	N/A	52	155	217
Deaths During the Year:	N/A	2	12	10
Inpatient Days During Year:	N/A	60, 376	113, 243	171, 367

Table IV

### 1966-1999 Continued

	1985	1986	1987	1988	1989
Counties with Personal Care Homes					
on December 31:	16	24	24	26	28
Personal Care Homes on December 31:	48	65	70	76	79
Bed Count on December 31:	782	1, 064	1, 206	1, 339	1, 476
Patients on December 31:	605	732	906	974	1, 041
Patients Served During the Year:	936	1, 173	1, 415	1, 510	1, 610
New Admissions During the Year:	452	572	733	626	713
Live Discharges During the Year:	318	425	471	504	542
Deaths During the Year:	16	17	39	32	27
Patient Days During Year:	199, 945	234, 613	291, 609	332, 713	359, 511

Table IV
1966-1999 Continued

	1990	1991	1992	1993
Counties with Personal Care Homes on December 31: Personal Care Homes on December 31: Bed Count on December 31: Patients on December 31: Patients Served During the Year: New Admissions During the Year: Live Discharges During the Year: Deaths During the Year: Patient Days During the Year:	1, 229	795 70	1, 665 2, 567 1, 123 824 78	1, 859 2, 825 1, 227 873 93
1966-	1999 Contir	nued		
	1994	1995	1996	1997
Counties with Personal Care Homes on December 31: Personal Care Homes on December 31: Bed Count on December 31: Patients on December 31:		43 140 2, 710 1, 976		3, 392

2, 910 1, 273

592, 642

990

122

2, 950 1, 229

620, 742

990

139

3, 439

1, 544

1,040

643, 081

158

3,090

1, 353

1,014

657, 255

100

Patients Served During the Year: New Admissions During the Year:

Live Discharges During the Year:

Deaths During the Year: Patient Days During the Year:

Table IV
1966-1999 Continued

	1998	1999
Counties with Personal Care Homes		
on December 31:	33	56
Personal Care Homes on December 31:	89	194
Bed Count on December 31:	1, 745	4, 710
Patients on December 31:	1, 229	3, 074
Patients Served During the Year:	1, 907	4, 569
New Admissions During the Year:	890	2, 115
Live Discharges During the Year:	636	1, 265
Deaths During the Year:	44	230
Patient Days During the Year:	401, 147	713, 486

	1972	1982	1992	2002
State Total	7, 072	13, 793	16, 051	18, 896
Adams County Adams County Nursing Center Glenburney Nursing Home	78	274 96	274 120 96	274 120 96
Heritage Manor of Natchez Natchez Convalescent Home Oakwood Lodge Nursing Home	58 20	120		
Trace Haven Health & Rehab		58	58	58
Alcorn County Alcorn County Care Inn	113	259 120	259 120	264
Alcorn County Rehab and Health Care Inn Corinth Corinth Health & Rehab Center		95		125 95
Corinth Manor	69			90
Heritage Manor of Corinth Whitfield Nursing Home	44	44	95 44	44
Amite County Liberty Community Living Center				80
Attala County Attala County Nursing Center Miss. State Veterans Home Kosciu	ısko	119	119	270 120 150
Benton County Briar Crest Extended Care			60	60
Bolivar County Beverly Healthcare Cleveland Bolivar Health & Rehab Center	113	407	409	410 120 75
Bolivar Medical Center Long Term Care Inn Cleveland	n Care 75	33 75	34	35
Chateau Manor Nursing Center Cleveland Health Care Center		120	120 120	
Cleveland Nursing Home Heritage Manor Cleveland	38		75	
Oak Grove Retirement Home Shelby Nursing & Rehab Center		59	60	60 120
Zion Grove Nursing Center		120		
Cal houn County Bruce Nursing Center			142 22	155 35
Calhoun County Nursing Home		120	120	120

	1972	1982	1992	2002
Carroll Vaiden Community Living Center				60
Chickasaw County Floy Dyer Excended Care Shearer-Richardson Memorial Home	76 33 43	103 60 43	132 66 66	139 66 73
Choctaw County Choctaw County Nursing Center		32	60	73
Claiborne County Claiborne County Nursing Center			60	77
Clarke County Archusa Convalescent Center H.C. Watkins Memorial Hospital Lakeside Living Center		120	130 120 10	135 15 120
Clay County Care Inn West Point Dugan Memorial Home West Point Community Living Center	50	174 120 54	180 60 120	180 60 120
Coahoma County Clarksdale Nursing Center Greenbough Nursing Center Northwest MS Reg Med Center River Oaks Convalescent Center	66	66	206 66 20 120	206 120 66 20
Copiah County Copiah Living Center Pine Crest Guest Home	50	50	120	180 60 120
Covington County Covington County Nursing Center Miss. State Veterans Home Collins Woodland Hills Nursing Home	60	60	60	210 60 150
DeSoto County Baptist Progressive Care Center Beverly Healthcare Southaven Southaven Health Care Cener		120	120	320 120 140

-	1972	1982	1992	2002
Forrest County Bedford Care Center of Hattiesburg	476	636	646	656 192
Bedford Care Center of Petal Bedford Care Center Monroe Hall Bedford Care Center Warren Hall		60		60 120 100
Conva-Rest	120	100	000	
Conva Rest Northgate Conva Rest of Hattiesburg Conva Rest of Petal		192	220 192 60	
Golden Age Rest Home	44	100		
Green Forest Convalescent Home Happy Acres Convalescent Center	100 120	100 120		
Hatti esburg Conval escent Home	92	164	174	184
Franklin County	60			
Myrick-Meadville Nursing Home Meadville Convalescent Home	00	60	60	60
George County	40	//0	40	40
Glen Oaks Nursing Home	60	60	60	60
Greene County Brookwood Manor Conva Post of Lookesville		82	100 60	120 60
Conva Rest of Leakesville Greene County Hospital		22	40	40
Greene Rural Health Center Melody Manor		60		60
Grenada County Care Inn Grenada	281 125	257 127	257	257
Grandview Health Care Center Grenada Health & Rehab	125	137 120	120	137
Grenada Living Center Heritage Manor of Grenada			137	120
North Mississippi Retirement Home	156			
Hancock County Dunbar Village Terrace	0.2		128	290 60
Gulf View Haven Nursing Home Hotel Reed Nursing Center Woodland Village Nursing Center	92	80	88 40	98 132

	1972	1982	1992	2002
Harri son County	291	473	706	856
Biloxi Community Living Center				240
The Boyington			120	120
Coast Convalescent Center	64	120		
Dixie Whitehouse Nursing Home	52	52	60	60
Driftwood Nursing Center	50	121	141	151
Gulf Coast Convalescent Home	25			
The Kare Centre Skilled Care			205	
Lakeview Nursing Center				105
Miramar Nursing & Convalescent Homo	e 100	180	180	180
Hinds County	888	1, 263	1, 403	1, 577
Albermarle Health Care Center		119	119	
Beech Haven Rest Home	31			
Belhaven Nursing Center			60	60
Beverly Healthcare Inglewood				102
Beverly Heal thcare Lakel and				105
Beverly Healthcare Manhattan				180
Beverly Healthcare Northwest				119
Care Center of Clinton	405	4.05		121
Care Inn Clinton	135	135		
Carter's Guest Home	52	53		
Clinton Country Manor		120		1 4 5
Clinton Health & Rehab	r 10			145
Community Welfare and Health Center	r 12 46	43	60	60
Community Nursing Home Compere's Nursing Home	46	60	60	60
Cottage Grove Rest Home	33	28	60	120
Crawford Nursing Home	71	71	71	120
Forest Hill Nursing Center	, ,	, ,	, ,	87
Golden Era Care Facility	50			0,
Heritage Manor of Clinton			135	
Inglewood Nursing Home	100	103	102	
Lakel and Heal th Care Cener		105		
Lakeland Nursing Center	104		105	
Magnolia Home for Convalescents	36			
Magnolia Nursing Center		33	60	60
Manhatten Health Care Center		180	180	
Mississippi Crippled Children's				
Treatment and Training	48	60		
Mississippi Nursing Home	96	82		
Miss State Veterans Home Jackson			150	150
New Haven Nursing Home	28	0.4		
Old Ladies Home		21	100	
Pinehaven Care Center	n+on		120	100
Pleasant Hills Community Living Cel	nter	ΓO	120	120
Whispering Pines		50		0.0
Willow Creek Retirement Center				88

	1972	1982	1992	2002
Holmes County District II Nursing Center Lexington Manor Nursing Center University Nursing Center Durant			120 60 60	148 68 80
Humphreys County Humphreys County Nursing Home		48	60	60
Issaquena County William Jackson Daniel Nursing Home	52			
Itawamba County Courtyards Community Living Daniel Health Care		120	120	196 66 130
Jackson County Chateau Deville Nursing Center	127	274	356 133	528
Gulf Coast Nursing Home Ocean Springs Nursing Center Plaza Community Living Center River Chase Village Singing River Rehab & Nursing Singing River Hospital Systems ECF Sunplex Subacute Center	67 60	84 60 120	103 120	115 120 60 160
Jasper County Jasper County Nursing Home	22	55	94	110
Jefferson County Jefferson County Nursing Home				60
Jeff Davis County Jefferson Davis County ECF Prentiss Regional ECF		60	60	60
Jones County Care Center of Laurel	385	579	507	378 130
ComfortCare Nursing Center Davison Rest Home Ellisville State School Hillside	105	40 88	40	66
Ellisville State School Lakeview Hearthside Haven Nursing Home Jones County Nursing Home	135 130 60	155 130	130	
Jones County Rest Home Lakeview Skilled Nursing Home		106	122 155	122
Laurel wood Community Living Center Laurel wood Manor Nucare Convalescent Center Nucsicare Laurel Convalescent Home	60	60	60	60
Nursicare Laurel Convalescent Home	60	00		

	1972	1982	1992	2002
Kemper County Kemper Community Hospital Kemper County Nursing Home Kemper Homeplace Nursing Facility Mississippi Care Center of Dekalb		60	74 14 60	81 21 60
Lafayette County Golden Years Rest Home Graceland's Convalescent Center Graceland Care Center Oxford Miss State Veterans Home Oxford Woodlea SNF	102 33 69	233 37 135	172 37 135	330 180 150
Lamar County Adventist Health Center Windham House		120	120	150 120 30
Lauderdale County Benchmark Health Care Beverly Healthcare Broadmoor	432	691	749 81	820 120
Broadmoor Health Care Center East Mississippi State Nursing Home Golden Sunset Guest Home	120 39	120 215 43	120	120
Guardian Angel Health Care King's Daughters & Sons Rest Home Meridian Community Living Center Meridian Convalescent Home	80	120 58	120 58	128 120 58
Meridian Convarescent Home Meridian Nursing Center Myrick Meridian Nursing Home	75 58	75	36	
Queen City Nursing Center Reginald P. White Nursing Facility Riley Nursing Center	60	60	73 215 82	84 228 82
Lawrence County Lawrence County Medical Center Lawrence County Nursing Center	60	60	60	60
Leake County Carthage Health Care Center		127 90	134 90	143 99
Leake County Extended Care Facility Leake Memorial ECF	29	37	44	44

	1972	1982	1992	2002
Lee County Beverly Healthcare Eason Blvd Beverly Healthcare Tupelo		360	443	487 120 120
Cedars Health Center Lee Manor Nursing Home Lucille Lamb Rest Home	27	120 120	120	140
NMMC/Baldwyn Nursing Facility Tupelo Manor Nursing Home	_,	120	73 120	107
Leflore County Care Inn Greenwood	318 110	410 110	410	410
Golden Age Nursing Home Greenwood Health & Rehab Center	148	180	180	180 110
Heritage Manor of Greenwood Pemberton Manor	60	120	110 120	120
Lincoln County Beverly Healthcare Brookhaven	175	298	302	320 58
Brook Manor Nursing Center Cartwheel Lodge Nursing Home	58	58 120	58	30
Countrybrook Living Center Haven Hall Nursing Center Monell Rest Home	38	60	124 60	121 81
Moore Rest Home Silver Cross Nursing Home	19 60	60	60	60
Lowndes County Aurora Australis Lodge Magnolia Manor Nursing Home Trinity Healthcare Center Vineyard Court Nursing Center The Windsor Place Nursing & Re	54	180 120 60	180 120 60	300 120 60 60 60
Madison County The Arbor Skilled Nursing Facility	138	120	179	455 60
Highland Home Madison County Nursing Home	40	60	60	120 95
St Catherine's Village Siena The Willard F. Bond Home	98	60	59 60	120 60
Marion County Columbia Nursing Home	84 26	179	245	297
Columbia Health & Rehab Center Floadrian Manor	58	119		119
The Grove Heritage Manor of Columbia			60 119	80
The Myrtles Nursing Center		60	66	98

	1972	1982	1992	2002		
Marshall County Care Inn Holly Springs Holly Springs Health & Rehab Heritage Manor Holly Springs	75	120	120	120		
Monroe County Amory Manor Nursing Home Beverly Healthcare Amory Care Center of Aberdeen Hillcrest Manor		240 120	240 120	272 152 120		
Monroe County Medical Center	60	120	120			
Montgomery County Riddell Nursing Home Winona Manor Nursing Home	60	120	120	120		
Neshoba County Choctaw Residential Center Hilltop Manor	100 60	120 240 240 120 120 120 120 120 120 120 120 120 12				
Mothers-Fathers Memorial Home Neshoba County Nursing Home	40			60 118		
Newton County Bedford Care Center of Newton Conva-Rest of Newton		120	120	120		
Noxubee County Noxubee County Nursing Home			60	60		
Oktibbeha County Starkville Manor		119	119	119		
Panola County Batesville Manor Nursing Home Beverly Healthcare Batesville				190 130		
North Panola Regional Hospital Sardis Community Nursing Home		44	66	60		
Pearl River County Pearl River County Nursing Home Picayune Convalescent Center	160 40 120	40	66	186 66 120		
Perry County Perry County Hospital Perry County Nursing Center			60	73		

	1972	1982	1992	2002
Pike County Beverly Healthcare Southwest Camellia Estates	132	256	265	315 140 30
McComb Extended Care Southwest Extended Care Facility	72 60	136 120	145 120	145
Pontotoc County Gracel and of Pontotoc North Miss. Medical Center Pontotoc	53	101 60	164 60 44	164 60
Pontotoc Nursing Home Sunshine Rest Home	26 27	14 27	60	44 60
Prentiss County Aletha Lodge Nursing Home The Landmark Nursing & Rehab	100 64	100 64		144 80
Longwood Manor Longwood Community Living Center Oakview Rest Home	36	36	64	64
Quitman County Quitman County Nursing Home		60	60	60
Rankin County Beverly Healthcare Crossgate Brandon Court Nursing Home	187	542	737	869 230 100
Briar Hill Rest Home Crossgates Manor Hudspeth Center Rosewood SNF	55 88	55 230 55	60 230	60
Jaquith Nursing Home JNH Jaquith Inn JNH Adams Inn JNH Jefferson Inn JNH Madison Inn JNH Monroe Hall		104	447	87 59 86 85 88
JNH Washington Inn Lakeview Rest Home	44	98		74
Scott County Lackey Convalescent Home Miss. Care Center of Morton	30	130 30	150 30	150 30 120
Scott County Nursing Home		100	120	120
Sharkey County Care Inn Rolling Fork Heritage Manor Rolling Fork		60	60	60

Ŭ	3	3		
	1972	1982	1992	2002
Simpson County Bedford Care Center of Mendenhall	90	180	224	180 60
Hillcrest Convalescent Center	60	120 60	120	120
Mendenhall Nursing Home Millcreek Nursing Facility Psy Simpson County Nursing Home	30	00	44	
Smith County Rolling Acres Retirement Center		120	121	121
Stone County Azalea Gardens Nursing Center Wiggins Convalescent Home	87 67 20	127	137	149
Sunflower County		165	203	236
Beverly Healthcare Ruleville Care Inn Indianola Manor Heritage Manor of Indianola Indianola Health & Rehab Center	75	75	75	109 75
Ruleville Health Care Center Walter B. Crook Nursing Facility		90	90 38	52
Tallahatchie County Tallahatchie General Hospital		27	55	68
Tate County Senatobia Convalescent Center		120	120	120
Ti ppah County		180	212	240
Beverly Healthcare Ripley Rest Haven Nursing Home		60	60	140 60
Ripley Manor Nursing Home Tippah County Nursing Home	40	120	120 32	40
Ti shomi ngo County Luka Hospi tal and Nursi ng Center		120	156 36	193
Pickwick Manor Nursing Home Tishomingo Community Living Center Tishomingo Manor Nursing Home		120	120	73 120
Tuni ca County Tuni ca Conval escent Center				60
Union County Graceland Care Center of New Albany Roselawn Retirement Home	y 70	120	120	120

Nursing Home Beds by County 1972 - 2002

	1972	1982	1992	2002
Walthall County Beverly Healthcare Tylertown	108	108	120	137 60
Billdora Rest Home Tylertown Extended Care Facility	48 60	48 60	60 60	77
Warren County Heritage Home Nursing Center	202	359	405	411 60
Mercy ECF Parkview Extended Care Facility River Region Skilled Nursing		28	31	31
Shady Lawn Nursing Home Sydney Convalescent Home	52 50	61 50	99	100
Sydney House Vicksburg Convalescent Home Vicksburg Trace Haven	100	100 120	55 100 120	100 120
Washington County Arnold Avenue Nursing Home Autumn Laves Nursing Home Greenville Convalescent Center	337 41 60 120	337 41 60 120	356 60 60 120	356 60 60
Legacy Manor Nursing & Rehab Miss. Care Center of Greenville	116	116	116	120 116
Wayne County Pine View Health Care Center Restful Acres Nursing Home	46	60	66	90
Webster County Beverly Healthcare Eupora			117	155 119
Eupora Health Care Center Webster Health Services		90	90 27	36
Wilkinson County Centreville Health Care Center Wilkinson County Nursing Home		96	96	105
Winston County Care Center of Louisville Tri County Nursing Home Winston County Nursing Home	100 60 40	102 60 42	176 60 116	180 60 120
Yalobusha County Yalobusha County Nursing Home	40	40	59	72

	1972	1982	1992	2002
Yazoo County	161	221	221	221
Care Inn Yazoo City	120	180		
Heritage Manor of Yazoo City			180	
Martha Coker Convalescent Center	41	41	41	41
Yazoo City Health & Rehab Center				180

ICF/MR Beds by County 1982 - 2002

	1982	1992	2002
Total	1, 577	1, 856	2, 639
Coahoma County Delta Manor	120	120	132
Harrison County South Miss Regional Center	104	140	260
Jones County Clover Circle ICF/MR Lakeview ICF/MR	349 132	487 132	687 172 94
Meadow Manor ICF/MR Pecan Grove ICF/MR	217	138 217	138 283
Lafayette County Woodlane ICF/MR	204	265	430
Lincoln County Lincoln Residential Center	120	130	140
Madison County Canton Manor	120	120	132
Marion County The Cedars ICF/MR	26		
Oktibbeha County Rollings Hills Developmental	120	120	140
Rankin County Hudspeth Regional Center	210	295	395
Simpson County Millcreek ICF/MR	204 120	179	323 125
Rehabilitation Centers W.L. Jaquith ICF/MR	84	95 84	198

Number of Personal Care Homes and Beds by County 1972 - 2002

	19 Homes	972 Beds	19 Homes	82 Beds	1 Homes	992 Beds	2 Homes	002 <u>Beds</u>
Total	13	272	18	293	111	2, 302	194	4, 783
Adams County Alcorn County Attala County Benton County Bolivar County Calhoun County	1	12			1	35	2 2 2 1 3 1	55 69 31 46 67 20
Chi ckasaw County Clarke County Clay County			1	8	5	57	1 2 2	20 23 28
Coahoma County Covington County DeSoto County	1	9			1	26	1 1 2	24 29 90
Forrest County George County	1 1	15 18	1	7	3	102	5 5 3	193 64 75
Grenada County Hancock County Harri son County Hi nds County Hol mes County	2 1 1	14 8 95	1 11	10 152	2 7 30 1	74 155 558 20	2 8 26	26 216 459
I tawamba County Jackson County Jasper County Jefferson County	1	20	2	29	1 8 1 1	14 177 9 14	3 8	54 180
Jones County Lafayette County Lamar County					4	101	5 2 2	155 84 52
Lauderdale County Lawrence County Leake County					5 1 1	109 11 12	3 1	155 12
Lee County Leflore County Lincoln County Lowndes County Madison County Marion County					2 2 1 1 5 2	78 22 9 62 194 27	9 1 4 8 7 3	330 40 42 228 318 48
Marshall County Monroe County Neshoba County Newton County Noxubee County Oktibbeha County Panola County	1	24	1	12	1 1 3 1 5	12 14 50 5 68	1 4 2 4 2 4	46 141 14 68 25 67 46
Pearl River Perry County					2	23	6	144 10

Number of Personal Care Homes and Beds by County 1972 - 2002

	19	72	19	82	1992		2002	
	Homes	Beds	Homes	Beds	Homes	Beds	Homes	Beds
Pi ke County Pontotoc County Prentiss County Rankin County	1	16			1 1 1	61 30 4	3 3 2 5	108 64 58 192 13
Scott County Simpson County Stone County	1	8	1	75	3	111	3	50
Sunflower County Tippah County					1	4	2 1	38 10
Tishomingo County Union County Warren County	1	33			1 2	15 26	4 3 3	105 71 77
Washington County Wayne County Webster County					1	6	2 8 2	100 78 14
Winston County Yalobusha County					1	7	1 1	9 2

#### Licensed and Certified Long-Term Care Facilities

#### Adams County

Adams County Nursing Center 587 John R. Junkin Drive Natchez, Mississippi 39120 Phone: 601-446-8426 Fax: 601-446-8474 Edward E. Crow, Administrator Non-profit Medicaid/Medicare Capacity: 120

Glenburney Nursing Home 555 John R. Junkin Drive Natchez, Mississippi 39120 Phone: 601-442-4396 Fax: 601-442-0321 Sammy P. Gore, Administrator Proprietary Medicaid/Medicare Capacity: 96

Trace Haven Health and Rehab 344 Arlington Avenue
Natchez, Mississippi 39120
Phone: 601-442-4393
Fax: 601-446-8909
Linda T. Crain, Administrator
Proprietary
Medicaid/Medicare
Capacity: 58

#### Alcorn County

Al corn County Heal th & Rehab 3701 Joanne Drive
Corinth, Mississippi 38834
Phone: 662-287-8071
Fax: 662-287-8073
Lisa Hosford, Administrator
Proprietary
Medicaid/Medicare
Capacity: 125

Corinth Health & Rehab. Center 302 Alcorn Drive
Corinth, Mississippi 38834
Phone: 662-286-2286
Fax: 662-286-2289
James E. Rife, Sr., Administrator
Proprietary
Medicaid/Medicare
Capacity: 95

Whi tfield Nursing Home Inc. 2101 East Proper Street Corinth, Mississippi 38834 Phone: 662-286-3331 Fax: 662-286-0026 Sara J. Whitfield, Administrator Proprietary Medicaid Capacity: 44

#### Amite County

Liberty Community Living Center 323 Industrial Park Drive Liberty, Mississippi 39645 Phone: 601-657-1000 Fax: 601-657-1008 Chris Johnson, Administrator Proprietary Capacity: 80

#### Attala County

Attala County Nursing Center 326 Highway 12 West Kosciusko, Mississippi 39090 Phone: 662-289-1200 Fax: 662-289-3070 Gary A. Cochran, Administrator Proprietary Medicaid/Medicare Capacity: 120 Miss. State Veteran's Home 310 Autumn Ridge Drive Kosciusko, Mississippi 39090 Phone: 662-289-7809 Fax: 662-289-7824 Jimmie D. Ballard, Administrator Public Non-Profit Capacity: 150

#### Benton County

Bri arcrest Extended Care
16056 Boundary Dri ve
P. O. Box 490
Ashl and, Mi ssi ssi ppi 38603
Phone: 662-224-6196
Fax: 662-224-6899
Betty L. Bailey, Administrator
Propri etary
Medi cai d/Medi care
Capaci ty: 60

#### Bolivar County

Beverly Heal thcare Clevel and 4036 Highway 8, East P. O. Box 1688 Clevel and, Mississippi 38732 Phone: 662-843-4014 Fax: 662-843-5401 Kathryn F. Conn, Administrator Proprietary Medicaid/Medicare Capacity: 120

Bolivar Health & Rehab. Center 200 Martin L. King Jr. Drive Cleveland, Mississippi 38732 Phone: 662-843-5347 Fax: 662-843-0751 Durren Westbrooke, Administrator Public Medicaid/Medicare Capacity: 75 Bolivar Medical Center LTC 901 East Sunflower Road P.O. Box 1380 Cleveland, Mississippi 38732 Phone: 662-846-2508 Patricia D. Rowe, Administrator Proprietary Medicaid Capacity: 35

Oak Grove Retirement Home, Inc. 209 Oak Circle
P.O. Box 198
Duncan, Mississippi 38740
Phone: 662-395-2576
Fax: 662-395-2568
Charles E. Smith, Administrator
Proprietary
Medicaid
Capacity: 60

Shel by Nursing and Rehab Center 1108 Church Street Shel by, Mississippi 38774 Phone: 662-398-5117 Fax: 662-398-7766 Sharon Sauerwein, Administrator Proprietary Medicaid Capacity: 120

#### Cal houn County

Bruce Nursing Center, Inc.
176 Highway 9 South
Bruce, Mississippi 38915
Phone: 662-412-5100
Fax: 662-412-5122
Maurice B. Martin, Administrator
Proprietary
Medicaid/Medicare
Capacity 35

Cal houn County Nursing Home 152 Burke Road Cal houn City, Mississippi 38916 Phone: 662-628-6611 Fax: 662-628-6300 James Franklin, Administrator

Non-Profit
Medicaid

Capacity: 120

#### Carroll County

Vai den Communi ty Living Center 1300 Highway 35 North Vai den, Mississippi 39176 Phone: 662-464-7714 Fax: 662-464-7741 Kei th E. Whi te, Administrator Medicare/Medicaid Capacity: 60

#### Chickasaw County

Floy Dyer Manor
1000 East Madison
Houston, Mississippi 38851
Phone: 662-456-1101
Fax: 662-456-1106
Linda S. Boutwell, Administrator
Proprietary
Medicaid
Capacity: 66

Shearer Richardson Mem Nursing Home 512 Rockwell Drive Okolona, Mississippi 38860 Phone: 662-447-5463 Fax: 662-447-3856 Brenda G. Wise, Administrator Non-profit Medicaid Capacity: 73

#### Choctaw County

Choctaw County Medical Center Nursing Home 148 West Cherry Street P.O. Box 1039 Ackerman, Mississippi 39735 Phone: 662-285-3257 Fax: 662-285-2725 Anne D. Frisby, Administrator Proprietary Medicaid Capacity: 73

#### Claiborne County

Clai borne County Nursing Center 2124 Old Highway 61 South Port Gibson, Mississippi 39150 Phone: 601-437-8737 Jay Massey, Administrator Proprietary Medicaid/Medicare Capacity: 77

#### Clarke County

H. C. Watkins Mem Hospital ECF 605 South Archusa Avenue Quitman, Mississippi 39355 Phone: 601-776-6925 Fax: 601-776-3234 Fred A. Truesdale, Jr., Administrator Non-Profit Medicaid/Medicare Capacity: 15

Lakesi de Li vi ng Center 191 Hi ghway 511 East P. O. Drawer 10 Qui tman, Mi ssi ssi ppi 39355 Phone: 601-776-2141 Fax: 601-776-5505 Tony Hamrick, Administrator Public Leased Medicaid/Medicare Capacity: 120

#### Clay County

Dugan Memorial Home
804 East Main Street
P.O. Box 698
West Point, Mississippi 39773
Phone: 662-494-3640
Fax: 662-494-3641
T. Reynolds Fortenberry,
Administrator
Non-profit
Medicaid
Capacity: 60

West Point Community Living Center 1122 North Eshman Avenue West Point, Mississippi 39773 Phone: 662-494-6011 Fax: 662-494-6936 Anthony Mays, Administrator Proprietary Medicaid/Medicare Capacity: 120

#### Coahoma County

Clarksdale Nursing Center 1120 Ritchie Street Clarksdale, Mississippi 38614 Phone: 662-627-2591 Charles F. Vincent, II Administrator Proprietary Medicaid/Medicare Capacity: 120

Greenbough Nursing Center 340 DeSoto Avenue, Extended Clarksdale, Mississippi 38614 Phone: 662-627-3486 Fax: 662-627-5654 Amanda Kirk, Administrator Proprietary Medicaid/Medicare Capacity: 66 Northwest MS Reg Medical Center ECF 1218 Hospital Drive Clarksdale, Mississippi 38614 Phone: 662-627-3211 Fax: 662-627-5440 James P. Frazier, III, Administrator Proprietary Medicaid/Medicare Capacity: 20

#### Copi ah County

Copi ah Living Center 806 West Georgetown Street Crystal Springs, Mississippi 39059 Phone: 601-892-1880 Fax: 601-892-1985 Joel Marsh, Administrator Non-profit Medicare/Medicaid Capacity: 60

Pine Crest Guest Home Inc. 133 Pine Street Hazlehurst, Mississippi 39083 Phone: 601-894-1411 Fax: 601-894-3282 Don Scipper, Administrator Proprietary Medicaid/Medicare Capacity: 120

#### Covington County

Covington County Nursing Center 1207 South Fir Avenue Collins, Mississippi 39428 Phone: 601-765-8262 Fax: 601-765-0080 Brenda J. Leone, Administrator Proprietary Medicaid/Medicare Capacity: 60 Mississippi State Veterans Home 3261 Highway 49

Collins, Mississippi 39428

Phone: 601-765-0519 Fax: 601-765-5045

Eric D. Jordan, Administrator

Public Non-Profit Capacity: 150

#### DeSoto County

Baptist Progressive Care Center
- DeSoto
7805 Southcrest Parkway
Southaven, Mississippi 38671
Phone: 662-349-4525
Fax: 662-349-7225
Charles G. Tirrell, Administrator
Non-profit
Medicaid/Medicare

Medi cai d/Medi care Capaci ty: 120

Beverly Heal thcare Southaven 1730 Dorchester Drive Southaven, Mississippi 38671 Phone: 662-393-0050 Fax: 662-393-5179 Thomas Henschel, Administrator Proprietary Medicaid/Medicare Capacity: 140

Landmark of DeSoto 3068 Nail Road West Horn Lake, Mississippi 38637 Phone: 662-280-1219 Fax: 662-280-4668 Misty D. Linder, Administrator Proprietary Medicaid/Medicare Capacity: 60

#### Forrest County

Bedford Care Center of Hattiesburg (Formerly Conva-Rest of Hattiesburg) #10 Medical Boulevard Hattiesburg, Mississippi 39401 Phone: 601-264-3709 Fax: 601-264-1144 Margaret Heggins, Administrator Proprietary Medicaid/Medicare Capacity: 192

Bedford Care Center - Monroe Hall 298 Cahal Street Hattiesburg, Mississippi 39401 Phone: 601-582-9157 Fax: 601-582-1993 Robert M. Perry, Administrator Proprietary Medicaid/Medicare Capacity: 120 Increased from 100 beds 11/01/02

Bedford Care Center of Petal 201 West Tenth Avenue Petal, Mississippi 39465 Phone: 601-544-7441 Fax: 601-582-3217 Elaine F. Brannan, Administrator Proprietary Medicaid/Medicare Capacity: 60

Bedford Care Center - Warren Hall (Formerly Conva-Rest of at Northgate Warren Hall/Monroe Hall) 300 Cahal Street Hattiesburg, Mississippi 39401 Proprietary Medicaid/Medicare Capacity: 100 Decreased from 120 beds

Hatti esburg Conval escent Center 514 Bay Street
Hatti esburg, Mississippi 39401
Phone: 601-544-4230
Fax: 601-582-2480
Jewell C. McMahan, Administrator
Proprietary
Medicaid
Capacity: 184

#### Franklin County

Meadville Convalescent Home 300 Highway 556 Roxie, Mississippi 39653 Phone: 601-384-5861 Fax: 601-384-5862 Carolyn H. Cole, Administrator Proprietary Medicaid/Medicare Capacity: 60

#### George County

Glenoaks Nursing Center 55 Susanne Street Lucedale, Mississippi 39452 Phone: 601-947-2783 Fax: 601-947-6182 Teresa Crabtree, Administrator Proprietary Medicaid/Medicare Capacity: 60

#### Greene County

Brookwood Manor Nursing Center 1300 Melody Lane Leakesville, Mississippi 39451 Phone: 601-394-2331 Kellie Brown, Administrator Proprietary Medicaid/Medicare Capacity: 60

Greene Rural Health Center
1017 Jackson Avenue
Leakesville, Mississippi 39451
Phone: 601-394-2371
Fax: 601-394-5495
Rebecca E. Rylee, Administrator
Non-Profit
Medicaid/Medicare
Capacity: 60

#### Grenada County

Grenada Health & Rehab. Center 1966 Hill Drive Grenada, Mississippi 38901 Phone: 662-226-2442 Mary L. Smith, Administrator Proprietary Medicaid/Medicare Capacity: 137

Grenada Living Center
(Beverly Heal thcare Grenada)
1950 Grandview Drive
Grenada, Mississippi 38901
Phone: 662-226-9554
Fax: 662-226-5537
James S. Williams, Administrator
Proprietary
Medicaid/Medicare
Capacity: 120

#### Hancock County

Dunbar Village Terrace
725 Dunbar Avenue
Bay St. Louis, Mississippi 39520
Phone: 228-466-3099
Fax: 228-466-3994
Jill Mack, Administrator
Proprietary
Medicaid/Medicare
Capacity: 60

Hotel Reed Nursing Center
400 North Beach Boulevard
Bay St. Louis, Mississippi 39520
Phone: 228-467-5462
Fax: 228-467-5463
Wanda Fay Hunt, Administrator
Proprietary
Medicaid/Medicare
Capacity: 98
Closed

Woodland Village Nursing Center 5427 Gex Road
Diamondhead, Mississippi 39525
Phone: 228-255-4832
Fax: 228-255-4833
Rhett Plauche, Administrator
Proprietary
Medicaid/Medicare
Capacity: 132
Increased from 99 beds 6/01/02

#### Harrison County

Biloxi Community Living Center 2279 Atkinson Road
Biloxi, Mississippi 39531
Phone: 228-388-1805
Fax: 228-388-9617
William Daves, Administrator
Proprietary
Medicaid/Medicare
Capacity: 240

The Boyington Nursing Facility
1530 Broad Avenue
Gulfport, Mississippi 39501
Phone: 228-864-6544
Fax: 228-868-8544
Elizabeth Sprenger, Administrator
Proprietary
Medicaid/Medicare
Capacity: 120

Dixie White House Nursing Home 538 Menge Avenue Pass Christian, Mississippi 39571 Phone: 228-452-4344 Fax: 228-452-2264 William S. Trevvett, Administrator Proprietary Medicaid/Medicare Capacity: 60

Driftwood Nursing Center 1500 Broad Avenue Gulfport, Mississippi 39501 Phone: 228-868-1314 Fax: 228-868-9660 Jeanette Ishee, Administrator Proprietary Medicaid/Medicare Capacity: 151 Lakeview Nursing Center
16411 Robinson Road
Gulfport, Mississippi 39503
Phone: 228-831-3001
Fax: 228-831-0408
Roxann R. Davidson, Administrator
Proprietary
Medicaid/Medicare
Capacity: 105
Increased from 60 beds 10/01/02

Mi ramar Lodge Nursi ng Home
216 West Beach Boul evard
Pass Chri sti an, Mi ssi ssi ppi 39571
Phone: 228-452-2416
Fax: 228-452-3155
Denni s S. Forsythe, Jr.,
Admi ni strator
Propri etary
Medi cai d/Medi care
Capaci ty: 180

#### Hinds County

Bel haven Nursing Center 1004 North Street Jackson, Mississippi 39202 Phone: 601-355-0763 Fax: 601-353-2377 David Hill, Administrator Proprietary Medicaid/Medicare Capacity: 60

Beverly Heal thcare Inglewood Manor Nursing Home 1900 Chadwick Drive Jackson, Mississippi 39204 Phone: 601-372-0231 Fax: 601-372-0234 Paul Eric McMillan, Administrator Proprietary Medicaid/Medicare Capacity: 102 Beverly Healthcare Center Lakeland 3680 Lakeland Lane Jackson, Mississippi 39216 Phone: 601-982-5505 Fax: 601-362-1883 Abby Little, Administrator Proprietary

Medicaid/Medicare Capacity: 105

Beverly Heal thcare Manhatten 4540 Manhattan Road Jackson, Mississippi 39206 Phone: 601-982-7421 Fax: 601-366-7121 Bobbie Blackard, Administrator Proprietary Medicaid/Medicare Capacity: 180

Beverly Heal thcare Northwest 3454 Albermarle Road Jackson, Mississippi 39213 Phone: 601-362-5394 Fax: 601-366-9276 Proprietary Medicaid/Medicare Capacity: 119

Care Center of Clinton
1251 Pinehaven Road
Clinton, Mississippi 39056
Phone: 601-924-2996
Fax: 601-924-6447
Marjorie H. Guthrie, Administrator
Proprietary
Medicaid
Capacity: 121

Clinton Health and Rehab. Center 102 Woodchase Park Drive Clinton, Mississippi 39056 Phone: 601-924-7043 Fax: 601-924-8633 Charles William Frances, III, Administrator Proprietary Medicaid/Medicare Capacity: 135

Community Nursing Home
1129 Langley Avenue
Jackson, Mississippi 39204
Phone: 601-355-0617
Fax: 601-948-7506
Anne-Michelle Daniel, Administrator
Non-profit
Medicaid
Capacity: 60

Compere's Nursing Home 865 North Street Jackson, Mississippi 39202 Phone: 601-948-6531 Fax: 601-948-6166 Christopher Plumlee, Administrator Proprietary Medicaid/Medicare Capacity: 60

Cottage Grove Nursi ng Home
1116 Forest Avenue
Jackson, Mississi ppi 39206
Phone: 601-366-6461
Fax: 601-362-4041
Jaudi ne Clevel and, Administrator
Proprietary
Medicaid
Capacity: 120

Forrest Hill Nursing Center 927 Cooper Road Jackson, Mississippi 39212 Phone: 601-372-0141 Fax: 601-372-0931 Scott Lindsey, Administrator Proprietary Medicaid/Medicare Capacity: 87

Magnolia Nursing Center 3701 Peter Quinn Drive Jackson, Mississippi 39213 Phone: 601-366-1712 Fax: 601-366-1715 Benita D. Cribb, Administrator Proprietary Medicaid/Medicare Capacity: 60 Mississippi State Veterans Home 4607 Lindbergh Drive Jackson, Mississippi 39209 Phone: 601-353-6142 Fax: 601-354-6060 April Eppstein Powell, Administrator Public Non-Profit Capacity: 150

Pleasant Hills Community Living Center 1600 Raymond Road Jackson, Mississippi 39204 Phone: 601-371-1700 Fax: 601-371-1006 Jan Robertson, Administrator Proprietary Medicaid/Medicare Capacity: 120

Willow Creek Retirement Center
49 Willow Creek Lane
Jackson, Mississippi 39272
Phone: 601-863-4201
Fax: 601-863-4202
Tommie Carr, Administrator
Proprietary
Medicaid
Capacity: 88
Increased from 80 beds

#### Holmes County

Lexington Manor Nursing Center 56 Rockport Road
Lexington, Mississippi 39095
Phone: 662-834-3021
Fax: 662-834-4848
Judy Richards, Administrator
Proprietary
Medicaid/Medicare
Capacity: 68

University Hospital Nursing Center-Durant
15481 Bowling Green Road
Durant, Mississippi 39063
Phone: 662-653-4106
Jan A. Maddux, Administrator
Non-Profit
Medicaid
Capacity: 80

### **Humphreys County**

Humphreys County Nursing Home, Inc. 500 C.C.C. Road
Bel zoni, Mississippi 39038
Phone: 662-247-1821
Linda Yarborough, Administrator
Non-Profit
Medicaid/Medicare
Capacity: 60

#### Itawamba County

Courtyards Community Living Center 907 East Walker Street Fulton, Mississippi 38843 Phone: 662-862-6140 Fax: 662-862-6143 Gary Stafford, Administrator Proprietary Medicaid/Medicare Capacity: 66

Daniel Health Care, Inc.
804 South Adams Street
Fulton, Mississippi 38843
Phone: 662-862-2165
Fax: 662-862-2167
Eric W. Holland, Administrator
Proprietary
Medicaid/Medicare
Capacity: 130

#### Jackson County

Ocean Springs Nursing Center
1199 Ocean Springs Road
Ocean Springs, Mississippi 39564
Phone: 228-875-9363
Fax: 228-872-4500
James T. Williams, Jr., Administrator
Proprietary
Medicaid/Medicare
Capacity: 115

Plaza Community Living Center 4403 Hospital Road Pascagoula, Mississippi 39581 Phone: 228-762-8960 Fax: 228-769-1810 Teri L. Reynolds, Administrator Proprietary Medicaid/Medicare Capacity: 120

River Chase Village 5090 Gautier Vancleave Road Gautier, Mississippi 39553 Phone: 228-522-6700 Fax: 228-522-3383 Chris H. Cheek, Administrator Proprietary Medicaid/Medicare Capacity: 60 Licensed: 6/01/02

Singing River Rehab & Nursing Ctr 3401 Main Street Moss Point, Mississippi 39563 Phone: 228-762-7451 Susan Griffin, Administrator Proprietary Medicaid/Medicare Capacity: 160

Sunplex Subacute Center 6520 Sunscope Drive Ocean Springs, Mississippi 39565 Phone: 228-875-1177 Fax: 228-875-1149 Proprietary Medicare/Medicaid Capacity: 73

### Jasper County

Jasper County Nursing Home
15 A South Sixth Street
Bay Springs, Mississippi 39422
Phone: 662-764-2101
Fax: 662-764-2930
Marshall Kenneth Posey,
Administrator
Public
Medicaid
Capacity: 110

### Jefferson County

Jefferson County Nursing Home 910 Martin Luther King Drive Fayette, Mississippi 39069 Phone: 601-786-3888 Fax: 601-786-9400 Montina Fletcher-Bolton, Administrator Non-Profit Medicaid/Medicare Capacity: 60

### Jefferson Davis County

Prentiss Regional Extended Care Facility 1320 Winfield Street Prentiss, Mississippi 39474 Phone: 601-792-4276 Fax: 601-792-2947 Michael Boleware, Administrator Non-Profit Medicaid/Medicare Capacity: 60

### Jones County

Care Center of Laurel 935 West Drive Laurel, Mississippi 39440 Phone: 601-649-8006 Fax: 601-426-6366 John L. Crumpton, Administrator Proprietary Medicaid/Medicare Capacity: 130

Comfort Care Nursing Center 1100 West Drive Laurel, Mississippi 39440 Phone: 601-422-0022 Fax: 601-422-0586 Ladd R. Hatten, Administrator Public Medicaid/Medicare Capacity: 66 Increased from 60 12/05/02 Jones County Rest Home
683 County Home Road
Ellisville, Mississippi 39437
Phone: 601-477-3334
Fax: 601-477-2172
Joyce Fikes, Administrator
Proprietary
Medicaid
Capacity: 122

Laurel wood Community Living Center 1036 West Drive
Laurel, Mississippi 39440
Phone: 601-425-3191
Fax: 601-428-1164
Candy Morris, Administrator
Proprietary
Medicaid/Medicare
Capacity: 60

#### Kemper County

Kemper Homeplace Nursing Facility Highway 39 North & 16 East P.O. Box 338 DeKalb, Mississippi 39328 Phone: 601-743-5851 Fax: 601-743-5818 Penny S. Walker, Administrator Proprietary Medicaid/Medicare Capacity: 21

Mississippi Care Center of DeKalb Willow Avenue DeKalb, Mississippi 39328 Phone: 601-743-5888 Fax: 601-743-4506 Patty C. Nester, Administrator Proprietary Medicaid/Medicare Capacity: 60

### Lafayette County

Gracel and Care Center of Oxford 1301 Belk Blvd. Oxford, Mississippi 38655 Phone: 662-234-7821 John B. (Ley) Falkner, Administrator Proprietary Medicaid/Medicare Capacity: 180 Mississippi State Veterans Home 120 Veterans Drive Oxford, Mississippi 38655 Phone: 662-236-1218 Mary Wilson, Administrator Public Non-Profit Capacity: 150

#### Lamar County

Adventist Health Center 6428 Highway 11 Lumberton, Mississippi 39455 Phone: 601-794-8566 Fax: 601-794-8566 Patricia B. Lee, Administrator Non-Profit Medicaid/Medicare Capacity: 120

Windham House of Hattiesburg 37 Hillcrest Drive Hattiesburg, Mississippi 39402 Phone: 601-264-0058 Fax: 601-264-7329 Ann Jackson, Administrator Proprietary Capacity: 30

### Lauderdal e County

Beverly Heal thcare Broadmoor 4728 Highway 39 North Meridian, Mississippi 39301 Phone: 601-482-8151 Mardie O. Dixon, Administrator Proprietary Medicaid/Medicare Capacity: 120

Guardi an Angel Health Care (Formerly Benchmark Health Care) 6434 Dale Drive Marion, Mississippi 39342 Phone: 601-482-5606 Fax: 601-482-7801 Jim Myrick, Administrator Proprietary Medicaid/Medicare Capacity: 128 Kings Daughters & Sons Rest Home 6615 Poplar Springs Drive Meridian, Mississippi 39305 Phone: 601-483-5256 Fax: 601-483-5246 Mike Hatten, Administrator Non-profit Non-Participating Capacity: 120

Meridian Community Living Center 517 33rd Street
Meridian, Mississippi 39305
Phone: 601-483-3916
Fax: 601-483-3965
Rhonda Smith, Administrator
Proprietary
Medicaid/Medicare
Capacity: 58

Queen City Nursing Center
1201 28th Avenue
Meridian, Mississippi 39301
Phone: 601-483-1467
Fax: 601-483-1483
Barbara Howard Alexander,
Administrator
Proprietary
Medicaid/Medicare
Capacity: 84

Riley Nursing Center 3716 Highway 39 North Meridian, Mississippi 39301 Phone: 601-482-7164 Fax: 601-482-5305 Charlotte R. Donald, Administrator Proprietary Medicaid/Medicare Capacity: 82

Reginald P. White Nursing Center 4555 Highland Park Drive P.O. Box 4128, West Station Meridian, Mississippi 39304 Phone: 601-482-1236 Fax: 601-483-5543 Kerry Bynum, Administrator Public Medicaid Capacity: 228

### Lawrence County

Lawrence County Nursing Center 700 Jefferson Street
Monticello, Mississippi 39654
Phone: 601-587-2593
Fax: 601-587-5352
Linda S. Davis, Administrator
Proprietary
Medicaid/Medicare
Capacity: 60

### Leake County

Carthage Health Care Center, Inc. 1101 East Franklin Street Carthage, Mississippi 39051 Phone: 601-267-4551 Fax: 601-267-7242 Robert Faulkner, Administrator Proprietary Medicaid/Medicare Capacity 99

Leake Memorial ECF 310 Ellis Street Carthage, Mississippi 39350 Phone: 601-267-1352 Fax: 601-267-1261 Janet C. Dickinson, RN, Administrator Proprietary Medicaid Capacity: 44

### Lee County

Beverly Heal thcare Eason Boul evard 2273 South Eason Boul evard Tupel o, Mi ssi ssi ppi 38804 Phone: 662-842-2461 Fax: 662-841-2884 Deborah H. Spence, Administrator Propri etary Medi cai d/Medi care Capaci ty: 120 Beverly Heal thcare Tupel o 1901 Bri ar Ri dge Road Tupel o, Mi ssi ssi ppi 38804 Phone: 601-844-0675 Fax: 662-842-6838 Gary Stafford, Administrator Propri etary Medi cai d/Medi care Capaci ty: 120

Cedars Health Center 2800 West Main Street Tupelo, Mississippi 38801 Phone: 662-844-1441 Fax: 662-841-8769 Jane Lough, Administrator Non-profit Medicaid Capacity: 140

North Mississippi Medical Center Baldwyn Nursing Facility 739 4<sup>th</sup> Street South Baldwyn, Mississippi 38824 Phone: 662-365-4091 Fax: 662-365-4142 Mike Bass, Administrator Non-Profit Medicaid/Medicare Capacity: 107

## Leflore County

Golden Age Nursing Home
2901 Highway 82 East
Greenwood, Mississippi 38930
Phone: 662-453-6323
Fax: 662-455-9686
Thomas E. Hill, Jr., Administrator
Non-profit
Medicaid
Capacity: 180

Greenwood Health & Rehab. Center 907 Highway 82 West Greenwood, Mississippi 38930 Phone: 662-453-9173 Fax: 662-455-4933 Michael Baines, Administrator Proprietary Medicaid/Medicare Capacity: 110

Pemberton Manor Nursing Home 1600 West Claiborne Extended Greenwood, Mississippi 38930 Phone: 662-453-8140 Fax: 662-455-3973 Charles S. Small, Jr., Administrator Non-Profit Medicaid/Medicare Capacity: 120

#### Lincoln County

Beverly Heal thcare Brookhaven 519 Brookman Drive Brookhaven, Mississippi 39601 Phone: 601-833-2881 Fax: 601-833-2360 Carolyn Wilson, Administrator Proprietary Medicaid/Medicare Capacity: 58

Country Brook Living Center 525 Brookman Drive Brookhaven, Mississippi 39601 Phone: 601-833-2330 Fax: 601-835-2358 Cynthia B. Kelly, Administrator Proprietary Medicaid/Medicare Capacity: 121

Haven Hall Healthcare Center 101 Mills Street Brookhaven, Mississippi 39601 Phone: 601-833-5608 Fax: 601-833-5285 Joseph M. Cokely, Administrator Non-Profit Medicaid/Medicare Capacity: 81

Silver Cross Home
503 Silver Cross Drive
Brookhaven, Mississippi 39601
Phone: 601-833-2361
Fax: 601-833-3115
Gussie W. Ashley, Administrator
Non-profit
Medicaid/Medicare
Capacity: 60

#### Lowndes County

Aurora Australis Lodge 310 Emerald Drive Columbus, Mississippi 39702 Phone: 662-327-8021 Fax: 662-329-3088 Bettye Meadows, Administrator Proprietary Medicaid/Medicare Capacity: 120

Tri ni ty Heal thcare Center 230 Airline Road Columbus, Mississippi 39702 Phone: 662-327-9404 Fax: 662-328-1445 Chris Poole, Administrator Non-Profit Medicaid/Medicare Capacity: 60

Vi neyard Court Nursing Center 2002 5th Street North Columbus, Mississippi 39705 Phone: 662-328-1133 Fax: 662-328-0774 Mark S. Clay, Administrator Proprietary Medicaid/Medicare Capacity: 60

The Windsor Place Nursing and Rehab Center
81 Windsor Blvd.
Columbus, Mississippi 39702
Phone: 662-241-5518
Fax: 662-241-5590
Sherry E. Davis, Administrator
Medicaid/Medicare
Capacity: 60

### Madi son County

The Arbor Skilled Nursing Facility 600 South Pear Orchard Road Ridgeland, Mississippi 39157 Phone: 601-856-2205 Fax: 601-898-7801 Charlie R. Sinclair, Jr., Administrator Proprietary Capacity: 60 Non-participating

Highland Home
638 Highland Colony Parkway
Ridgeland, Mississippi 39157
Phone: 601-853-0415
Fax: 601-853-0515
Shirley J. Graham, Administrator
Proprietary
Non-participating
Capacity: 120
Increased from 60 1/18/02

Madi son County Nursi ng Home 1421 East Peace Street Canton, Mississippi 39046 Phone: 662-855-5760 Fax: 662-855-5781 Dani el Logan, Administrator Non-Profit Medicaid Capacity: 95 Increased from 66 9/04/02

St. Catherine's Village-Siena Center 200 Dominican Drive Madison, Mississippi 39110 Phone: 601-856-0100 Fax: 601-856-0109 Mary Margaret Judy, Administrator Non-Profit Non-Participating Capacity: 120 Willard F. Bond Home 7521 Old Canton Road

Madison, Mississippi 39110

Phone: 601-856-8041 Fax: 601-856-1270

Lucille H. Nichols, Administrator

Non-profit Medi cai d Capacity: 60

#### Marion County

Columbia Health & Rehab. Center 1506 North Main Street

Columbia, Mississippi 39429

Phone: 601-736-9557 Fax: 601-736-7523

Conni e Eubankds, Admi ni strator

Propri etary Medi cai d/Medi care Capacity: 119

The Grove Nursing Home

11 Pecan Drive

Columbia, Mississippi 39429

Phone: 601-736-4747 Fax: 601-736-4073

Jack Bradshaw, Administrator

Propri etary Medi cai d Capacity: 80

Increased from 73 4/11/02

The Myrtles Nursing Center 1018 Alberta Avenue

Columbia, Mississippi 39429

Phone: 601-731-1745 Fax: 601-736-3886

Jeanette M. Crain, Administrator

Propri etary

Medi cai d/Medi care

Capacity: 98

### Marshall County

Holly Springs Health & Rehab.

Center

960 Highway 4 East

Holly Springs, Mississippi 38635

Phone: 662-252-1141 Fax: 662-252-3439

James Freeman, Jr., Administrator

Propri etary

Medi cai d/Medi care Capacity: 120

### Monroe County

Beverly Heal thcare Amory 1215 Earl Frye Drive

38821

Amory, Mississippi Phone: 662-256-9344

Fax: 662-256-9991

Gerald C. Gary, Administrator

Propri etary Medi cai d/Medi care Capacity: 152

Increased from 130 4/01/02

Care Center of Aberdeen

505 Jackson Street

Aberdeen, Mississippi 39730

Phone: 662-369-6431

Kathy W. Comstock, Administrator

Propri etary Medi cai d/Medi care Capacity: 120

#### Montgomery County

Winona Manor Nursing Home

627 Middleton Road

Wi nona, Mi ssi ssi ppi 38967

Phone: 662-283-1260 Fax: 662-283-4704

Marvell Morgan, Administrator

Propri etary

Medi cai d/Medi care Capacity: 120

#### Neshoba County

Choctaw Residential Center
135 Hospital Circle
Philadelphia, Mississippi 39350
Phone: 601-656-2582
Fax: 601-656-0670
Judy I. Rudolph, Administrator
Proprietary
Medicaid
Capacity: 120

Hill top Manor, Inc.
101 Kirkland Street
Union, Mississippi 39365
Phone: 601-774-8233
Fax: 601-774-5177
Dewanda S. Page, Administrator
Proprietary
Medicaid/Medicare
Capacity: 60

Neshoba County Nursing Home 1001 Holland Avenue Philadelphia, Mississippi 39350 Phone: 601-663-1200 Fax: 601-663-1497 Lawrence C. Graeber, Administrator Public Medicaid/Medicare Capacity: 118

#### Newton County

Bedford Care Center of Newton 1009 South Main Street Newton, Mississippi 39345 Phone: 601-634-6601 Bobby Welborn, Administrator Proprietary Medicaid/Medicare Capacity: 120

#### Noxubee County

Noxubee County Nursing Home 606 North Jefferson Street Macon, Mississippi 39341 Phone: 662-726-2097 Arthur M. Nester, Administrator Public Medicaid Capacity: 60

### Oktibbeha County

Starkville Manor Nursing Home 1001 Hospital Road Starkville, Mississippi 39759 Phone: 662-323-6360 Fax: 662-323-4413 John C. Thomas, Administrator Proprietary Medicaid/Medicare Capacity: 119

#### Panola County

Beverly Healthcare of Batesville 154 Woodland Road Batesville, Mississippi 38606 Phone: 662-563-5636 Fax: 662-563-5815 Antionette Lambert, Administrator Proprietary Medicaid/Medicare Capacity: 130

Sardis Community Nursing Home 613 East Lee Street Sardis, Mississippi 38666 Phone: 662-487-2720 Fax: 662-487-0040 Brenda D. Riley, Administrator Non-profit Medicaid/Medicare Capacity: 60

#### Pearl River County

Pearl River County Nursing Home 305 West Moody Street Poplarville, Mississippi 39470 Phone: 601-795-4543 Fax: 601-795-9863 Dorothy C. Bilbo, Administrator Non-Profit Medicaid Capacity: 66 Pi cayune Conval escent Center 1620 Read Road Pi cayune, Mi ssi ssi ppi 39466 Phone: 601-798-1811

Keri H. Ladner, Administrator

Propri etary Medi cai d/Medi care Capacity: 120

### Perry County

Perry County Hospital Nursing Center 206 Bay Avenue P. O. Box 1620 Richton, Mississippi 39476 Phone: 601-788-2490 Lisa S. Haskins, Administrator Public Medi cai d/Medi care Capacity: 73

#### Pike County

Beverly Healthcare Southwest 415 Mari on Avenue McComb, Mississippi, 39648 601-684-8700 Phone: Fax: 601-249-2982 Johnnie Walters, Jr., Administrator Propri etary Medi cai d/Medi care Capacity: 140

Camellia Estates 1714 White Street McComb, Mississippi 39648 Phone: 601-250-0066 Fax: 601-250-0640 Jayne Robinson, Administrator Propri etary Capacity: 30

McComb Extended Care & Nursing Home 501 South Locust Street McComb, Mississippi 39648 Phone: 601-684-8111 Fax: 601-684-2881 Stacy Morgan, Administrator Propri etary Medi cai d/Medi care Capacity: 145

### Pontotoc County

Gracel ands Care Center of Pontotoc 278 Eight Street West Pontotoc, Mississippi 38863 Phone: 662-489-6411 Fax: 662-489-8498 Donna Stephens, Administrator Propri etary Medi cai d/Medi care Capacity: 60

Pontotoc Nursing Home 176 South Main Street P. O. Box 790 38863 Pontotoc, Mississippi Phone: 662-488-7640 Fax: 662-488-7675 Fred B. Hood, Administrator Propri etary Medi cai d/Medi care Capacity: 44

Sunshine Rest Home 1677 Highway 9 North Pontotoc, Mississippi 38863 Phone: 662-489-1189 Fax: 662-489-6634 James Westmorel and, Administrator Propri etary Medi cai d/Medi care Capacity: 60

#### Prentiss County

The Landmark Nursing & Rehab Center 100 Lauren Drive Booneville, Mississippi 38829 Phone: 662-720-0972 Fax: 662-720-0977 David Horn, Administrator Propri etary Capacity: 80 Li censed 7/01/02

Longwood Community Living Center

200 Long Street

Booneville, Mississippi 38829

Phone: 662-728-6234 Fax: 662-728-6944

Teresa W. Davis, Administrator

Propri etary Medi cai d/Medi care Capaci ty: 64

#### Quitman County

Quitman County Nursing Home 1350 Getwell Drive Marks, Mississippi 38646 Phone: 662-326-8031 Fax: 662-326-2717 Patricia A. Yates, R.N., Administrator Proprietary Medicaid Capacity: 60

#### Rankin County

Beverly Heal thcare Crossgate 355 Crossgates Boulevard Brandon, Mississippi 39042 Phone: 601-825-3192 Fax: 601-825-6398 Stephanie Burton, Administrator Proprietary Medicaid/Medicare Capacity: 230

Brandon Court Nursing Home 100 Burhman Road Brandon, Mississippi 39042 Phone: 601-664-2259 Fax: 601-664-2260 Clay Garcie, Administrator Proprietary Medicaid/Medicare Capacity: 100 Briar Hill Rest Home Inc.
1201 Gunter Road
Florence, Mississippi 39073
Phone: 601-939-6371
Fax: 601-939-9996
Barbara M. Bridges, Administrator
Proprietary
Medicaid
Capacity: 60

Jaquith Nursing Home -Jaquith Inn P.O. Box 7
Whitfield, Mississippi 39193
Phone: 601-351-8015
Fax: 601-351-8243
William Hood, II, Administrator
Non-Profit
Medicaid
Capacity: 87

Jaquith Nursing Home - Adams Inn Whitfield, Mississippi 39193 Phone: 601-351-8081 Fax: 601-351-8243 Gerald Reed, Administrator Public Medicaid Capacity: 59

Jaquith Nursing Home - Jefferson Inn Whitfield, Mississippi 39193 Phone: 601-351-8194 Fax: 601-351-8243 Doril Sanders, Administrator Non-Profit Medicaid Capacity: 86

Jaquith Nursing Home - Madison Inn Whitfield, Mississippi 39193 Phone: 601-351-8151 Fax: 601-351-8243 John Keith Grubbs, Administrator Non-Profit Medicaid Capacity: 85 Jaquith Nursing Home - Monroe Inn

Whitfield, Mississippi 39193

Phone: 601-351-8103 Fax: 601-351-8243

Jim Dedeaux, Administrator

Non-Profit Medi cai d Capacity: 88

Jaquith Nursing Home -Washington Inn

Whitfield, Mississippi 39193

Phone: 601-351-8275 Fax: 601-351-8243

Barry Armstrong, Administrator

Non-Profit Medi cai d Capacity: 74

## Scott County

Lackey Convalescent Home 266 First Avenue

Forest, Mississippi 39074

Phone: 601-469-3951 Fax: 601-469-3681

Donna G. Riser, Administrator

Public

Non-Parti ci pati ng

Capacity: 30

Miss. Care Center of Morton

96 Old Highway 80 East

Morton, Mississippi 39117

Phone: 601-732-6361 Fax: 601-732-2220

Garry H. Pace, Administrator

Propri etary

Medi cai d/Medi care Capacity: 120

# Sharkey County

Heritage Manor of Rolling Fork

431 West Race Street

P. O. Box 279

Rolling Fork, Mississippi 39159

Phone: 662-873-6218 Fax: 662-873-6050

Mena Duthu, Administrator

Public Leased Medi cai d/Medi care Capacity: 60

### Simpson County

Bedford Care Center of Mendenhall

925 West Mangum Avenue

Mendenhall, Mississippi 39114

Phone: 601-847-1311 Fax: 601-847-0857

Carolyn Davis, Administrator

Propri etary Medi cai d/Medi care Capacity: 60

Hillcrest Nursing Center 1401 First Avenue, N.E.

Magee, Mississippi 39111

Phone: 601-849-0384 Fax: 601-849-9327

Cherry L. Jones, Administrator

Propri etary Medi cai d/Medi care Capacity: 120

#### Smith County

Rolling Acres Retirement Center

309 Magnolia Drive

Raleigh, Mississippi 39153

Phone: 601-782-4244

Cleta Mullins, Administrator

Propri etary Medi cai d

Capacity: 121

#### Stone County

Azalea Gardens Nursing Center

530 Hall Street

Wiggins, Mississippi 39577

Phone: 601-928-5281

Joan E. Smith, Administrator

Non-Profit

Medi cai d/Medi care

Capacity: 149

#### Sunflower County

Beverly Healthcare Ruleville 800 Stansel Drive Ruleville, Mississippi 38771 Phone: 662-756-4361 Fax: 662-756-2788 Tina Washington Alexander, Administrator Proprietary Medicaid/Medicare Capacity: 109

Indianola Health & Rehab. Center 401 Highway 82 West Indianola, Mississippi 38751 Phone: 662-887-2682 Fax: 662-887-3817 Robin C. Skelton, Administrator Proprietary Medicaid/Medicare Capacity: 75

Walter B. Crook Nursing Facility 840 North Oak Avenue Ruleville, Mississippi 38771 Phone: 662-756-2711 Carolyn Wilson, Administrator Non-Profit Medicaid/Medicare Capacity: 52

### Tallahatchie County

Tallahatchie General Hospital

Extended Care Facility
201 South Market Street
P. O. Box 230
Charleston, Mississippi 38921
Phone: 662-647-5535
Fax: 662-647-3677
Bobby J. Brunson, Jr., Administrator
Public
Medicaid
Capacity: 68

### Tate County

Senatobia Convalescent Center 402 Getwell Drive Senatobia, Mississippi 38668 Phone: 662-562-5664 Fax: 662-562-0054 Thomas Hand, Administrator Proprietary Medicaid Capacity: 120

#### Tippah County

Beverly Heal thcare Ripley
101 Cunningham Street
Ripley, Mississippi 38663
Phone: 662-837-3011
John David Seay, Jr., Administrator
Proprietary
Medicaid/Medicare
Capacity: 140
Increased from 130 5/18/02

Rest Haven Nursing Home 103 Cunningham Drive Ripley, Mississippi 38663 Phone: 662-837-3062 Fax: 662-837-1395 Aileen Holt, Administrator Proprietary Medicaid/Medicare Capacity: 60

Ti ppah County Nursi ng Home 1005 Ci ty Avenue North Ri pl ey, Mi ssi ssi ppi 38663 Phone: 662-837-9221 Fax: 662-837-2110 Jerry Y. Green, Admi ni strator Non-Profi t Medi cai d/Medi care Capaci ty: 40

#### Ti shomi ngo County

Ti shomi ngo Communi ty Living Center 1410 West Qui tman Street P. O. Box 562 Iuka, Mississi ppi 38852 Phone: 662-423-3422 Fax: 662-423-5259 Pam Lovel ace, Administrator Proprietary Medicaid/Medicare Capacity: 73

Ti shomi ngo Manor Nursi ng Home 230 Khaki Street Luka, Missi ssi ppi 38852 Phone: 662-423-9112 Fax: 662-423-9121 Debra C. Estes, Administrator Propri etary Medi cai d/Medi care Capaci ty: 120

#### Tuni ca County

Tuni ca Conval escent Center 1024 Hi ghway 61 South Tuni ca, Mi ssi ssi ppi 38676 Phone: 662-363-3164 Fax: 662-363-4191 Barbara Lenard, Admi ni strator Propri etary Medi cai d Capaci ty: 60

## Uni on County

Gracel and Care Center of New Albany 118 South Glenfield Road New Albany, Mississippi 38652 Phone 662-534-9506 Fax: 662-534-2407 Karen L. Clayton, Administrator Proprietary Medicaid Capacity: 120

#### Walthall County

Beverly Heal thcare Tylertown 200 Medical Circle Tylertown, Mississippi 39667 Phone: 601-876-2107 Fax: 601-876-5990 Glenn A. Canty, Administrator Proprietary Medicaid/Medicare Capacity: 60

Billdora Nursing Home 314 Enoch Street Tylertown, Mississippi 39667 Phone: 601-876-2173 Fax: 601-876-4904 Sue Griffith, Administrator Proprietary Medicaid/Medicare Capacity: 77

#### Warren County

Heri tage House Nursing Center 3103 Wisconsin Avenue Vicksburg, Mississippi 39180 Phone: 601-638-1514 Fax: 601-638-8738 Robert Greer, Administrator Proprietary Medicaid/Medicare Capacity: 60

River Region Skilled Nursing Facility 1111 North Frontage Road Vicksburg, Mississippi 39180 Phone: 601-619-3290 Amy Ulery Brown, RN, NHA, Administrator Proprietary Medicare Capacity: 31 Shady Lawn Nursing Home 60 Shady Lawn Place Vicksburg, Mississippi

39180 Phone: 601-636-1448

601-636-8811

Starann H. MacDonald, Administrator

Propri etary

Medi cai d/Medi care Capacity: 100

Vicksburg Convalescent Home 1708 Cherry Street Vicksburg, Mississippi Phone: 601-638-3632 Frank D. Lamier, Administrator Propri etary Medi cai d/Medi care Capacity: 100

Vicksburg Trace Haven 2850 Porter's Chapel Road Vicksburg, Mississippi 39180 Phone: 601-638-9211 Fax: 601-636-4986 Peggy Mingee, Administrator Propri etary Medi cai d/Medi care Capacity: 120

## Washington County

Arnold Avenue Nursing Home 402 Arnold Avenue Greenville, Mississippi 38701 Phone: 662-332-0318 Di ane Oltremari, Administrator Non-Profit Medi cai d/Medi care Capaci ty: 60

Autumn Leaves Nursing Home 570 North Solomon Street Greenville, Mississippi 38703 Phone: 662-335-5863 Fax: 662-335-5874 Angelia Whittington, Administrator Non-profit Medi cai d/Medi care Capacity: 60

Legacy Manor Nursing & Rehab Center (Formerly Greenville Convalescent

1935 North Theobald Street Extended Greenville, Mississippi

Phone: 662-334-4501 Fax: 662-335-4989

Bonnie M. Hatten, Administrator

Propri etary Medi cai d/Medi care Capacity: 120

Miss. Care Center of Greenville 1221 East Union Street Greenville, Mississippi 38701

Phone: 662-335-5811 Fax: 662-332-2551

Tessa Cooper, Administrator

Propri etary Medi cai d/Medi care Capacity: 116

#### Wayne County

Pine View Health Care Center 1304 Walnut Street Waynesboro, Mississippi 39367 Phone: 601-735-9025 601-735-0813 Joan V. Stanford, Administrator Propri etary Medi cai d/Medi care Capacity: 90

#### Webster County

Beverly Heal thcare Eupora 200 Walnut Avenue Eupora, Mississippi 39744 Phone: 662-258-8293 Fax: 662-258-2345 Gerald C. Gary, Administrator Propri etary Medi cai d/Medi care Capacity: 119

Webster Health Services Inc. 500 Veterans Memorial Blvd. Eupora, Mississippi 39744

Phone: 662-258-6221 Fax: 662-258-9291

Harold H. Whitaker, Administrator

Non-Profit Medicaid Capacity: 36

#### Wilkinson County

Wilkinson County Nursing Center (Formerly Beverly Healthcare Center Centreville) 166 South Lafayette Street Centreville, Mississippi 39631 Phone: 601-645-5253 Fax: 601-645-6389 Hollis P. Day, Jr., Administrator Proprietary Medicaid/Medicare Capacity: 105

#### Winston County

Care Center of Louisville
543 East Main Street
P. O. Box 542
Louisville, Mississippi 39339
Phone: 662-773-8047
Fax: 662-773-2530
Bruce Stone, Administrator
Proprietary
Medicaid/Medicare
Capacity: 60

Winston County Nursing Home 562 East Main Street Louisville, Mississippi 39339 Phone: 662-773-6211 Fax: 662-773-6223 W. Dale Saulters, Administrator Non-profit Medicaid/Medicare Capacity: 120

### Yalobusha County

Yalobusha County Nursing Home 630 South Main Street Water Valley, Mississippi 38965 Phone: 662-473-1411 Fax: 662-473-4922 Chris Wall, Administrator Public Medicaid

#### Yazoo County

Capacity: 72

Martha Coker Convalescent Home 401 East Ninth Street Yazoo City, Mississippi 39194 Phone: 662-746-4621 Fax: 662-746-5709 Julie M. Hoffman, Administrator Non-Profit Non-Participating Capacity: 41

Yazoo City Health & Rehab. Center 925 Calhoun Avenue
Yazoo City, Mississippi 39194
Phone: 662-746-6651
Fax: 662-746-6090
Roy A. Dumas, Administrator
Proprietary
Medicaid/Medicare
Capacity: 180

#### Licensed ICF/MRs

#### Coahoma County

Delta Manor

701 Highway 322 West

Clarksdale, Mississippi 38614

Phone: 662-627-2212 Fax: 662-627-1727

Linda M. Brady, Administrator

Proprietary
Medicaid
Capacity: 1

Capacity: 132

#### Harrison County

South Mississippi Regional Center

1170 West Railroad Street

Long Beach, Mississippi 39560

Phone: 228-868-2923 Fax: 228-865-9364 Pamel a C. Baker, Ph. D.,

Administrator Public

Medi cai d

Capacity: 260

#### Jones County

Clover Circle ICF/MR Ellisville State School

1101 Hi ghway 11 South

Ellisville, Mississippi 39437

Phone: 601-477-9384, Ext. 294

Fax: 601-477-5700

James Walters, Administrator

Public Medicaid

Capacity: 172

Lakeview ICF/MR

Ellisville State School 1101 Highway 11 South

Ellisville, Mississippi 39437

Phone: 601-477-9384 Fax: 601-477-5700

Cynthia Cooley, Administrator

Public Medicaid

Capacity: 94

Meadow Manor ICF/MR Ellisville State School 1101 Highway 11 South

Ellisville, Mississippi 39437

Phone: 601-477-9384 Fax: 601-477-5700

Julia Sutherland, Administrator

Public Medicaid

Capacity: 138

Pecan Grove ICF/MR Ellisville State School 1101 Highway 11 South

Ellisville, Mississippi 39437

Phone: 601-477-9384 Fax: 601-477-5700

Willie Jefferson, Administrator

Public Medicaid

Capacity: 283

### Lafayette County

Woodlane ICF/MR

North Mississippi Regional Center

967 Regional Center Drive Oxford, Mississippi 38655

Phone: 662-234-1476 Fax: 662-234-1699

Carole B. Haney, Administrator

Public Medicaid Capacity: 430

### Lincoln County

Lincoln Residential Center

524 Brookman Drive

Brookhaven, Mississippi 39601

Phone: 601-835-1884 Fax: 601-833-0430 Charl yn Stafford Beeson,

Admi ni strator Propri etary Medi cai d

Capacity: 140

### Madi son County

Canton Manor
1145 East Ti sdal e Avenue
Canton, Mi ssi ssi ppi 39046
Phone: 662-859-6712
Fax: 662-859-2355
Margueri te Rufus, Admi ni strator
Propri etary
Medi cai d
Capaci ty: 132

#### Oktibbeha County

Rolling Hills Development Center 200 Womack Road Starkville, Mississippi 39759 Phone: 662-323-9183 Fax: 662-323-1089 Chuck Prestwood, Administrator Proprietary Medicaid Capacity: 140

#### Rankin County

Hudspeth Regional Center
Highway 475 South
P.O. Box 127-B
Whitfield, Mississippi 39193
Phone: 601-664-6000
John P. Lipscomb, Ph.D.,
Administrator
Non-Profit
Medicaid
Capacity: 395

### Simpson County

Millcreek, ICF/MR
900 First Avenue, Northeast
Magee, Mississippi 39111
Phone: 601-849-4221
Fax: 601-849-6427
Margaret F. Tedford, Administrator
Proprietary
Medicaid
Capacity: 125

W. L. Jaquith ICF/MR
Boswell Regional Center
1049 Highway 149
P. O. Box 128
Magee, Mississippi 39111
Phone: 601-867-5000
Fax: 601-849-2586
Bruce W. Womack, Administrator
Public
Medicaid
Capacity: 198

## Licensed Psychiatric Residential Facilities

### DeSoto County

Parkwood Behavioral Health System 8135 Goodman Road Olive Branch, Mississippi 38654 Phone: 662-895-4900 M. Andrew Mayo, Ph.D., Administrator Proprietary

Medicaid Capacity: 40

## Hinds County

Cares Center, Inc.
402 Wesley Avenue
Jackson, Mississippi 39202
Phone: 601-360-0583
Fax: 601-360-0585
Terry L. Hight, Ph. D., Administrator
Non-profit
Capacity: 30

### Pontotoc County

Millcreek of Pontotoc 1814 Highway 15 North Pontotoc, Mississippi 38863 Phone: 662-488-8878 Fax: 662-488-8767 Robert J. Smith, Administrator Capacity: 51 Increased from 48 2/27/02

### Simpson County

Millcreek Psychiatric Residential Treatment Facility 900 First Avenue, Northeast Magee, Mississippi 39111 Phone: 601-849-4221 Fax: 601-849-6427 Margaret F. Tedford, Administrator Proprietary Medicaid Capacity: 57 Increased from 55 11/07/02

#### Winston County

Diamond Grove Center
2311 Highway 15 South
Louisville, Mississippi 39339
Phone: 601-779-0119
Fax: 601-779-0126
Patrick R. Swoopes, Administrator
Non-Profit
Capacity: 30
Re-opened 10/01/02

#### Licensed Personal Care Homes

### Adams County

Arnold's Personal Care Home 722 North Rankin Street Natchez, Mississippi 39120 Phone: 601-442-7519 Rebecca N. Foreman, Administrator Proprietary Capacity: 15

Magnolia House Inc.
311 Highland Boulevard
Natchez, Mississippi 39120
Phone: 601-446-5097
Fax: 601-442-5930
Lisa Welsh, Administrator
Proprietary
Capacity: 40
Decreased from 53 11/12/02

Prosperity House 886 Kingston Road Natchez, Mississippi 39120 Phone: 601-442-6814 Fax: 601-304-0959 Vernadine Bradford, Administrator Proprietary Capacity: 12 Did not renew License

#### Alcorn County

Country Cottage Assisted Living 3002 North Polk
Corinth, Mississippi 38834
Phone: 662-287-7811
Pamel a Hatcher, Administrator
Proprietary
Capacity: 29

Dogwood Plantation of Corinth Assisted Living 1101 Levee Road Corinth, Mississippi 38834 Phone: 662-286-7021 Fax: 662-286-7074 DuJuana Frazier Thompson, Administrator Proprietary Capacity: 40 Increased from 24 8/28/02

#### Attala County

Atwood Personal Care Home I 406 North Jackson Street Kosciusko, Mississippi 39090 Phone: 662-289-2790 Mark P. Atwood, Administrator Proprietary Capacity: 9

Atwood Personal Care Home II 328 Goodman Street Kosciusko, Mississippi 39090 Phone: 662-289-2547 Fax: 662-289-3334 Mark P. Atwood, Administrator Proprietary Capacity: 22

### Benton County

Oak Hill Personal Care Home 16035 Boundary Drive Ashland, Mississippi 38603 Phone: 662-224-8152 Doris K. Hopkins, Administrator Proprietary Capacity: 46

#### Bolivar County

Cornerstone Personal Care Home 102 East McWilliams Street P. O. Box 126 Winstonville, Mississippi 38781 Phone: 662-741-2703 Charline Brandon, R. N., Administrator Non-profit Capacity: 16

Indywood Estate
218 Ronaldman Road
Cleveland, Mississippi 38732
Phone: 662-843-7885
Fax: 662-843-7985
Shirley Edmondson, Administrator
Proprietary
Capacity: 38
Licensed 9/23/02

Lawson Personal Care Home 407 Old Highway 61 Shaw, Mississippi 38773 Phone: 662-754-3278 Helen F. Lawson, Administrator Proprietary Capacity: 13

## Cal houn County

Bruce Nursing Home 176 Highway 9 North Bruce, Mississippi 38915 Phone: 662-412-5100 Fax: 662-412-5122 Maurice B. Martin, Administrator Public Leased Capacity: 20

#### Chickasaw County

Langford's Magnolia Personal Care Home 127 Country Road 31 Houston, Mississippi 38851 Phone: 662-456-9400 Fax: 662-628-4018 Nancy A. Langford, Administrator Proprietary Capacity: 20

### Clarke County

Gol den Meadow Specialty Care 4043 Country Road 110
Shubuta, Mississippi 39355
Phone: 601-735-2643
Fax: 601-735-5180
G. Keith Winters, Administrator Proprietary
Capacity: 20
Decreased from 23 beds 4/01/02

H. C. Watkins Memorial Hospital
Personal Care Home
605 South Archusa Avenue
Quitman, Mississippi 39355
Phone: 601-776-6925
Fred A. Truesdale, Jr.,
Administrator
Non-Profit
Capacity: 3

#### Clay County

Fondern's Personal Care Home 20016 Dill Road Pheba, Mississippi 39755 Phone: 662-494-7119 Betty Fondern-Phelps, Administrator Proprietary Capacity: 7

Waverly Care Home 315 West Broad Street West Point, Mississippi 39773 Phone: 662-494-0074 Fax: 662-494-7189 Robin B. Foster, Administrator Proprietary Capacity: 21

#### Coahoma County

Flowers Glen Personal Care
1251 Lee Drive
Clarksdale, Mississippi 38614
Phone: 662-627-2222
Fax: 662-627-1703
William F. Lewis, Administrator
Non-profit
Capacity: 24

### Covington County

Covington Ridge Retirement Personal Care Home

100 Covington Ridge Place #30 Collins, Mississippi 39428

Phone: 601-765-1100 Fax: 601-765-1101

Kevin Cooksey, Administrator

Proprietary Capacity: 29

#### DeSoto County

Hermi tage Gardens of Southaven 108 Clarington Drive Southaven, Mississippi 38671

Phone: 662-349-9350

Tammie Fitts, Administrator

Capacity: 66

Increased from 60 10/01/02

Wesley Meadows Personal Care Center Retirement Community

1325 McIngvale Road

Hernando, Mississippi 38632

Phone: 662-429-2070 Fax: 662-429-2496

Lila Joy Allen, Administrator

Non-Profit Capacity: 30

## Forrest County

Country Comfort 330 Pop Runnels Road Petal, Mississippi 39465 Phone: 601-545-7603 Fax: 601-583-4032

Doye L. Rushing, Administrator

Proprietary Capacity: 24 Licensed 4/02/02

Decreased to 12 beds 4/01/03

Hartford Place Personal Care 705 Hall Avenue

Hattiesburg, Mississippi 39401

Phone: 601-545-8333 Fax: 601-545-8399

Gary H. McMahan, Administrator

Propri etary Capaci ty: 20 Jamison Personal Care Home 515 James Street

Petal, Mississippi 39465 Phone: 601-583-4040

Pauline Jamison, Administrator

Public

Capacity: 10

Loyal ton of Hatti esburg 103 Fox Chase Dri ve

Hatti esburg, Mississi ppi 39402

Phone: 601-271-2177 Fax: 601-271-2411

Annette Wiley, Administrator

Proprietary Capacity: 83

Pine Meadow Alzheimer Special Care Center

107 Fox Chase Drive

Hattiesburg, Mississippi 39402

Phone: 601-271-8480 Fax: 601-271-2510

Deborah King, Administrator

Proprietary Capacity: 56

TLC Personal Care Home 121 College Street

Hattiesburg, Mississippi 39401

Phone: 601-582-0006

Randall Williams, Administrator

Proprietary Capacity: 14 Closed

## George County

Benndale Personal Care Home 118 Golden Years Drive

Lucedal e, Mississippi 39452

Phone: 601-945-5100

Juani ta Marre Casey, Administrator

Proprietary Capacity: 11 George County Retirement Center (Formerly Golden Age Home) 578 Park Street Lucedale, Mississippi 39452 Phone: 601-947-2152 Mary E. Banks, Administrator Public Leased Capacity: 10

Ramsey Springs Village 258 Vestry Road Perkinston, Mississippi 39573 Phone: 601-945-2862 Bronlyn Parker, Administrator Capacity: 20 Decreased from 31 beds 4/01/02

Silvercrest Adult Care 1272 Highway 98 West Lucedale, Mississippi 39452 Phone: 601-947-9312 Proprietary Donald Perkins, Administrator Capacity: 9

Smi th Manor 15255 Highway 613 Lucedale, Mississippi 39452 Phone: 601-947-7796 Mark Smith, Administrator Proprietary Capacity: 14 Increased from 9 beds 6/19/02

### Grenada County

Gracel and of Grenada, Inc. 1855 Hill Drive Grenada, Mississippi 38901 Phone: 662-226-8556 Fax: 662-229-0556 Becky C. Adams, Administrator Proprietary Capacity: 36 Gracel and of Grenada North
21 Rosemont Drive
Grenada, Mississippi 38901
Phone: 662-226-3363
Fax: 662-226-5406
Glenda Gale Steed, Administrator
Proprietary
Capacity: 32
Decreased from 36 12/31/02

Stanford House Personal Care, Inc. 759 Hickory Drive Grenada, Mississippi 38901 Phone: 662-226-2493 Jane P. Stanford, Administrator Proprietary Capacity: 7

#### Hancock County

Dunbar Village Courtyard
725 Dunbar Avenue
Bay St. Louis, Mississippi 39520
Phone: 228-466-3099
Fax: 228-466-3994
Jill Mack, Administrator
Proprietary
Capacity: 24
Decreased from 35 11/01/02

Woodland Village Nursing Center 5427 Gex Road
Diamondhead, Mississippi 39525
Phone: 228-255-4832
Fax: 228-255-4833
Rhett Plauche, Administrator
Proprietary
Capacity: 2
Licensed 6/01/02

#### Harrison County

Al pha Personal Care Home 2521 21st Avenue Gulfport, Mississippi 39501 Phone: 228-864-0580 Kellie Compton, Administrator Proprietary Capacity: 14 Chapman Oaks, Inc.
210 Roberts Street
Long Beach, Mississippi 39560
Phone: 228-868-7199
Fax: 228-868-9977
Brenda Chapman, Administrator
Non-Profit
Capacity: 15

Connecting Hearts
16116 Vick Road
Gulfport, Mississippi 39503
Phone: 228-831-4242
Fax: 228-835-5195
Neil Orr, Administrator
Proprietary
Capacity: 10
Increased from 8

Lakeview Nursing Center 16411 Robinson Road Gulfport, Mississippi 39503 Phone: 228-831-3001 Fax: 228-831-0408 Roxann R. Davidson, Administrator Proprietary Capacity: 10 Licensed 10/11/02

Loyalton of Biloxi 2120 Enterprise Drive Biloxi, Mississippi 39530 Phone: 228-388-0946 Fax: 228-388-8951 Nancy Hayden, Administrator Proprietary Capacity: 105 Increased from 83 2/18/03

Seashore Personal Care Center 1450 Beach Boulevard Biloxi, Mississippi 39530 Phone: 228-435-3860 Fax: 228-435-9957 Mike Mahan, Administrator Non-profit Capacity: 50

Southern Heritage Personal Care Home 13251 Highway 15 North Biloxi, Mississippi 39532 Phone: 228-396-1188 Fax: 228-396-0905 Gaye Stokes, Administrator Proprietary Capacity: 11 Licensed 4/01/02

Twin Oaks @ Pass Christian
410 St. Louis Street
Pass Christian, Mississippi 39571
Phone: 228-452-1448
Fax: 228-452-1474
Patricia Clendenin-McPeek,
Administrator
Proprietary
Capacity: 61

Westchester Personal Care Home 305 Church Avenue Long Beach, Mississippi 39560 Phone: 228-863-4337 Fax: 228-863-5280 Rebecca Kay DeFraites, Administrator Public Capacity: 23

### Hinds County

Alpha & Omega Personal Care Home 131 South Prentiss Street Jackson, Mississippi 39203 Phone: 601-354-0783 Rev. Myrtle McAllister, Administrator Non-Profit Capacity: 13

Ammons Personal Care Home 538 Earl Street Jackson, Mississippi 39204 Phone: 601-969-9531 Viola F. Ammons, Administrator Non-profit Capacity: 8 Autumn Light Inc.
1458 Moncure Marble Road
Terry, Mississippi 39170
Phone: 601-878-9684
Jerome Talbert, Administrator
Non-Profit
Capacity: 23

Burns Assisted Living 532 Burns Street Jackson, Mississippi 39203 Barbara Spencer, Administrator Phone: 601-355-9209 Proprietary Capacity: 22

Catherine's Personal Care Home 852 Crawford Street Jackson, Mississippi 39203 Catherine Taylor, Administrator Phone: 601-968-9977 Proprietary Capacity: 6

Central Mississippi Personal Care Home 915 Hunt Street Jackson, Mississippi 39203 Phone: 601-355-8076 Fax: 601-969-9794 Alisa Q. Brown, Administrator Non-Profit Capacity: 13

Community Welfare and Health Center 1208 Wiggins Street Jackson, Mississippi 39203 Phone: 601-352-4721 Ruth E. Davis, Administrator Non-Profit Capacity: 14

El dercare Personal Care Home 232 Moss Avenue Jackson, Mississippi 39209 Phone: 601-969-2273 LaFrances Evans, Administrator Non-Profit Capacity: 11 Erie Personal Care Home 606 Erie Street Jackson, Mississippi 39203 Phone: 601-948-6862 Laura Lee Henry, Administrator Non-Profit Capacity: 5

Gena's Four Season's Personal Care Home 103 Jackson Street Edwards, Mississippi 39066 Phone: 601-852-9300 Di ane Wheaton, Administrator Capacity: 8

Hope Personal Care Home 2227 Old Vicksburg Road Clinton, Mississippi 39056 Phone: 601-924-2236 Fax: 601-924-2212 Teddy Ogiamien, Administrator Proprietary Capacity: 18

Izora's Personal Care Home 430 Earle Street Jackson, Mississippi 39203 Phone: 601-352-6161 Eula Warner, Administrator Non-Profit Capacity: 12

Lou's Personal Care Home 551 Earle Street Jackson, Mississippi 39203 Phone: 601-353-1144 Ester R. Stapleton, Administrator Non-Profit Capacity: 6

McAllister's Personal Care Home 425 Earle Street Jackson, Mississippi 39209 Phone: 601-354-2171 Rev. Myrtle McAllister, Administrator Non-Profit Capacity: 11 Myles Retirement home for the Golden Age 5911 Holmes Street Jackson, Mississippi 39213 Phone: 601-956-4185

Fax: 601-956-4314

Bennie Mae Johnson, Administrator

Publ i c

Capacity: 43

North Grove Personal Care Home 641 Flag Chapel Road Jackson, Mississippi 39209 Phone: 601-922-2008 Fax: 601-922-5033 Joann Robinson, Administrator Non-Profit Capacity: 34

Parker's Personal Care Home 532 Earle Street Jackson, Mississippi 39203 Phone: 601-355-2030 Ruby T. Parker, Administrator Non-Profit Capacity: 16

Peach Orchard 4560 Methodist Home Road Jackson, Mississippi 39213 Phone: 601-366-2659 Barbara Spencer, Administrator Proprietary Capacity: 29

Pope Personal Care Home 4314 Sunset Drive Jackson, Mississippi 39213 Phone: 601-982-4012 Linda R. Pope, Administrator Non-profit Capacity: 6

Ramsey's Personal Care Home 438 Earle Street Jackson, Mississippi 39203 Phone: 601-949-3935 Richard Ramsey, Administrator Proprietary Capacity: 12 Riggs Manor Retirement Community 2300 Seven Springs Road Raymond, Mississippi 39154 Phone: 601-857-5011 Fax: 601-857-8131 Kay Higginbotham, Administrator Non-Profit Capacity: 32

St. David's Personal Care Home 714 Rose Street Jackson, Mississippi 39203 Phone: 601-354-0690 Joyce Morgan, Administrator Proprietary Capacity: 8

Strickland's Personal Care Home 516 Melba Street Jackson, Mississippi 39203 Phone: 601-944-1208 Christina Strickland, Administrator Proprietary Capacity: 6

T's Personal Care Home 3651 Mosley Avenue Jackson, Mississippi 39206 Phone: 601-366-6484 Mary E. Tillman, Administrator Non-profit Capacity: 10

Trace Point Assisted Living 501 East Northside Drive Clinton, Mississippi 39056 Phone: 601-926-1224 Fax: 601-926-2040 Mike Davis, Administrator Proprietary Capacity: 88

Wells Personal Care Home 2403 Rutledge Avenue Jackson, Mississippi 39213 Phone: 601-981-3356 Eddie Wells, Administrator Proprietary Capacity: 5

#### Itawamba County

Country Wood Plantation 145 Watson Drive Mantachie, Mississippi 38855 Phone: 662-282-7808 Fax: 662-282-7738 Jimmy Young, Administrator Proprietary Capacity: 16

Dogwood Plantation of Fulton 201 West Pierce Town Road Fulton, Mississippi 38843 Phone: 662-862-6120 Greg K. McKissick, Administrator Proprietary Capacity: 24

Phillips Personal Care Home 1207 Sandlin Road Fulton, Mississippi 38843 Phone: 662-862-2665 Proprietary Capacity: 14

### Jackson County

Alternative Personal Care Home 6816 Washington Avenue Ocean Springs, Mississippi 39564 Phone: 228-872-7022 Lynda G. Austin, Administrator Proprietary Capacity: 12

Dorcester Arms, Inc.
2820 Government Street
Ocean Springs, Mississippi 39564
Phone: 228-875-0668
Fax: 228-875-6902
Sonia R. Johnson, Administrator
Proprietary
Capacity: 34

The Gardens at Bay Towers 1203 Market Street Pascagoula, Mississippi 39567 Phone: 228-762-4881 Fax: 228-762-4843 Terrie L. Gore, Administrator Proprietary Capacity: 48

The Gardens of Hurley 21701 County Home Road Moss Point, Mississippi 39562 Phone: 228-588-6227 Thomas Miller, Administrator Non-Profit Capacity: 20 Closed

The Gardens at Ocean Springs 1260 Ocean Springs Road Ocean Springs, Mississippi 39564 Phone: 228-818-0650 Fax: 228-818-4856 Swayze Collier Administrator Proprietary Capacity: 25 Decreased from 36 4/1/02

Gautier Personal Care Home, Inc. 330 Highway 90 Gautier, Mississippi 39553 Phone: 228-497-6338 Polly D. Bridges, Administrator Proprietary Capacity: 20 Decreased from 39 8/19/02

Maj esti c Personal Care Home, Inc. 2821 Ingalls Avenue Pascagoula, Mississippi 39567 Phone: 228-762-8866 Fax: 228-762-4499 Cynthia Long Evans, R.N., Administrator Proprietary Capacity: 20 Restoration Adult Extended Care 2803 Criswell Avenue Pascagoula, Mississippi 39567 Phone: 228-762-7280 Nettie Johnson, Administrator Non-profit Capacity: 11

Settlers Point 13625 Wilfred Seymour Road Ocean Springs, Mississippi 39565 Phone: 228-872-1746 Margaret Kellum, Administrator Proprietary Capacity: 10

#### Jones County

Cottonwood Manor, Inc.
3147 Old Amy Road
Laurel, Mississippi 39443
Phone: 601-425-0095
Fax: 601-425-9902
Paulette Butler, Administrator
Proprietary
Capacity: 24

Extra Care
354 Tral Road
Laurel, Mississippi 39440
Phone: 601-425-5599
Yvonne Jenkins, Administrator
Public
Capacity: 12
Licensed 7/8/02

Magnolia Gardens Assisted Living 91 Atwood Road Seminary, Mississippi 39479 Phone: 601-752-2729 Fax: 601-752-5192 Deborah D. Bonoit, Administrator Proprietary Capacity: 13 Increased from 12 6/19/02 Northview Care Center (Formerly Northview Villa Personal Care) 625 Northview Drive Laurel, Mississippi 39440 Phone: 601-426-3782 Fax: 601-426-2457 R. G. Hancock, Administrator Proprietary Capacity: 54

Pillars of Laurel 945 West Drive Laurel, Mississippi 39440 Phone: 601-649-6660 Fax: 601-428-4685 John L. Crumpton, Administrator Proprietary Capacity: 52

Stat Manor Personal Care 806 South 16th Avenue Laurel, Mississippi 39440 Phone: 601-649-7453 Barbara J. Hurst, Administrator Proprietary Capacity: 9 Closed 2002

### Lafayette County

Azalea Villas 100 Azalea Drive Oxford, Mississippi 38655 Phone: 662-234-9600 Fax: 662-234-9670 Anthony B. Wilson, Administrator Proprietary Capacity: 24

Hermi tage Gardens of Oxford 1488 Bel k Bl vd. Oxford, Mississippi 38655 Phone: 662-234-8244 Fax: 662-236-3043 Bonnie Stevens, Administrator Proprietary Capacity: 60 Decreased from 66 beds

#### Lamar County

Magnolia Place 4901 Highway 589

Sumrall, Mississippi 39482

Phone: 601-758-0600

Kevnin Cooksey, Administrator

Profit

Capacity: 15

Windham House of Hattiesburg 37 Hillcrest Drive Hattiesburg, Mississippi 39402 Phone: 601-264-0058 Fax: 601-264-7329 Ann Jackson, Administrator Proprietary Capacity: 37

#### Lauderdal e County

Capacity: 60

Al dersgate Personal Care Home 6600 Poplar Springs Drive Meridian, Mississippi 39305 Phone: 601-485-9484 Fax: 601-482-5567 Lawona Broadfoot, Administrator Non-Profit

McCoy Personal Care Home 919 35th Avenue Meridian, Mississippi 39301 Phone: 601-693-4104 Mary Cleo McCoy, Administrator Non-Profit Capacity: 15

Silverleaf Manor 4555 35<sup>th</sup> Avenue Meridian, Mississippi 39305 Phone: 601-483-4566 Fax: 601-483-1447 Dotti Briggs, Administrator Proprietary Capacity: 80

### Lawrence County

Heritage Manor Personal Care Home 2051 Ferguson Mill Road Silver Creek, Mississippi 39663 Phone: 601-886-7251 Fax: 601-886-9990 Carroll Ann Hudspeth, Administrator Proprietary Capacity: 12

### Leake County

Madden Memori es Personal Care Home 240 Thaggard Road Madden, Mississippi 39109 Phone: 601-298-1000 Patsy Green, Administrator Proprietary Capacity: 12 Closed

#### Lee County

Avonlea Assisted Living & Retirement Community
2429 Lawndale Drive
Tupelo, Mississippi 38801
Phone: 662-840-6163
Fax: 662-842-4742
Kenneth A. Long, Administrator
Proprietary
Capacity: 56

Dogwood Plantation #1
200 Knight Drive
Saltillo, Mississippi 38866
Phone: 662-869-7009
Fax: 662-869-1016
Greg K. McKissick, Administrator
Proprietary
Capacity: 24

Dogwood Plantation #2
196 Knight Drive
Saltillo, Mississippi 38866
Phone: 662-869-7009
Fax: 662-869-1016
Greg K. McKissick, Administrator
Proprietary
Capacity: 24

Dogwood Plantation #3
196-A Knight Drive
Saltillo, Mississippi 38866
Phone: 662-869-7009
Fax: 662-869-1016
Greg K. McKissick, Administrator
Proprietary
Capacity: 24

Family Estates Personal Care Home 2847 Highway 178 East Tupelo, Mississippi 38804 Phone: 662-841-0102 Anna L. Yancey, Administrator Non-Profit Capacity: 10

Mitchell Center Personal Care Home 2800 West Main Street Tupelo, Mississippi 38801 Phone: 662-842-8555 Fax: 662-841-9516 Mindy Cool Hughes, Administrator Non-Profit Capacity: 60

Riverbirch Residence 2554 Main Street P.O. Box 159 Plantersville, Mississippi 38862 Phone: 662-844-3451 Fax: 662-844-3484 Robert J. Lemmons, Administrator Proprietary Capacity: 25 Increased from 15 beds 12/19/02

Rosewood Personal Care Home 2441 McCullough Blvd. Belden, Mississippi 38826 Phone: 662-844-5856 Fax: 662-620-4700 Marilyn B. Hicks, Administrator Proprietary Capacity: 75 Samaritan Garden Personal Care Home 2603 South Gloster Street Tupelo, Mississippi 38804 Phone: 662-566-9974 Fax: 662-566-9921 Lisa L. Pulliman, Administrator Public Capacity: 32 Increased from 30 10/25/02

#### Leflore County

Indywood Glen
1416 Erie Street
Greenwood, Mississippi 38930
Phone: 662-455-3878
Fax: 662-455-6171
Elea Grimmett, Administrator
Proprietary
Capacity: 40
Increased from 38 4/01/02

#### Lincoln County

Haven Hall Personal Care Home 101 Mills Street Brookhaven, Mississippi 39601 Phone: 601-833-5608 Fax: 601-833-5285 Joseph M. Cokely, Administrator Non-profit Capacity: 15

New Dawn Retirement Center 3987 Silverton Trial SE Ruth, Mississippi 39662 Phone: 662-823-4020 Elaine Davis, Administrator Proprietary Capacity: 8

Sereni ty Personal Care Home 1519 East Lincoln Road SE Brookhaven, Mississippi 39601 Phone: 601-833-5072 Fax: 601-833-6183 Carolyn A. Crump, Administrator Proprietary Capacity: 9 Shady Oaks Personal Care Home 617 North Whitworth Avenue Brookhaven, Mississippi 39601 Phone: 601-835-1366 Bobbie D. Boyd, Administrator Proprietary Capacity: 10

### Lowndes County

The Arrington
(Formerly Home Place-The Arrington)
234 Windsor Blvd.
Columbus, Mississippi 39702
Phone: 662-241-0001
Fax: 662-241-0091
Sara Ann Lawrence, Administrator
Proprietary
Capacity: 42
Increased to 55 beds 4/01/02

Cherubs Personal Care Home 289 Sanders Mill Road Steens, Mississippi 39766 Phone: 662-356-4227 Fax: 662-329-5240 Bonny York, Administrator Public Capacity: 13 Increased from 10 4/1/02

Collegeview Personal Care Home 1323 College Street Columbus, Mississippi 39701 Phone: 662-327-9463 Carolyn P. Reed, Administrator Proprietary Capacity: 6

Gol den Age Care Home 2566 Tri ni ty Road Crawford, Mississippi 39743 Phone: 662-327-6340 Silva Graber, Administrator Proprietary Capacity: 9 Homeplace of Columbus 2082 Yorkville Road East Columbus, Mississippi 39702 Phone: 662-329-2772 Fax: 662-329-2889 Carol Banks, Administrator Proprietary Capacity: 60

Lakewood Personal Care
641 Pennington Lake Road
Columbus, Mississippi 39705
Phone: 662-329-5227
Betty Dowdle, Administrator
Proprietary
Capacity: 7

Newell Personal Care 200 Molly Lane Columbus, Mississippi 39702 Phone: 662-328-4214 Sharon Newell, Administrator Proprietary Capacity: 16

Trinity Personal Care Center 250 Airline Road Columbus, Mississippi 39702 Phone: 662-327-6795 Fax: 662-327-3039 Stanley C. Maynard, Administrator Non-Profit Capacity: 62

#### Madi son County

Chateau Ridgeland Retirement Residence 745 South Pear Orchard Road Ridgeland, Mississippi 39157 Phone: 601-956-1331 Earl Kessler, Administrator Proprietary Capacity: 45 Did not renew License Christian Care Assisted Living Center 399 Cauthen Street

Canton, Mississippi 39046

Phone: 601-859-8414

Mail: 4772 Village Drive

Jackson, Mississippi 39201

Gladys F. Johnson, Ph. D.,

Administrator Non-Profit Capacity: 31

Old Ladies Home 7521 Old Canton Road Madison, Mississippi 39110 Phone: 601-856-1085

Fax: 601-856-1270 J. Anne Thompson, Administrator

Non-Profit Capacity: 20

Capacity: 61

The Orchard Personal Care Home 600 South Pear Orchard Road Ridgel and, Mississippi 39157 Phone: 601-856-2205 Fax: 601-856-8905 Sandra Garvin, Administrator Proprietary

Ridgeland Point Assisted Living 410 Orchard Park Ridgeland, Mississippi 39157

Phone: 601-957-0727 Fax: 601-957-0756

Julia Edwards, Administrator

Public

Capacity: 100

St. Catherine's Village/Campbell Cove

200 Dominican Drive

Madi son, Mi ssi ssi ppi 39110

Phone: 601-856-0100 Fax: 601-856-0109

Mary Margaret Judy, Administrator

Non-Profit Capacity: 36 St. Catherine's Village/Marian Hall

200 Dominican Drive

Madison, Mississippi 39110

Phone: 601-856-0100 Fax: 601-856-0109

Mary Margaret Judy, Administrator

Non-profit Capacity: 60

Seasons

1421 East Peace Street Canton, Mississippi 39046

Phone: 601-855-5760 Fax: 601-855-5781

Daniel Logan, Administrator

Non-profit Capacity: 10

Decreased from 34 9/10/02

### Marion County

Bar-Sel Personal Care Home 608 Branton Avenue Columbia, Mississippi 39429

Phone: 601-736-7355 Jo Selman, Administrator

Non-Profit Capacity: 11

Sandy Hook Estate, Inc. 1403 Hi ghway 35 South

Sandy Hook, Mississippi 39478

Phone: 601-731-2273 Fax 601-736-0944 Propri etary Capaci ty: 14

Star B. Rest Personal Care Home

101 Ward Loop

Columbia, Mississippi 39429

Phone: 601-736-3262

Jimmie D. Breakfield, Administrator

Proprietary Capacity: 23

#### Marshall County

Christopher's Personal Care Home 885 Highway 178 East

Holly Springs, Mississippi 38635

Phone: 662-551-1122 Fax: 662-551-1635

Gail M. Houck, Administrator

Proprietary Capacity: 46

### Monroe County

Garden Suites Assisted Living 400 South Chestnut Street Aberdeen, Mississippi 39730

Phone: 662-369-2455 Fax: 662-369-7998

Tom Allmond, Administrator

Non-Profit Capacity: 22

Monroe County Rest Home 50051 County Home Road Aberdeen, Mississippi 39730

Phone: 662-369-4485

Barbara E. Mabry, Administrator

Non-Profit Capacity: 12

Oak Tree Plantation 60139 Cotton Gin Port Road Amory, Mississippi 38821 Phone: 662-256-8406

Judith L. Sanders, Administrator

Proprietary Capacity: 34

Pillars of Aberdeen 502 Jackson Street

Aberdeen, Mississippi 39730

Phone: 662-369-3000 Fax: 662-369-3518

Joyce Kelly, Administrator

Proprietary Capacity: 73

### Neshoba County

Beehive Home of Philadelphia

708 Columbus Avenue

Philadelphia, Mississippi 39350

Phone: 601-656-0220

John M. Mayfield, Administrator

Publ i c

Capaci ty: 12 Li censed: 9/27/02

Neshoba County Nursing Home Personal

Care

1001 Holland Avenue

Philadel phia, Mississippi 39350

Phone: 601-663-1200 Fax: 601-663-1497

Lawrence C. Graeber, Administrator

Public Capacity: 2

. 3

## Newton County

Magnolia Regional Personal Care

Home

606 East Jackson Road Uni on, Mississippi 39365

Phone: 601-774-9961

Hilda Brantely, Administrator

Proprietary Capacity: 14

Magnolia South Personal Care Home

19740 Highway 489

Uni on, Mississippi 39365

Phone: 601-774-9330

Hilda Brantley, Administrator

Proprietary Capacity: 18

Okahatta Care Center

786 Chapel Hill Road

Decatur, Mississippi 39327

Phone: 601-635-2984 Fax: 601-635-2714

Rosemary G. Jones, Administrator

Public

Capacity: 12 Licensed: 6/04/02 Woodland Court Personal Care 260 Northside Drive Newton, Mississippi 39345 Phone: 601-683-2330 Fax: 601-683-3043

Paulette Butler, MD, Administrator

Proprietary Capacity: 24

#### Noxubee County

Brooksville Assisted Living Home 355 North Pine Street
Brooksville, Mississippi 39739
Phone: 662-738-4866
Fax: 662-738-4966
Victor L. Kehn, Administrator
Proprietary
Capacity: 10

Elderly Care Center, Inc.
496 Magnolia Drive
Macon, Mississippi 39341
Phone: 662-726-2630
Fax: 662-726-2229
Carol Pruitt, Administrator
Proprietary
Capacity: 15

#### Oktibbeha County

Cantrell's Personal Care Home 1279 Highway 12 West Starkville, Mississippi 39759 Phone: 662-323-5948 Vicki Cantrell Rushing, Administrator Proprietary Capacity: 15

O'Brian's Personal Care Home 1357 Old West Point Road Starkville, Mississippi 39759 Phone: 662-323-1571 Fax: 662-323-6803 George O'Brian, Administrator Proprietary Capacity: 12 Closed 12/31/02 O'Brian Personal Care Home East 1587 Old Highway 82 East Starkeville, Mississippi 39579 Phone: 662-323-5876 Fax: 662-323-6803 Public Leased Capacity: 22

Scribners Personal Care Home 114 North Montgomery Street Starkville, Mississippi 39759 Phone: 662-323-4617 Betty Lyle, Administrator Proprietary Capacity: 18

#### Panol a County

Fairfield of Batesville 640 Keating Road P.O. Box 1632 Batesville, Mississippi 38606 Phone: 662-563-2345 Fax: 662-563-5678 Sandra B. Cobb, Administrator Proprietary Capacity: 46 Increased from 32 12/18/02

### Pearl River County

Magnolia Personal Care Home 174 Cliff Mitchell Road Picayune, Mississippi 39466 Phone: 601-798-4007 Fax: 601-798-9306 James H. Alison, Administrator Proprietary Capacity: 78

New Country Living Personal Care Home 258 George Ford Road Carriere, Mississippi 39426 Phone: 601-798-5673 Fax: 601-749-9018 Marion Carolyn Fletcher, Administrator Proprietary Capacity: 14 Our Place Personal Care Home 27 Alsobrooks Road Picayune, Mississippi 39466 Phone: 601-799-3303 Carolyn Blythe, Administrator Proprietary Capacity: 12

Our Place II 2501 Highway 43 South Picayune, Mississippi 39466 Phone: 601-749-9596 Suzanne Cooper, Administrator Proprietary Capacity: 9

Shady Oaks of Carriere 83 White Chapel Road Carriere, Mississippi 39426 Phone: 601-798-0207 Frank Duncan, Administrator Proprietary Capacity: 11

Southern Pines Assisted Care Living 340 Sycamore Road Carriere, Mississippi 39426 Phone: 601-798-9969 Fax: 601-798-2259 Betty Fletcher, Administrator Proprietary Capacity: 20

### Perry County

367 Corinth Church Road Petal, Mississippi 39465 Phone: 601-545-9545 Robert Lee Friend, Administrator Non-Profit Capacity: 10

Friend's Personal Care Home

### Pi ke County

Aston Court Retirement Community 222 Aston Avenue McComb, Mississippi 39648 Phone: 601-249-0023 Fax: 601-249-3106 Staci Ann Lock Hamilton, Administrator Proprietary Capacity: 50

Beverly Heal thcare Southwest
Personal Care
415 Mari an Avenue
McComb, Mississippi 39648
Phone: 601-684-8700
Fax: 601-249-2982
Johnnie Walters, Jr., Administrator
Proprietary
Capacity: 10

Camellia Estates 1714 White Street McComb, Mississippi 39648 Phone: 601-250-0066 Fax: 601-250-0640 Jayne Robinson, Administrator Proprietary Capacity: 48

## Pontotoc County

Church Street Personal Care Home 407 Church Street Pontotoc, Mississippi 38863 Phone: 662-488-0443 Beth Mapp, Administrator Proprietary Capacity: 14

Heri tage House Wing Care, LLC 127 West Oxford Street Pontotoc, Mississippi 38863 Phone: 662-489-8700 Valerie Wing, Administrator Proprietary Capacity: 10 Windham House Inc. Main Unit 36 Elm Lane Ecru, Mississippi 38841 Phone 662-489-6462 Fax: 662-489-6491 Betty S. Windham, R.N., Administrator Proprietary Capacity: 40

### Prentiss County

The Landmark Community Personal Care Home
701 West Church Street
Booneville, Mississippi 38829
Phone: 662-728-3539
Proprietary
Capacity: 40

Magnolia Bend Personal Care Home
1101 West Chambers Drive
Booneville, Mississippi 38829
Phone: 662-728-5395
Rita Jones, Administrator
Proprietary
Capacity: 18

### Rankin County

Brandon Court Nursing Home 100 Burnham Road Brandon, Mississippi 39042 Phone: 601-664-2259 Fax: 601-664-2260 Clay Garci, Administrator Proprietary Capacity: 6

Briar Hill Rest Home 1201 Gunter Road Florence, Mississippi 39073 Phone: 601-939-6371 Fax: 601-939-9996 Barbara M. Bridges, Administrator Proprietary Capacity: 4 Heri tage House of Castlewoods 140 Castlewoods Blvd. Brandon, Mississippi 39047 Phone: 601-919-1208 Fax: 601-919-1174 Michael Lalo, Adminstrator Proprietary Capacity: 100

O'McDougle's Love & Care Home 319 North Avenue Pelahatachie, Mississippi 39145 Phone: 601-854-7925 Fax: 601-362-2207 Charlene M. Brown, Administrator Proprietary Capacity: 11

Peach Tree Village
6100 Old Brandon Road
Brandon, Mississippi 39042
Phone: 601-933-1100
Fax: 601-933-1113
Mary Kim Smith, Administrator
Proprietary
Capacity: 71

### Scott County

Magnoi a Manor 410 East First Street Forest, Mississippi 39117 Phone: 601-469-4389 Fax: 601-732-8037 Paul ette Butler, Administrator Proprietary Capacity: 13 Licensed 6/01/02

#### Simpson County

Bryant's Residential Care Facility 1310 Highway 541 South Magee, Mississippi 39111 Phone: 601-849-6160 Fax: 601-849-4733 Yvonne Bryant, Administrator Non-Profit Capacity: 21 The Castin Home 219 Bass Road Florence, Mississippi 39073

Phone: 601-845-8836

Lutisha Williams, Administrator

Public

Capacity: 15

Chateau Ray Personal Care Home 219 Bass Road Florence, Mississippi 39073 Phone: 601-845-8836 Lutisha Williams, Administrator Proprietary Capacity: 14

### Stone County

Parkway Manor 918 Parkway Drive Wiggins, Mississippi 39577 Phone: 601-928-5665 Mark Smith, Administrator Proprietary Capacity: 7 Closed

### Sunflower County

Beverly Heal thcare Ruleville 800 Stansel Drive Ruleville, Mississippi 38771 Phone: 662-756-4361 Fax: 662-756-2788 Tina Washington Alexander, Administrator Proprietary Capacity: 11

Indywood
541 Dorsett Drive
Indianola, Mississippi 38751
Phone: 662-887-3005
Fax: 662-887-3057
Eleta Grimmett, Administrator
Proprietary
Capacity: 25
Decreased from 27 beds 4/01/03

### Ti ppah County

Beverly Healthcare Ripley 101 Cunningham Street Ripley, Mississippi 38863 Phone: 662-837-3011 John David Seay, Jr., Administrator Proprietary Capacity: 10 Decreased fro 20 5/09/02

## Ti shomi ngo County

Carrington House
1670 White House Road
Luka, Mississippi 38852
Phone: 662-423-3307
Fax: 662-423-3308
Beverly Ann Vatalaro, Administrator
Proprietary
Capacity: 18
Lncreased from 7

Southern Magnolia Estates 1308 North Pearl Street Luka, Mississippi 38852 Phone: 662-424-0023 Fax: 662-424-0199 Trev Clark, Administrator Proprietary Capacity: 34 Increased from 31 beds

Southern Magnolia Estates, II 1308 North Pearl Street Iuka, Mississippi 38852 Phone: 662-424-0023 Fax: 662-424-0199 Trev Clark, Administrator Proprietary Capacity: 18

Ti shomingo Community Living Center 1410 West Quitman Street P.O. Box 562 Iuka, Mississippi 38852 Phone: 662-423-3422 Fax: 662-423-5259 Proprietary Capacity: 35

#### Union County

Dogwood Plantation of New Albany 250 Fairfield Drive P.O. Box 1149 New Albany, Mississippi 38652 Phone: 662-534-7331 Don Turner, Administrator Proprietary Capacity: 24

Green Oak Manor 600 Highway 30 West New Albany, Mississippi 38652 Phone: 662-534-5602 Gena Vail, Administrator Proprietary Capacity: 12

Haven Hill 867 Country Road 115 New Albany, Mississippi 38652 Phone: 662-534-8443 Fax: 662-534-6356 Cindy Mitchell, Administrator Proprietary Capacity: 12 Did not renew

The Magnolia Place of New Albany 1515 Munsford Drive New Albany, Mississippi 38652 Phone: 662-534-0046 Fax: 662-534-0393 Public Capacity: 39

Sunshine Inn 1645 Highway 178 Myrtle, Mississippi 38650 Phone: 662-988-3959 Fax: 662-988-3989 Vicki Smith, Adminstrator Proprietary Capacity: 20 Increased from 18 4/01/02

#### Warren County

Belmont Gardens Personal Care Home 3201 Wisconsin Avenue Vicksburg, Mississippi 39180 Phone: 601-636-8006 Fax: 601-636-0953 Joe Ross, Administrator Proprietary Capacity: 25

Belmont Place Personal Care Home 1002 Belmont Street Vicksburg, Mississippi 39180 Phone: 601-636-3004 Fax: 601-629-6490 Joe M. Ross, MD, Administrator Proprietary Capacity: 11 Increased from 7

Heritage House Assisted Living Center 3101 Wisconsin Avenue P. O. Box 820485 Vicksburg, Mississippi 39182 Phone: 601-638-1514 Robert Greer, Administrator Proprietary Capacity: 41

### Washington County

Greenville Residential Care Center 2524 East Alexander Greenville, Mississippi 38703 Phone: 662-335-5150 Fax: 662-335-6328 Patricia Hankins, Administrator Proprietary Capacity: 100 Closed

Magnolia Gardens of Greenville 1644 South Colorado Street Greenville, Mississippi 38701 Phone: 662-335-9699 Fax: 662-335-9693 Joy Lehman, Administrator Proprietary Capacity: 48 Wellington Place of Greenville 1880 Fairgrounds Road Greenville, Mississippi 38703

Phone: 662-334-4646 Fax: 662-334-4691

Shelia Wilson, Administrator

Propri etary Capaci ty: 52

Decreased from 55 4/01/02

### Wayne County

Azal ea Place 915 Azal ea Drive Waynesboro, Mississippi 39367 Phone: 601-735-4806 Fax: 601-735-5180 Stan Trigg, Administrator Proprietary Capacity: 6 Closed

Brookwood Villa Personal Care Home 915 Wayne Street Waynesboro, Mississippi 39367 Phone: 601-735-0264 Sherry Busby, Administrator Proprietary Capacity: 24

Personal Care Retirement Home 1034 Azalea Drive Waynesboro, Mississippi 39367 Phone: 601-735-9245 Audra Newburn, Administrator Proprietary Capacity: 11

Pine View Health Care Center 1304 Walnut Street Waynesboro, Mississippi 39367 Phone: 601-735-9025 Fax: 601-735-0813 Joan V. Stanford, Administrator Proprietary Capacity: 3 Soul angi ana Place 1503 Azalea Drive Waynesboro, Mississippi 39367 Phone: 601-735-4806 Fax: 601-735-5180 Robert Stan Trigg, Administrator Proprietary Capacity: 10

Southern Living Special Care 1504 Azalea Drive Waynesboro, Mississippi 39367 Phone: 601-735-4806 Fax: 601-735-5180 Robert Stan Trigg, Administrator Proprietary Capacity: 6

Southern Plantation Personal Care
Home
225 Carrson Road
Buckatunna, Mississippi 39322
Phone: 601-648-9248
Fred Carr, Administrator
Proprietary
Capacity: 8

Total Care of Waynesboro 1502 Azal ea Dri ve Waynesboro, Mississippi 39367 Phone: 601-735-4806 Fax: 601-735-5180 Robert Stan Trigg, Administrator Proprietary Capacity: 10

### Webster County

Beverly Eupora Personal Care 200 Walnut Avenue Eupora, Mississippi 39744 Phone: 662-258-8293 Fax: 662-258-2345 Gerald Gary, Administrator Proprietary Capacity: 1 Vicker's Personal Care Home Route 2, Box 695A Mathiston, Mississippi 39752 Phone: 662-263-4685 Dawn Vickers, Administrator Proprietary Capacity: 13

### Winston County

JRS & J Senior Adult Care Center 803 West Main Street P.O. Box 1009 Louisville, Mississippi 39339 Phone: 662-773-8750 Fax: 662-773-8721 James R. Wilson, Administrator Proprietary Capacity: 9

K & M Serenity House 302 South Jones Avenue Louisville, Mississippi 39339 Phone: 662-773-6107 Safronia Knowles, Administrator Non-Profit Capacity 9 Closed

### Yalobusha County

Yalobusha County Assisted Living Center 630 South Main Street P.O. Box 728 Water Valley, Mississippi 38965 Phone: 662-473-1411 Fax: 662-473-4922 Chris Wall, Administrator Public Capacity: 2