# Bureau of Health Facilities Licensure and Certification

# 2019 Report on Long-Term Care Facilities

(Report on Institutions for the Aged or Infirm)

Mississippi State Department of Health

# 2019 Long Term-Care Report (Report on Institutions for the Aged or Infirm)

Licensed by
Bureau of Health Facilities Licensure and Certification
Mississippi State Department of Health
P.O. Box 1700
Jackson, Mississippi 39216

Published October 2021

Keisi D.V. Ward, MPPA, Director, Data Analysis/Compilation

Frances Fair, Director/Chief Nurse Long-Term Care Division, Health Facilities Licensure and Certification

# **Table of Contents**

Preface	i
Nursing Home Facilities	
Table 1: Nursing Facility Bed Count, Patient Census, Patients Served, and New Admissions as of December 31, 2019	1
Table 2: Nursing Facility Ownership and Percentage Distribution by Number of Facilities and Licensed Beds as of December 31, 2019.	2
Table 3: Nursing Facility Employees and Percentage Distribution by Title and Whether Full-Time or Part-Time as of December 31, 2019	3
Table 4: Licensed Bed Capacity and Beds Set Up and Staffed for Nursing Facilities as of December 31, 2019.	4
Table 5: 2019 Nursing Facility Licensed Beds, Occupancy Rates and Average Daily Census	11
Table 6: Nursing Facility Bed Count by County and Type of Accommodation as of December 31, 2019.	22
Table 7: Nursing Facility Bed Count and Percentage Distribution by Type of Accommodation as of December 31, 2019 ( <i>Included in Table 6</i> )	22
Table 8: Nursing Facilities by Bed Size as of December 31, 2019. ( <i>Included in Table 9</i> )	25
Table 9: Nursing Facilities by Bed Size and County as of December 31, 2019.	25
Table 10: Patients Served During 2019 in Nursing Facilities by Age Group and Sex.	28
Table 11: Number of Nursing Facility Patients by Sex in 2019.	29
Table 12: Ambulation Status of Patients in Nursing Facilities as of December 31, 2019 and Total Days of Patient Care	29
Table 13: 2019 Nursing Facility Admissions	30
Table 14: 2019 Nursing Facility Admissions by Fee Source.	30
Table 15: Destination of Patients Discharged from Nursing Facilities During 2019	31
Table 16: 2019 Selected Nursing Facility Data by County	32
ICF-IID Facilities	
Table 17: ICF-IID Bed Count, Patient Census, Patients Served, and New Admissions as of December 31, 2019.	36

Table 18: ICF-IID Ownership and Percentage Distribution by Number of Homes and Licensed Beds as of December 31, 2019
Table 19: ICF-IID Employees and Percentage Distribution by Title and Whether Full-Time or Part-Time as of December 31, 2019
Table 20: Licensed Bed Capacity and Beds Set Up and Staffed for ICF-IIDs as of December 31, 2019
Table 21: 2019 ICF-IID Licensed Beds, Occupancy Rates and Average Daily Census
Table 22: ICF-IID Bed Count by County and Type of Accommodation as of December 31, 2019 (Included in Table 21)40
Table 23: ICF-IID Bed Count and Percentage Distribution by Type of Accommodation as of December 31, 2019 (Included in Table 21)
Table 24: ICF-IIDs by Bed Size as of December 31, 2019 (Included in Table 25)42
Table 25: ICF-IIDs by Bed Size and County as of December 31, 2019
Table 26: ICF-IID Patients Served During 2019 by Age Group and Sex
Table 27: Number of ICF-IID Patients by Sex in 201944
Table 28: Ambulation Status of ICF-IID patients as of December 31, 2019 and Total Days of Patient Care
Table 29: 2019 ICF-IID Admissions45
Table 30: 2019 ICF-IID Admissions by Fee Source45
Table 31: Destination of ICF-IID Patients Discharged During 2019
Table 32: 2019 Selected ICF-IID Data by County46
Psychiatric Residential Treatment Facilities
Table 33: Psychiatric Residential Treatment Facility Bed Count, Patient Census, Patients Served, and New Admissions as of December 31, 2019
Table 34: Psychiatric Residential Treatment Facility Ownership and Percentage Distribution by Number of Facilities and Licensed Beds as of December 31, 2019
Table 35: Psychiatric Residential Treatment Facility Employees and Percentage Distribution by Title and Whether Full-Time or Part-Time as of December 31, 201950

Treatment Facilities as of December 31, 20195	51
Table 37: 2019 Psychiatric Residential Treatment Facilities Licensed Beds, Occupancy Rates and Average Daily Census	52
Table 38: Psychiatric Residential Treatment Facility Bed Count by County and Type of Accommodation as of December 31, 2019 ( <i>Included in Table 37</i> )5	3
Table 39: Psychiatric Residential Treatment Facility Bed Count by County and Percentage Distribution by Type of Accommodation as of December 31, 2019 ( <i>Included in Table 37</i> )	3
Table 40: Patients Served During 2019 in Psychiatric Residential Treatment Facilities by Age Group and Sex	54
Table 41: Number of Psychiatric Residential Treatment Facility Patients by Sex in 20195	55
Table 42: Ambulation Status of Patients in Psychiatric Residential Treatment Facilities as of December 31, 2019 and Total Days of Patient Care	55
Table 43: 2019 Psychiatric Residential Treatment Facility Admissions	56
Table 44: 2019 Psychiatric Residential Treatment Facility Admissions by Fee Source 5	56
Table 45: Destination of Patients Discharged from Psychiatric Residential Treatment Facilities During 2019	57
Table 46: Selected 2019 Psychiatric Residential Treatment Facility Data by County 5	57
Personal Care Homes	
Table 47: Personal Care Home Bed Count, Patient Census, Patients Served, and New Admissions as of December 31, 2019	59
Table 48: Personal Care Home Ownership and Percentage Distribution by Number of Homes and Licensed Beds as of December 31, 2019	60
Table 49: Personal Care Home Employees and Percentage Distribution by Title and Whether Full-Time or Part-Time as of December 31, 2019	31
Table 50: Licensed Bed Capacity and Beds Set Up and Staffed for Personal Care Homes as of December 31, 2019	
Table 51: 2019 Personal Care Home Licensed Beds, Occupancy Rates and Average Daily Census	86

Table 52: Personal Care Home Bed Count by County and Type of Accommodation as of December 31, 2019 ( <i>Included in Table 51</i> )
Table 53: Personal Care Home Bed Count and Percentage Distribution by Type of Accommodation as of December 31, 2019 ( <i>Included in Table 51</i> )
Table 54: Personal Care Homes by Bed Size as of December 31, 2019 ( <i>Included in Table 55</i> )
Table 55: Personal Care Homes by Bed Size and County as of December 31, 2019 82
Table 56: Patients Served During 2019 in Personal Care Homes by Age Group and Sex
Table 57: Number of Personal Care Home Patients by Sex in 2019
Table 58: Ambulation Status of Patients in Personal Care Homes as of December 31, 2019 and Total Days of Patient Care
Table 59: 2019 Personal Care Home Admissions
Table 60: 2019 Personal Care Home Admissions by Fee Source
Table 61: Destination of Patients Discharged from Personal Care Homes During 2019
Table 62: 2019 Selected Personal Care Home Data
Appendix A: 2019 Annual Report Questionnaire and Instructions
Appendix B: Licensed and Certified Long-Term Care Facilities, ICFs-IIDs, and Psychiatric Residential Treatment Facilities as of December 31, 201996

#### **Preface**

### **Skilled Nursing Facilities**

#### Overview

Two hundred four of 208 licensed skilled nursing facilities, 14 intermediate care facilities for the intellectually disabled, 8 of 9 psychiatric residential treatment facilities and 189 of 200 licensed personal care homes responded to the 2019 survey. The data in this report is based upon the information supplied by these respondents. Historical data for all four categories for years 1961-2016 is in a separate table found on the Mississippi State Department of Health website under Health Facilities, Reports Archive.

Eighty-one counties are served by nursing homes. This coverage represents 98.8% of all 82 Mississippi counties leaving 1.2% or 1 county, Issaquena County, without nursing home facilities of some type.

Since 1981, personal care home data has been shown and discussed separately to give a clearer picture of institutions for the aged or infirm in Mississippi. Also, the classification was changed in 1981 making comparisons of data collected before and after difficult. Classifications changed again in 1989. Now institutions for aged or infirm include facilities licensed as nursing homes (e.g., skilled nursing facilities and nursing facilities), intermediate care facilities for the intellectually disabled, personal care homes and psychiatric residential treatment facilities.

Table 1 shows there were 19,064 skilled nursing facility beds in 2019. This figure represents a decrease of 115 beds from 2016.

The total patient census on December 31, 2019, was 15,818.07. This represents a statewide skilled nursing facility occupancy rate of 87.37%.

The total number of patients served during the year, 41,230, was a decrease of 20 from 2016. New admissions to nursing homes increased by 420 patients.

#### Ownership

Table 2 shows the number of nursing homes by four ownership categories (proprietary, nonprofit, publicly owned and leased) and provides each percentage of all licensed beds for each category.

#### **Employees and Beds**

Table 3 shows the total number of people who were employed full-time and part-time in skilled nursing facilities in Mississippi for 2019 and provides percentages of each total. Fourteen nursing service employees by title are listed in the table, including R.N.S, L.P.N.s, CNAs.

Table 4 lists 208 skilled nursing facilities in alphabetical order, showing that all but 312 of the 19,064 licensed nursing home beds are set up and staffed. The county of location is also shown.

The following facilities changed names during the reporting period.

# Former Names New Names

Dalahasa Massisa Fasilita Las	
Baldwyn Nursing Facility Lee	North MS Medical Center
Cottage Grove Nursing Home	Pine Forest Health and Rehab
Covington County Nursing Center	Landmark of Collins
Diversicare of Carthage	Trend Health & Rehab of Carthage
Dixie White House Health & Rehab Center	Dixie White House Health & Rehab Center
Driftwood Nursing Center	Memorial Driftwood Nursing Center
Greene Rural Health Center	Greene County Health Rehab
Hinds County Nursing & Rehab Center	Edgewood Health & Rehab.
Holmes County Long Term Care Center	Durant Healthcare
Meridian Community Living Center	Trend Health & Rehab of Meridian
Pontotoc Nursing Home	Pontotoc Extended Care
Stone County Nursing & Rehab Center	Memorial Stone County Nurisng and Rehab Center

The following facilities changed licensed beds during the reporting period.

	2016	2019
Choctaw Nursing & Rehab	60	73
Claiborne County Senior Care	73	75
Clarksdale Nursing Center	112	90
Pine Crest Guest Home	90	60
George Regional Health & Rehab	41	60
Grenada Rehab & Healthcare Center	137	116
Greenbriar Nursing Center	106	103
The Pillars of Biloxi	240	180
Hinds County Nursing & Rehab Center	60	119
Lexington Manor Senior Care	68	60
James T Champion Nursing Facility	105	106
Reginald P White Nursing Facility	105	120
Golden Age Nursing Home	180	150
RiverView Nursing & Rehab Center	80	120
The Grove	80	86
Columbia Rehab & Healthcare Center	119	108
Pearl River County Nursing Home	126	120
Longwood Community Living Center	64	63
Jaquith Nursing Home Adams Inn	86	59
Jaquith Nursing Home Jaquith Inn	87	58

NOTE: In order by county.

/		1\
$I \cap \cap$	ntın	ואמווי
1 CO	11111	iued)

	2016	2019
Jaquith Nursing Home Jefferson Inn	86	64
Jaquith Nursing Home Madison Inn	85	79
Mississippi Care Center of Raleigh	121	116
Azalea Gardens Nursing Center	103	99
Senatobia Healthcare & Rehab	120	106
Billdora Senior Care	77	60
The Bluffs Rehab & Healthcare	120	107
Winston County Nursing Home	74	120

NOTE: In order by county.

Table 5 shows the state's skilled nursing facility occupancy rate and average daily census. Occupancy rates are calculated on licensed beds, therefore occupancy rates calculated on beds set up and staffed would be higher.

Tables 6 gives a breakdown by county of the number of licensed nursing home beds and the type of accommodation available by the number of beds set up and staffed. The county having the most skilled nursing facility beds was Hinds, with 1,577 beds licensed and 1,569 set up and staffed for use. The table shows that there were 19,064 licensed nursing care beds in Mississippi, a decrease of 115 beds over 2016. It also provides bed totals and percentage distributions for beds set up and staffed; semi-private rooms; private rooms and wards.

Table 7 was eliminated as of this publication. Bed totals and percentage data by accommodation from the table were included in Table 6.

Table 8 was eliminated as of this publication. The number of beds by size category and the percentages were included in Table 9.

Table 9 shows the bed count groups by county. It provides the number of nursing facilities and includes each percentage of all nursing home beds less than 60 beds, 60 and 119 beds, 120-179 beds and 180 and 239 beds.

#### Patient Characteristics

Table 10 shows that there were 41,230 patients served by 203 of the 208 nursing homes in Mississippi during 2019. There was a decrease of 20 patients reported served in 2019 than 2016. The table provides the number of patients by six age categories ranging from less than 18 to more than 85 years of age. It also shows percentages of all patients served by age category. The number of females and males are shown in the table. Females comprise a large number and percentage of all patients served during 2019.

Beginning and ending patient census by sex are shown in Table 11. On December 31, 2019, there were 16,226 patients in skilled nursing facilities.

Total patient days are shown in Table 12 along with the ambulation status of nursing home patients. During 2019 nursing homes reported 5,773,595 patient days, a decrease from 6,011,941 patient days reported in 2016. Twelve facilities were unable to provide patient days. Approximately 39.6% of the skilled nursing facility patients were ambulant.

#### **New Admissions**

Table 13 indicates that 24,955 new patients were admitted in 2019, for an average of 119 new admissions per facility. New admissions increased by 420. Percentages and admissions from hospitals; own or relatives' home; another nursing home and admitted from other places are shown in the table.

#### Source of Payments

Table 14 reveals the fee sources for the 24,955 new admissions in 2019. The combined 20,065 Medicare and Medicaid funded patients were 80.4% of all fee sources. The following admissions and percentages by fee source were provided in the table: self-pay, VA sponsored, Welfare and other and all other admissions sources.

#### **Discharges and Deaths**

Table 15 shows that the number of live discharges was 20,851 for 2019 and accounted for 83.4% of patients discharged from nursing homes. The table also provides totals and percentages for the following discharge categories: hospitals, homes, transferred to another nursing facility and other locations.

Table 16 displays total patient days, total admissions and total patients served by county for skilled nursing facilities.

#### Intermediate Care Facilities for Individuals with Intellectual Disabilities

There were 2,286 licensed ICF-IID beds in 2019.

In Table 17, The total patient census on December 31, 2019, was 2,061. The total number of patients served during the year, 2,232 was a decrease of 227 from 2016.

The following facilities changed licensed beds during the reporting period.

Name	2016	2019
South Mississippi Regional Center	220	180
Hillside ICF-IID	160	105
Paul D Cotton ICF-IID	94	80
Pecan Grove ICF-IID	228	180
Hudspeth Regional Center	415	365
W L Jaquith *	139	198

<sup>\*</sup>W.L. Jaquith or Boswell Regional Center

NOTE: In order by county.

Table 18 shows the number of ICF-IIDs by four ownership categories (proprietary, nonprofit, publicly owned and leased) and provides each percentage of all ICF-IID licensed beds by each category.

### Employees and Beds

Employees at ICF-IIDs are depicted in Table 19. It shows the total number of people who were employed full-time and part-time in ICF-IIDs in Mississippi for 2019 and provides percentages of each total. Fourteen nursing service employees by title are listed in the table, including R.N.S, L.P.N.s, CNAs.

Table 20 lists the 14 ICF-IID facilities in alphabetical order, showing that all but 285 of the 2,286 licensed nursing home beds are set up and staffed. The county of location is also shown.

Tables 21 shows the occupancy rate and average daily census. Occupancy rates are calculated on licensed beds, therefore occupancy rates calculated on beds set up and staffed would be higher. The state's ICF-IID occupancy rate of 90.8% and an average daily census of 2,076.3.

It also gives a breakdown by county of the number of licensed ICF-IID and the type of accommodation available by the number of beds set up and staffed. The county having the most ICF-IID beds was Lafayette, with 453 licensed beds. The table shows that there were 2,286 licensed ICF-IID beds in Mississippi, a decrease of 148 beds over 2016 and 2,001 beds set up and staffed for use. It also provides bed totals and percentage distributions for beds set up and staffed; semi-private rooms; private rooms and wards.

Table 22 was eliminated as of this publication. Bed totals by county and percentage data by accommodation from the table were included in Table 21.

Table 23 was eliminated as of this publication. The number of beds by size category and each percentage of all ICF-IID beds by type of accommodation were included in Table 21.

Table 24 was eliminated as of this publication. The number of ICF-IID beds in each of the four bed size categories and each percentage of all ICF-IIDs by bed size was included in Table 25.

Table 25 provides a county listing of licensed ICF-IID beds and each of the four bed size categories (less than 60 beds, 60-119 beds, 120 and 179 beds, 180 and 239 beds and more than 240 beds). The table also shows each percentage of all ICF-IIDs by bed size.

#### Patient Characteristics

Table 26 shows that there were 2,232 patients served by the 14 ICF-IID facilities in Mississippi during 2019, for an average of 159 patients served per facility. There was a decrease of 227 patients reported served in 2019 than 2016. The table provides the number of patients by six age categories ranging from less than 18 to more than 85 years of age. It also shows percentages of all patients served by age category. The number of females and males are shown in the table. Males comprise a large number and percentage of all patients served during 2019.

Beginning and ending patient census by sex are shown in Table 27. On December 31, 2018, there were 2,120 patients in ICF-IID facilities and on December 31, 2019, there were 2,061 patients in ICF-IIDs.

Total patient days are shown in Table 28, along with the ambulation status of ICF-IID patients. During 2019 ICF-IID facilities reported 757,854 patient days, a decrease from 818,855 patient days reported in 2016. Approximately 76% of all ICF-IID patients were ambulant.

#### **New Admissions**

Table 29 indicates that 112 new patients were admitted in 2019, for an average of 8 new admissions per facility. New admissions decreased by 107. Percentages and admissions from hospitals; own or relatives' home; another nursing home and admitted from other places are shown in the table.

### Source of Payments

Table 30 reveals that during 2019, 104 or 92.9% of new admissions were Medicaid. The following admissions and percentages by fee source were provided in the table: self-pay, VA sponsored, Welfare and other and all other admissions sources.

### Discharges and Deaths

Table 31 shows the total number of live discharges and deaths. Live discharges decreased from 191 in 2016 to 129 in 2019. There were 42 reported deaths during 2019. The table also provides totals and percentages for the following discharge categories: hospitals, homes, transferred to another nursing facility and other locations.

Table 32 displays total patient days, total admissions and total patients served by county for ICF-IIDs.

### **Psychiatric Residential Treatment Facilities**

There were 397 Psychiatric Residential Treatment Facility (PRTF) licensed beds reported in 2019. There were eight PRTF facilities in 2016; however, Crossroads in Rankin County was established as a new PRTF facility in 2017.

Table 33 shows that the total patient census on December 31, 2019 was 453. This represents an increase of 87 over 2016.

#### Ownership

Table 34 shows the number of PRTFs by four ownership categories (proprietary, nonprofit, publicly owned and leased) and provides each percentage of all PRTF licensed beds for each category.

#### **Employees and Beds**

Employees at PRTF facilities are depicted in Table 35. It shows the total number of people who were employed full-time and part-time in PRTFs in Mississippi for 2019 and provides percentages of each total. Fourteen nursing service employees by title are listed in the table, including R.N.S, L.P.N.s, CNAs.

Table 36 shows that 374 of all the 397 licensed beds are set up and staffed. Licensed beds, occupancy rates and average daily census are shown by county in Table 37. The state psychiatric residential treatment facility occupancy rate was 85.94% and average daily census was 341.1.

It also gives a breakdown by county of the number of licensed PRTFs and the type of accommodation available by number of beds set up and staffed. It provides bed totals and percentage distributions for beds set up and staffed; semi-private rooms; private rooms and wards.

Table 38 was eliminated as of this publication. Bed totals by county and percentage data by accommodation from the table were included in Table 37.

Table 39 was eliminated as of this publication. The number of beds by size category and each percentage of all PRTF beds by type of accommodation were included in Table 37.

#### Patient Characteristics

Table 40 shows that there were 1,310 patients served by 8 of the 9 facilities. One facility did not provide an Annual Report. All patients were under 18.

Beginning and ending patient census by sex are shown in Table 41. On December 31, 2018, there were 477 patients in psychiatric residential treatment facilities and 453 patients on December 31, 2019.

Total patient days are shown in Table 42 along with ambulation status. There were 124,535 patient days reported in 2019 and all patients were ambulant.

#### **New Admissions**

In Table 43, 833 new patients were admitted during 2019. Percentages and admissions from hospitals; own or relatives' home; another nursing home and admitted from other places are shown in the table.

### Source of Payments

Table 44 reveals that 796 (95.6%) new admissions during 2019 were admitted under Medicaid. The following admissions and percentages by fee source were provided in the table: self-pay, VA sponsored, Welfare and other and all other admissions sources.

### Discharges and Deaths

Table 45 shows there was a total of 857 discharges; however, no deaths were reported in 2019. The table also provides totals and percentages for the following discharge categories: hospitals, homes, transferred to another nursing facility and other locations.

Table 46 displays total patient days, total admissions and total patients served by county.

### **Personal Care Homes**

One hundred eighty-nine personal care homes responded to the survey, which represents an increase of 8 over those responding in 2016. The following personal care homes opened by 2019:

County	Personal Care Home
Alcorn	StoneRidge of Farmington
Bolivar	Annie's House, III
Claiborne	Sunset Residential Center
DeSoto	Culpepper Place of Olive Branch
Hinds	The Quarters Assisted Living
Jackson	Lighthouse
Lauderdale	Meridian Living
Lincoln	The Aspen of Brookhaven
Pearl River	Bee Hive Homes of Picayune
Pike	The Claiborne at McComb
Stone	Trinity Manor
Sunflower	Annie's House, II
Sunflower	Platinum Plus Care #2
Sunflower	Serenity Personal Care Home
Winston	Home for DVA, LLC

The following personal care homes changed licensed bed capacity:

County	Personal Care Home	2016	2019
Clay	Heavenly Angels	7	11
Harrison	Senior Oaks	15	11
Hinds	Erie Street Personal Care Home	11	7
Hinds	Love & Gracious Center Service	11	12
Itawamba County	Charleston Place	44	46
Jones	Lynnwood Senior Care	14	15
Jones	Tomorrow's Promise	56	47
Lee	Creekside Manor	53	88
Oktibbeha	Montgomery Gardens Senior Living	38	36
Oktibbeha	The Claiborne at Adelaide	75	77
Prentiss	Mockingbird Assisted Living	36	15
Scott	Bee Hive Homes of Forest	15	16
Tishomingo	Southern Magnolia Estates III	37	42
Webster	Vickers Personal Care Home	13	14

The following personal care homes closed or did not respond to the survey.

County	Personal Care Home
Bolivar	Lawson Personal Care Home
Carroll	Shady Glen Retirement Village
Coahoma	Evans & Allen Assisted Living Center
Desoto	Affordable Senior Care
Forrest	Country Comfort
Hancock	Woodland Village Nursing Center
Harrison	Brookdale Senior Living
Harrison	Serenity Springs Personal Care Home
Hinds	Open Arms Personal Care Home
Hinds	Paradise Cove
Hinds	Parker's Personal Care Home
Lauderdale	Magnolia Home
Pearl River	Our Place Personal Care Home
Washington	Nelson's Personal Care Facility

# The following personal care homes changed names:

County	Former Name	New Name
Alcorn	County Cottage assisted Living	Cottages Corinth
Bolivar	Cleveland Personal Care Community	Providence Personal Care Community
Coahoma	Flowers Glen	The Fisher Spradling House
Grenada	Graceland of Grenada	Providence PCC of Grenada
Harrison	Brookdale Senior Living	Brookdale Biloxi
Harrison	Chapman Oaks	Senior Oaks
Harrison	The Cove at Seashore Highlands	Seashore Highlands
Hinds	Love & Gracious Personal Care Home	Westhaven Residential Facility
Jones	Extra Care	Guardian Angels PCH 2
Jones	Magnolia Gardens Assisted Living of Laurel	Tomorrow's Promise
Lafayette	Brookdale at Oxford	Elmcroft of Oxford
Lauderdale	Aldersgate Personal Care Home	Aldersgate Assisted Living
Lee	Rosewood Personal Care Home	Rosewood Tupelo
Madison	Brookdale at Ridgeland Point	Ridgeland Place, Assisted L&MC
Monroe	Garden Suites Assisted Living	Garden Suites Assisted Living/Monroe Regional Hospital
Panola	Fairfield of Batesville	Providence PCC of Batesville
Pearl River	In Loving Arms	St. Oaks Care Center
Prentiss	Booneville Assisted Living	Mockingbird Assisted Living
Rankin	Brookdale at Brandon	Castlewoods Place Assisted Living & Memory Care
Stone	Stone County Nursing & Rehab	Memorial Stone County Nursing & Rehab
Union	Sunshine Inn Assisted Living Home	The Sunshine Inn
Washington	Broadway Manor Residential Care Home	Broadway Manor Assisted Living
Washington	Valor Manor	The Pinnacle of Greenville
Winston	Atwood Personal Care Home	Atwood Personal Care Home-Noxapater

# **Skilled Nursing Facilities**

Table 1

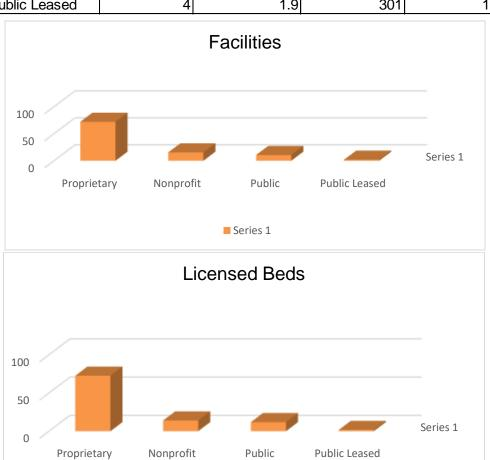
Nursing Facility Bed Count, Patient Census, Patients Served and New Admissions as Of December 31, 2019

	2016	2019
Counties with Nursing Facilities on December 31	81	81
Nursing Facilities on December 31:	208	208
Bed Count on December 31:	19,179	19,064
Patients on December 31:	16,476	16,226
Patients Served During the Year:	41,250	41,230
New Admissions During the Year:	24,535	24,955
Live Discharges During the Year:	20,393	20,851
Deaths During the Year:	4,381	4,153
Patient Days During the Year:	6,011,941	5,773,595

Table 2

Nursing Facility Ownership and Percentage Distribution by Number of Nursing
Homes and Licensed Beds
as of December 31, 2019

	Facilities		License	ed Beds
	Number Percent		Number	Percent
Total	208	100	19,064	100
Proprietary	150	72.1	13,833	72.6
Nonprofit	32	15.4	2,662	14.0
Public	22	10.6	2,268	11.9
Public Leased	4	1.9	301	1.6



Series 1

Table 3

Nursing Facility Employees and Percentage Distribution
By Title and Whether Full-Time or Part-Time as of December 31, 2019

	Total		Full-Time		Part-Time	
Employees by Type	Number	Percent	Number	Percent	Number	Percent
Total	22,702	100	16,887	100	5,815	100
Administrator	232	1.0	221	1.3	11	0.2
Clerical	710	3.1	634	3.8	76	1.3
R.N.	2,232	9.8	1,480	8.8	752	12.9
L.P.N.	3,978	17.5	2,812	16.7	1,166	20.1
CNAs (Aide, Orderly)	8,513	37.5	6,588	39.0	1,925	33.1
Direct Care Workers	1,005	4.4	722	4.3	283	4.9
Housekeeping Staff	1,346	5.9	1,064	6.3	282	4.8
Laundry Workers	540	2.4	437	2.6	103	1.8
Dietitian (ADA)	183	0.8	43	0.3	140	2.4
Food Service Supervisor	227	1.0	217	1.3	10	0.2
Cook and Food Workers	1,896	8.4	1,423	8.4	473	8.1
Physical Therapist	278	1.2	133	0.8	145	2.5
Pharmacist	194	0.9	29	0.2	165	2.8
Other Workers	1,368	6.0	1,084	6.4	284	4.9

Table 4

Licensed Bed Capacity and Beds Set Up and Staffed for
Nursing Facilities as of December 31, 2019

Licensed Beds

_	,	Licensed	Beds
Nursing Facilities	County	Beds	Set Up
Total		19,064	18,752
Adams County Nursing Center Adams	Adams	100	100
Arbor Walk Healthcare Center Washington	Washington	60	60
Arrington Living Center Covington	Covington	60	60
Ashland Health & Rehab Benton	Benton	60	60
Attala County Nursing Center Attala	Attala	120	120
Aurora Health & Rehab Lowndes	Lowndes	120	120
Azalea Gardens Nursing Center Stone	Stone	99	99
Baldwyn Nursing Facility Lee	Lee	107	107
Baptist Nursing Home Calhoun	Calhoun	120	120
Bedford Alzheimer's Care Center Forrest	Forrest	60	60
Bedford Care Center Monroe Hall Forrest	Forrest	80	80
Bedford Care Center of Hattiesburg Forrest	Forrest	152	152
Bedford Care Center of Marion Lauderdale	Lauderdale	120	120
Bedford Care Center of Mendenhall Simpson	Simpson	60	0
Bedford Care Center of Newton Newton	Newton	120	118
Bedford Care Center of Petal Forrest	Forrest	60	60
Bedford Care Center of Picayune Pearl River	Pearl River	60	60
Belhaven Senior Care Hinds	Hinds	60	60
Billdora Senior Care Walthall	Walthall	60	60
Bolivar Medical Center LTC Bolivar	Bolivar	35	35
Boyington Health & Rehab Center Harrison	Harrison	180	180
Brandon Court Rankin	Rankin	100	100
Brandon Nursing & Rehab Center Rankin	Rankin	230	230
Briar Hill Rest Home Rankin	Rankin	60	60
Bruce Community Living Center Calhoun	Calhoun	35	35
Camellia Estates Pike	Pike	30	30
Care Center of Aberdeen	Monroe	120	113
Care Center of Laurel Jones	Jones	120	120
Carthage Health & Rehab Center Leake	Leake	44	44
Cedars Health Center Lee	Lee	140	140
Chadwick Nursing & Rehab Center Hinds	Hinds	102	100
Choctaw Nursing & Rehab Center Choctaw	Choctaw	73	73
Choctaw Residential Center Neshoba	Neshoba	120	120
Claiborne County Senior Care Claiborne	Claiborne	75	75

		Licensed	Beds
Nursing Facilities	County	Beds	Set Up
Clarksdale Nursing Center Coahoma	Coahoma	90	90
Cleveland Nursing & Rehab Center Bolivar	Bolivar	120	120
Clinton Healthcare Hinds	Hinds	121	121
Columbia Rehab & Healthcare Center Marion	Marion	108	108
ComfortCare Nursing Home Jones	Jones	126	126
Community Place Hinds	Hinds	60	60
Compere's Nursing Home Hinds	Hinds	60	60
Copiah Living Center Copiah	Copiah	60	60
Cornerstone Rehab & Healthcare	Alcorn	95	95
Cottage Grove Nursing Home	Hinds	120	120
Countrybrook Living Center	Lincoln	121	81
Courtyard Rehab & Healthcare	Pike	145	145
Courtyards Community Living Center	Itawamba	66	66
Covington County Nursing Center	Covington	60	60
Crystal Rehab & Healthcare Center	Leflore	110	110
Delta Rehab & Healthcare of Cleveland	Bolivar	75	75
Desoto Healthcare Center	DeSoto	120	120
Diversicare of Amory	Monroe	152	152
Diversicare of Batesville	Panola	130	130
Diversicare of Brookhaven	Lincoln	58	58
Diversicare of Carthage	Leake	99	99
Diversicare of Eupora	Webster	119	119
Diversicare of Meridian	Lauderdale	120	120
Diversicare of Ripley	Tippah	140	128
Diversicare of Southaven	DeSoto	140	140
Diversicare of Tupelo	Lee	120	120
Diversicare of Tylertown	Walthall	60	60
Dixie White House & Rehab Center	Harrison	60	60
Driftwood Nursing Center	Harrison	151	151
Dugan Memorial Home	Clay	60	60
Dunbar Village Terrace	Hancock	70	70
Floy Dyer Manor	Chickasaw	66	66
Forest Hill Nursing Center	Hinds	87	87

Nursing Facilities	County	Licensed Beds	Beds Set Up
George Regional Health & Rehab	George	60	60
Glenburney Healthcare & Rehab	Adams	96	91
Glenoaks Nursing Center	George	60	60
Golden Age Nursing Home	Leflore	150	150
Great Oaks Rehab & Healthcare	Marshall	60	60
Greenbough Health & Rehab Center	Coahoma	66	62
Greenbriar Nursing Center	Harrison	103	103
Greene Rural Health Center	Greene	60	60
Grenada Living Center	Grenada	110	110
Grenada Rehab & Healthcare Center	Grenada	116	116
Gulfport Care Center	Harrison	90	90
Hattiesburg Health & Rehab Center	Forrest	184	184
Haven Hall Healthcare Center	Lincoln	81	81
Heritage House Nursing Center	Warren	60	60
Highland Home	Madison	120	120
Hillcrest Nursing Center	Simpson	120	120
Hilltop Manor Health & Rehab Center	Neshoba	60	60
Hinds County Nursing & Rehab Center	Hinds	119	119
Holly Springs Rehab & Healthcare	Marshall	120	120
Holmes County Long Term Care Center	Holmes	80	80
Humphreys County Nursing Home	Humphreys	60	60
Indianola Rehab & Healthcare Center	Sunflower	75	75
J.G. Alexander Nursing Center	Newton	60	60
James T Champion Nursing Facility	Lauderdale	106	106
Jaquith Nursing Home Adams Inn	Rankin	59	59
Jaquith Nursing Home Jaquith Inn	Rankin	58	58
Jaquith Nursing Home Jefferson Inn	Rankin	84	84
Jaquith Nursing Home Madison Inn	Rankin	79	79
Jaquith Nursing Home Monroe Inn	Rankin	44	44

		Licensed	Beds
Nursing Facilities	County	Beds	Set Up
Jasper County Nursing Home	Jasper	110	110
Jefferson County Nursing Home	Jefferson	60	59
Jefferson Davis General ECF	Jeff Davis	55	55
Jones County Rest Home	Jones	122	122
Lackey Convalescent Home	Scott	20	20
Lakeland Nursing & Rehab Center	Hinds	105	105
Lakeside Health & Rehab Center	Clarke	120	120
Lakeview Nursing Center	Harrison	105	105
Lamar Healthcare & Rehab Center	Lamar	120	114
Landmark Nursing & Rehab Center	Prentiss	80	80
Landmark of Desoto	DeSoto	60	60
Laurelwood Community Living Center	Jones	60	60
Lawrence County Nursing Center	Lawrence	60	60
Leakesville Rehab & Nursing Center	Greene	60	60
Legacy Manor Nursing & Rehab Center	Washington	60	60
Lexington Manor Senior Care	Holmes	60	60
Liberty Community Living Center	Amite	80	80
Longwood Community Living Center	Prentiss	63	63
Louisville Healthcare	Winston	60	60
Madison County Nursing Home	Madison	95	95
Magnolia Senior Care	Hinds	60	60
Manhattan Nursing & Rehab Center	Hinds	180	180
Martha Coker Green House Homes	Yazoo	60	60
McComb Nursing & Rehab Center	Pike	140	140
Meadville Convalescent Home	Franklin	60	60
Meridian Community Living Center	Lauderdale	58	58
Methodist Specialty Care Center	Rankin	60	60
Mississippi Care Center of Alcorn County	Alcorn	125	125
Mississippi Care Center of Dekalb	Kemper	60	60
Mississippi Care Center of Greenville	Washington	116	116
Mississippi Care Center of Morton	Scott	120	120
Mississippi Care Center of Raleigh	Smith	116	116

		Licensed	Beds
Nursing Facilities	County	Beds	Set Up
Mississippi State Veterans Home Collins	Covington	150	150
Mississippi State Veterans Home Jackson	Hinds	150	150
Mississippi State Veterans Home Kosciusko	Attala	150	150
Mississippi State Veterans Home Oxford	Lafayette	150	150
Natchez Rehab & Healthcare Center	Adams	58	55
Neshoba County Nursing Home	Neshoba	160	160
New Albany Health & Rehab Center	Union	120	114
North Pointe Health & Rehab	Lauderdale	60	60
Noxubee County Nursing Home	Noxubee	60	60
Oak Grove Retirement Home	Bolivar	60	60
Ocean Springs Health & Rehab	Jackson	115	110
Oxford Health & Rehab Center	Lafayette	180	180
Pearl River County Hospital & Nursing Home	Pearl River	120	120
Perry County Nursing Center	Perry	60	60
Picayune Rehab & Healthcare Center	Pearl River	120	120
Pine Crest Guest Home	Copiah	60	60
Pine View Health & Rehab Center	Wayne	90	90
Plaza Community Living Center	Jackson	120	98
Pleasant Hills Community Living Center	Hinds	120	114
Pontotoc Health & Rehab Center	Pontotoc	60	60
Pontotoc Nursing Home	Pontotoc	44	44
Poplar Springs Nursing Center	Lauderdale	91	91
Queen City Nursing Center	Lauderdale	84	77
Quitman County Health & Rehab	Quitman	60	60
Reginald P White Nursing Facility	Lauderdale	120	105
Rest Haven Health & Rehab	Tippah	60	60
River Chase Village	Jackson	60	60
River Heights Healthcare Center	Washington	60	60
River Place Nursing Center	Monroe	60	60
RiverView Nursing & Rehab Center	Leflore	120	80
Ruleville Nursing & Rehab	Sunflower	111	111

Nursing Facilities	County	Licensed Beds	Beds Set Up
Sardis Community Nursing Home	Panola	60	60
Senatobia Healthcare & Rehab	Tate	106	106
Shady Lawn Health & Rehab	Warren	100	92
Sharkey Issaquena Nursing Home	Sharkey	54	54
Shearer Richardson Memorial Nursing Home	Chickasaw	73	73
Shelby Health & Rehab Center	Bolivar	60	60
Silver Cross Health & Rehab	Lincoln	60	60
Singing River Health & Rehab Center	Jackson	160	120
St. Catherine's Village Centers	Madison	120	120
Starkville Manor Healthcare	Oktibbeha	119	119
Stone County Nursing & Rehab Center	Stone	59	59
Sunplex Subacute	Jackson	73	73
Sunshine Health Care	Pontotoc	60	60
Tallahatchie General Hospital	Tallahatchie	98	98
The Arbor	Madison	60	60
The Bluffs Rehab & Healthcare	Warren	107	107
The Carrington Nursing	Oktibbeha	60	60
The Grove	Marion	86	86
The Meadows	Itawamba	130	130
The Myrtles Nursing Center	Marion	98	98
The Nicholas Center	Madison	60	60
The Oaks Rehab & Healthcare Center	Lauderdale	80	80
The Pillars of Biloxi	Harrison	180	175
Tippah County Nursing Home	Tippah	40	40
Tishomingo Community Living Center	Tishomingo	73	73
Tishomingo Manor Nursing Home	Tishomingo	105	105
Trinity Healthcare of Columbus	Lowndes	60	60
Tunica County Health & Rehab	Tunica	60	60
Tupelo Nursing & Rehab Center	Lee	120	120
Union County Health & Rehab	Union	60	60

Nursing Facilities	County	Licensed Beds	Beds Set Up
Vaiden Community Living Center	Carroll	60	60
Vicksburg Convalescent Home	Warren	100	89
Vineyard Court Nursing Center	Lowndes	60	59
Walter B Crook Nursing Facility	Sunflower	60	60
Washington Care Center	Washington	60	60
Webster Health Services Nursing Facility	Webster	36	35
West Point Community Living Center	Clay	100	100
Whitfield Nursing Home	Alcorn	44	44
Wilkinson County Senior Care	Wilkinson	90	90
Willow Creek Retirement Center	Hinds	88	88
Windham House of Hattiesburg	Lamar	60	60
Winona Manor	Montgomery	120	117
Windsor Place Nursing & Rehab	Lowndes	140	140
Winston County Nursing Home	Winston	120	120
Wisteria Gardens	Rankin	52	52
Woodland Village Nursing Center	Hancock	132	132
Woodlands Rehab & Healthcare Center	Hinds	145	145
Yalobusha County Nursing Home	Yalobusha	122	122
Yazoo City Rehab & Healthcare	Yazoo	180	180

Table 5

2019 Nursing Facility Licensed Beds, Occupancy Rates and
Average Daily Census

#### **Licensed Occupancy** Rate\* **ADC Facility** Bed **Total** 19,064 87.37 15,818.07 Adams County 254 53.58 136.08 Adams County Nursing Center 100 78.64 78.64 Glenburney Healthcare & Rehab 96 6.45 6.72 Natchez Rehab & Healthcare Center 58 87.91 50.99 **Alcorn County** 264 84.96 224.29 95 Cornerstone Rehab & Healthcare 91.54 86.96 Mississippi Care Center of Alcorn County 125 88.18 110.23 Whitfield Nursing Home 44 27.10 61.59 Amite County Liberty Community Living Center 80 69.47 86.84 Attala County 270 88.79 239.75 Attala County Nursing Center 120 82.50 99.00 Mississippi State Veterans Home Kosciusko 150 93.83 140.75 **Benton County** Ashland Health & Rehab 60 89.37 53.62 **Bolivar County** 350 79.53 278.37 Bolivar Medical Center Long Term Care Facility 35 94.15 32.95 Cleveland Nursing & Rehab Center 120 97.75 117.30 Delta Rehab & Healthcare of Cleveland 75 93.02 69.76 Oak Grove Retirement Home 60 97.26 58.35 Shelby Health & Rehab Center 60 0.00 0.00 Calhoun County 155 82.80 128.34 Baptist Nursing Home Calhoun 120 79.89 95.87

Bruce Community Living Center

35

92.79

32.48

<sup>\*</sup>Based on 18,105 beds. Twelve facilities did not report patient days.

# 2019 Nursing Facility Licensed Beds, Occupancy Rates and Average Daily Census

	Licensed Occupancy			
Facility	Bed	Rate	ADC	
	· · · · · · · · · · · · · · · · · · ·			
Carroll County				
Vaiden Community Living Center	60	85.55	51.33	
Chickasaw County	139	96.43	134.04	
Floy Dyer Manor	66	94.23	62.19	
Shearer Richardson Memorial Nursing Home	73	98.43	71.85	
Shearer Richardson Wernonai Nursing Home	73	96.43	7 1.83	
Choctaw County				
Choctaw Nursing & Rehab Center	73	85.47	62.39	
Claiborne County				
Claiborne County Senior Care	75	97.55	73.16	
Clarke County				
Lakeside Health & Rehab Center	120	94.09	112.91	
Clay County	160	77.94	124.70	
Dugan Memorial Home	60	96.59	57.96	
West Point Community Living Center	100	66.74	66.74	
Coahoma County	156	82.72	129.04	
Clarksdale Nursing Center	90	83.23	74.91	
Greenbough Health & Rehab Center	66	82.02	54.13	
Copiah County	120	94.55	113.45	
Copiah Living Center	60	91.90	55.14	
Pine Crest Guest Home	60	97.19	58.31	
Covington County	270	91.86	248.03	
Arrington Living Center	60	93.28	55.97	
Covington County Nursing Center	60	89.26	53.56	
Mississippi State Veterans Home Collins	150	92.33	138.50	

# 2019 Nursing Facility Licensed Beds, Occupancy Rates and Average Daily Census

	Licensed	Occupancy	
Facility	Bed	Rate	ADC
Decate County	200	00.00	000.44
DeSoto County	320	90.66	290.11
Desoto Healthcare Center	120	90.03	108.04
Diversicare of Southaven	140	90.63	126.89
Landmark of Desoto	60	91.97	55.18
Forrest County	536	93.89	503.28
Bedford Alzheimer's Care Center	60	97.69	58.62
Bedford Care Center Monroe Hall	80	96.72	77.37
Bedford Care Center of Hattiesburg	152	90.86	138.10
Bedford Care Center of Petal	60	95.75	57.45
Hattiesburg Health & Rehab Center	184	93.33	171.73
Franklin County			
Meadville Convalescent Home	60	93.79	56.28
Coorgo County	120	73.35	88.02
George County	***************************************	·····	
George Regional Health & Rehab	60	63.72	38.23
Glenoaks Nursing Center	60	82.99	49.79
Greene County	120	91.05	109.26
Greene Rural Health Center	60	94.14	56.48
Leakesville Rehab & Nursing Center	60	87.96	52.78
Grenada County	226	79.40	179.45
Grenada Living Center	110	89.54	98.49
Grenada Rehab & Healthcare Center	116	69.79	80.96
Hancock County	202	30.87	62.35
Dunbar Village Terrace	70	89.08	62.35
Woodland Village Nursing Center	132	0.00	0.00

# 2019 Nursing Facility Licensed Beds, Occupancy Rates and Average Daily Census

#### Licensed Occupancy **ADC Facility** Bed Rate Harrison County 869 80.97 703.62 Boyington Health & Rehab Center 180 136.22 75.68 Dixie White House & Rehab Center 60 93.63 56.18 **Driftwood Nursing Center** 151 123.41 81.73 Greenbriar Nursing Center 103 85.24 87.80 90 Gulfport Care Center 87.79 79.01 Lakeview Nursing Center 105 91.16 95.72 The Pillars of Biloxi 180 69.60 125.28 Hinds County 1,577 1,342.51 85.13 Belhaven Senior Care 60 94.92 56.95 Chadwick Nursing & Rehab Center 102 90.54 92.35 121 Clinton Healthcare 92.56 112.00 Compere's Nursing Home 60 92.63 55.58 Community Place 60 57.94 96.57 Cottage Grove Nursing Home 120 86.35 103.62 87 Forest Hill Nursing Center 75.34 86.60 119 Hinds County Nursing & Rehab Center 96.71 115.09 Lakeland Nursing & Rehab Center 105 89.74 94.23 Magnolia Senior Care 60 92.98 55.79 Manhattan Nursing & Rehab Center 180 92.95 167.31 Mississippi State Veterans Home Jackson 150 138.53 92.36 120 Pleasant Hills Community Living Center 0.00 0.00 Willow Creek Retirement Center 88 94.32 83.00 Woodlands Rehab & Healthcare Center 145 92.95 134.78 Holmes County 140 91.45 128.03 Holmes County Long Term Care Center 80 90.06 72.05

60

60

93.31

88.60

55.99

53.16

Lexington Manor Senior Care

**Humphreys County Nursing Home** 

**Humphreys County** 

# 2019 Nursing Facility Licensed Beds, Occupancy Rates and Average Daily Census

#### **Licensed Occupancy ADC Facility** Bed Rate Itawamba County 196 87.06 170.64 Courtyards Community Living Center 66 74.65 49.27 The Meadows 130 93.37 121.38 Jackson County 528 74.94 395.66 Ocean Springs Health & Rehab 115 85.97 98.87 Plaza Community Living Center 120 91.58 76.31 River Chase Village 60 89.19 53.52 Singing River Health & Rehab Center 160 101.54 63.46 Sunplex Subacute 73 68.71 50.16 Jasper County Jasper County Nursing Home 110 108.30 98.46 Jefferson County Jefferson County Nursing Home 60 49.93 83.21 Jeff Davis County Jefferson Davis General ECF 55 91.29 50.21 Jones County 428 81.15 347.34 Care Center of Laurel 120 88.10 105.72 ComfortCare Nursing Home 126 98.13 123.65 Jones County Rest Home 122 96.71 117.98 Laurelwood Community Living Center 60 0.00 0.00 Kemper County Mississippi Care Center of Dekalb 60 98.74 59.24 Lafayette County 87.16 287.63 330 Mississippi State Veterans Home Oxford 150 92.76 139.14

180

82.49

148.49

Oxford Health & Rehab Center

# 2019 Nursing Facility Licensed Beds, Occupancy Rates and Average Daily Census

#### **Licensed Occupancy** Rate ADC **Facility** Bed **Lamar County** 140.52 180 78.07 71.81 Lamar Healthcare & Rehab Center 120 86.18 60 Windham House of Hattiesburg 90.58 54.35 Lauderdale County 839 74.53 625.27 Bedford Care Center of Marion 120 94.03 112.84 Diversicare of Meridian 120 73.81 88.58 James T Champion Nursing Facility 106 92.19 97.72 Meridian Community Living Center 58 5.08 8.76 North Pointe Health & Rehab 60 72.55 43.53 91 Poplar Springs Nursing Center 98.52 89.65 Queen City Nursing Center 84 71.84 60.34 120 Reginald P White Nursing Facility 42.29 50.74 The Oaks Rehab & Healthcare Center 80 95.98 76.79 Lawrence County **Lawrence County Nursing Center** 60 94.12 56.47 Leake County 143 64.04 91.58 Carthage Health & Rehab Center 44 0.00 0.00 Diversicare of Carthage 99 92.50 91.58 Lee County 487 92.22 449.09 Baldwyn Nursing Facility 107 86.57 92.63 Cedars Health Center 140 96.03 134.44 120 Diversicare of Tupelo 90.84 109.00 120 Tupelo Nursing & Rehab Center 94.18 113.02 Leflore County 380 304.76 80.20 Crystal Rehab & Healthcare Center 110 94.08 103.49 Golden Age Nursing Home 150 88.09 132.14 120 RiverView Nursing & Rehab Center 57.61 69.13

# 2019 Nursing Facility Licensed Beds, Occupancy Rates and Average Daily Census

	Licensed	Occupancy	
Facility	Bed	Rate	ADC
Lincoln County	320	67.82	217.02
Countrybrook Living Center	121	50.71	61.35
Diversicare of Brookhaven	58	91.37	52.99
Haven Hall Healthcare Center	81	74.27	60.16
Silver Cross Health & Rehab	60	70.86	42.52
Lauradae Cauratii		04.04	0.45.00
Lowndes County	380	91.01	345.83
Aurora Health & Rehab	120	84.55	101.46
Trinity Healthcare of Columbus	60	96.78	58.07
Vineyard Court Nursing Center	60	88.34	53.00
Windsor Place Nursing & Rehab	140	95.22	133.30
Madison County	455	93.54	425.59
Highland Home	120	87.50	105.01
Madison County Nursing Home	95	98.01	93.11
St. Catherine's Village Centers	120	96.06	115.27
The Arbor	60	92.59	55.56
The Nicholas Center	60	94.41	56.65
Marion County	292	57.54	168.00
Columbia Rehab & Healthcare Center	108	0.00	0.00
The Grove	86	94.80	81.53
The Myrtles Nursing Center	98	88.24	86.47
Marahall County	100	00.77	400.70
Marshall County	180	93.77	168.79
Great Oaks Rehab & Healthcare	60	90.95	54.57
Holly Springs Rehab & Healthcare	120	95.18	114.22
Monroe County	332	86.73	287.93
Care Center of Aberdeen	120	87.51	105.01
Diversicare of Amory	152	82.79	125.84
River Place Nursing Center	60	95.13	57.08

# 2016 Nursing Facility Licensed Beds, Occupancy Rates and Average Daily Census

	Licensed	Occupancy	
Facility	Bed	Rate	ADC
	-		
Montgomery County			
Winona Manor	120	89.23	107.08
Neshoba County	340	75.05	255.18
Choctaw Residential Center	120	82.57	99.08
Hilltop Manor Health & Rehab Center	60	0.00	0.00
Neshoba County Nursing Home	160	97.56	156.10
Newton County	180	92.66	166.79
Bedford Care Center of Newton	120	89.87	107.84
J.G. Alexander Nursing Center	60	98.25	58.95
Noxubee County			
Noxubee County Nursing Home	60	92.00	55.20
Oktibbeha County	179	91.99	164.65
Starkville Manor Healthcare	119	92.10	109.60
The Carrington Nursing	60	91.76	55.06
Panola County	190	30.27	57.52
Diversicare of Batesville	130	0.00	0.00
Sardis Community Nursing Home	60	95.87	57.52
Pearl River County	300	90.09	270.27
Bedford Care Center of Picayune	60	95.13	57.08
Pearl River County Hospital & Nursing Home	120	86.00	103.20
Picayune Rehab & Healthcare Center	120	91.66	110.00
Perry County			
Perry County Nursing Center	60	88.23	52.94
Pike County	315	89.12	280.71
Camellia Estates	30	73.04	21.91
Courtyard Rehab & Healthcare	145	89.06	129.13
McComb Nursing & Rehab Center	140	92.62	129.67

# 2019 Nursing Facility Licensed Beds, Occupancy Rates and Average Daily Census

# **Licensed Occupancy**

	a	Cocapancy	
Facility	Bed	Rate	ADC
Pontotoc County	164	95.21	156.15
Pontotoc Health & Rehab Center	60	92.37	55.42
PontotocNursing Home	44	99.41	43.74
Sunshine Health Care	60	94.97	56.98
Prentiss County	143	74.94	107.16
Landmark Nursing & Rehab Center	80	87.35	69.88
Longwood Community Living Center	63	59.19	37.29
Quitman County			
Quitman County Health & Rehab	60	80.19	48.11
Rankin County	826	67.92	561.04
Brandon Court	100	79.08	79.08
Brandon Nursing & Rehabilitation Center	230	94.99	218.49
Briar Hill Rest & Rehab Center	60	91.07	54.64
Jaquith Nursing Home Adams Inn	59	70.65	41.68
Jaquith Nursing Home Jaquith Inn	58	0.00	0.00
Jaquith Nursing Home Jefferson Inn	84	0.00	0.00
Jaquith Nursing Home Madison Inn	79	85.29	67.38
Jaquith Nursing Home Monroe Inn	44	0.00	0.00
Methodist Specialty Care Center	60	99.85	59.91
Wisteria Gardens	52	76.65	39.86
Scott County	140	91.63	128.29
Lackey Convalescent Home	20	61.86	12.37
Mississippi Care Center of Morton	120	96.60	115.92
Sharkey County			
Sharkey Issaquena Nursing Home	54	91.92	49.64
Simpson County	100	62.00	110 57
Simpson County  Bedford Care Center of Mendenhall	180	63.09	113.57
***************************************	60	12.89	7.74
Hillcrest Nursing Center	120	88.19	105.83

# 2019 Nursing Facility Licensed Beds, Occupancy Rates and Average Daily Census

Facility         Bed         Rate         ADC           Smith County         Mississippi Care Center of Raleigh         116         94.70         109.85           Stone County         158         50.54         79.86           Azalea Gardens Nursing Center         99         80.66         79.86           Stone County Nursing & Rehab Center         59         0.00         0.00           Sunflower County         246         97.81         240.60           Indianola Rehab & Healthcare Center         75         95.14         71.36           Ruleville Nursing & Rehab         111         99.44         110.38           Walter B Crook Nursing Facility         60         98.11         58.87           Tallahatchie County         38         94.97         93.07           Tate County         98         94.97         93.07           Tate County         240         84.08         201.80           Diversicare of Ripley         140         83.58         117.01           Rest Haven Health & Rehab         60         78.16         46.90           Tippah County Nursing Home         40         94.74         37.90           Tishomingo County         178         94.96         169.02		Licensed	Occupancy	
Mississippi Care Center of Raleigh         116         94.70         109.85           Stone County         158         50.54         79.86           Azalea Gardens Nursing Center         99         80.66         79.86           Stone County Nursing & Rehab Center         59         0.00         0.00           Sunflower County         246         97.81         240.60           Indianola Rehab & Healthcare Center         75         95.14         71.36           Ruleville Nursing & Rehab         111         99.44         110.38           Walter B Crook Nursing Facility         60         98.11         58.87           Tallahatchie County         30         94.97         93.07           Tate County         30         94.97         93.07           Tate County         240         84.08         201.80           Diversicare of Ripley         140         83.58         117.01           Rest Haven Health & Rehab         60         78.16         46.90           Tippah County Nursing Home         40         94.74         37.90           Tishomingo County         178         94.97         99.77           Tunica County         17         94.87         69.25           Tisho	Facility	Bed	Rate	ADC
Mississippi Care Center of Raleigh         116         94.70         109.85           Stone County         158         50.54         79.86           Azalea Gardens Nursing Center         99         80.66         79.86           Stone County Nursing & Rehab Center         59         0.00         0.00           Sunflower County         246         97.81         240.60           Indianola Rehab & Healthcare Center         75         95.14         71.36           Ruleville Nursing & Rehab         111         99.44         110.38           Walter B Crook Nursing Facility         60         98.11         58.87           Tallahatchie County         30         94.97         93.07           Tate County         30         94.97         93.07           Tate County         240         84.08         201.80           Diversicare of Ripley         140         83.58         117.01           Rest Haven Health & Rehab         60         78.16         46.90           Tippah County Nursing Home         40         94.74         37.90           Tishomingo County         178         94.97         99.77           Tunica County         17         94.87         69.25           Tisho	0			
Stone County		4.4.0		400.0-
Azalea Gardens Nursing Center       99       80.66       79.86         Stone County Nursing & Rehab Center       59       0.00       0.00         Sunflower County       246       97.81       240.60         Indianola Rehab & Healthcare Center       75       95.14       71.36         Ruleville Nursing & Rehab       111       99.44       110.38         Walter B Crook Nursing Facility       60       98.11       58.87         Tallahatchie County       7       93.07         Tate County       98       94.97       93.07         Tate County       240       84.08       201.80         Senatobia Healthcare & Rehab       106       89.15       94.50         Tippah County       240       84.08       201.80         Diversicare of Ripley       140       83.58       117.01         Rest Haven Health & Rehab       60       78.16       46.90         Tippah County Nursing Home       40       94.74       37.90         Tishomingo County       178       94.96       169.02         Tishomingo Manor Nursing Home       105       95.02       99.77         Tunica County       105       95.02       99.77         Tunica County	Mississippi Care Center of Raleigh	116	94.70	109.85
Stone County Nursing & Rehab Center         59         0.00         0.00           Sunflower County         246         97.81         240.60           Indianola Rehab & Healthcare Center         75         95.14         71.36           Ruleville Nursing & Rehab         111         99.44         110.38           Walter B Crook Nursing Facility         60         98.11         58.87           Tallahatchie County         98         94.97         93.07           Tate County         98         94.97         93.07           Tate County         240         84.08         201.80           Diversicare of Ripley         140         83.58         117.01           Rest Haven Health & Rehab         60         78.16         46.90           Tippah County Nursing Home         40         94.74         37.90           Tishomingo County         178         94.96         169.02           Tishomingo Manor Nursing Home         105         95.02         99.77           Tunica County         180         90.85         54.51           Union County         180         New Albany Health & Rehab Center         120         85.34         102.41	Stone County	158	50.54	79.86
Sunflower County         246         97.81         240.60           Indianola Rehab & Healthcare Center         75         95.14         71.36           Ruleville Nursing & Rehab         111         99.44         110.38           Walter B Crook Nursing Facility         60         98.11         58.87           Tallahatchie County	Azalea Gardens Nursing Center	99	80.66	79.86
Indianola Rehab & Healthcare Center         75         95.14         71.36           Ruleville Nursing & Rehab         111         99.44         110.38           Walter B Crook Nursing Facility         60         98.11         58.87           Tallahatchie County	Stone County Nursing & Rehab Center	59	0.00	0.00
Indianola Rehab & Healthcare Center         75         95.14         71.36           Ruleville Nursing & Rehab         111         99.44         110.38           Walter B Crook Nursing Facility         60         98.11         58.87           Tallahatchie County	Sunflower County	246	97.81	240.60
Ruleville Nursing & Rehab       111       99.44       110.38         Walter B Crook Nursing Facility       60       98.11       58.87         Tallahatchie County       2       30.07         Tate County       2       98.94.97       93.07         Tate County       2       89.15       94.50         Tippah County       240       84.08       201.80         Diversicare of Ripley       140       83.58       117.01         Rest Haven Health & Rehab       60       78.16       46.90         Tippah County Nursing Home       40       94.74       37.90         Tishomingo County       178       94.96       169.02         Tishomingo Manor Nursing Home       105       95.02       99.77         Tunica County       105       95.02       99.77         Tunica County Health & Rehab       60       90.85       54.51         Union County       180         New Albany Health & Rehab Center       120       85.34       102.41				***************************************
Walter B Crook Nursing Facility       60       98.11       58.87         Tallahatchie County       98       94.97       93.07         Tate County       98       94.97       93.07         Tate County       98.15       94.50         Senatobia Healthcare & Rehab       106       89.15       94.50         Tippah County       240       84.08       201.80         Diversicare of Ripley       140       83.58       117.01         Rest Haven Health & Rehab       60       78.16       46.90         Tippah County Nursing Home       40       94.74       37.90         Tishomingo County       178       94.96       169.02         Tishomingo County Living Center       73       94.87       69.25         Tishomingo Manor Nursing Home       105       95.02       99.77         Tunica County       105       95.02       99.77         Tunica County Health & Rehab       60       90.85       54.51         Union County       180         New Albany Health & Rehab Center       120       85.34       102.41				
Tallahatchie General Hospital       98       94.97       93.07         Tate County       2       89.15       94.50         Senatobia Healthcare & Rehab       106       89.15       94.50         Tippah County       240       84.08       201.80         Diversicare of Ripley       140       83.58       117.01         Rest Haven Health & Rehab       60       78.16       46.90         Tippah County Nursing Home       40       94.74       37.90         Tishomingo County       178       94.96       169.02         Tishomingo Community Living Center       73       94.87       69.25         Tishomingo Manor Nursing Home       105       95.02       99.77         Tunica County       105       90.85       54.51         Union County       180         New Albany Health & Rehab Center       120       85.34       102.41				
Tallahatchie General Hospital       98       94.97       93.07         Tate County       2       89.15       94.50         Senatobia Healthcare & Rehab       106       89.15       94.50         Tippah County       240       84.08       201.80         Diversicare of Ripley       140       83.58       117.01         Rest Haven Health & Rehab       60       78.16       46.90         Tippah County Nursing Home       40       94.74       37.90         Tishomingo County       178       94.96       169.02         Tishomingo Community Living Center       73       94.87       69.25         Tishomingo Manor Nursing Home       105       95.02       99.77         Tunica County       105       90.85       54.51         Union County       180         New Albany Health & Rehab Center       120       85.34       102.41	Tallahatahia Caunty			
Tate County       Senatobia Healthcare & Rehab       106       89.15       94.50         Tippah County       240       84.08       201.80         Diversicare of Ripley       140       83.58       117.01         Rest Haven Health & Rehab       60       78.16       46.90         Tippah County Nursing Home       40       94.74       37.90         Tishomingo County       178       94.96       169.02         Tishomingo Community Living Center       73       94.87       69.25         Tishomingo Manor Nursing Home       105       95.02       99.77         Tunica County       105       90.85       54.51         Union County       180         New Albany Health & Rehab Center       120       85.34       102.41		ne	04.07	02.07
Senatobia Healthcare & Rehab       106       89.15       94.50         Tippah County       240       84.08       201.80         Diversicare of Ripley       140       83.58       117.01         Rest Haven Health & Rehab       60       78.16       46.90         Tippah County Nursing Home       40       94.74       37.90         Tishomingo County       178       94.96       169.02         Tishomingo Community Living Center       73       94.87       69.25         Tishomingo Manor Nursing Home       105       95.02       99.77         Tunica County       105       90.85       54.51         Union County       180         New Albany Health & Rehab Center       120       85.34       102.41	Talianatonie General Hospital	90	94.97	93.07
Tippah County       240       84.08       201.80         Diversicare of Ripley       140       83.58       117.01         Rest Haven Health & Rehab       60       78.16       46.90         Tippah County Nursing Home       40       94.74       37.90         Tishomingo County       178       94.96       169.02         Tishomingo Community Living Center       73       94.87       69.25         Tishomingo Manor Nursing Home       105       95.02       99.77         Tunica County       105       90.85       54.51         Union County       180         New Albany Health & Rehab Center       120       85.34       102.41	~~~~~~~~~~~~~~~~~~~~~~~~~~~~~~~~~~~~~~~			
Diversicare of Ripley       140       83.58       117.01         Rest Haven Health & Rehab       60       78.16       46.90         Tippah County Nursing Home       40       94.74       37.90         Tishomingo County       178       94.96       169.02         Tishomingo Community Living Center       73       94.87       69.25         Tishomingo Manor Nursing Home       105       95.02       99.77         Tunica County       10       54.51         Union County       180         New Albany Health & Rehab Center       120       85.34       102.41	Senatobia Healthcare & Rehab	106	89.15	94.50
Diversicare of Ripley       140       83.58       117.01         Rest Haven Health & Rehab       60       78.16       46.90         Tippah County Nursing Home       40       94.74       37.90         Tishomingo County       178       94.96       169.02         Tishomingo Community Living Center       73       94.87       69.25         Tishomingo Manor Nursing Home       105       95.02       99.77         Tunica County       10       54.51         Union County       180         New Albany Health & Rehab Center       120       85.34       102.41	Tippah County	240	84.08	201.80
Rest Haven Health & Rehab       60       78.16       46.90         Tippah County Nursing Home       40       94.74       37.90         Tishomingo County       178       94.96       169.02         Tishomingo Community Living Center       73       94.87       69.25         Tishomingo Manor Nursing Home       105       95.02       99.77         Tunica County       100       90.85       54.51         Union County       180         New Albany Health & Rehab Center       120       85.34       102.41	***************************************			
Tishomingo County       178       94.96       169.02         Tishomingo Community Living Center       73       94.87       69.25         Tishomingo Manor Nursing Home       105       95.02       99.77         Tunica County       Tunica County Health & Rehab       60       90.85       54.51         Union County       180         New Albany Health & Rehab Center       120       85.34       102.41		60	78.16	46.90
Tishomingo Community Living Center       73       94.87       69.25         Tishomingo Manor Nursing Home       105       95.02       99.77         Tunica County       0       90.85       54.51         Union County       180         New Albany Health & Rehab Center       120       85.34       102.41	Tippah County Nursing Home	40	94.74	37.90
Tishomingo Community Living Center       73       94.87       69.25         Tishomingo Manor Nursing Home       105       95.02       99.77         Tunica County       0       90.85       54.51         Union County       180         New Albany Health & Rehab Center       120       85.34       102.41	Tiphomings County	470	04.00	400.00
Tishomingo Manor Nursing Home       105       95.02       99.77         Tunica County       0       90.85       54.51         Union County       180         New Albany Health & Rehab Center       120       85.34       102.41	······································			
Tunica County       60       90.85       54.51         Union County       180         New Albany Health & Rehab Center       120       85.34       102.41				
Tunica County Health & Rehab       60       90.85       54.51         Union County       180         New Albany Health & Rehab Center       120       85.34       102.41	rishorningo Marior Nursing Home	100	95.02	99.77
Union County         180           New Albany Health & Rehab Center         120         85.34         102.41	Tunica County			
New Albany Health & Rehab Center 120 85.34 102.41	Tunica County Health & Rehab	60	90.85	54.51
New Albany Health & Rehab Center 120 85.34 102.41	Union County	180		
	***************************************		85 34	102 41
	Union County Health& Rehab	60	88.49	53.09

#### **Table 5 Continued**

### 2019 Nursing Facility Licensed Beds, Occupancy Rates and Average Daily Census

	Licensed	Occupancy	
Facility	Bed	Rate	ADC
Walthall County	120	125.93	151.11
Diversicare of Tylertown	60	178.33	107.00
Billdora Senior Care	60	73.52	44.11
W	007	05.10	04000
Warren County	367	85.10	312.33
Heritage House Nursing Center	60	93.80	56.28
Shady Lawn Health & Rehab	100	79.87	79.87
The Bluffs Rehab & Healthcare	107	88.52	94.72
Vicksburg Convalescent Home	100	81.46	81.46
Washington County	356	89.74	319.48
Arbor Walk Healthcare Center	60	90.57	54.34
Legacy Manor Nursing & Rehab Center	60	88.11	52.87
Mississippi Care Center of Greenville	116	90.87	105.41
River Heights Healthcare Center	60	89.26	53.55
Washington Care Center	60	88.86	53.32
Wayne County			
Pine View Health & Rehab Center	90	95.24	85.72
Webster County	155	91.24	141.42
Diversicare of Eupora	119	90.07	107.19
Webster Health Services Nursing Facility	36	95.10	34.24
Wilkinson County			
Wilkinson County Senior Care	90	93.78	84.40
Winston County	180	96.24	173.24
Louisville Healthcare	60	95.24	57.15
Winston County Nursing Home	120	96.74	116.09
Yalobusha County			
Yalobusha County Nursing Home	122	91.56	111.71
Yazoo County	240	91.98	220.76
Martha Coker Green House Homes	60	93.61	56.16
Yazoo City Rehab & Healthcare	180	91.44	164.59

Table 6

Nursing Facility Bed Count by County and Type of Accommodation as of December 31, 2019

Facility	Licensed Bed	Beds Set Up	Private	Semi- Private	Ward
Total	19,064	18,752	4,143	13,755	536
Percentage Distribution	100.0	98.5	21.7	72.2	2.8
	10010	30.0	21.7	72.2	
Adams County	254	246	34	208	4
Alcorn County	264	264	36	228	0
Amite County	80	80	16	64	0
Attala County	270	270	16	242	12
Benton County	60	60	4	56	0
Bolivar County	350	350	82	214	54
Calhoun County	155	155	33	122	0
Carroll County	60	60	18	42	0
Chickasaw County	139	139	105	34	0
Choctaw County	73	73	47	26	0
Claiborne County	75	75	5	70	0
Clarke County	120	120	6	114	0
Clay County	160	160	36	124	0
Coahoma County	156	152	20	132	0
Copiah County	120	120	12	108	0
Covington County	270	270	74	184	12
DeSoto County	320	320	50	270	0
Forrest County	536	536	130	400	6
Franklin County	60	60	12	48	0
George County	120	120	42	78	0
Greene County	120	120	42	78	0
Grenada County	226	226	23	152	51
Hancock County	202	202	32	38	0
Harrison County	869	864	134	724	6
Hinds County	1,577	1,569	284	1,206	79
Homes County	140	140	22	118	0
Humphreys County	60	60	2	58	0
Itawamba County	196	196	24	172	0
Jackson County	528	461	117	344	0

Table 6

Nursing Facility Bed Count by County and Type of Accommodation as of December 31, 2019

Facility	Licensed Bed	Beds Set Up	Private	Semi- Private	Ward
Japan County	110	110	F.0	46	
Jasper County		110	58	_	6
Jefferson County	60	59	9	50	0
Jefferson Davis County	55	55	31	24	0
Jones County	428	428	36	388	4
Kemper County	60	60	4	56	0
Lafayette County	330	330	32	286	12
Lamar County	180	174	54	120	0
Lauderdale County	839	817	189	620	8
Lawrence County	60	60	10	50	0
Leake County	143	143	43	100	0
Lee County	487	487	168	280	39
Leflore County	380	340	86	254	0
Lincoln County	320	280	66	214	0
Lowndes County	380	379	52	306	21
Madison County	455	455	274	181	0
Marion County	292	292	61	222	9
Marshall County	180	180	12	168	0
Monroe County	332	325	22	294	9
Montgomery County	120	117	35	82	0
Neshoba County	340	340	142	198	0
Newton County	180	178	8	170	0
Noxubee County	60	60	4	56	0
Oktibbeha County	179	179	9	170	0
Panola County	190	190	49	102	39
Pearl River County	300	300	76	224	0
Perry County	60	60	8	52	0
Pike County	315	315	49	266	0
Pontotoc County	164	164	46	118	0
Prentiss County	143	143	7	136	0
Quitman County	60	60	2	58	0
Rankin County	826	826	185	380	75
Scott County	140	140	13	124	3
Sharkey County	54	54	4	50	0

Table 6

Nursing Facility Bed Count by County and Type of Accommodation as of December 31, 2019

Facility	Licensed Bed	Beds Set Up	Private	Semi- Private	Ward
Simpson County	180	120	4	116	0
Smith County	116	116	4	112	0
Stone County	158	158	14	144	0
Sunflower County	246	246	66	180	0
Tallahatchie County	98	98	94	4	0
Tate County	106	106	20	86	0
Tippah County	240	228	56	172	0
Tishomingo County	178	178	88	78	12
Tunica County	60	60	2	58	0
Union County	180	174	8	166	0
Walthall County	120	120	18	102	0
Warren County	367	348	38	274	36
Washington County	356	356	94	250	12
Wayne County	90	90	2	88	0
Webster County	155	154	44	110	0
Wilkinson County	90	90	24	66	0
Winston County	180	180	154	26	0
Yalobusha County	122	122	44	78	0
Yazoo County	240	240	67	146	27

Accommodation data was not provided by four facilities.

NOTE: Percentage data from *Table 7 Nursing Facility Bed Count and Percentage Distribution by Type of Accommodation as of December 31, 2019 was* included in Table 6.

Table 9

Nursing Facilities by Bed Size and County as of December 31, 2019

	Under 60	60 to 119	120 to 179	180 to 239	240 & up	Total
Total	19	126	56	7	0	208
Percent of Total	9.13	60.58	26.92	3.37	0.00	100.00
Adams County	1	2	0	0	0	3
Alcorn County	1	1	1	0	0	3
Amite County	0	1	0	0	0	1
Attala County	0	0	2	0	0	2
Benton County	0	1	0	0	0	1
Bolivar County	1	3	1	0	0	5
Calhoun County	1	0	1	0	0	2
Carroll County	0	1	0	0	0	1
Chickasaw County	0	2	0	0	0	2
Choctaw County	0	1	0	0	0	1
Claiborne County	0	1	0	0	0	1
Clarke County	0	0	1	0	0	1
Clay County	0	2	0	0	0	2
Coahoma County	0	2	0	0	0	2
Copiah County	0	2	0	0	0	2
Covington County	0	2	1	0	0	3
DeSoto County	0	1	2	0	0	3
Forrest County	0	3	1	1	0	5
Franklin County	0	1	0	0	0	1
George County	0	2	0	0	0	2
Greene County	0	2	0	0	0	2
Grenada County	0	2	0	0	0	2
Hancock County	0	1	1	0	0	2
Harrison County	0	4	1	2	0	7
Hinds County	0	9	5	1	0	15
Holmes County	0	2	0	0	0	2
Humphreys County	0	1	0	0	0	1
Itawamba County	0	1	1	0	0	2
Jackson County	0	3	2	0	0	5
Jasper County	0	1	0	0	0	1
Jefferson County	1	0	0	0	0	1

NOTE: Nursing facility totals by bed size and Percentage data totals from *Table 8 Nursing Facilities by Bed Size* as of *December 31, 2019* were included in Table 9.

Table 9

Nursing Facilities by Bed Size and County as of December 31, 2019

	Under 60	60 to 119	120 to 179	180 to 239	240 & up	Total
Jeff Davis County	1	0	0	0	0	1
Jones County	0	1	3	0	0	4
Kemper County	0	1	0	0	0	1
Lafayette County	0	0	1	1	0	2
Lamar County	0	1	1	0	0	2
Lauderdale County	1	5	3	0	0	9
Lawrence County	0	1	0	0	0	1
Leake County	1	1	0	0	0	2
Lee County	0	1	3	0	0	4
Leflore County	0	1	2	0	0	3
Lincoln County	1	2	1	0	0	4
Lowndes County	0	2	2	0	0	4
Madison County	0	3	2	0	0	5
Marion County	0	3	0	0	0	3
Marshall County	0	1	1	0	0	2
Monroe County	0	1	2	0	0	3
Montgomery County	0	0	1	0	0	1
Neshoba County	0	1	2	0	0	3
Newton County	0	1	1	0	0	2
Noxubee County	0	1	0	0	0	1
Oktibbeha County	0	2	0	0	0	2
Panola County	0	1	1	0	0	2
Pearl River County	0	1	2	0	0	3
Perry County	0	1	0	0	0	1
Pike County	1	0	2	0	0	3
Pontotoc County	1	2	0	0	0	3
Prentiss County	0	2	0	0	0	2
Quitman County	0	1	0	0	0	1
Rankin County	4	5	0	1	0	10
Scott County	1	0	1	0	0	2
Sharkey County	1	0	0	0	0	1
Simpson County	0	1	1	0	0	2
Smith County	0	1	0	0	0	1
Stone County	1	1	0	0	0	2
Sunflower County	0	3	0	0	0	3
Tallahatchie County	0	1	0	0	0	1
Tate County	0	1	0	0	0	1

Table 9

Nursing Facilities by Bed Size and County as of December 31, 2019

	Under 60	60 to 119	120 to 179	180 to 239	240 & up	Total
Tippah County	1	1	1	0	0	3
Tishomingo County	0	2	0	0	0	2
Tunica County	0	1	0	0	0	1
Union County	0	1	1	0	0	2
Walthall County	0	2	0	0	0	2
Warren County	0	4	0	0	0	4
Washington County	0	5	0	0	0	5
Wayne County	0	1	0	0	0	1
Webster County	1	1	0	0	0	2
Wilkinson County	0	1	0	0	0	1
Winston County	0	1	1	0	0	2
Yalobusha County	0	0	1	0	0	1
Yazoo County	0	1	0	1	0	2

Table 10

Patients Served During 2019
in Nursing Facilities by Age Group and Sex

Age	Total	Percent
Total	41,230	100.0
<18	0	0.0
18-44	604	1.5
45-64	5,770	14.0
65-74	9,904	24.0
75-84	12,399	30.1
>=85	11,302	27.4
unkown*	1,251	3.0
Sex	41,230	100.0
Male	16,518	40.1
Female	24,712	59.9

<sup>\*</sup> Data not available for some age categories.

Table 11

Number of Total Nursing Facility Patients by Sex in 2019

	Total	Male	Female
Total Patients December 31, 2018	16,275	6,133	10,142
New Admissions	24,955	10,385	14,570
Discharges	20,851	8,711	12,140
Deaths	4,153	1,673	2,480
Total Patients December 31, 2019	16,226	6,134	10,092

Table 12

#### Ambulation Status of Patients in Nursing Facilities as of December 31, 2019 and Total Days of Patient Care

Total	16,226	100.6
Ambulant	6,421	39.6
Non-Ambulant	9,855	60.7
Unknown*	46	0.3
Total patient days**	5,773,595	

<sup>\*</sup>Data not available by ambulation category.

<sup>\*\*</sup>Patient days not provided by twelve facilities.

Table 13
2019 Nursing Facility Admissions

	Total	Percent
Total	24,955	100.0
Hospital	20,658	82.8
Another Nursing Home	1,335	5.3
Own or Relatives Home	2,279	9.1
Other	427	1.7
Unknown*	256	1.0

<sup>\*</sup>Data not available by admissions category.

Table 14
2019 Nursing Home Admissions by Fee Source

	Total	Percent
Total	24,955	100.0
Medicare	16,406	65.7
Medicaid	3,659	14.7
Patients and/or Relatives	1,140	4.6
VA Sponsored	208	0.8
Welfare Only	53	0.2
Welfare and Other Sources	15	0.1
All Other Sources	3,385	13.6
Unknown**	89	0.5

<sup>\*\*</sup>Data not available by admissions by fee source category.

Table 15

Destination of Patients Discharged from Nursing Homes During 2019

	Total	Percent
Total	25,004	100
Deaths	4,153	16.6
Live Discharges	20,851	83.4
	*	
Live Discharges	20,851	100
Returned to Own or Relatives Home	11,537	55.3
Transferred to Hospital	7,092	34.0
Transferred to Another Nursing Home	1,497	7.2
All Others	774	3.7
Unknown**	49	0.2

<sup>\*\*</sup>Data not available by destination category.

Table 16
2019 Selected Skilled Nursing Facility Data

County	Total Patient Days	Total Admissions	Patients Served
Total	5,773,595	24,955	41,230
Adams County	49,671	284	495
Alcorn County	81,867	657	888
Amite County	25,356	77	146
Attala County	87,507	189	432
Benton County	19,573	74	128
Bolivar County	101,604	280	619
Calhoun County	46,845	77	202
Carroll County	18,736	44	95
Chickasaw County	48,926	103	236
Choctaw County	22,773	41	99
Claiborne County	26,703	36	106
Clarke County	41,212	103	220
Clay County	45,515	135	258
Coahoma County	47,099	218	340
Copiah County	41,411	82	195
Covington County	90,530	273	516
DeSoto County	105,890	730	1,033
Forrest County	183,696	725	1,224
Franklin County	20,541	50	104
George County	32,129	198	287
Greene County	39,880	95	196
Grenada County	65,498	271	454
Hancock County	22,759	160	226
Harrison County	256,822	1,714	2,407
Hinds County	490,016	2,371	3,801
Holmes County	46,732	105	224
Humphreys County	19,404	32	88
Itawamba County	62,285	575	747
Jackson County	144,416	929	1,311
Jasper County	39,530	25	132
Jefferson County	18,326	50	101
Jeff Davis County	18,224	63	112
Jones County	126,780	324	667
Kemper County	21,624	14	72

Table 16 Continued
2019 Selected Skilled Nursing Facility Data

County	Total Patient Days	Total Admissions	Patients Served
Lafayette County	104,984	486	772
Lamar County	51,291	193	337
Lauderdale County	228,224	751	1,380
Lawrence County	20,613	80	128
Leake County	33,425	103	236
Lee County	163,919	866	1,322
Leflore County	111,239	349	648
Lincoln County	79,211	492	717
Lowndes County	126,228	457	790
Madison County	155,341	906	1,328
Marion County	61,321	297	545
Marshall County	61,609	534	694
Monroe County	105,095	469	751
Montgomery County	39,083	94	196
Neshoba County	93,142	597	917
Newton County	60,877	96	251
Noxubee County	20,147	26	80
Oktibbeha County	60,099	223	391
Panola County	20,995	265	416
Pearl River County	98,650	471	736
Perry County	19,322	65	118
Pike County	102,460	615	884
Pontotoc County	56,993	231	383
Prentiss County	39,115	213	330
Quitman County	17,561	43	93
Rankin County	204,781	1,119	1,706
Scott County	46,825	102	226
Sharkey County	18,118	29	77
Simpson County	41,452	102	259
Smith County	40,096	71	181
Stone County	29,148	246	364
Sunflower County	87,820	164	406

Table 16 Continued
2019 Selected Skilled Nursing Facility Data

County	Total Patient Days	Total Admissions	Patients Served
Tallahatchie County	33,971	38	134
Tate County	34,492	204	303
Tippah County	73,656	340	545
Tishomingo County	61,693	345	517
Tunica County	19,897	36	90
Union County	56,760	322	473
Walthall County	55,156	107	205
Warren County	114,000	538	853
Washington County	116,612	342	648
Wayne County	31,286	51	136
Webster County	51,620	173	308
Wilkinson County	30,806	49	135
Winston County	63,232	181	355
Yalobusha County	40,773	63	170
Yazoo County	80,577	307	535

# Intermediate Care Facilities for Individuals with Intellectual Disabilities (ICF-IID)

Table 17

ICF-IID Bed Count, Patient Census, Patients Served and New Admissions as Of December 31, 2019

	2019
Counties with ICF-IIDs on December 31	9
ICF-IID Facilities on December 31:	14
Bed Count on December 31:	2,286
Patients on December 31:	2,061
Patients Served During the Year:	2,232
New Admissions During the Year:	112
Live Discharges During the Year:	129
Deaths During the Year:	42
Patient Days During the Year:	757,854

Table 18

ICF-IID Ownership and Percentage Distribution by Number of Facilities and Licensed Beds as of December 31, 2019

	Facil	ities	Licensed		
	Number	Number Percent I		Percent	
Total	14	100.00	2,286	100.00	
Proprietary	5	35.71%	669	29.27%	
Nonprofit	1	7.14%	20	0.87%	
Public	8	57.14%	1,597	69.86%	

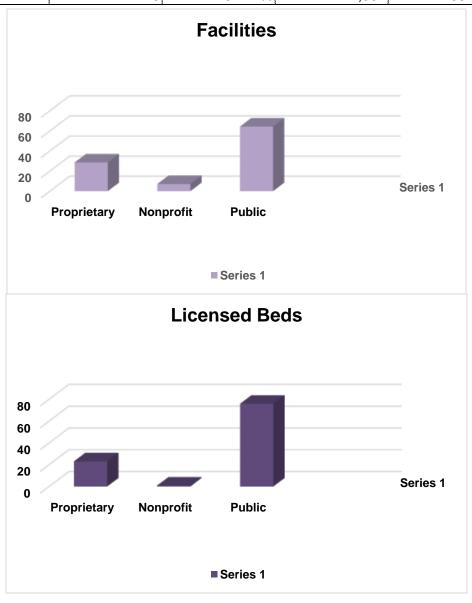


Table 19

ICF-IID Employees and Percentage Distribution
By Title and Whether Full-Time or Part-Time as of December 31, 2019

	Total		Full-	Full-Time		Part-Time	
Employees by Type	Number	Percent	Number	Percent	Number	Percent	
Total	4,502	100	4,274	100	228	100	
Administrator	104	2.3	104	2.4	0	0.0	
Clerical	93	2.1	92	2.2	1	0.4	
R.N.	152	3.4	143	3.3	9	3.9	
L.P.N.	282	6.3	256	6.0	26	11.4	
CNAs (Aide, Orderly)	11	0.2	10	0.2	1	0.4	
Direct Care Workers	2,565	57.0	2,432	56.9	133	58.3	
Housekeeping Staff	84	1.9	75	1.8	9	3.7	
Laundry Workers	34	0.7	32	0.7	2	0.7	
Dietitian (ADA)	21	0.5	11	0.2	10	4.4	
Food Service Supervisor	26	0.6	26	0.6	0	0.0	
Cook and Food Workers	136	3.0	126	2.9	10	4.4	
Physical Therapist	8	0.2	1	0.0	7	3.1	
Pharmacist	15	0.3	7	0.2	8	3.5	
Other Workers	974	21.6	961	22.5	13	5.7	

Table 20
Licensed Bed Capacity and Beds Set Up and Staffed for ICF-IIDs as of December 31, 2019

Facilities	County	Licensed Beds	Beds Set Up and Staffed
Total		2,286	2,001
Canton Manor	Madison	132	132
Delta Manor	Coahoma	132	132
Hillside ICF-IID	Jones	105	105
Hudspeth Regional Center	Rankin	365	172
Lincoln Residential	Lincoln	140	140
Millcreek ICF-IID	Simpson	125	125
Mississippi Adolescent Center	Lincoln	36	36
Paul D Cotton ICF-IID	Jones	80	80
Pecan Grove ICF-IID	Jones	180	180
Rolling Hills Development Center	Oktibbeha	140	140
Son Valley	Madison	20	20
South Mississippi Regional Center	Harrison	180	173
W L Jaquith	Simpson	198	165
Woodlane ICF-IID	Lafayette	453	401

Table 21

2019 ICF-IID Licensed Beds, Occupancy Rates and Average Daily Census

County	Licensed Beds	Beds Set Up and Staffed	Occup. Rate	ADC	Private	Semi- Private	Ward
	yeesseesseesseesseesseesseesseesseessee	poonoonoonoonoonoonoonoonoonoo					
Total	2,286	2,001	90.83	2,076.31	276	1,252	473
Percentage Distribution of Total Licensed	100	87.5			12.1	54.8	20.7
Coahoma							
Delta Manor	132	132	99.98	131.98	5	58	69
Harrison County							
South Mississippi Regional Center	180	173	96.22	173.20	13	160	0
Jones County	365	365	89.09	325.17	31	186	148
Hillside ICF-IID	105	105	88.85	93.29	18	44	43
Paul D Cotten ICF-IID	80	80	89.44	71.55	4	46	30
Pecan Grove ICF-IID	180	180	89.07	160.33	9	96	75
Lafayette County							
Woodlane ICF-IID	453	401	86.44	391.57	57	344	0
Lincoln County	176	176	97.06	170.82	26	144	6
Lincoln Residential	140	140	99.94	139.91	6	128	6
Mississippi Adolescent Center	36	36	85.87	30.91	20	16	0

Table 21

2019 ICF-IID Licensed Beds, Occupancy Rates and Average Daily Census

County	Licensed Beds	Beds Set Up and Staffed	Occup. Rate	ADC	Private	Semi- Private	Ward
Madison County	152	152	99.68	151.51	13	70	69
Canton Manor	132	132	99.63	131.51	5	58	69
Son Valley	20	20	100.00	20.00	8	12	0
Oktibbeha County							
Rolling Hills Development Center	140	140	98.31	137.64	8	66	66
Rankin County							
Hudspeth Regional Center	365	172	82.69	301.83	36	40	96
Simpson County	323	290	90.59	292.59	87	184	19
W L Jaquith	198	165	85.43	169.14	73	92	0
Millcreek ICF-IID	125	125	98.76	123.45	14	92	19

Note: Data from the tables below were included in Table 21:

Table 22 ICF-IID Bed Count by County and Type of Accommodation as of December 31, 2019

Table 23 ICF-IID Bed Count and Percentage Distribution by Type of Accommodation as of December 31, 2019

Table 25

ICF-IIDs by Bed Size and County as of December 31, 2019

Under 60 60 - 119 120 - 139 180 - 239 240 & UP Total

Total	2	2	5	3	2	14
Percentage of Total	14.29	14.29	35.71	21.43	14.29	100.01
Coahoma	0	0	1	0	0	1
Harrison	0	0	0	1	0	1
Jones	0	2	0	1	0	3
Lafayette	0	0	0	0	1	1
Lincoln	1	0	1	0	0	2
Madison	1	0	1	0	0	2
Oktibbeha	0	0	1	0	0	1
Rankin	0	0	0	0	1	1
Simpson	0	0	1	1	0	2

Note: Data from the table below was included in Table 25:

Table 24 ICF-IIDs by Bed Size as of December 31, 2019

Table 26
ICF-IID Patients Served During 2019 by
Age Group and Sex

Age	Total	Percent
Total	2,232	100
<18	151	6.8
18-44	879	39.4
45-64	859	38.5
65-74	238	10.7
75-84	93	4.2
>=85	12	0.5
Sex	2,232	100
Male	1,362	61.0
Female	870	39.0

Table 27

Number of ICF-IID Patients by Sex in 2019

	Total Male		Female
Total Patients December 31, 2018	2,120	1,282	838
Admissions	112	80	32
Discharges	129	85	44
Deaths	42	30	12
Total Patients December 31, 2019	2,061	1,247	814

Table 28

Ambulation Status of ICF-IID Patients
as of December 31, 2019 and Total Days of Patient Care

	Total	Percent
Total Patients	2,061	100
Ambulant Patients	1,565	75.93
Non-Ambulant Patients	496	31.69
Total Patient Days	757,854	

Table 29
2019 ICF-IID Admissions

-	Total	Percent
Total	112	100.0
Hospital	9	8.0
Another Nursing Home	18	16.1
Own or Relative's Home	74	66.1
Other	11	9.8

Table 30 2019 ICF-IID Admissions by Fee Source

	Total	Percent
Total	112	100.0
Medicare	7	6.3
Medicaid	104	92.9
Patients and/or Relatives	0	0.0
VA Sponsored	0	0.0
Welfare Only	0	0.0
Welfare and Other Sources	0	0.0
All Other Sources	1	0.9

Table 31

Destination of ICF-IID Patients Discharged During 2019

	Total	Percent
Total *	171	100
Deaths	42	24.6
Live Discharges	129	75.4
Live Discharges	129	75.4
Returned to Own or Relatives Home	38	22.2
Transferred to Hospital	15	8.8
Transferred to Another Nursing Home	20	11.7
All Others	56	32.7

<sup>\*</sup>Includes any deaths.

Table 32
2019 Selected ICF-IID Facility Data

		Total	Total
	Patient Days	Admissions	Patients Served
Total	757,854	112	2,232
Coahoma	48,172	8	140
Harrison	63,219	2	182
Jones	118,686	15	344
Lafayette	142,923	6	420
Lincoln	62,350	21	192
Madison	55,302	17	168
Oktibbeha	50,238	10	150
Rankin	110,167	5	310
Simpson	106,797	28	326

## Psychiatric Residential Treatment Facilities

Table 33

Psychiatric Residential Treatment Facility Bed Count, Patient Census, Patients Served and New Admissions as of December 31, 2019

	2019
Counties with PRTFs on December 31	8
PRTF Facilities on December 31:	9
Bed Count on December 31:	397
Patients on December 31:	453
Patients Served During the Year:	1,310
New Admissions During the Year:	833
Live Discharges During the Year:	857
Deaths During the Year:	0
Patient Days During the Year:	124,535

Table 34

Psychiatric Residential Treatment Facility Ownership and Percentage Distribution by Number of Facilities and Licensed Beds as of December 31, 2019

	Facilities		Licensed I	Beds
	Number	Percent	Number of Beds	Percent
Total	9	100.00	397	100.00
Proprietary	4	44.44%	168	42.32%
Nonprofit	2	22.22%	80	20.15%
Public	3	33.33%	149	37.53%

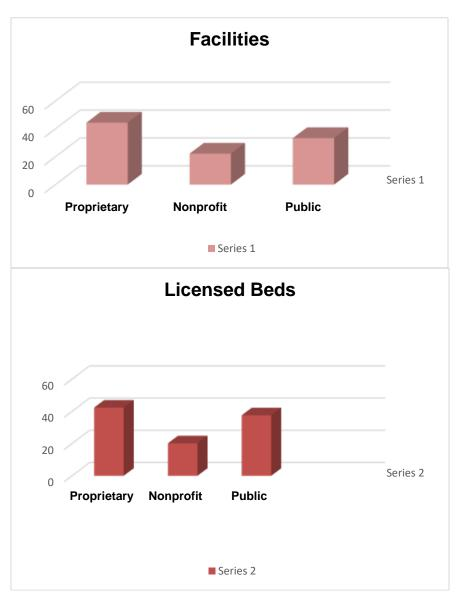


Table 35

Psychiatric Residential Treatment Facility Employees
and Percentage Distribution by Title and Whether Full-Time or Part-Time
as of December 31, 2019

	Total		Full-Time		Part-	Γime
Employees by Type	Number	Percent	Number	Percent	Number	Percent
Total	991	100	793	100	198	100
Administrator	12	1.2	12	1.4	0	0.0
Clerical	15	1.5	13	1.6	2	1.1
R.N.	59	5.9	47	5.9	12	6.1
L.P.N.	28	2.8	24	3.0	4	2.0
CNAs (Aide, Orderly)	3	0.3	3	0.4	0	0.0
Direct Care Workers	592	59.7	469	59.1	123	62.1
Housekeeping Staff	27	2.7	17	2.1	10	4.8
Laundry Workers	4	0.4	3	0.4	1	0.3
Dietitian (ADA)	4	0.4	1	0.1	3	1.5
Food Service Supervisor	7	0.7	6	0.7	1	0.5
Cook and Food Workers	30	3.0	20	2.5	10	5.0
Physical Therapist	1	0.1	0	0.0	1	0.5
Pharmacist	3	0.3	2	0.3	1	0.5
Other Workers	209	21.1	178	22.4	31	15.6

Table 36

Licensed Bed Capacity and Beds Set Up and Staffed for Psychiatric Residential Treatment Facilities as of December 31, 2019

Facility	County	Licensed Beds	Beds Set Up and Staffed
Total		397	374
Canopy Childrens Solutions	Harrison	20	20
Canopy Childrens Solutions Jackson	Hinds	60	60
Crossroads	Rankin	16	16
Diamond Grove Center	Winston	55	32
Millcreek	Simpson	57	57
Millcreek of Pontotoc	Pontotoc	51	51
Parkwood Behavioral Health System	DeSoto	40	40
Specialized Treatment Facility	Harrison	38	38
The Crossings	Lauderdale	60	60

Table 37

2019 Psychiatric Residential Treatment Facility Licensed Beds,
Occupancy Rates and Average Daily Census

County	Licensed Beds	Beds Set Up and Staffed	Occup. Rate	ADC	Private	Semi- Private	Ward
Total	397	374	85.94	341.19	42	180	134
Percentage Distribution of Total Licensed	100	94.2			10.6	45.3	33.8
DeSoto County							
Parkwood Behavioral Health System	40	40	91.58	36.63	0	0	40
Harrison County	58	58	0.00	0.00	22	16	0
Canopy Childrens Solutions	20	20	0.00	0.00	0	0	0
Specialized Treatment Facility	38	38	101.18	38.45	22	16	0
Hinds County							
Canopy Childrens Solutions Jackson	60	60	95.34	57.20	0	60	0
Lauderdale County							
The Crossings	60	60	100.16	60.09	0	6	55
Pontotoc County							
Millcreek of Pontotoc	51	51	98.73	50.35	15	0	36

Table 37

2019 Psychiatric Residential Treatment Facility Licensed Beds,
Occupancy Rates and Average Daily Census

County	Licensed Beds	Beds Set Up and Staffed	Occup. Rate	ADC		Private	Semi- Private	Ward
Rankin								
Crossroads	16	16	89.86	14.38	-	2	14	0
Simpson County					_			
Millcreek	57	57	97.81	55.75	_	3	52	3
					_			
Winston County					_			
Diamond Grove Center	55	32	51.52	28.33		0	32	0

NOTE: Data from the tables below were included in Tables 37:

Table 38 - Psychiatric Residential Treatment Facility Bed Count by County and Type of Accommodation as of December 31, 2019

Table 39 - Psychiatric Residential Treatment Facility Bed Count and Percentage Distribution by Type of Accommodation as of December 31, 2019

Table 40

Patients Served During 2019
in Psychiatric Residential Treatment Facilities
by Age Group and Sex

Age	Total	Percent
Total	1,310	100
<18	1,310	100.0
18-44	0	0.0
45-64	0	0.0
65-74	0	0.0
75-84	0	0.0
>=85	0	0.0
Sex	1,310	100
Male	792	60.5
Female	518	39.5

Table 41

Number of Psychiatric Residential Treatment Facility Patients by Sex in 2019

	Total	Male	Female
Total Patients December 31, 2018	477	288	189
Admissions	833	504	329
Discharges	857	530	327
Deaths	0	0	0
Total Patients December 31, 2019	453	262	191

Table 42

Ambulation Status of Patients in Psychiatric Residential Treatment Facilities as of December 31, 2019 and Total Days of Patient Care

	Total	Percent
Total Patients	453	100
Ambulant Patients	453	100.00
Non-Ambulant Patients	0	0.00
Total Patient Days	124,535	

55

Table 43
2019 Residential Psychiatric Treatment Facility Admissions

	Total	Percent
Total	833	100.0
Hospital	563	67.6
Another Nursing Home	0	0.0
Own or Relative's Home	60	7.2
Other	210	25.2

Table 44
2019 Psychiatric Residential Treatment Facility Admissions by Fee Source

	Total	Percent 100.0	
Total	833		
Medicare	0	0.0	
Medicaid	796	95.6	
Patients and/or Relatives	1	0.1	
VA Sponsored	0	0.0	
Welfare Only	0	0.0	
Welfare and Other Sources	20	2.4	
All Other Sources	16	1.9	

56

Table 45

Destination of Patients Discharged from Psychiatric Residential Treatment Facilities During 2019

	Total	Percent
Total *	857	100
Deaths	0	0.0
Live Discharges	857	100.0
•	,	
Live Discharges	857	100.0
Returned to Own or Relatives Home	645	75.3
Transferred to Hospital	79	9.2
Transferred to Another Nursing Home	0	0.0
All Others	133	15.5

<sup>\*</sup> Includes any deaths.

Table 46
2019 Selected Psychiatric Residential Treatment Facility Data
Total

Admissions

**Patients Served** 

**Patient Days** 

Total	124,535	833	1,310
DeSoto	13,370	82	115
Harrison	14,033	85	128
Hinds	20,879	138	334
Lauderdale	21,934	134	194
Pontotoc	18,379	151	199
Rankin	5,248	52	67
Simpson	20,350	120	174
Winston	10,342	71	99

57

# **Personal Care Homes**

Table 47

Personal Care Home Bed Count, Patient Census, Patients Served and New Admissions as of December 31, 2019

	2019
Counting with Englished on December	FO
Counties with Facilities on December	56
Facilities on December 31:	200
Bed Count on December 31:	7,628
Patients on December 31:	5,518
Patients Served During the Year:	7,827
New Admissions During the Year:	2,533
Live Discharges During the Year:	1,436
Deaths During the Year:	873
Patient Days During the Year:	1,999,518

Table 48

Personal Care Home Ownership and Percentage Distribution by Number of Homes and Licensed Beds as of December 31, 2019

	Facilities		License	d Beds
	Number Percent		Number	Percent
Total	200	100.00	7,628	100.00
Proprietary	160	80.00	6,365	83.44
Nonprofit	29	14.50	880	11.54
Public	11	5.50	383	5.02

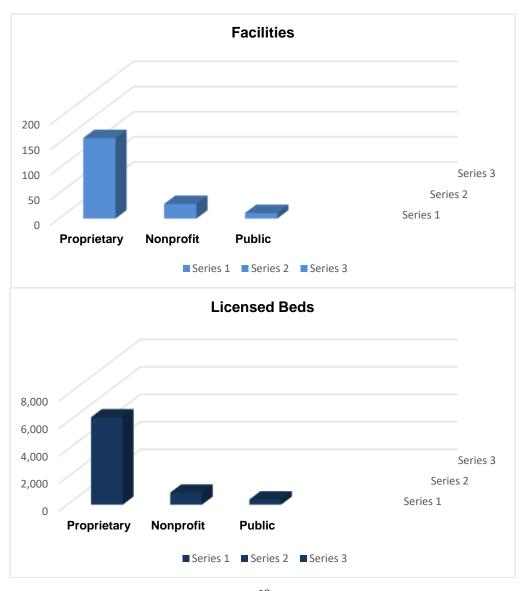


Table 49

Personal Care Home Employees and Percentage Distribution
By Title and Whether Full-Time or Part-Time as of December 31, 2019

		Total	Full-Time		Part-	Time
Employees by Type	Number	Percent	Number	Percent	Number	Percent
Total	5,597	100	3,808	100	1,789	100
Administrator	242	4.31	230	6.03	12	0.67
Clerical	172	3.07	141	3.69	31	1.71
R.N.	211	3.77	86	2.26	125	6.99
L.P.N.	777	13.88	454	11.92	323	18.06
CNAs	798	14.26	569	14.94	229	12.80
Direct Care Workers	1,803	32.21	1,297	34.06	506	28.29
Housekeeping Staff	263	4.70	194	5.10	69	3.86
Laundry Worker	81	1.45	55	1.44	26	1.45
Dietitian (ADA)	95	1.70	5	0.13	90	5.03
Food Service Supervisor	126	2.24	102	2.67	24	1.34
Cooks and Food Workers	680	12.15	429	11.27	251	14.03
Physical Therapist	37	0.66	17	0.45	20	1.12
Pharmacist	19	0.34	4	0.11	15	0.84
Other	294	5.25	226	5.94	68	3.80

Table 50

Licensed Bed Capacity and Beds Set Up and Staffed for Personal Care Homes as of December 31, 2019

Facility	County	Licensed Beds	Beds Set Up and Staffed
Total		7,628	6,317
Alden Pointe Assisted Living	Lamar	45	37
Aldersgate Assisted Living	Lauderdale	58	53
Alpha Omega Personal Care Home	Hinds	13	13
Amelia's Garden Assisted Living	George	15	15
Annie's House, II	Sunflower	26	26
Annie's House, III	Bolivar	20	20
Aston Court Retirement Community	Pike	50	24
Atwood Personal Care Home	Attala	30	30
Atwood Personal Care Home Noxapater	Winston	17	12
Atwood Personal Care Home Philadelphia	Neshoba	38	25
Avonlea Assisted Living & Retirement	Lee	72	56
Bay Cove Assisted Living	Harrison	142	108
Beau Ridge Memory Care	Madison	74	45
Bee Hive Homes of Brookhaven	Lincoln	16	15
Bee Hive Homes of Carthage	Leake	16	16
Bee Hive Homes of Forest	Scott	16	15
Bee Hive Homes of Louisville	Winston	20	20
Bee Hive Homes of Marion	Lauderdale	16	16
Beehive Homes of Newton	Newton	13	12
Bee Hive Homes of Philadelphia	Neshoba	15	15
Bee Hive Homes of Picayune	Pearl River	14	14
Bee Hive Homes of Starkville	Oktibbeha	16	15
Belmont Gardens Personal Care Home	Warren	32	22
Blueberry Hill Personal Care Home	Pearl River	11	11
Brandon Court	Rankin	6	6
Briar Hill Rest Home Personal Care Home	Rankin	2	2
Broadway Manor Residential Care Home	Washington	11	11
Brookdale Biloxi	Harrison	105	72
Brookdale Brandon	Rankin	120	106
Brookdale Clinton	Hinds	108	108
Brookdale Hattiesburg I	Forrest	90	60
Brookdale Hattiesburg II	Forrest	56	36
Brookdale Meridian	Lauderdale	110	78
Brookdale Oxford	Lafayette	90	80

Facility	County	Licensed Beds	Beds Set Up and Staffed
Brookdale Ridgeland	Madison	100	84
Brookdale Senior Living	Harrison	105	96
Brooklyn Hall Personal Care Home	Choctaw	14	13
Brookwood Villa Personal Care Home	Wayne	30	27
Bruce Community Living Center	Calhoun	20	17
Buckman Enrichment Home	Tate	20	20
Camellia Estates	Pike	48	48
Chapman Oaks	Harrison	11	11
Charleston Place	Itawamba	46	43
Christian Care Personal Care Home	Madison	31	31
Christopher's Manor Assisted Living Inc.	Marshall	46	38
Church Street Manor	Pontotoc	40	38
Cleveland Personal Care Home Residential Living	Bolivar	85	62
Collegeview Personal Care Home	Lowndes	6	6
Comfortcare Assisted Living	Jones	12	12
Community Development Assisted Living I	Perry	30	30
Community Development Assisted Living II	Perry	12	12
Cottonwood Manor	Jones	24	24
Country Comfort	Forrest	15	11
Country Cottage	Alcorn	29	25
Countrywood Manor	Itawamba	78	47
Country Meadow Personal Care Home	Leflore	18	17
Covington Ridge	Covington	36	29
Creekside Manor	Lee	88	53
Culpepper Place of Olive Branch	Desoto	80	80
Destiny Manor	Washington	11	11
Dogwood Corinth	Alcorn	60	42
Dogwood Fulton	Itawamba	36	27
Dogwood New Albany	Union	24	20
Dunbar Village Courtyard	Hancock	10	10
Elderly Care Center	Noxubee	15	14
Erie Street Personal Care Home	Hinds	7	11
Eva's Place Assisted Living	George	25	16
Extra Care Personal Care Home	Jones	10	10

Facility	County	Licensed	Beds Set Up
,		Beds	and Staffed
EZ Living Residential Services	Hancock	20	20
Fairfield of Batesville	Panola	54	45
Fernbrooke Personal Care Home	Chickasaw	18	17
Fisher Care	Lauderdale	8	8
Flowers Manor Personal Care	Coahoma	15	5
Fondren Cove Assisted Living	Hinds	18	18
Garden Hill Assisted Living	Lowndes	62	62
Garden Suites Assisted Living	Monroe	22	19
Generations Senior Living	Lee	40	32
Graceland of Grenada	Grenada	63	45
Guardian Angels	Jones	12	12
Harmony Court Assisted Living	Hinds	105	105
Haven Hall Assisted Living	Lincoln	2	1
Haven House	Marion	14	14
Heavenly Angels	Clay	11	11
Heritage House Assisted Living	Warren	41	41
Hermitage Gardens of Oxford	Lafayette	55	42
Hermitage Gardens of Southaven	DeSoto	65	52
Home for DVA, LLC	Winston	15	15
House of Faith	Hinds	15	15
In Loving Arms	Pearl River	15	15
Indywood Estate Personal Care Home	Bolivar	39	35
Indywood Glen	Leflore	62	55
Indywood Personal Care Home	Sunflower	29	28
Lakeview Nursing Center Personal Care Home	Harrison	10	0
Lakeview Place	Simpson	15	15
Lawson Personal Care Home	Bolivar	13	12
Lemoyne Place	Harrison	48	44
Life Point Village	DeSoto	101	64
Lighthouse	Jackson	72	51
Love & Gracious Center Service	Hinds	12	12
Lynnwood Senior Care	Jones	15	15
Madden Lighthouse	Leake	24	24
Magnolia Gardens Assisted Living of Ellisville	Jones	20	21
Magnolia Gardens Assisted Living of Laurel	Jones	48	50

Facility	County	Licensed Beds	Beds Set Up and Staffed
Magnolia Gardens of Greenville	Washington	48	48
Magnolia Home	Lauderdale	14	12
Magnolia Manor	Scott	15	15
Magnolia Manor of Tupelo	Lee	122	76
Magnolia New Albany	Union	65	38
Magnolia Place	Lamar	18	13
Magnolia Village	Adams	46	43
Makales (Mykales) Residential Living	Union	7	7
McAllister's Personal Care Home	Hinds	11	11
Meridian Living	Lauderdale	20	1
Mississippi Cares Residential Home	Hinds	24	24
Mitchell Center	Lee	60	52
Mockingbird Assisted Living	Prentiss	15	12
Montgomery Gardens	Oktibbeha	36	33
Nelson's Personal Care Facility	Washington	12	12
New Country Living Personal Care Home	Pearl River	14	14
North Grove Personal Care Home	Hinds	34	34
Northview Villa Personal Care	Jones	54	17
Oaktree Manor Assisted Living	Monroe	51	51
Oakwood Manor	Noxubee	28	17
Old Ladies Home	Madison	20	20
Olive Grove Terrance & Arbors	DeSoto	94	50
One Magnolia Place	Harrison	60	32
Open Arms Personal Care Home	Hinds	6	6
Paradise Cove	Hinds	6	6
Paradise Personal Care Home	Claiborne	5	5
Parker's Personal Care Home	Hinds	16	16
Peach Tree Village	Rankin	71	58
Phillip's Personal Care Home	Itawamba	14	14
Plain View Assisted Living	Rankin	55	47
Platinum Plus Care #2	Sunflower	13	12
Pressicare	Monroe	10	10
Providence PCC of Senatobia	Tate	70	57
Provision Living at Hattiesburg	Lamar	100	70
Rest Haven	Clarke	15	15

Facility	County	Licensed Beds	Beds Set Up and Staffed
Rest Haven 2	Clarke	10	10
Riggs Manor Retirement Community	Hinds	94	94
River Birch Estate Assisted Living, LLC	Newton	21	15
Riverbirch Residence	Lee	30	30
Rosewood Tupelo	Lee	75	41
Ruleville Nursing & Rehab	Sunflower	9	9
Samaritan Garden Personal Care Home	Lee	32	20
Sanctuary House	Jackson	10	10
Seashore Oaks Assisted Living	Harrison	42	42
Seasons	Madison	10	10
Serenity Personal Care Home	Sunflower	6	6
Serenity Springs Personal Care Home	Harrison	8	8
Shady Glen Retirement Village	Carroll	15	11
Shanell's Assisted Living	Hinds	15	15
Shirley's Assisted Living	Sunflower	12	12
Silas Personal Care Home	Hinds	16	16
Silvercreek Retirement Community	DeSoto	118	109
Sincere Home Care, LLC	Hinds	44	44
Smith Manor Assisted Living	George	15	15
Southern Living Specialty Care	Wayne	25	22
Southern Magnolia Estates I	Tishomingo	37	27
Southern Magnolia Estates II	Tishomingo	18	4
Southern Magnolia Estates III	Tishomingo	42	35
Sparrow Hills	George	26	19
St Catherine's Village Campbell Cove	Madison	36	36
St Catherine's Village Marian Hall	Madison	60	60
St David's Personal Care Home	Hinds	8	8
Stone County Nursing & Rehab Center	Stone	1	1
StoneRidge of Farmington	Alcorn	40	24
Strong River Villa	Simpson	15	15
Summerland Manor	Jasper	48	24
Sunset Residential Center	Claiborne	15	15
The Arrington	Lowndes	70	56
The Aspen of Brookhaven	Lincoln	44	44
The Blake at Flowood	Rankin	130	106

Facility	County Licensed Beds		Beds Set Up and Staffed
The Blake at Oxford	Lafayette	115	115
The Blake at Township	Madison	115	98
The Claiborne at Adelaide	Oktibbeha	77	63
The Claiborne at Hattiesburg	Forrest	80	72
The Claiborne at McComb	Pike	72	63
The Cove at Seashore Highlands	Harrison	75	59
The Gardens	Jackson	72	67
The Grove	Marion	8	8
The Landmark Community	Prentiss	40	40
The Orchard Personal Care	Madison	78	78
The Pinnacle of Greenville	Washington	55	40
The Quarters Assisted Living	Hinds	28	28
The Sunshine Inn	Union	20	19
Timeless Grace Assisted Living	Pearl River	15	13
Tomorrow's Promise	Jones	47	47
Trinity Manor	Stone	15	15
Trinity Personal Care	Lowndes	62	52
Utopia Assisted Living	Hinds	20	20
Vickers Personal Care Home	Webster	14	14
Villa South Assisted Living	Rankin	50	42
Waverly Care Home	Clay	21	21
Wesley Meadows Retirement Community	DeSoto	101	49
Willard F Bond Home	Madison	40	30
Wisteria Gardens	Rankin	6	6
Wisteria Manor	Clarke	30	23
Woodland Court Personal Care Home	Newton	41	23
Woodland Village Nursing Center	Hancock	2	2

Table 51

2019 Personal Care Home Licensed Beds, Occupancy Rates and Average Daily Census

Facility	Licensed Beds	Beds Set Up	Occup. Rate*	ADC	Private	Semi- Private	Ward
Total	7,628	6,317	71.82	5,478.13	4789	1303	225
Percentage Distribution of Total Licensed	100.0	82.8		,,,,,,,,,,,,,,,,,,,,,,,,,,,,,,,,,,,,,,,	62.8	17.1	2.9
Adams							
Magnolia Village	46	43	68.39	31.46	43	0	0
Alcorn County	129	91	70.28	90.66	81	10	0
Country Cottage	29	25	86.81	25.18	25	0	0
Dogwood Corinth	60	42	65.63	39.38	34	8	0
StoneRidge of Farmington	40	24	65.26	26.10	22	2	0
Attala County							
Atwood Personal Care Home	30	30	100.00	30.00	28	2	0
Bolivar County	137	109	69.84	95.68	107	2	0
Cleveland Personal Care Home Residential	85	62	69.76	59.30	60	2	0
Indywood Estate Personal Care Home	39	35	93.29	36.38	35	0	0
Lawson Personal Care Home	13	12	0.00	0.00	12	0	0
Calhoun County							
Bruce Community Living Center	20	17	65.86	13.17	17	0	0

<sup>\*</sup>Occupancy Rate is based on 7,416 Licensed Beds.

NOTE: Table 51 combines data from *Table 52 Type of Accommodations and Table 53 Distribution Percentages*.

Table 51 Continued
2019 Personal Care Home Licensed Beds, Occupancy Rates and Average Daily Census

Facility	Licensed Beds	Beds Set Up	Occup. Rate*	ADC		Private	Semi- Private	Ward
Carroll County								
Shady Glen Retirement Village	15	11	0.00	0.00	_	11	0	0
Chickasaw County					_			
Fernbrooke Personal Care Home	18	17	91.64	16.50	_	17	0	0
Choctaw County					_			
Brooklyn Hall Personal Care Home	14	13	77.51	10.85	_	5	8	0
Claiborne County	20	20	100.00	20.00	_	20	0	0
Paradise Personal Care Home	5	5	100.00	5.00		5	0	0
Sunset Residential Center	15	15	100.00	15.00	-	15	0	0
Clarke County	55	48	84.68	46.57	_	19	14	15
Rest Haven	15	15	100.00	15.00		0	0	15
Rest Haven 2	10	10	100.00	10.00		0	10	0
Wisteria Manor	30	23	71.91	21.57		19	4	0
Clay County	32	32	62.85	20.11	_	17	8	7
Heavenly Angels	11	11	64.66	7.11		0	4	7
Waverly Care Home	21	21	61.90	13.00		17	4	0
Coahoma County					_			
Flowers Manor Personal Care	15	5	55.51	8.33		5	0	0

Table 51 Continued
2019 Personal Care Home Licensed Beds, Occupancy Rates and Average Daily Census

Facility	Licensed Beds	Beds Set Up	Occup. Rate*	ADC	Private	Semi- Private	Ward
Covington County							
Covington Ridge	36	29	76.28	27.46	29	0	0
DeSoto County	559	404	44.36	247.99	270	128	6
Culpepper Place of Olive Branch	80	80	31.61	25.29	56	24	0
Hermitage Gardens of Southaven	65	52	78.69	51.15	48	4	0
Life Point Village	101	64	68.81	69.50	4	54	6
Olive Grove Terrance & Arbors	94	50	48.19	45.30	40	10	0
Silvercreek Retirement Community	118	109	7.87	9.29	73	36	0
Wesley Meadows Retirement Community	101	49	47.00	47.47	49	0	0
Forrest County	241	179	78.84	190.00	163	16	0
Brookdale Hattiesburg I	90	60	97.78	88.00	60	0	0
Brookdale Hattiesburg II	56	36	64.29	36.00	20	16	0
Country Comfort	15	11	0.00	0.00	11	0	0
The Claiborne at Hattiesburg	80	72	82.50	66.00	72	0	0
George County	81	65	97.78	79.21	54	8	3
Amelia's Garden Assisted Living	15	15	86.67	13.00	15	0	0
Eva's Place Assisted Living	25	16	135.17	33.79	9	4	3
Smith Manor Assisted	15	15	86.67	13.00	15	0	0
Sparrow Hills	26	19	74.67	19.41	15	4	0
Grenada County							
Graceland of Grenada	63	45	69.17	43.58	45	0	0

Table 51 Continued
2019 Personal Care Home Licensed Beds, Occupancy Rates and Average Daily Census

Facility	Licensed Beds	Beds Set Up	Occup. Rate*	ADC	Private	Semi- Private	Ward
Hancock County	32	32	50.71	16.23	12	20	0
Dunbar Village Courtyard	10	10	72.27	7.23	10	0	0
EZ Living Residential Services	20	20	45.00	9.00	0	20	0
Woodland Village Nursing Center	2	2	0.00	0.00	2	0	0
Harrison County	606	472	69.05	418.44	420	40	12
Bay Cove Assisted Living	142	108	122.54	174.00	94	14	0
Brookdale Biloxi	105	72	77.14	81.00	59	10	3
Brookdale Senior Living	105	96	0.00	0.00	96	0	0
Chapman Oaks	11	11	84.66	9.31	1	4	6
Lakeview Nursing Center Personal Care Home	10	0	0.00	0.00	0	0	0
Lemoyne Place	48	44	87.71	42.10	29	12	3
One Magnolia Place	60	32	32.73	19.64	32	0	0
Seashore Oaks Assisted Living	42	42	92.86	39.00	42	0	0
Serenity Springs Personal Care Home	8	8	0.00	0.00	8	0	0
The Cove at Seashore Highlands	75	59	71.19	53.39	59	0	0
Hinds County	600	604	74.51	447.08	330	195	79
Alpha Omega Personal Care Home	13	13	100.00	13.00	0	0	13
Brookdale Clinton	108	108	91.67	99.00	89	16	3
Erie Street Personal Care Home	7	11	157.14	11.00	0	6	5

Table 51 Continued
2019 Personal Care Home Licensed Beds, Occupancy Rates and Average Daily Census

Facility	Licensed Beds	Beds Set Up	Occup. Rate*	ADC	Private	Semi- Private	Ward
Hinds County (Continued)							
Fondren Cove Assisted Living	18	18	94.44	17.00	2	10	6
Harmony Court Assisted Living	105	105	68.68	72.11	105	0	0
House of Faith	15	15	85.75	12.86	2	4	9
Love & Gracious Center Service	12	12	83.33	10.00	6	2	4
McAllister's Personal Care Home	11	11	100.00	11.00	2	9	0
Mississippi Cares Residential Home	24	24	75.00	18.00	2	22	0
North Grove Personal Care Home	34	34	96.86	32.93	2	32	0
Open Arms Personal Care Home	6	6	0.00	0.00	6	0	0
Paradise Cove	6	6	0.00	0.00	6	0	0
Parker's Personal Care Home	16	16	0.00	0.00	16	0	0
Riggs Manor Retirement Community	94	94	52.13	49.00	70	24	0
Shanell's Assisted Living	15	15	100.00	15.00	1	2	12
Silas Personal Care Home	16	16	62.50	10.00	0	10	6
Sincere Home Care, LLC	44	44	34.09	15.00	6	38	0
St David's Personal Care Home	8	8	87.50	7.00	0	2	6
The Quarters Assisted Living	28	28	96.43	27.00	12	16	0
Utopia Assisted Living	20	20	135.85	27.17	3	2	15
Itawamba County	174	131	65.09	113.26	99	26	6
Charleston Place	46	43	83.68	38.49	43	0	0
Countrywood Manor	78	47	57.69	45.00	31	16	0
Dogwood Fulton	36	27	79.92	28.77	25	2	0
Phillip's Personal Care Home	14	14	7.14	1.00	0	8	6

Table 51 Continued
2019 Personal Care Home Licensed Beds, Occupancy Rates and Average Daily Census

Facility	Licensed Beds	Beds Set Up	Occup. Rate*	ADC	Private	Semi- Private	Ward
Jackson County	154	128	76.24	117.42	108	20	0
Lighthouse	72	51	45.02	32.42	43	8	0
Sanctuary House	10	10	100.00	10.00	6	4	0
The Gardens	72	67	104.17	75.00	59	8	0
Jasper County							
Summerland Manor	48	24	48.93	23.48	22	2	0
Jones County	242	208	66.10	159.96	71	128	9
Comfortcare Assisted Living	12	12	30.82	3.70	0	12	0
Cottonwood Manor	24	24	83.33	20.00	6	18	0
Extra Care Personal Care Home	10	10	7.67	0.77	1	6	3
Guardian Angels	12	12	68.95	8.27	12	0	0
Lynnwood Senior Care	15	15	100.00	15.00	15	0	0
Magnolia Gardens Assisted Living of Ellisville	20	21	222.51	44.50	14	6	1
Magnolia Gardens Assisted Living of Laurel	48	50	41.22	19.79	1	44	5
Northview Villa Personal Care	54	17	33.21	17.93	17	0	0
Tomorrow's Promise	47	47	63.83	30.00	5	42	0
Lafayette County	260	237	79.58	206.91	153	66	18
Brookdale Oxford	90	80	81.11	73.00	32	30	18
Hermitage Gardens of Oxford	55	42	76.11	41.86	36	6	0
The Blake at Oxford	115	115	80.04	92.05	85	30	0

Table 51 Continued
2019 Personal Care Home Licensed Beds, Occupancy Rates and Average Daily Census

Facility	Licensed Beds	Beds Set Up	Occup. Rate*	ADC		Private	Semi- Private	Ward
Lamar County	163	120	68.34	111.39		110	10	0
Alden Pointe Assisted Living	45	37	78.27	35.22		37	0	0
Magnolia Place	18	13	101.55	18.28		13	0	0
Provision Living at Hattiesburg	100	70	57.89	57.89		60	10	0
Lauderdale County	226	168	67.44	152.42		161	7	0
Aldersgate Assisted Living	58	53	87.93	51.00		53	0	0
Bee Hive Homes of Marion	16	16	91.06	14.57		16	0	0
Brookdale Meridian	110	78	71.82	79.00		75	3	0
Fisher Care	8	8	96.44	7.72		4	4	0
Magnolia Home	14	12	0.00	0.00		12	0	0
Meridian Living	20	1	0.70	0.14		1	0	0
Leake County	40	40	84.39	33.76		33	7	0
Bee Hive Homes of Carthage	16	16	74.79	11.97		14	2	0
Madden Lighthouse	24	24	90.79	21.79		19	5	0
Lee County	519	360	63.77	330.95	-	291	66	3
Avonlea Assisted Living & Retirement	72	56	38.89	28.00		56	0	0
Creekside Manor	88	53	52.27	46.00		29	24	0
Generations Senior Living	40	32	80.80	32.32		30	2	0
Magnolia Manor of Tupelo	122	76	66.17	80.73		74	2	0
Mitchell Center	60	52	86.67	52.00		50	2	0

Table 51 Continued

2019 Personal Care Home Licensed Beds, Occupancy Rates and Average Daily Census

Facility	Licensed Beds	Beds Set Up	Occup. Rate*	ADC	Private	Semi- Private	Ward
Lee County (Continued)							
Riverbirch Residence	30	30	96.28	28.88	7	20	3
Rosewood Tupelo	75	41	57.04	42.78	31	10	0
Samaritan Garden Personal Care Home	32	20	63.23	20.23	14	6	0
Leflore County	80	72	81.72	65.37	72	0	0
County Meadow Personal Care Home	18	17	87.47	15.75	17	0	0
Indywood Glen	62	55	80.04	49.63	55	0	0
Lincoln County	62	60	98.39	61.00	60	0	0
Bee Hive Homes of Brookhaven	16	15	93.75	15.00	15	0	0
Haven Hall Assisted Living	2	1	50.00	1.00	1	0	0
The Aspen of Brookhaven	44	44	102.27	45.00	44	0	0
Lowndes County	200	176	63.84	127.69	146	30	0
Collegeview Personal Care Home	6	6	61.46	3.69	4	2	0
Garden Hill Assisted Living	62	62	43.55	27.00	34	28	0
The Arrington	70	56	60.00	42.00	56	0	0
Trinity Personal Care	62	52	88.71	55.00	52	0	0
Madison County	564	492	72.60	409.44	388	73	31
Beau Ridge Memory Care	74	45	60.32	44.64	27	18	0
Brookdale Ridgeland	100	84	79.00	79.00	65	19	0
Christian Care Personal Care Home	31	31	52.21	16.18	0	0	31

Table 51 Continued
2019 Personal Care Home Licensed Beds, Occupancy Rates and Average Daily Census

Facility	Licensed Beds	Beds Set Up	Occup. Rate*	ADC	Private	Semi- Private	Ward
Old Ladies Home	20	20	66.23	13.25	20	0	0
Seasons	10	10	61.95	6.19	10	0	0
St Catherine's Village Campbell Cove	36	36	81.67	29.40	36	0	0
St Catherine's Village Marian Hall	60	60	69.16	41.49	60	0	0
The Blake at Township	115	98	85.22	98.00	88	10	0
The Orchard Personal Care	78	78	91.39	71.28	52	26	0
Willard F Bond Home	40	30	25.00	10.00	30	0	0
Marion County	22	22	58.11	12.78	0	16	6
Haven House	14	14	85.32	11.95	0	8	6
The Grove	8	8	10.48	0.84	0	8	0
Marshall County							
Christopher's Manor Assisted Living Inc.	46	38	86.55	39.81	30	8	0
Monroe County	83	80	91.28	75.76	48	32	0
Oaktree Manor Assisted Living	51	51	95.47	48.69	25	26	0
Garden Suites Assisted Living	22	19	81.72	17.98	19	0	0
Pressicare	10	10	90.93	9.09	4	6	0
Neshoba County	53	40	70.36	37.29	38	2	0
Atwood Personal Care Home Philadelphia	38	25	65.79	25.00	23	2	0
Bee Hive Homes of Philadelphia	15	15	81.95	12.29	15	0	0

Table 51 Continued

2019 Personal Care Home Licensed Beds, Occupancy Rates and Average Daily Census

Facility	Licensed Beds	Beds Set Up	Occup. Rate*	ADC		Private	Semi- Private	Ward
Newton County	75	50	19.75	14.81		42	8	0
Bee Hive Homes of Newton	13	12	92.39	12.01		12	0	0
River Birch Estate Assisted Living, LLC	21	15	0.00	0.00		15	0	0
Woodland Court Personal Care Home	41	23	6.83	2.80		15	8	0
Noxubee County	43	31	57.32	24.65		25	6	0
Elderly Care Center	15	14	53.33	8.00		12	2	0
Oakwood Manor	28	17	59.45	16.65		13	4	0
Oktibbeha County	129	111	93.32	120.39	-	103	8	0
Bee Hive Homes of Starkville	16	15	94.01	15.04		15	0	0
Montgomery Gardens	36	33	89.85	32.35		29	4	0
The Claiborne at Adelaide	77	63	94.81	73.00		59	4	0
Panola County								
Fairfield of Batesville	54	45	86.10	46.50		45	0	0
Pearl River County	69	67	91.30	63.00		25	36	6
Bee Hive Homes of Picayune	14	14	107.14	15.00		14	0	0
Blueberry Hill Personal Care Home	11	11	100.00	11.00		2	6	3
In Loving Arms	15	15	86.67	13.00		3	12	0
New Country Living Personal Care Home	14	14	78.57	11.00		3	8	3
Timeless Grace Assisted Living	15	13	86.67	13.00		3	10	0

Table 51 Continued

2019 Personal Care Home Licensed Beds, Occupancy Rates and Average Daily Census

Facility	Licensed Beds	Beds Set Up	Occup. Rate*	ADC	Private	Semi- Private	Ward
Perry County	42	42	96.09	40.36	4	38	0
Community Development Assisted Living I	30	30	99.05	29.72	4	26	0
Community Development Assisted Living II	12	12	88.68	10.64	0	12	0
Pike County	170	135	74.97	127.45	125	10	0
Aston Court Retirement Community	50	24	54.13	27.06	24	0	0
Camellia Estates	48	48	65.40	31.39	48	0	0
The Claiborne at McComb	72	63	95.83	69.00	53	10	0
Pontotoc County							
Church Street Manor	40	38	70.04	28.02	20	18	0
Prentiss County	55	52	65.26	35.89	50	2	0
Mockingbird Assisted Living	15	12	73.33	11.00	10	2	0
The Landmark Community	40	40	62.23	24.89	40	0	0
Rankin County	440	373	87.61	385.50	296	77	0
Brandon Court	6	6	125.75	7.55	6	0	0
Briar Hill Rest Home Personal Care Home	2	2	0.00	0.00	0	2	0
Brookdale Brandon	120	106	85.02	102.02	94	12	0
Peach Tree Village	71	58	65.51	46.52	58	0	0
Plain View Assisted Living	55	47	84.47	46.46	14	33	0
The Blake at Flowood	130	106	103.85	135.00	84	22	0
Villa South Assisted Living	50	42	84.00	42.00	34	8	0
Wisteria Gardens	6	6	99.22	5.95	6	0	0

Table 51 Continued

2019 Personal Care Home Licensed Beds, Occupancy Rates and Average Daily Census

Facility	Licensed Beds	Beds Set Up	Occup. Rate*	ADC		Private	Semi- Private	Ward
Scott County	31	30	90.80	28.15		15	12	3
Bee Hive Homes of Forest	16	15	82.17	13.15		15	0	0
Magnolia Manor	15	15	100.00	15.00		0	12	3
		00	07.00	00.04			0	
Simpson County	30	30	97.69	29.31		30	0	0
Lakeview Place	15	15	97.42	14.61		15	0	0
Strong River Villa	15	15	97.95	14.69		15	0	0
Stone County	16	16	31.25	5.00		2	14	0
Stone County Nursing & Rehab Center	1	1	100.00	1.00	-	1	0	0
Trinity Manor	15	15	26.67	4.00		1	14	0
,								
Sunflower County	115	113	50.41	57.97		61	34	18
Annie's House, II	26	26	0.00	0.00		8	0	18
Annie's House, III	20	20	0.00	0.00		12	8	0
Indywood Personal Care Home	29	28	76.24	22.11		28	0	0
Platinum Plus Care #2	13	12	84.62	11.00		12	0	0
Ruleville Nursing & Rehab	9	9	100.00	9.00		1	8	0
Serenity Personal Care Home	6	6	65.21	3.91		0	6	0
Shirley's Assisted Living	12	12	99.54	11.95		0	12	0
Tate County	90	77	80.93	72.83		53	24	0
Buckman Enrichment Home	20	20	99.16	19.83		2	18	0
Providence PCC of Senatobia	70	57	75.71	53.00		51	6	0

Table 51 Continued

2019 Personal Care Home Licensed Beds, Occupancy Rates and Average Daily Census

Facility	Licensed Beds	Beds Set Up	Occup. Rate*	ADC	Private	Semi- Private	Ward
Tishomingo County	97	66	83.02	80.53	64	2	0
Southern Magnolia Estates I	37	27	101.80	37.67	25	2	0
Southern Magnolia Estates II	18	4	31.96	5.75	4	0	0
Southern Magnolia Estates III	42	35	88.37	37.12	35	0	0
Union County	116	84	119.13	138.19	62	22	0
Dogwood New Albany	24	20	90.06	21.61	20	0	0
Magnolia New Albany	65	38	134.73	87.57	30	8	0
Makales (Mykales) Residential Living	7	7	71.43	5.00	7	0	0
The Sunshine Inn	20	19	120.00	24.00	5	14	0
Warren County	73	63	77.11	56.29	63	0	0
Belmont Gardens Personal Care Home	32	22	52.05	16.65	22	0	0
Heritage House Assisted Living	41	41	96.67	39.63	41	0	0
Washington County	137	122	73.89	101.23	94	28	0
Broadway Manor Residential Care Home	11	11	81.82	9.00	1	10	0
Destiny Manor	11	11	81.82	9.00	3	8	0
Magnolia Gardens of Greenville	48	48	88.13	42.30	48	0	0
Nelson's Personal Care Facility	12	12	0.00	0.00	12	0	0
The Pinnacle of Greenville	55	40	74.42	40.93	30	10	0

Table 51 Continued

2019 Personal Care Home Licensed Beds, Occupancy Rates and Average Daily Census

Facility	Licensed Beds	Beds Set Up	Occup. Rate*	ADC	Private	Semi- Private	Ward
Wayne County	55	49	84.76	46.62	47	2	0
Brookwood Villa Personal Care Home	30	27	85.40	25.62	27	0	0
Southern Living Specialty Care	25	22	84.00	21.00	20	2	0
Webster County							
Vickers Personal Care Home	14	14	92.86	13.00	5	6	3
Winston County	52	47	58.56	30.45	35	12	0
Atwood Personal Care Home Noxapater	17	12	70.59	12.00	12	0	0
Bee Hive Homes of Louisville	20	20	88.37	17.67	20	0	0
Home for DVA, LLC	15	15	5.19	0.78	3	12	0
Tishomingo County	97	66	83.02	80.53	64	2	0
Southern Magnolia Estates I	37	27	101.80	37.67	25	2	0
Southern Magnolia Estates II	18	4	31.96	5.75	4	0	0
Southern Magnolia Estates III	42	35	88.37	37.12	35	0	0

Note: Data from Tables below were included in Table 51:

Table 52 - Personal Care Home Bed Count by County and Type of Accommodation as of 12/31/2019

Table 53 - Personal Care Home Bed Count and Percentage Distribution by Type of Accommodation as of 12/31/2019

Table 55

Personal Care Homes by Bed Size and County as of December 31, 2019

	Under 15	15 - 29	30 - 44	45 - 59	60 & UP	Total
Total	49	57	27	20	47	200
Percent	24.50	28.50	13.50	10.00	23.50	100.00
Adams	0	0	0	1	0	1
Alcorn	0	1	1	0	1	3
Attala	0	0	1	0	0	1
Bolivar	1	0	1	0	1	3
Calhoun	0	1	0	0	0	1
Carroll	0	1	0	0	0	1
Chickasaw	0	1	0	0	0	1
Choctaw	1	0	0	0	0	1
Claiborne	1	1	0	0	0	2
Clarke	1	1	1	0	0	3
Clay	1	1	0	0	0	2
Coahoma	1	0	0	0	0	1
Covington	0	0	1	0	0	1
DeSoto	0	0	0	0	6	6
Forrest	0	1	0	1	2	4
George	0	4	0	0	0	4
Grenada	0	0	0	0	1	1
Hancock	2	1	0	0	0	3
Harrison	3	0	1	1	5	10
Hinds	7	8	2	0	3	20
Itawamba	1	0	1	1	1	4
Jackson	1	0	0	0	2	3
Jasper	0	0	0	1	0	1
Jones	3	3	0	3	0	9
Lafayette	0	0	0	1	2	3
Lamar	0	1	0	1	1	3
Lauderdale	2	2	0	1	1	6
Leake	0	2	0	0	0	2
Lee	0	0	3	0	5	8
Leflore	0	1	0	0	1	2
Lincoln	1	1	1	0	0	3

Table 55 Continued

Personal Care Homes by Bed Size and County as of December 31, 2019

	Under 15	15 - 29	30 - 44	45 - 59	60 & UP	Total
Lowndes	1	0	0	0	3	4
Madison	1	1	3	0	5	10
Marion	2	0	0	0	0	2
Marshall	0	0	0	1	0	1
Monroe	1	1	0	1	0	3
Neshoba	0	1	1	0	0	2
Newton	1	1	1	0	0	3
Noxubee	0	2	0	0	0	2
Oktibbeha	0	1	1	0	1	3
Panola	0	0	0	1	0	1
Pearl River	3	2	0	0	0	5
Perry	1	0	1	0	0	2
Pike	0	0	0	2	1	3
Pontotoc	0	0	1	0	0	1
Prentiss	0	1	1	0	0	2
Rankin	3	0	0	2	3	8
Scott	0	2	0	0	0	2
Simpson	0	2	0	0	0	2
Stone	1	1	0	0	0	2
Sunflower	4	3	0	0	0	7
Tate	0	1	0	0	1	2
Tishomingo	0	1	2	0	0	3
Union	1	2	0	0	1	4
Warren	0	0	2	0	0	2
Washington	3	0	0	2	0	5
Wayne	0	1	1	0	0	2
Webster	1	0	0	0	0	1
Winston	0	3	0	0	0	3

NOTE: Data from Table 54 Personal Care Homes by Bed Size as of December 31, 2019 is included in Table 55.

Table 56
Patients Served During 2019 in Personal Care Homes by Age
Group and Sex

Age	Total	Percent
Total	7,827	100
<18	10	0.13
18-44	180	2.30
45-64	668	8.53
65-74	919	11.74
75-84	2,360	30.15
>=85	3,691	47.15
Sex	7,827	100
Male	2,413	30.83
Female	5,414	69.17

Table 57

Number of Personal Care Home Patients by Sex in 2019

	Total	Male	Female
Total Patients December 31, 2018	5,294	1,563	3,731
New Admissions	2,533	850	1,683
Live Discharges	1,436	489	947
Deaths	873	257	616
Total Patients December 31, 2019	5,518	1,667	3,851

Table 58

Ambulation Status of Patients in Personal Care Homes as of December 31, 2019 and Total Days of Patient Care

	Total	Percent
Total Patients	5,518	100
Ambulant Patients	5,187	94
Non-Ambulant Patients	331	6
Total Patient Days	1,999,518	

Table 59
2019 Personal Care Home Admissions

	Total	Percent
Total	2,533	100
Hospital	505	19.9
Another Nursing Home	420	16.6
Own or Relatives Home	1,315	51.9
Other	293	11.6

Table 60
2019 Personal Care Home Admissions by Fee Source

	Total	Percent
Total	2,533	100
Medicare	40	1.6
Medicaid	100	3.9
Patients and/or Relatives	1,790	70.7
VA	77	3.0
Welfare	36	1.4
Welfare and Other	3	0.1
Other	487	19.2

Table 61

Destination of Patients Discharged from Personal Care Homes During 2019

	Total	Percent
Total	2,309	100.00
Deaths	873	37.81
Live Discharges	1,436	62.19
Live Dishcanges	1,436	100.00
Returned to Own or Relatives Home	399	27.79
Transferred to Hospital	246	17.13
Transferred to Another Nursing Home	618	43.04
All Others	173	12.05

Table 62
2019 Selected Personal Care Home Data

County	Patient Days	Total Admissions	Total Patients Served
Total	1,999,518	2,533	7,827
Adams	11,482	13	56
Alcorn	33,091	52	134
Attala	10,950	12	39
Bolivar	34,923	35	140
Calhoun	4,808	6	22
Carroll	0	0	0
Chickasaw	6,021	4	22
Choctaw	3,961	7	18
Claiborne	7,300	7	27
Clarke	16,999	12	57
Clay	7,341	14	37
Coahoma	3,039	0	9
Covington	10,023	12	40
DeSoto	90,516	198	538
Forrest	69,350	76	229
George	28,910	37	102
Grenada	15,906	17	64
Hancock	5,923	4	21
Harrison	152,731	169	516
Hinds	163,183	108	555
Itawamba	41,341	33	155
Jackson	42,857	101	177
Jasper	8,572	8	30
Jones	58,385	125	277
Lafayette	75,522	92	302
Lamar	40,659	52	178
Lauderdale	55,635	65	207
Leake	12,321	17	52
Lee	120,796	130	484
Leflore	23,861	25	96
Lincoln	22,265	42	79
Lowndes	46,606	54	196

Table 62 Continued
2019 Selected Personal Care Home Data

County	Patient Days	Total Admissions	Total Patients Served
Madison	149,445	218	610
Marion	4,666	7	16
Marshall	14,532	14	58
Monroe	27,652	31	109
Neshoba	13,612	24	63
Newton	5,406	2	26
Noxubee	8,996	10	33
Oktibbeha	43,941	31	150
Panola	16,971	21	67
Pearl River	22,995	25	90
Perry	14,730	3	42
Pike	46,521	72	190
Pontotoc	10,226	6	35
Prentiss	13,100	26	55
Rankin	140,707	200	533
Scott	10,274	11	36
Simpson	10,697	6	35
Stone	1,825	8	9
Sunflower	21,158	83	144
Tate	26,584	13	90
Tishomingo	29,395	43	106
Union	50,438	39	114
Warren	20,545	22	79
Washington	36,949	44	141
Wayne	17,016	13	59
Webster	4,745	7	20
Winston	11,115	27	58

# **Appendix A**

#### INSTRUCTIONS FOR PREPARATION OF ANNUAL REPORT FOR INSTITUTION FOR THE AGED OR INFIRM

#### PAGE 1

The information to be entered on Page 1 is mostly self-explanatory with the possible exception of the section regarding "Number of employees as of December 31, 2019." Only those workers who are employees of the institution and are paid by the institution should be shown. A full-time employee is one who works approximately forty (40) hours per week in the institution. A consultant should be counted as part-time.

In reporting the number of employees for the distinct parts - report only those employees that staff the distinct part.

#### PAGE 2

#### SECTION A. Number of patients by race and sex.

- Enter number of patients in the facility at midnight on date shown.
   Enter race and sex in appropriate column.
   The entries on Line 1 must correspond with Section A Line 5 of the 2018 report.
- Line 2. Enter number of patients admitted during the year by race and sex. It is possible that a person might have been admitted more than one time during the year.
- Line 3. Enter live discharges by race and sex.
- Line 4. Enter number of patients by race and sex who died in the facility.
- Line 5. Enter the number of patients by race and sex who were in the facility at midnight on date shown. The figures shown on Line 5 must equal the total of Lines 3 and 4 subtracted from the total of Lines 1 and 2. These figures must check both horizontally and vertically.

#### SECTION B. Source of fees at the time of admission for all patients admitted in 2019.

The source of fees for patients in 2019 will be the <u>admissions</u> in Section A, Line 2. Enter source of fees for payment at the time of admission. The total shown in Section B, Line 8, must be identical to the total shown in Section A, Line 2. Do not make any entry on Line 7 that will apply in Lines 1 through 6. Explain any entry on line 7 in "Remarks/Comments" section below.

#### SECTION C. Place from which patients were admitted in 2019.

Enter number of patients admitted from each of the places shown. Do not make any entry on Line 4 that will apply in Lines 1 through 3. Explain any entry on Line 4 in "Remarks/Comments" section below.

#### SECTION D. Number of patients served by age group during

Show all patients served during the calendar year of 2019 in the appropriate age and sex group. This will be the same number of patients shown in Section A, Lines 1 and 2. Line 7 must equal the total of Lines 1 and 2 in Section A.

#### SECTION E. Total days of patient care rendered by facility during 2019.

Each day that a patient is in the facility is considered a patient day. Section E is the total of days for all patients served during the day.

#### SECTION F. Ambulation status of patients in the facility on December 31, 2019.

Note that Section F asks for ambulation status on one particular day, December 31, 2019. The total on Line 3 must be the same as the total on Line 5, Section A.

#### **SECTION G.** Disposition of live discharges in 2019.

Enter number of patients who were discharged from the facility to each of the places shown. Explain any entry on Line 4 in "Remarks/Comments" section below. The total shown on Line 5 must be the same as shown on Line 3 in Section A.

Please return the 2019 annual report form as the one-page, two-sided document provided in your packet, and keep a copy for your files for reference in completing next year's report.

# 2019 ANNUAL REPORT

NAME OF INSTITUTIO	N:						
STREET ADDRESS:							
CITY:							
NAME OF LICENSEE:_				F.	AX NO		<u> </u>
NAME OF ADMINISTR	ATOR:						
Classification of License	12/31/19	SNF	_ICF/IID	_PRTF	Personal	l Care Resider	ntial
Ownership of Facility 12/	/31/19	Public	_Public Leased	dN	Non-profit	Proprie	tary
Medicare Certified Beds	M	edicaid Certifie	ed Beds	Total	Licensed E	Beds	
Bed count-number of bed exceed bed capacity show		et up for patient	s or residents	on 12-31-	19 (total nui	mber of beds	should not
Number of rooms with 1 Number of rooms with 2 Number of rooms with 3	beds as of 12/3	1/19	Number of bed	ds	- <u>-</u>		
Number of rooms with 4 Other accommodations (s	beds as of 12/3	1/19	Number of bed	ds			
TOTAL NUMBER OF	-				SAS OF 12/	/31/19	
Number of employees as If a registered professiona administrator line and ind	al nurse or a lice	ensed practical	nurse function	s as an ad	ministrator,	enter on	e functions.
CATEGORY	FULL-TIME	PART-TIME	CATEGORY	Y	F	ULL-TIME	PART-TIME
ADMINISTRATOR(s)			DIETITIAN	(ADA)	_		
CLERICAL			FOOD SERV	VICE SUP	ERVISOR		
R.N.'s			COOKS & F	OOD WO	RKERS		
P.N.'s			PHYSICAL'	THERAPI	IST .		
CNAs			PHARMAC				
DIRECT CARE WORKERS HOUSEKEEPERS STAFF	S		OTHER WO	RKERS			
AUNDRY WORKERS			TOTAL EM	IPLOYEI	ES		
List as of 12/31/19 ALL R.I and shift worked. List only	N.'s by name, ro	egistration num	ber and shift w	vorked and	d all L.P.N.'	s by name, lic	ense numbe
NAME_	(R.N.) REGI	STERED. NO.	<u>L.P.N. I</u>	LICENCE	<u> NO.</u>	SHIFT WO	ORKED

SECTION A. NUMBER OF F	PATIENTS 1	BY RACE A	ND SEX						
	BLACK	WHITE	OTHER	BLACK					
	MALES	MALES	MALES	FEMALES	FEMALES	<u>FEMALES</u>			
1. Total Patients 12/31/18									
2. New admissions 2019									
3. Live discharges 2019									
4. Died in 2019									
5. TOTAL patients 12/31/19									
SECTION B. SOURCE OF F	EES AT TIN	ME OF	SECTIO	ON E.					
ADMISSION FOR PATIENTS									
			TOTAL days of patient care rendered						
1. Medicare			By facil	ity during 2019 _					
2. Medicaid									
3. Patients and/or relatives									
4. VA sponsored				ON F. AMBULA					
5. Welfare only				NTS IN HOME A					
6. Welfare and other sources			1. Amb	ulant					
7. Other (specify)			2. Non-a	ambulant					
. Other (specify) TOTAL admissions in 2019			3. TOT	3. TOTAL patients 12/31/19					
SECTION C PLACE FROM	WHICH PA	TIENTS	SECTIO	N G. DISPOSIT	ION OF LIVE				
SECTION C. PLACE FROM WHICH PATIENTS WERE ADMITTED IN 2019.			DISCHARGES IN 2019.						
WERE TIBRITITED IN 2019.			Discin	ROLD II (201).					
1. Hospital			1. Retur	ned to own or re	lative's home_				
<ol> <li>Hospital</li> <li>Another nursing home</li> </ol>				sferred to a hospi					
3. Own or relative's home				sferred to another					
4. Other (specify)		<u> </u>	4. Othe	r (specify)					
5. TOTAL admissions in 2019	<ul><li>4. Other (specify)</li><li>5. TOTAL live discharges in 2019</li></ul>								
SECTION D. NUMBER OF F	PATIENTS S	SERVED DU	JRING 2019 E	BY AGE GROUP	).				
1. Under 18 years			5 75 - 1	84 vears					
2. 18 - 44 years		,	6. 85 v	84 years ears and older					
3. 45 - 64 years			7 TOT	AL patients serv	ed				
4. 65 - 74 years				ng 2019					
Minimum Rate \$current rate schedule.	per mo	onth: maxim	um rate \$		per month.	Please attach			
Remarks:									
I certify that the above informa	ation is corre	ect to the bes	t of my knowl	edge.					
Date		Signed							
Print Name									

# Appendix B

#### **Licensed and Certified Long-Term Care Facilities**

#### **Adams County**

Adams County Nursing Center 587 John R. Junkin Drive Natchez, Mississippi 39120

Phone: 601-446-8426 Fax:601-446-8474

Adams Community Care Center,

Licensee

Jeffery Phillips, Administrator For-profit

Medicaid/Medicare Capacity: 100

Glenburney Health Care & Rehab

555 John R. Junkin Drive Natchez, Mississippi 39120 Phone: 601-442-4396 Fax:601-442-0321

Glenburney Healthcare, Licensee Eugene Prater, Administrator

Proprietary

Medicaid/Medicare

Capacity: 96

Natchez Rehab & Healthcare Center 344 Arlington Avenue

Natchez, Mississippi 39120

Phone:601-443-2344 Fax: 601-443-9862

Natchez Rehab & Healthcare Center,

Licensee

Amanda Hasty, Administrator

Proprietary

Medicaid/Medicare

Capacity: 58

#### **Alcorn County**

Cornerstone Rehab & Healthcare

Center

302 Alcorn Drive

Corinth, Mississippi 38834

Phone: 662-286-2286 Fax: 662-286-2289

Nexion Health at Corinth, Inc.,

Licensee

Robin C. Skelton, Administrator

Proprietary

Medicaid/Medicare

Capacity: 95

Mississippi Care Center of Alcorn County

3701 Joanne Drive

Corinth, Mississippi 38834 Phone: 662-287-8071

Fax: 662-287-8073

Alcorn County Long Term Care, Licensee

Ray Jones, Administrator

Proprietary

Medicaid/Medicare

Capacity: 125

Whitfield Nursing Home

2101 East Proper Street

P.O. Drawer 1425

Corinth, Mississippi 38834 Phone: 662-286-3331

Fax: 662-286-0026

Sarah J. Whitfield, Licensee &

Administrator

Proprietary Medicaid

o : 4

Capacity: 44

# **Amite County**

Liberty Community Living Center

323 Industrial Park Drive

P.O. Box 676

Liberty, Mississippi 39645

Phone: 601-657-1000 Fax: 601-657-1008

Community Living Center of Liberty, Licensee

Helen Youngblood, Administrator

**Proprietary** 

Medicaid/Medicare

Capacity: 80

#### **Attala County**

Attala County Nursing Center

326 Highway 12 West

Kosciusko, Mississippi 39090

Phone: 662-289-1200

Fax: 662-289-3070

Attala Community Care Center,

Licensee

Amy Hood, Administrator

Proprietary

Medicaid/Medicare

Mississippi State Veteran's Home 310 Autumn Ridge Drive

Kosciusko, Mississippi 39090

Phone: 662-289-7809 Fax: 662-289-7824

Stacy Pickering, Licensee Jonathan Allen, Administrator

State Public

Capacity: 150

#### **Benton County**

Ashland Health & Rehab 16056 Boundary Drive P.O. Box 490 Ashland, Mississippi 38603 Phone: 662-224-6196

Fax: 662-224-6899

Vanguard of Ashland, Licensee Denise Stacks, Administrator

Proprietary Medicaid/Medicare Capacity: 60

#### **Bolivar County**

Bolivar Medical Center Long Term Care Facility

901 East Sunflower Road P.O. Box 1380

Cleveland, Mississippi 38732

Phone: 662-846-2520 Fax: 662-846-2521

Robert L. Marshall, Jr., Licensee Patricia D. Rowe, Administrator

Proprietary Medicaid Capacity: 35

Cleveland Nursing and Rehab. Center

4036 Highway 8, East

P.O. Box 1688

Cleveland, Mississippi 38732

Phone: 662-843-4014 Fax: 662-843-5401

Cleveland Nursing & Rehab Center, Licensee

Kathy Conrad, Administrator

Proprietary

Medicaid/Medicare

Capacity: 120

Delta Rehab and Healthcare Center

200 Martin L. King Jr. Drive Cleveland, Mississippi 38732

Phone: 662-843-5347 Fax: 662-813-07651

Delta Rehab and Healthcare of

Cleveland, Licensee

Wanda Matthews, Administrator

Proprietary

Medicaid/Medicare

Capacity: 75

Oak Grove Retirement Home

209 Oak Circle P.O. Box 198

Duncan, Mississippi 38740 Phone: 662-395-2577 Fax: 662-395-2568

Oak Grove Retirement Home, Inc., Licensee

Glynn Standifer, Administrator

Proprietary Medicaid Capacity: 60

Shelby Nursing and Rehab Center 1108 Church Street

1108 Church Street Shelby, Mississippi 38774 Phone: 662-398-5117 Fax: 662-398-7766

MS Shelby, LLC, Licensee Melody Henry, Administrator

Proprietary Medicaid Capacity: 60

#### **Calhoun County**

Baptist Nursing Home Calhoun, Inc. 152 Burke Calhoun City Road Calhoun City, Mississippi 38916

Phone: 662-628-6611 Fax: 662-628-6300

Baptist Nursing Home Calhoun, Licensee

Mary Whitt, Administrator

Nonprofit Medicaid Capacity: 120 Bruce Community Living Center 176 Highway 9 South P.O. Box 1280 Bruce, Mississippi 38915

Phone: 662-412-5100 Fax: 662-412-5122 CLC of Bruce, Licensee

Amanda S. May, Administrator

Proprietary

Medicaid/Medicare

Capacity 35

#### **Carroll County**

Vaiden Community Living Center 868 Mulberry Street Vaiden, Mississippi 39176 Phone: 662-464-7714 Fax: 662-464-7741 CLC of Vaiden, Licensee

Christina Hornes, Administrator

Medicare/Medicaid

Capacity: 60

# **Chickasaw County**

Floy Dyer Manor 1000 East Madison Street

Houston, Mississippi 38851 Phone: 662-456-1101

Fax: 662-456-1106

Robert M. Thornton, Sr., Licensee William L. Rhinewalt, Administrator

Proprietary

Medicaid/Medicare

Capacity: 66

Shearer Richardson Memorial Nursing Home

512 Rockwell Drive

P.O. Box 420

Okolona, Mississippi 38860

Phone: 662-447-3311 Fax: 662-447-3856 Aileen Holt, Licensee & Administrator

Public Medicaid Capacity: 73

#### **Choctaw County**

Choctaw Nursing & Rehab 311 West Cherry Street P.O. Box 1039

Ackerman, Mississippi 39735

Phone: 662-285-3257 Fax: 662-285-2725

Choctaw Nursing & Rehab Center,

Licensee

Holly Cornett, Administrator

Nonprofit

Medicaid Capacity: 73

## Claiborne County

Claiborne County Senior Care 2124 Old Highway 61 South

P.O. Box 1018

Port Gibson, Mississippi 39150

Phone: 601-437-8737 Fax: 601-437-9000

Claiborne County Senior Care, Licensee

Brian Dickerson, Administrator Proprietary Medicaid/Medicare

Capacity: 75

## **Clarke County**

Lakeside Health & Rehab Center

191 Highway 511 East

P.O. Drawer 10

Quitman, Mississippi 39355

Phone: 601-776-2141 Fax: 601-776-5505

MS Lakeside, LLC, Licensee Kenyatta Pearson, Administrator

Proprietary

Medicaid/Medicare

# **Clay County**

Dugan Memorial Home 26894 East Main Street P.O. Box 698

Maat Daint Mi

West Point, Mississippi 39773

Phone: 662-494-3640 Fax: 662-494-3641

Dugan Memorial Home, Licensee Shelley Tuggle, Administrator

Non-profit

Medicaid/Medicare

Capacity: 60

West Point Community Living Center

2056 North Eshman Avenue

P.O. Box 817

West Point, Mississippi 39773

Phone: 662-494-6011 Fax: 662-494-6926

Community Living Center of West Point, LLC

Licensee

Allison Knight, Administrator Proprietary Medicaid/Medicare

Capacity: 100

#### **Coahoma County**

Clarksdale Nursing Center

1120 Ritchie Avenue P.O. Box 1304

Clarksdale, Mississippi 38614

Phone: 662-627-2591 Fax: 662-624-6233 Care Givers, Licensee

Jo Ellen Hillman, Administrator

**Proprietary** 

Medicaid/Medicare

Capacity: 90

Greenbough Health & Rehab Center

340 DeSoto Avenue, Extended Clarksdale, Mississippi 38614

Phone: 662-627-3486 Fax: 662-627-5654

MS Greenbough, LLC, Licensee

Virginia Parker, Administrator

Proprietary

Medicaid/Medicare

Capacity: 66

## **Copiah County**

Copiah Living Center

806 West Georgetown Street

Crystal Springs, Mississippi 39059

Phone: 601-892-1880 Fax: 601-892-8739

Copiah CCC, LLC, Licensee Jeffrey M. Schmitt, Administrator

Proprietary

Medicaid/Medicare

Capacity: 60

Pine Crest Guest Home

133 Pine Street

Hazlehurst, Mississippi 39083

Phone: 601-894-1411 Fax: 601-894-3282 Pinecrest, Licensee Ellis Stuart, Administrator

**Proprietary** 

Medicaid/Medicare

Capacity: 60

#### **Covington County**

Arrington Living Center

701 South Holly Avenue

Collins, Mississippi 39428 Phone: 601-698-0400

Fax: 601-765-9326

Arrington Living Center, Licensee

Joshua Clayton, Administrator

Proprietary

Medicaid/Medicare

Capacity: 60

Landmark of Collins

1315 South Fir Avenue

P.O. Box 1089

Collins, Mississippi 39428

Phone: 601-765-8262

Fax: 601-765-3022

Collins Community CC, LLC, Licensee

Brenda J. Leone, Administrator

**Proprietary** 

Medicaid/Medicare

Mississippi State Veterans Home 3261 Highway 49 South Collins, Mississippi 39428

Phone: 601-765-0403 Fax: 601-765-5045

Stacey Pickering, Licensee Tommie C. Carr, Administrator

State Non-Profit Capacity: 150

#### **DeSoto County**

DeSoto HealthCare Center 7805 Southcrest Parkway Southaven, Mississippi 38671

Phone: 662-349-7500 Fax: 662-349-2069

DeSoto Healthcare, Inc., Licensee

Donald K. Scipper, Administrator Proprietary

Medicaid/Medicare

Capacity: 120

Diversicare of Southaven 1730 Dorchester Drive

Southaven, Mississippi 38671 Phone: 662-393-0050

Fax: 662-393-5179

Diversicare of Southaven, LLC, Licensee

Donald R. Blunt, Administrator

Public

Medicaid/Medicare Capacity: 140

Landmark of DeSoto 3068 Nail Road West

Horn Lake, Mississippi 38637

Phone: 662-280-1219 Fax: 662-280-4575

DeSoto Community Care Center, LLC

Licensee

NaTasha C. Moore, Administrator

Proprietary

Medicaid/Medicare

Capacity: 60

#### **Forrest County**

Bedford Alzheimer's Care Center

298 Cahal Street

Hattiesburg, Mississippi 39401

Phone: 601-544-5300 Fax: 601-544-1687

Bedford Alzheimer's Care Center, Licensee

Pamela McKee Kelly, Administrator

Proprietary Medicaid Capacity: 60

Bedford Care Center - Monroe Hall

300 Cahal Street

Hattiesburg, Mississippi 39401

Phone: 601-582-9157 Fax: 601-582-2639

Bedford Care Center Monroe Hall, Licensee Robert M. Perry, Administrator Proprietary

Medicaid/Medicare Capacity: 80

Bedford Care Center of Hattiesburg, LLC

10 Medical Boulevard

Hattiesburg, Mississippi 39401

Phone: 601-264-3709 Fax: 601-264-1144

Bedford Care Center of Hattiesburg, LLC,

Licensee

Shawn Carpenter, Administrator Proprietary Medicaid/Medicare

Capacity: 152

Bedford Care Center of Petal, LLC

908 South George Street Petal, Mississippi 39465 Phone: 601-544-7441 Fax: 601-582-3217

Bedford Care Center Petal, LLC, Licensee

Lisa L. Buchanan, Administrator

Proprietary

Medicaid/Medicare / Capacity: 60

Hattiesburg Health & Rehab

514 Bay Street

Hattiesburg, Mississippi 39401

Phone: 601-544-4230 Fax: 601-544-2480

Hattiesburg Health & Rehab, Licensee

Tyson Meador, Administrator

Proprietary

Medicaid/Medicare Capacity: 184

# **Franklin County**

Meadville Convalescent Home

300 Highway 556

Meadville, Mississippi 39653

Phone: 601-384-5861 Fax: 601-384-5862 Meadville LLC, Licensee Rebecca Rylee, Administrator

Proprietary

Medicaid/Medicare Capacity: 60

#### **George County**

George Regional Health & Rehab

Center

859 Winter Street

Lucedale, Mississippi 39452

Phone: 601-947-9101 Fax: 601-766-4294

George Reg Health & Rehab Center,

Licensee

Angie Mason, Administrator

Non-Profit

Medicaid/Medicare

Capacity: 60

GlenOaks Nursing Center

55 Susanne Street

Lucedale, Mississippi 39452

Phone: 601-947-2783 Fax: 601-947-6182 Delco Inc., Licensee

Teresa Crabtree, Administrator

**Proprietary** 

Medicaid/Medicare Capacity: 60

#### **Greene County**

Greene County Health and Rehab

1017 Jackson Avenue

P.O. Box 819

Leakesville, Mississippi 39451

Phone: 601-394-2371 Fax: 601-394-5495

George County Hospital, Licensee

Gina Turner, Administrator

Non-Profit

Medicaid/Medicare

Capacity: 60

Leakesville Rehab & Nursing Center

1300 Melody Lane

P.O. Box 640

Leakesville, Mississippi 39451

Phone: 601-394-2331 Fax: 601-394-2738

Leakesville Rehab & Nursing Center, Licensee

Robert McBeth, Administrator

**Proprietary** 

Medicaid/Medicare

Capacity: 60

# **Grenada County**

Grenada Living Center

1950 Grandview Drive

Grenada, Mississippi 38901

Phone: 662-226-9554 Fax: 662-226-5537

Community Care Center of Grenada, Licensee

Thomas Hand, Administrator

Proprietary

Medicaid/Medicare

Capacity:110

Grenada Rehab & Healthcare Center

1966 Hill Drive

Grenada, Mississippi 38901

Phone: 662-226-2442 Fax: 662-226-9567

Nexion Health at Grenada, Inc., Licensee

Jon Stirewalt, Administrator Proprietary Medicaid/Medicare

# **Hancock County**

**Dunbar Village Terrace** 725 Dunbar Avenue

Bay St Louis, Mississippi 39520

Phone: 228-466-3099 Fax: 228-466-3994

Dunbar Village Terrace, Licensee Amy Lee Ivey, Administrator

Proprietary

Medicaid/Medicare

Capacity: 70

Woodland Village Nursing Center

5427 Gex Road

Diamondhead, Mississippi 39525

Phone: 228-255-4832 Fax: 228-255-4833

Woodland Village Nursing Center,

Licensee

Holly Ford, Administrator

**Proprietary** 

Medicaid/Medicare Capacity: 132

#### **Harrison County**

The Boyington Health Care Facility

1530 Broad Avenue

Gulfport, Mississippi 39501

Phone: 228-864-6544 Fax: 228-868-8544

MS HUD Boyington, Licensee

Fallen Deffes, Administrator

**Proprietary** 

Medicaid/Medicare Capacity: 180

Dixie White House Health and Rehab

538 Menge Avenue

Pass Christian, Mississippi 39571

Phone: 228-452-4344 Fax: 228-452-2264

MS Hud Dixie, LLC, Licensee

Dennis S. Forsythe, Jr., Administrator

Proprietary

Medicaid/Medicare

Capacity: 60

Greenbriar Nursing Center 4347 West Gay Road

D'Iberville, Mississippi 39540

Phone: 228-392-8484 Fax: 228-392-6262

Greenbriar Nursing Center, Licensee

Juanita Loreman, Administrator

Proprietary

Medicaid/Medicare

Capacity: 103

**Gulfport Care Center** 11240 Canal Road

Gulfport, Mississippi 39503

Phone: 228-701-1500 Fax: 228-539-9954

Gulfport Healthcare LLC, Licensee

Jack Grove, Administrator

**Proprietary** 

Medicaid/Medicare

Capacity: 90

Lakeview Nursing Center

16411 Robinson Road

Gulfport, Mississippi 39503

Phone: 228-831-3001 Fax: 228-831-0408

Brian Cain, Licensee

Diane Carpenter, Administrator

**Proprietary** 

Medicaid/Medicare

Capacity: 105

Memorial Driftwood Nursing Center

1500 Broad Avenue

Gulfport, Mississippi 39501 Phone: 228-822-6900

Fax: 228-822-6927

Memorial Driftwood Nursing Center, Licensee

Kyle Lewis, Administrator

Nonprofit

Medicaid/Medicare

Capacity: 151

The Pillars of Biloxi

2279 Atkinson Road

Biloxi, Mississippi 39531 Phone: 228-388-1805

Fax: 228-388-9617

CLC of Biloxi, LLC, Licensee

Shelia Bachtel, Administrator

Proprietary

Medicaid/Medicare

# **Hinds County**

Belhaven Senior Care 1004 North Street Jackson, Mississippi 39202

Phone: 601-355-0763 Fax: 601-355-9775

Belhaven Senior Care, Licensee Judy Massey, Administrator

Proprietary

Medicaid/Medicare

Capacity: 60

Chadwick Nursing & Rehab Center 1900 Chadwick Drive Jackson, Mississippi 39204 Phone: 601-372-0231 Fax: 601-372-0868 Chadwick Nursing & Rehab Center, Licensee

Ranessa Maberry-Myles, Administrator Proprietary

Medicaid/Medicare Proprietary Capacity: 102

Clinton Healthcare 1251 Pinehaven Drive Clinton, Mississippi 39056 Christopher Turner, Administrator Proprietary Medicaid/Medicare

Phone: 601-924-2996 Fax:601-924-6309

Clinton Healthcare, Licensee

Capacity: 121

Community Place 1129 Langley Avenue Jackson, Mississippi 39204 Phone: 601-355-0617 Fax: 601-948-7506

Community Place, Licensee Charles P. Hill, Administrator

Non-profit

Medicaid/Medicare Capacity: 60 Compere's Nursing Home 865 North Street

Jackson, Mississippi 39202 Phone: 601-948-6531 Fax: 601-948-8837

Compere's Nursing Home, Licensee Debbie Ferguson, Administrator

Proprietary

Medicaid/Medicare

Capacity: 60

Edgewood Health and Rehab

205 Byram Parkway Byram, Mississippi 39272 Phone: 601-362-5394 Fax: 601-487-9299

Edgewood Health and Rehab, Licensee Samantha Meacham, Administrator

Proprietary Medicaid/Medicare Capacity: 119

Forest Hill Nursing Center

927 Cooper Road

Jackson, Mississippi 39212 Phone: 601-372-0141 Fax: 601-372-0931

H & R Healthcare LLC, Licensee Eric McMillan, Administrator

Proprietary

Medicaid/Medicare

Capacity: 87

Lakeland Nursing & Rehab Center

3680 Lakeland Lane

Jackson, Mississippi 39216 Phone: 601-982-5505

Fax: 601-362-1883

Lakeland Nursing & Rehab Center, Licensee

Abby Little, Administrator

Proprietary

Medicaid/Medicare Capacity: 105 Magnolia Senior Care 3701 Peter Quinn Drive Jackson, Mississippi 39213 Phone: 601-366-1712

Fax: 601-366-1715

Magnolia Senior Care, Licensee Benita Cribb, Administrator

Proprietary Medicaid/Medicare Capacity: 60

Manhattan Nursing & Rehab Center 4540 Manhattan Road Jackson, Mississippi 39206 Phone: 601-982-7421

Phone: 601-982-7421 Fax: 601-366-7121

Manhattan Nursing & Rehab Center,

Licensee

Bobbie Blackard, Administrator

Proprietary Medicaid/Medicare Capacity: 180

Mississippi State Veterans Home 4607 Lindbergh Drive Jackson, Mississippi 39209 Phone: 601-354-7205

Fax: 601-354-6060 Stacy Pickering, Licensee

Gerald Johnson, Administrator

State Public Capacity: 150

Pine Forest Health and Rehab 1116 Forest Avenue

Jackson, Mississippi 39206 Phone: 601-366-6461 Fax: 601-362-4041

Pine Forest Health and Rehab, Licensee

Margaret Heggins, Administrator

Proprietary

Medicaid/Medicare Capacity: 120 Pleasant Hills Community Living Center

1600 Raymond Road Jackson, Mississippi 39204 Phone: 601-371-1700 Fax: 601-371-1006

Community Living Center of Jackson,

Licensee

Keneisha Greenwood, Administrator

Proprietary

Medicaid/Medicare Capacity:120

Willow Creek Retirement Center 49 Willow Creek Lane

Byram, Mississippi 39272 Phone: 601-863-4201 Fax: 601-863-4202

Lisha Woodard, Administrator

Proprietary

Medicaid/Medicare Capacity: 88

WCRC, Licensee

Woodlands Rehab & Healthcare Center

102 Woodchase Park Drive Clinton, Mississippi 39056 Phone: 601-924-7043 Fax: 601-924-8633

Woodlands Rehab & Healthcare Center, LLC,

Licensee

Amanda Winfield, Administrator

Proprietary Medicaid/Medicare

Capacity: 145

# **Holmes County**

Durant Healthcare 15481 Bowling Green Road

Durant, Mississippi 39063 Phone: 662-653-4106 Fax: 662-653-3970

Holmes LTC Center, Licensee Jeremy Cummins, Administrator

Proprietary

Medicaid/Medicare Capacity: 80 Lexington Manor Senior Center

56 Rockport Road

Lexington, Mississippi 39095

Phone: 662-834-3021 Fax: 662-834-4848

C.R. Tillman, MD, Licensee Alisa Williamson, Administrator

Public Leased Medicaid/Medicare Capacity: 60

# **Humphreys County**

**Humphreys County Nursing Center** 

500 C.C.C. Road

Belzoni, Mississippi 39038 Phone: 662-247-1821 Fax: 662-247-2078

Humphreys Community Care Center, LLC

Licensee

Andrew K. Allison, Administrator

Proprietary

Medicaid/Medicare Capacity: 60

#### **Itawamba County**

Courtyards Community Living Center

907 East Walker Street

P.O. Box 69

Fulton, Mississippi 38843 Phone: 662-862-6140 Fax: 662-862-6143

CLC of Fulton, LLC, Licensee Donna Ballard, Administrator

Public Leased Medicaid/Medicare Capacity: 66

The Meadows

1905 South Adams Street

P.O. Drawer 127

Fulton, Mississippi 38843 Phone: 662-862-2165 Fax: 662-862-2167

Daniel Health Care, Inc., Licensee

Stacy Seay, Administrator

Proprietary

Medicaid/Medicare Capacity: 130

#### **Jackson County**

Ocean Springs Nursing Center 1199 Ocean Springs Road

Ocean Springs, Mississippi 39564

Phone: 228-875-9363 Fax: 228-872-4500

MS HUD Ocean Springs, Licensee

MaryAnn Loiselle, Administrator

Proprietary

Medicaid/Medicare Capacity: 115

Plaza Community Living Center

4403 Hospital Road

Pascagoula, Mississippi 39581

Phone: 228-762-8960 Fax: 228-769-1810

Community Living Center of Pascagoula, Licensee Fallon Defes, Administrator

Proprietary

Medicaid/Medicare

Capacity: 120

River Chase Village

5090 Gautier Vancleave Road

Gautier, Mississippi 39553 Phone: 228-522-6700

Fax: 228-522-3383

Sentry-Gautier, Licensee

Ashley Smith, Administrator

Proprietary

Medicaid/Medicare

Capacity: 60

Singing River Rehab & Nursing Center

3401 Main Street

Moss Point, Mississippi 39563

Phone: 228-762-7451 Fax: 228-769-2294

MS Singing LLC, Licensee

Jason Creel, Administrator

Proprietary

Medicaid/Medicare

Sunplex Subacute Center 6520 Sunscope Drive

Ocean Springs, Mississippi 39553

Phone: 228-875-1177 Fax: 228-875-1149

CLC Ocean Springs, LLC, Licensee Stephanie Showers, Administrator

Proprietary

Medicare/Medicaid

Capacity: 73

#### **Jasper County**

Jasper County Nursing Home 15 A South Sixth Street Bay Springs, Mississippi 39422

Phone: 601-764-2101 Fax: 601-764-2930

Haskins Montgomery, Licensee Rebecca Ulmer, Administrator

Non-Profit Medicaid Capacity: 110

#### **Jefferson County**

Jefferson County Nursing Home 910 Main Street P.O. Box 1089

Fayette, Mississippi 39069

Phone: 601-786-3888 Ext. 221 Fax: 601-786-9400 Lenora F. Brown, Licensee

Patricia Perryman, Administrator

Non-Profit

Medicaid/Medicare Capacity: 60

# **Jefferson Davis County**

Jefferson Davis Community Hospital 1320 Winfield Street

P.O. Drawer 1288

Prentiss, Mississippi 39474

Phone: 601-792-1172 Fax: 601-792-1267

Jefferson Davis General ECF,

Licensee

Charles "Nick" Davis, Administrator

Public Leased

Medicaid/Medicare Capacity: 55

#### **Jones County**

Care Center of Laurel 935 West Drive

Laurel, Mississippi 39440 Phone: 601-649-8006 Fax: 601-426-6366

Community Care Center of Laurel, Licensee

Kourtney Jenkins, Administrator

Proprietary

Medicaid/Medicare

Capacity: 120

Comfort Care Nursing Center

1100 West Drive

Laurel, Mississippi 39440 Phone: 601-422-0022 Fax: 601-428-7138

South Central Regional Medical Center,

Licensee

Heather Gilbert, Administrator

**Public** 

Medicaid Capacity:

126

Jones County Rest Home 683 County Home Road Ellisville, Mississippi 39437

Phone: 601-477-3334

Fax: 601-477-2172

South Central Regional Medical Center,

Licensee

Christie Waters, Administrator

Noprofit

Medicaid/Medicare

Capacity: 122

Laurelwood Community Living Center

1036 West Drive

Laurel, Mississippi 39440 Phone: 601-425-3191 Fax: 601-428-1164

CLC of Laurel, LLC, Licensee

Jacqueline Holliday, Administrator

Proprietary

Medicaid/Medicare

#### **Kemper County**

Mississippi Care Center of DeKalb 205 Willow Avenue

P.O. Box 577

DeKalb, Mississippi 39328 Phone: 601-743-5888 Fax: 601-743-4506

Kemper County Long Term Care,

Licensee

Ruby Bolen, Administrator

**Proprietary** 

Medicaid/Medicare

Capacity: 60

## **Lafayette County**

Mississippi State Veterans Home

120 Veterans Drive

Oxford, Mississippi 38655

Phone: 662-236-7641 Fax: 662-236-7863

Randy Reeves, Licensee

Brent Avant, Administrator

State Public

Capacity: 150

Oxford Health & Rehab Center

1301 Belk Blvd.

Oxford, Mississippi 38655 Phone: 662-234-7821 Fax: 662-234-9554

Lafayette Long Term Care, Licensee

Joseph Johnson, Administrator

Proprietary

Medicaid/Medicare Capacity: 180

#### **Lamar County**

Lamar Healthcare & Rehab Center

6428 Highway 11 South

Lumberton, Mississippi 39455

Phone: 601-794-8566 Fax: 601-794-8859

Lamar Healthcare & Rehab Center, LLC

Licensee

Patricia B. Lee, Administrator

Proprietary

Medicaid/Medicare Capacity: 120 Windham House of Hattiesburg

37 Hillcrest Drive

Hattiesburg, Mississippi 39402

Phone: 601-264-0058 Fax: 601-264-7329

Lamar Community Care Center, LLC, Licensee

Charles Register, Administrator

Proprietary Capacity: 60

#### **Lauderdale County**

Bedford Care Center of Marion, LLC

6434 - A Dale Drive

P.O. Box 307

Marion, Mississippi 39342 Phone: 601-294-3515

Fax: 601-693-3198

Bedford Care of Marion, LLC, Licensee

Mary Catherine Bates, Administrator

Proprietary

Medicaid/Medicare

Capacity: 120

James T Champion Nursing Facility

1455 North Lakeland Drive Meridian, Mississippi 39307

Phone: 601-581-8450 Fax: 601-581-8489

Diana S. Mikula, Licensee

Judd Nance, Administrator

State

Medicaid

Capacity: 106

Diversicare of Meridian

4728 Highway 39 North

Meridian, Mississippi 39301

Phone: 601-482-8151

Fax: 601-482-5206

Diversicare of Meridian, LLC, Licensee

Paula Hazel, Administrator

Proprietary

Medicaid/Medicare

Trend Health and Rehab of Meridian 517 33rd Street

Maridian Mississinni 2

Meridian, Mississippi 39305 Phone: 601-282-1300

Fax: 601-482-5135

CLC of Meridian, Licensee Shelley Hale, Administrator

Proprietary

Medicaid/Medicare

Capacity: 58

North Pointe Health & Rehab

211 Windmill Drive

Meridian, Mississippi 39305

Phone: 601-486-2525 Fax: 601-486-2415

Meadowbrook HR, Licensee

Amy Moody, Administrator

Proprietary Capacity: 60

Poplar Springs Nursing Center

6615 Poplar Springs Drive

Meridian, Mississippi 39305 Phone: 601-483-5256

Fax: 601-483-7081 Bruce Kelly, Licensee

Franklin Curtis Land, NHA, Administrator

Proprietary

Medicare/Medicaid

Capacity: 91

Queen City Nursing Center

1201 28th Avenue

Meridian, Mississippi 39301

Phone: 601-483-1467 Fax: 601-483-1483

Lakeview HealthCare, Inc., Licensee

Wayne Fay Hunt, Administrator

Proprietary

Medicaid/Medicare

Capacity: 84

Reginald P. White Nursing Facility 1451 North Lakeland Drive P.O. Box 4128, West Station Meridian, Mississippi 39307

Phone: 601-581-8500 Fax: 601-581-8544

Diana S. Mikula, Licensee Kevin L. Walker, Administrator

State Medicaid Capacity: 120

The Oaks Rehabilitation & Healthcare Center

3716 Highway 39 North Meridian, Mississippi 39301 Phone: 601-482-7164

Fax: 601-482-5305

Riley Healthcare, LTC, Licensee Glenn A. Canty, Administrator

Proprietary

Medicaid/Medicare

Capacity: 80

#### **Lawrence County**

Lawrence County Nursing Center

700 Jefferson Street

P.O. Box 398

Monticello, Mississippi 39654

Phone: 601-587-2593 Fax: 601-587-5352

Monticello Community Care Center, LLC

Licensee

Mark Clay, Administrator

Proprietary

Medicaid/Medicare

Capacity: 60

#### **Leake County**

Carthage Health & Rehab Center

1065 East Franklin Street Carthage, Mississippi 39051

Phone: 601-267-1355 Fax: 601-267-1358

Leaked LTC, LLC, Licensee Debra Ward, Administrator

**Proprietary** 

Medicaid/Medicare

Trend Health Rehab of Carthage 1101 East Franklin Street Carthage, Mississippi 39051 Phone: 601-267-4551 Fax: 601-267-7242 Diversicare of Carthage, LLC, Licensee Lisa Fears, Administrator Proprietary Medicaid/Medicare Capacity: 99

#### Lee County

Cedars Health Center
2800 West Main Street
Tupelo, Mississippi 38801
Phone: 662-844-1441
Fax: 662-841-8769
Mississippi Methodist Senior
Services of Tupelo Area,
Licensee
Kasie Wood, Administrator
Non-profit
Medicaid/Medicare
Capacity: 140

Diversicare of Tupelo
2273 South Eason Boulevard
Tupelo, Mississippi 38804
Phone: 662-842-2461
Fax: 662-841-2884
Diversicare of Tupelo, LLC,
Licensee
Stephanie Burton, Administrator
Proprietary
Medicaid/Medicare
Capacity: 120

North Mississippi Medical Center-Baldwyn Nursing Facility 739 Fourth Street Baldwyn, Mississippi 38824 Phone: 662-365-4091 Fax: 662-365-4142 David Wilson, Licensee John David Seay, Jr. Administrator Non- Profit

Medicaid/Medicare Capacity: 107 Tupelo Nursing & Rehab Center 1901 Briar Ridge Road Tupelo, Mississippi 38804 Phone: 662-844-0675 Fax: 662-842-6838 Tupelo Nursing & Rehab Center, LLC, Licensee Mece Bennett, Administrator Proprietary Medicaid/Medicare Capacity: 120

#### **Leflore County**

Crystal Rehab & Health Center
902 Sgt John Pittman Drive
Greenwood, Mississippi 38930
Phone: 662-453-9173
Fax: 662-455-4933
Crystal Rehab & Health Center, LLC, Licensee
Zakiyo Jackson, Administrator
Proprietary
Medicaid/Medicare
Capacity: 110

Golden Age Nursing Home
2901 Highway 82 East
Greenwood, Mississippi 38930
Phone: 662-453-6323
Fax: 662-455-9686
Golden Age Nursing Home, Licensee
Nay Reed, Administrator
Non-Profit
Medicaid/Medicare
Capacity: 150

RiverView Nursing & Rehab Center 1600 West Claiborne Avenue. Greenwood, Mississippi 38930 Phone: 662-453-8140 Fax: 662-455-3973 Magnolia Healthcare, Inc., Licensee Jonathan Scott Matthews, Administrator Non-Profit Medicaid/Medicare Capacity: 120

# **Lincoln County**

Countrybrook Living Center 525 Brookman Drive

Brookhaven, Mississippi 39601

Phone: 601-833-2330 Fax: 601-833-2358

Countrybrook Living Center, Licensee

Stacy Morgan, Administrator

Proprietary

Medicaid/Medicare Capacity: 121

Diversicare of Brookhaven 519 Brookman Drive

Brookhaven, Mississippi 39601

Phone: 601-833-2881 Fax: 601-833-2360

Diversicare of Brookhaven, LLC,

Licensee

Cissy Canova, Administrator

Proprietary

Medicaid/Medicare

Capacity: 58

Haven Hall Healthcare Center

101 Mill Street

Brookhaven, Mississippi 39601

Phone: 601-833-5608 Fax: 601-833-5285

Magnolia Health Care d/b/a Haven Hall

HCC, Licensee

Margie Guthrie, Administrator

Non-Profit

Medicaid/Medicare

Capacity: 81

Silver Cross Home 503 Silver Cross Drive

Brookhaven, Mississippi 39601

Phone: 601-833-2361 Fax: 601-833-3115 Lincoln LTC, Licensee Brian Farrar, Administrator

Public

Medicaid/Medicare

Capacity: 60

#### **Lowndes County**

Aurora Health & Rehab

310 Emerald Drive Columbus, Mississippi 39702

Phone: 662-327-8021 Fax: 662-244-7172

Aurora Australis, LLC, Licensee

Amber Harper, Administrator

Proprietary

Medicaid/Medicare Capacity: 120

Trinity Healthcare of Columbus

230 Airline Road

Columbus, Mississippi 39702

Phone: 662-327-9404 Fax: 662-328-1445

United Methodist Senior Services of the

Golden Triangle, Inc., Licensee Thomas Craig Hill, Administrator

Non-Profit

Medicaid/Medicare

Capacity: 60

Vineyard Court Nursing Center

2002 5th Street North

Columbus, Mississippi 39705

Phone: 662-328-1133 Fax: 662-328-0774 VCNC, Licensee

Carrie Whitlow, Administrator

**Proprietary** 

Medicaid/Medicare

Capacity: 60

Windsor Place Nursing and Rehab

Center

81 Windsor Blvd.

Columbus, Mississippi 39702

Phone: 662-241-5518 Fax: 662-241-5590

Windsor Place Nursing & Rehab, Inc.

Licensee

Ken Phillips, Administrator

Proprietary

Medicaid/Medicare

# **Madison County**

Highland Home

638 Highland Colony Parkway Ridgeland, Mississippi 39157

Phone: 601-853-0415 Fax: 601-853-0515

Madison Community Care Center,

LLC, Licensee

Jennifer Miciello, Administrator

Proprietary

Medicare/Medicaid

Capacity: 120

Madison County Nursing Home 1421 A East Peace Street

P.O. Box 488

Canton, Mississippi 39046 Phone: 662-855-5760 Fax: 662-855-5781

Madison County Nursing Home Board

of Trustees, Licensee Daniel Logan, Administrator

Nonprofit

Medicaid/Medicare Capacity: 95

The Nichols Center 1308 Highway 51 North

P.O. Drawer 720

Madison, Mississippi 39110 Phone: 601-853-4343

Fax: 601-853-4691

NC Leasing, LLC, Licensee Robert L. Martin, Administrator

**Proprietary** 

Medicaid/Medicare

Capacity: 60

St. Catherine's Village-Siena &

Tuscany Centers
200 Dominican Drive
Madison, Mississippi 301

Madison, Mississippi 39110

Phone: 601-856-0160/ 601-856-0100 Fax: 601-856-0118/ 601-856-0109 Lester K. Diamond, Licensee Shelia McGruder-Simpson,

Administrator

Non-Profit

Non-

Participating

Capacity: (96 and 24

Beds) 120

The Arbor

600 South Pear Orchard Road Ridgeland, Mississippi 39157

Phone: 601-856-2205 Fax: 601-856-8755

Jackson Metro, LLC, Licensee

Diane W. Bates, Administrator Proprietary

Non-participating Capacity: 60

#### **Marion County**

Columbia Rehab & Healthcare Center

1506 North Main Street

Columbia, Mississippi 39429

Phone: 601-736-9557 Fax: 601-736-7523

Columbia Rehab & Healthcare Center, Licensee

Tony Hamrick, Administrator

Proprietary

Medicaid/Medicare

Capacity: 108

The Grove Nursing Home

11 Pecan Drive

Columbia, Mississippi 39429

Phone: 601-736-4747 Fax: 601-736-3860

2<sup>nd</sup> Generation Healthcare, Licensee

Michael A. Bradshaw, Administrator

Proprietary

Medicaid/Medicare

Capacity: 86

The Myrtles Nursing Center

1018 Alberta Avenue

Columbia, Mississippi 39429

Phone: 601-731-1745 Fax: 601-736-3886

Columbia Community Care Center, LLC,

Licensee

Gail Whittington, Administrator

Proprietary

Medicaid/Medicare

# **Marshall County**

Great Oaks Rehab & Healthcare Center

111 Chase Street

Byhalia, Mississippi 38611 Phone: 662-838-3670 Fax: 662-838-3740

Trinity Mission Health & Rehab of Great

Oaks, Licensee

Denise Stacks, Administrator

**Proprietary** 

Medicaid/Medicare

Capacity: 60

Holly Springs Rehab & Healthcare

1315 Highway 4 East

Holly Springs, Mississippi 38635

Phone: 662-252-1141 Fax: 662-252-4836

Chris Weaver, Administrator

Proprietary

Medicaid/Medicare Capacity: 120

# **Monroe County**

Care Center of Aberdeen

505 Jackson Street

P.O. Box 211

Aberdeen, Mississippi 39730

Phone: 662-369-6431 Fax: 662-369-6473

Community Care Center of Aberdeen,

Licensee

Lisha Woodard, Administrator

**Proprietary** 

Medicaid/Medicare

Capacity: 120

Diversicare of Amory

1215 Earl Frye Blvd.

Amory, Mississippi 38821 Phone: 662-256-9344

Fax: 662-256-9991

Diversicare of Amory, LLC, Licensee

Cherry L. Jones, Administrator

Proprietary

Medicaid/Medicare Capacity: 152 River Place Nursing Center

1126 Earl Frye Blvd.

Amory, Mississippi 38821

Phone: 662-257-9919

Fax: 662-257-9530 RRL-LLC. Licensee

Mary "Nikki" Williams, Administrator

**Proprietary** 

Medicaid/Medicare

Capacity: 60

# **Montgomery County**

Winona Manor

627 Middleton Road

Winona, Mississippi 38967

Phone: 662-283-1260

Fax: 662-283-3452

Winona Manor Healthcare, Licensee James S.

Williams, Administrator

Proprietary

Medicaid/Medicare

Capacity: 120

# **Neshoba County**

Choctaw Residential Center

135 Hospital Circle

Choctaw, Mississippi 39350

Phone: 601-656-2582

Fax: 601-656-0670

Mississippi Band of Choctaw

Indians, Licensee

Gay Flake, Administrator

Nonprofit

Medicaid/Medicare

Capacity: 120

Hilltop Manor Health & Rehab Center

101 Kirkland Street

Union, Mississippi 39365

Phone: 601-774-8233

Fax: 601-774-5177

Hilltop Manor Health & Rehab Center,

Licensee

Scott Smith, Administrator

Proprietary

Medicaid/Medicare

Neshoba County Nursing Home

1001 Holland Avenue

P.O. Box 648

Philadelphia, Mississippi 39350

Phone: 601-663-1200 Fax: 601-663-1365

Jo Helen Daly Chair, Licensee Johnny Crenshaw, Administrator

**Public** 

Medicaid/Medicare Capacity: 160

# **Newton County**

Bedford Care Center of Newton

1009 South Main Street Newton, Mississippi 39345 Phone: 601-683-6601

Fax: 601-683-3081

Bedford Care Center of Newton, LLC

Licensee

Charlotte Donald, Administrator

Proprietary

Medicaid/Medicare Capacity: 120

J. G. Alexander Nursing Center

25112 Highway 15

Union, Mississippi 39365 Phone: 601-774-5065 Fax: 601-774-5535

J. G. Alexander Nursing Center, Licensee

Stephen Pace, Administrator

Proprietary

Medicaid/Medicare Capacity: 60

#### **Noxubee County**

Noxubee County Nursing Home

78-Hospital Road P.O. Box 480

Macon, Mississippi 39341 Phone: 662-726-2097

Fax: 662-726-9588

James Gillespie, Licensee

Elizabeth Smith, Administrator

Public Medicaid Capacity: 60

#### **Oktibbeha County**

Starkville Manor Nursing Home

1001 Hospital Road

P.O. Box 1466

Starkville, Mississippi 39759

Phone: 662-323-6360 Fax: 662-323-4413

Starkville Manor Healthcare & Rehab, LLC,

Licensee

Christiana Palmer, Administrator

Proprietary

Medicaid/Medicare

Capacity: 119

The Carrington

307 Reed Road

P.O. Box 908

Starkville, Mississippi 39759

Phone: 662-323-2202 Fax: 662-323-2414 CNCL, LLC, Licensee Judy Otts, Administrator

Proprietary

Medicaid/Medicare

Capacity: 60

# **Panola County**

Diversicare of Batesville

154 Woodland Road

Batesville, Mississippi 38606

Phone: 662-563-5636 Fax: 662-563-5815

Diversicare of Batesville, Licensee

Sandra Lott, Administrator

Public

Medicaid/Medicare

Capacity: 130

Sardis Community Nursing Home

613 East Lee Street Sardis, Mississippi 38666

Phone: 662-487-2720

Fax: 662-487-0040

Sardis Community Nursing Home, LLC,

Licensee

John B. Faulkner, Administrator

Proprietary

Medicaid/Medicare

# **Pearl River County**

Bedford Care Center of Picayune

27979 Cooper Road

Picayune, Mississippi 39466

Phone: 601-799-1616 Fax: 601-799-0725

Bedford Care Center-Picayune, Licensee

Jason Kelly, Administrator

Public Medicaid Capacity: 60

Pearl River County Nursing Home

305 West Moody Street

P.O. Box 392

Poplarville, Mississippi 39470

Phone: 601-795-4543 Fax: 601-795-9863 L. Robinson, Licensee

James T. Williams, Administrator

Public Medicaid Capacity: 120

Picayune Rehab & Healthcare Center

1620 Read Road

Picayune, Mississippi 39466

Phone: 601-798-1811 Fax: 601-798-2362

Keri Ladner, Administrator

Proprietary

Medicaid/Medicare Capacity: 120

#### **Perry County**

Perry County Nursing Center

206 Bay Avenue P.O. Box 1620

Richton, Mississippi 39476

Phone: 601-788-2490 Fax: 601-788-2499

Perry Community Care Center, LLC

Licensee

Dexter Brown, Administrator

Proprietary

Medicaid/Medicare Capacity: 60

# **Pike County**

Camellia Estates

1714 White Street

McComb, Mississippi 39648

Phone: 601-250-0066 Fax: 601-250-0640

Pike Community Care Center, Licensee

Misty D. Linder, Administrator

Proprietary

Medicaid/Medicare

Capacity: 30

Courtyard Rehab & Healthcare

501 South Locust Street

McComb, Mississippi 39648

Phone: 601-684-8111 Fax: 601-250-4951

Courtyard Rehab & Healthcare, LLC

Licensee

Angela Powell, Administrator

**Proprietary** 

Medicaid/Medicare

Capacity: 145

McComb Nursing & Rehab Center

415 Marion Avenue

McComb, Mississippi, 39648

Phone: 601-684-8700 Fax: 601-249-2982

McComb Nursing & Rehab Center, LLC,

Licensee

Rhonda Smith, Administrator

**Proprietary** 

Medicaid/Medicare

Capacity: 140

#### **Pontotoc County**

Pontotoc Health & Rehab Center

278 Eight Street West

P.O. Box 547

Pontotoc, Mississippi 38863

Phone: 662-489-6411 Fax: 662-489-8498

Pontotoc LTC, Inc., Licensee Donna K. Stewart, Administrator

Proprietary

Medicaid/Medicare

Pontotoc Extended Care 176 South Main Street P.O. Box 790

Pontotoc, Mississippi 38863 Phone: 662-488-7640 Fax: 662-488-7709

Pontotoc Health Services, Licensee Thomas Minshew, Administrator

Non-Profit Medicaid Capacity: 44

Sunshine Health Care 1677 Highway 9 North Pontotoc, Mississippi 38863

Phone: 662-489-1189 Fax: 662-489-6634

Sunshine Health Care, Inc., Licensee

David Horn, Administrator

Proprietary Medicaid/Medicare Capacity: 60

#### **Prentiss County**

The Landmark Nursing & Rehab Center

100 Lauren Drive

Booneville, Mississippi 38829

Phone: 662-720-0972
Fax: 662-720-1604
Travis Childers, Licensee
Carla Woolum, Administrator

Proprietary Capacity: 80

Longwood Community Living Center

200 Long Street P.O. Box 326

Booneville, Mississippi 38829

Phone: 662-728-6234 Fax: 662-728-1916

CLC of Booneville, Licensee Jody Powers, Administrator

**Proprietary** 

Medicaid/Medicare

Capacity: 63

#### **Quitman County**

Quitman County Health and Rehab

350 Getwell Drive

Marks, Mississippi 38646 Phone: 662-326-3690 Fax: 662-326-2717

Quitman County Health and Rehab,

Licensee

Ronald Warrington, Administrator

Proprietary

Medicaid/Medicare

Capacity: 60

#### Rankin County

Brandon Court Nursing Home

100 Burhman Road

Brandon, Mississippi 39042

Phone: 601-664-2259 Fax: 601-664-2270

Rankin Community Care Center, Licensee

Felicia Scott, Administrator

**Proprietary** 

Medicaid/Medicare

Capacity: 100

Brandon Nursing & Rehab Center

355 Crossgates Boulevard Brandon, Mississippi 39042

Phone: 601-825-3192 Fax: 601-825-6398

Brandon Nursing & Rehab Center, Licensee

Raymond Burgett, Administrator

Proprietary

Medicaid/Medicare Capacity: 230

Briar Hill Rest Home

1201 Gunter Road

Florence, Mississippi 39073

Phone: 601-939-6371 Fax: 601-939-6228

Briar Hill Rest Home, LLC, Licensee

Angela Whittington, Administrator

Proprietary

Medicaid/Medicare

Jaquith Nursing Home - Adams Inn 3550 Highway 468 West P.O. Box 207 Building 31 & 48 Whitfield, Mississippi 39193

Phone: 601-351-8081 Fax: 601-351-8243

James G. Chastain, Licensee

Montina Fletcher-Lewis, Administrator

State Medicaid Capacity: 59

Jaquith Nursing Home -Jaquith Inn 3550

Highway 468 West P.O. Box 207 Building 78 & 69

Whitfield, Mississippi 39193

Phone: 601-351-8054 Fax: 601-351-8243

James G. Chastain, Licensee

Tunya Shirley, Administrator State

Medicaid Capacity: 58

Jaquith Nursing Home - Jefferson Inn 3550

Highway 468 West P.O. Box 207

Building 29 & 33

Whitfield, Mississippi 39193

Phone: 601-351-8246 Fax: 601-351-8158

James G. Chastain, Licensee Bill

Bullock, Administrator State

Medicaid Capacity: 64

Jaquith Nursing Home - Madison Inn

3550 Highway 468 West

P.O. Box 207 Building 28 & 34

Whitfield, Mississippi 39193

Phone: 601-351-8417 Fax: 601-351-8243

James G. Chastain, Licensee

Russell Lee Varner, Administrator

State Medicaid Capacity: 79 Jaquith Nursing Home - Monroe Inn

3550 Highway 468 West

P.O. Box 207 Building 40 & 41

Whitfield, Mississippi 39193

Phone: 601-351-8275 Fax: 601-351-8243

James G. Chastain, Licensee Lee

Varner, Administrator State

Medicaid Capacity: 44

Methodist Specialty Care Center

One Layfair Drive, Suite 500 Flowood, Mississippi 39232

Phone: 601-420-7760 Fax: 601-420-7770

Miss. Methodist Hospital Rehab Center,

Licensee

Larry McKnight, Administrator

State (Nonprofit) Medicaid Capacity: 60

Wisteria Gardens 5420

Highway 80 East

Pearl, Mississippi 39208 Phone: 601-988-6800 Fax: 601-988-6801

Wisteria Gardens, LLC, Licensee William David Hill, Administrator Proprietary

Medicare Capacity: 52

# **Scott County**

Lackey Convalescent Home

266 First Avenue

Forest, Mississippi 39074 Phone: 601-469-3951 Fax: 601-469-3681

Sydney Sawyer, Licensee Sandra Martin, Administrator

Non-Profit

Non-Participating

Mississippi Care Center of Morton

96 Old Highway 80 East Morton, Mississippi 39117 Phone: 601-732-6361

Fax: 601-864-5100

Scott County Long Term Care,

Licensee

Brittany McCurdy, Administrator

Proprietary Medicaid/Medicare Capacity: 120

#### **Sharkey County**

Sharkey Issaquena Nursing Home 431 West Race Street

P.O. Box 279

Rolling Fork, Mississippi 39159

Phone: 662-873-5176 Fax: 662-873-6501

Sharkey Issaquena Community

Hospital, Licensee

Nicolai Hooppaw, Administrator

Non-profit

Medicaid/Medicare Capacity: 54

#### **Simpson County**

Bedford Care Center of Mendenhall 925 West Mangum Avenue

Mendenhall, Mississippi 39114

Phone: 601-847-1311 Fax: 601-847-0857

Bedford Care Center of Mendenhall, LLC,

Licensee

Amanda Kirk, Administrator Proprietary Medicaid/Medicare

Capacity: 60

Hillcrest Nursing Center 1401 First Avenue, N.E.

Magee, Mississippi 39111

Phone: 601-849-0384 Fax: 601-849-9327

Magee Community Care Center, LLC

Licensee

Greg Garvin, Administrator

**Proprietary** 

Medicaid/Medicare
Capacity: 120

#### **Smith County**

Mississippi Care Center of Raleigh

309 Magnolia Drive

P.O. Box 128

Raleigh, Mississippi 39153 Phone: 601-782-4244

Fax: 601-782-9616

Smith County LTC, Licensee

Cleta Mullins, Administrator

Proprietary

Medicaid/Medicare

Capacity: 116

# **Stone County**

Azalea Gardens Nursing Center

530 Hall Street

Wiggins, Mississippi 39577

Phone: 601-928-5281 Fax: 601-928-9090 Avonna Cain, Licensee

Cynthia Holland, Administrator

Proprietary

Medicaid/Medicare

Capacity: 99

Memorial Stone County Nursing & Rehab Center

1436 East Central Avenue Wiggins, Mississippi 39577 Phone: 601-928-1889

Fax: 601-928-2335

Stone County Nursing & Rehab Center,

Licensee

Ana White, Administrator

Nonprofit

Medicaid/Medicare

Capacity: 59

# **Sunflower County**

Indianola Rehab & Healthcare Center

401 Highway 82 West

Indianola, Mississippi 38751

Phone: 662-887-2682 Fax: 662-887-2622

Indianola Rehab & Healthcare Center, Licensee

Mario Shea Danna, Administrator

Proprietary

Medicaid/Medicare

Ruleville Nursing & Rehab Center

800 Stansel Drive P.O. Box 368

Ruleville, Mississippi 38771

Phone: 662-756-4361 Fax: 662-756-2788

Ruleville Nursing & Rehab Center,

Licensee

Stacy Davis, Administrator

**Proprietary** 

Medicaid/Medicare

Capacity: 111

Walter B. Crook Nursing Facility

840 North Oak Avenue

P.O. Box 369

Ruleville, Mississippi 38771

Phone: 662-756-1609 Fax: 662-756-4008

Billy Joe Waldrup, Licensee Mary Rose, Administrator

Non-Profit Medicaid Capacity: 60

#### **Tallahatchie County**

Tallahatchie General Hospital

Extended Care Facility 141 Dr. TT Lewis Drive

P.O. Box 230

Charleston, Mississippi 38921

Phone: 662-647-5535 Fax: 662-647-3300

Bobby Joe Brunson, Jr., Licensee

Jan Irby Maddux, Administrator

Public Medicaid Capacity: 98

#### **Tate County**

Senatobia Healthcare and & Rehab

402 Getwell Drive

Senatobia, Mississippi 38668

Phone: 662-562-5664
Fax: 662-562-0054
SCCR, Inc., Licensee
Burton Doss, Administrator

Proprietary

Medicaid/Medicare Capacity: 106

#### **Tippah County**

Diversicare of Ripley Healthcare & Rehab

101 Cunningham Street Ripley, Mississippi 38663 Phone: 662-837-3011

Fax: 662-837-1230

Diversicare of Ripley, LLC, Licensee Celese Nicole Bullock, Administrator

Proprietary

Medicaid/Medicare Capacity: 140

Rest Haven Health & Rehabilitation

103 Cunningham Drive Ripley, Mississippi 38663 Phone: 662-837-3062 Fax: 662-837-3104

Vanguard of Ripley, Licensee Alexander Wright, Administrator

**Proprietary** 

Medicaid/Medicare

Capacity:60

Tippah County Nursing Home 1005 City Avenue North

P.O. Box 499

Ripley, Mississippi 38663 Phone: 662-837-2111 Fax: 662-512-3484 Ray Crawford, Licensee

Anna Johnson, Administrator

Non-Profit

Medicaid/Medicare

Capacity: 40

#### **Tishomingo County**

Tishomingo Community Living Center 1410 West Quitman Street

P.O. Box 562

Iuka, Mississippi 38852 Phone: 662-423-3422 Fax: 662-423-5259 CLC of Iuka, Licensee Jodi Powers, Administrator

Proprietary

Medicaid/Medicare

Tishomingo Manor Nursing Home

230 Khaki Street

Iuka, Mississippi 38852 Phone: 662-423-9112 Fax: 662-423-9121

Tishomingo Community Care Center, LLC,

Licensee

Tina Stevens, Administrator

**Proprietary** 

Medicaid/Medicare Capacity: 105

#### **Tunica County**

Tunica County Health & Rehab 1024 Highway 61 South Tunica, Mississippi 38676 Phone: 662-363-3164

Fax: 662-363-4191

Harold Beebee, Licensee Barbara Lenard, Administrator

Proprietary Medicare Capacity: 60

# **Union County**

New Albany Health & Rehab Center 118 South Glenfield Road New Albany, Mississippi 38652

Phone 662-534-9506 Fax: 662-534-2407 Union LTC, Licensee

Jessica Damstra, Administrator

Proprietary

Medicaid/Medicare Capacity: 120

Union County Health & Rehab Center

1111 Bratton Road

New Albany, Mississippi 38652

Phone: 662-539-0502 Fax: 662-539-0602

Union County Health & Rehab Ctr, Inc.,

Licensee

Stacey Montgomery, Administrator

Proprietary

Medicare/Medicaid

Capacity: 60

#### **Walthall County**

Billdora Senior Care 314 Enoch Street

Tylertown, Mississippi 39667

Phone: 601-876-2173 Fax: 601-876-6776

Billdora Senior Care, Licensee Randall Pigott, Administrator

Proprietary

Medicaid/Medicare

Capacity: 60

Diversicare of Tylertown

200 Medical Circle

P.O. Box 112

Tylertown, Mississippi 39667

Phone: 601-876-2107 Fax: 601-876-5990

Diversicare of Tylertown, Licensee

Gayle Bullock, Administrator

**Proprietary** 

Medicaid/Medicare

Capacity: 60

# **Warren County**

Heritage House Nursing Center

3103 Wisconsin Avenue

P.O. Box 820485

Vicksburg, Mississippi 39180

Phone: 601-638-1514 Fax: 601-638-8738

Community Care Center of Vicksburg, Licensee

Joyce Hubbard, Administrator

**Proprietary** 

Medicaid/Medicare

Capacity: 60

Shady Lawn Nursing Home

60 Shady Lawn Place

Vicksburg, Mississippi 39180

Phone: 601-636-1448 Fax: 601-883-0690

Shady Lawn Nursing Center, Licensee

Kenneth Frazier, Administrator

Proprietary

Medicaid/Medicare

Vicksburg Convalescent Home 1708 Cherry Street

Vicksburg, Mississippi 39180

Phone: 601-638-3632 Fax: 601-638-3998

Vicksburg Convalescent, LLC,

Licensee

Amy U. Brown, Administrator

Proprietary

Medicaid/Medicare Capacity: 100

The Bluffs Rehab & Healthcare Center

2850 Porters Chapel Road Vicksburg, Mississippi 39180

Phone: 601-638-9211 Fax: 601-638-9815

Nexion Health at Vicksburg, Inc.,

Licensee

Kathy Bryant, Administrator

Proprietary

Medicaid/Medicare Capacity: 107

#### **Washington County**

Arbor Walk Healthcare Center 570 North Solomon Street

Greenville, Mississippi 38732

Phone: 662-335-5863 Fax: 662-335-5874

Magnolia Healthcare, Inc, Licensee

John McDaniel, Administrator

Non-profit

Medicaid/Medicare

Capacity: 60

Legacy Manor Nursing & Rehab Center 1935 North Theobald Street Extended Greenville, Mississippi 38703

Phone: 662-334-4501 Fax: 662-335-4989

American Legacy Properties, LLC, Licensee

Diane Kelly, Administrator

Proprietary

Medicaid/Medicare Capacity: 60 Mississippi Care Center of Greenville

1221 East Union Street Greenville, Mississippi 38703

Phone: 662-335-5811 Fax: 662-332-2551

Washington County LTC, Inc., Licensee

Teri Reynolds Administrator

Proprietary

Medicaid/Medicare Capacity: 116

River Heights Healthcare Center

402 Arnold Avenue

Greenville, Mississippi 38701

Phone: 662-332-0318 Fax: 662-335-7892

Magnolia Healthcare, Licensee

Brian Farrar, Administrator

Non-Profit

Medicaid/Medicare

Capacity: 60

Washington Care Center

1920 Lisa Drive Ext.

Greenville, Mississippi 38703

Phone: 662-335-2897 Fax: 662-335-2130

Mid Delta Properties, LLC, Licensee

Forrest Everitt, Administrator

Proprietary

Medicaid/Medicare

Capacity: 60

#### **Wayne County**

Pine View Health Care Center

1304 Walnut Street

Waynesboro, Mississippi 39367

Phone: 601-735-9025 Fax: 601-735-0813

MS HUD Pineview, LLC, Licensee Teresa Mitchell, Administrator

Proprietary

Medicaid/Medicare

# **Webster County**

Diversicare of Eupora 156 E Walnut Avenue

Eupora, Mississippi 39744 Phone: 662-258-8293 Fax: 662-258-2345

Diversicare of Eupora, Licensee

Corey Murphy, Administrator

**Public** 

Medicaid/Medicare Capacity: 119

Webster Health Services 70 Medical Plaza Eupora, Mississippi 39744 Phone: 662-258-6221 Fax: 662-258-9291 John Heer, Licensee

Robin Mixon, Administrator

Non-Profit Medicaid Capacity: 36

#### **Wilkinson County**

Wilkinson County Senior Care
116 South Lafayette Street

P.O. Box 310

Centreville, Mississippi 39631

Phone: 601-645-5253 Fax: 601-645-6389

Winston County Nursing Center, LLC,

Licensee

Beverly Donaldson, Administrator

Proprietary

Medicaid/Medicare Capacity: 90

#### **Winston County**

Louisville Healthcare 17461 East Main Street

P.O. Box 542

Louisville, Mississippi 39339

Phone: 662-773-8047 Fax: 662-773-2530

Louisville Healthcare, LLC, Licensee

Jeremy Cummins, Administrator

Proprietary

Medicaid/Medicare

Capacity: 60

Winston County Nursing Home 17560 East Main Street

Louisville, Mississippi 39339

Phone: 662-773-6211 Fax: 662-446-1153

Winston County Medical Foundation, Licensee

Lacey J. Vowell, Administrator

Non-profit

Medicaid/Medicare Capacity: 120

#### **Yalobusha County**

Yalobusha County Nursing Home 630 South Main Street

P.O. Box 728

Water Valley, Mississippi 38965

Phone: 662-473-1411 Fax: 662-473-2957

Jessica Embry, Licensee

Spenser Hughes, Administrator

Public Medicaid Capacity: 122

# **Yazoo County**

Martha Coker Greenhouse Homes

2041 Grand Avenue

Yazoo City, Mississippi 39194

Phone: 662-746-4621 Fax: 662-746-5709

Martha Coker Home, Licensee Julie M. Hoffman, Administrator

Non-Profit

Non-Participating Capacity: 60

Yazoo City Rehab & Healthcare Center

925 Calhoun Avenue

Yazoo City, Mississippi 39194

Phone: 662-746-7770 Fax: 662-746-3772

Yazoo City Rehab & Healthcare

Center, LLC, Licensee

Heather Minchew, Administrator

Proprietary

Medicaid/Medicare Capacity: 180

#### **Licensed ICF-IIDs**

#### **Coahoma County**

Delta Manor ICF-IID 701 Highway 322 West Clarksdale, Mississippi 38614

Phone: 662-627-2212 Fax: 662-627-1727

Thomas D. Scott, Licensee Ginger Stringer, Administrator

Proprietary Medicaid Capacity: 132

#### **Harrison County**

South Mississippi Regional Center 1170 West Railroad Street Long Beach, Mississippi 39560

Phone: 228-868-2923 Fax: 228-865-9364

Diana S. Mikula, Licensee Lori Brown, Administrator

Public Medicaid Capacity: 180

#### **Jones County**

Hillside ICF-IID Ellisville State School 1101 Highway 11 South Ellisville, Mississippi 39437

Phone: 601-477-9384 Fax: 601-477-5694

Diana S. Mikula, Licensee John Wilson, Administrator

Public Medicaid Capacity: 105 Paul D. Cotton ICF-IID Ellisville State School 1101 Highway 11 South Ellisville, Mississippi 39437 Phone: 601-477-9384 Fax: 601-477-5694 Diana S. Mikula, Licensee Norton Holifield, Administrator Public Medicaid Capacity: 80

Pecan Grove ICF-IID
Ellisville State School
1101 Highway 11 South
Ellisville, Mississippi 39437
Phone: 601-477-9384
Fax: 601-477-5694
Diana S. Mikula, Licensee
Amy Smith, Administrator
Public
Medicaid
Capacity: 180

#### **Lafayette County**

Woodlane ICF-IID North Mississippi Regional Center 967 Regional Center Drive Oxford, Mississippi 38655 Phone: 662-234-1476 Fax: 662-234-1699 Diana S. Mikula, Licensee Kevin Howell, Administrator Public

Medicaid Capacity: 453

#### **Lincoln County**

Lincoln Residential Center 524 Brookman Drive Brookhaven, Mississippi 39601 Phone: 601-835-1884 Fax: 601-833-0430 Thomas D. Scott, Licensee Stephanie Burton, Administrator Proprietary Medicaid Capacity: 140

Mississippi Adolescent Center 760 Brookman Dr. Ext Brookhaven, Mississippi 39601 Phone: 601-823-5700 Fax: 601-823-5769 Diana S. Mikula, Licensee Ricky Grimes, Administrator Public Medicaid Capacity:

#### **Madison County**

Canton Manor

1145 East Tisdale Avenue
Canton, Mississippi 39046
Phone: 601-859-6712
Fax: 601-859-2355
Preferred Care Development
Centers I, Inc., Licensee
Penney Stokes, Administrator
Proprietary
Medicaid
Capacity: 132

Son Valley
461 Goodloe Road
Canton, Mississippi 39046
Phone: 601-859-2100
Fax: 601-859-2105
Baptist Homes, Inc., Licensee
Sarah Stowers, Administrator
Non-Profit
Medicaid
Capacity: 20

#### **Oktibbeha County**

Rolling Hills Development Center
200 Womack Road
Starkville, Mississippi 39759
Phone: 662-323-9183
Fax: 662-323-1089
Preferred Care Development Centers of
Miss, Licensee
Amanda Stokes, Administrator
Proprietary
Medicaid
Capacity: 140

#### **Rankin County**

Hudspeth Regional Center 100 Hudspeth Center Drive P.O. Box 127-B Whitfield, Mississippi 39193 Phone: 601-664-6000 Fax: 601-420-6340 Diana S. Mikula, Licensee Jerrie T. Barnes, Administrator Public Medicaid Capacity: 365

# **Simpson County**

Millcreek, ICF-IID
900 First Avenue, Northeast
Magee, Mississippi 39111
Phone: 601-849-4221
Fax: 601-849-5646
Rehabilitation Centers, Licensee
Margaret F. Stept, Administrator
Proprietary
Medicaid
Capacity: 125

W. L. Jaquith ICF-IID
Boswell Regional Center
1049 Highway 149
P.O. Box 128
Magee, Mississippi 39111
Phone: 601-867-5000
Fax: 601-867-5280
W. L. Jaquith ICF-IID, Licensee
Cindy Womack, Administrator
Public
Medicaid
Capacity: 198

#### **Licensed Psychiatric Residential Treatment Facilities**

#### **DeSoto County**

Parkwood Behavioral Health System 8135 Goodman Road

Olive Branch Mississinni 20

Olive Branch, Mississippi 38654

Phone: 662-895-4900 Fax: 662-895-4403 Parkwood Behavioral Health System, Licensee Vincent Brummett, Administrator

Proprietary
Medicaid
Capacity: 40

# **Harrison County**

Canopy Children's Solutions 28281

Road 401

Saucier, Mississippi 39574 Phone: 228-701-0213

Fax: 228-701-0218

Alfrado Donelson, Licensee Janine Dell, Administrator Non-profit

Medicaid Capacity: 20

Specialized Treatment Facility 14426 James Bond Road Gulfport, Mississippi 39503

Phone: 228-328-6000 Fax: 228-328-6035

Shannon Y. Bush, Licensee &

Administrator

Public

Capacity: 38

#### **Hinds County**

Canopy Children's Solutions

Jackson Campus

402 Wesley Avenue

Jackson, Mississippi 39202 Phone: 601-352-7784

Fax: 601-352-7784
Fax: 601-355-3703
Dorian Turner, Licensee
Kim Jordan, Administrator

Non-profit Capacity: 60

#### **Lauderdale County**

The Crossings

5000 Highway 39 North Meridian, Mississippi 39301

Phone: 601-483-5452 Fax: 601-581-9944

Alliance Health Center, Licensee

Stacy Rae Andreacchio, Administrator

Public

Capacity: 60

# **Pontotoc County**

Millcreek of Pontotoc 1814 Highway 15 North

P.O. Box 619

Pontotoc, Mississippi 38863

Phone: 662-488-8878 Fax: 662-488-8767

Rehab Centers, Licensee

Ed Hood, Administrator

Pubic

Medicaid Capacity: 51

# Rankin County

Crossroads

3531 Lakeland Drive

Flowood, Mississippi 39232 Phone: 301-936-2024

Fax: 601-936-7827 N/A. Licensee

Michael J. Carney, Administrator

Proprietary

Medicaid Capacity: 16

# **Simpson County**

Millcreek Psychiatric Residential Treatment

Facility

900 First Avenue, Northeast Magee, Mississippi 39111

Phone: 601-849-4221 Ext. 4096

Fax: 601-849-5646

Rehab Centers, Licensee

Margaret F. Stept, Administrator

Proprietary

Medicaid Capacity: 57

# **Winston County**

Diamond Grove Center 12356 Highway 15 South P.O. Box 848 Louisville, Mississippi 39339 Phone: 601-779-0119 Fax: 601-779-0126 Diamond Grove Center, Licensee

Patrick R. Swoopes, Administrator

Proprietary Capacity: 55

#### **Licensed Personal Care Homes**

# **Adams County**

Magnolia Village 311 Highland Boulevard Natchez, Mississippi 39120 Phone: 601-446-5097 Fax: 601-442-5930 Chris H. Cheek, Licensee Lisa Welch, Administrator Proprietary Capacity: 46 Assisted Living

#### **Alcorn County**

Cottages Corinth 3002 North Polk Street Corinth, Mississippi 38834 Phone: 662-287-7811 Fax: 662-287-7765

HSL Holdings TN, LLC, Licensee Dawn Owens, Administrator

Proprietary Capacity: 29

Dogwood of Corinth 1101 Levee Road Corinth, Mississippi 38834 Phone: 662-286-7021 Fax: 662-286-7074 HSL Holdings, Licensee Michelle Gosse, Administrator

Proprietary Capacity: 60

StoneRidge of Farmington 15 CR 106 Corinth, MS 38834 Phone: (662) 594-8455 Fax: 662) 594-8478 StoneRidge of Farmington, Inc., License Louanna Momtgomery, Administrator

Proprietary Capacity: 40

Assisted Living/Alzheimer

#### **Attala County**

Atwood Personal Care Home #2 328 Goodman Street Kosciusko, Mississippi 39090 Phone: 662-289-2547

Fax: 662-289-3334 Debra F. Atwood, Licensee

Katelin Atwood Adams, Administrator

Proprietary/ Capacity: 30

#### **Bolivar County**

Annie's House, III 321 South Sharpe Ave. Cleveland, Mississippi 38732

Phone: 662-545-4381
Fax: 662-743-4404
Nicole Watkins, Licensee
Suzzette Suggs, Administrator

Nonprofit Capacity: 20

Indywood Estate Personal Care Home

218 Ronaldman Road

Cleveland, Mississippi 38732

Phone: 662-843-7885 Fax: 662-843-7985

Indywood Estate PCH, Licensee Alexis Rankin, Administrator

**Proprietary** 

Capacity: 39 /Assisted Living

Lawson Personal Care Home 407 Old Highway 61 Shaw, Mississippi 38773 Phone: 662-626-0034

Helen F. Lawson, Licensee & Administrator

Proprietary Capacity: 13

Providence Personal Care Community

800 Third Street

Cleveland, Mississippi 38732

Phone: 662-846-6160 Fax: 662-846-6164

Providence Personal Care Community,

Licensee

Megan Wicker, Administrator

Proprietary Capacity: 85

#### **Calhoun County**

Bruce Community Living Center

176 Highway 9 North

P.O. Box 1280

Bruce, Mississippi 38915

Phone: 662-412-5100

Fax: 662-412-5122

CLC of Bruce, Licensee

Amanda May, Administrator

Proprietary/ Capacity: 20 / Assisted

Living

#### **Carroll County**

Shady Glen Retirement Village 27473

Highway 82

McCarley, Mississippi 38943

Phone: 662-392-7225

Shady Glen Retirement Village,

Licensee

Mark A. Stiles, Administrator

Proprietary Capacity: 15 Assisted Living

# **Chickasaw County**

FernBrooke Personal Care Home

127 Country Road 31

Houston, Mississippi 38851

Phone: 662-322-9646 Fax: 662-456-9400

Jima S. Alexander, Licensee

& Administrator

Proprietary
Capacity: 18

# **Choctaw County**

Brooklyn Hall Personal Care Home

23283 Highway 15 South

Mathiston, Mississippi 39752

Phone: 662-263-8001 Fax: 662-263-8002

Lynn McClelland, Licensee &

Administrator Proprietary Capacity:

14

# **Claiborne County**

Paradise Personal Care Home 20114

Highway 18

Hermanville, Mississippi 39086

Phone: 601-535-2495

Gloria Jean Shoulders, Licensee & Administrator

Proprietary Capacity: 5

Sunset Residential Center

20114 B HWY 18

Hermanville, Mississippi 39086 Phone/Fax: 601-535-2059

Gloria Jean Shoulders, Licensee & Administrator

Proprietary Capacity: 15

#### **Clarke County**

Golden Meadow Specialty Care 4043

Country Road 110

Shubuta, Mississippi 39360 Phone: 601-776-2019 Fax: 601-735-4806

Stan Trigg, Licensee & Administrator Proprietary

Capacity: 15

Rest Haven

686 CR 370

Enterprise, Mississippi 39330

Phone: 601-274-5308 Melvin Moncrief, Licensee

& Administrator

Proprietary / Capacity: 15

Rest Haven 2 684 CR 370

Enterprise, Mississippi 39330

Phone: 601-274-0091 Melvin Moncrief, Licensee

& Administrator

Proprietary / Capacity: 10

Wisteria Manor Personal Care Home

421 CR 280

Shubuta, Mississippi 39360

Phone: 601-776-0426 Fax: 601-776-5711

Dorothy Crane, Licensee & Administrator

Proprietary Capacity: 30

#### **Clay County**

Heavenly Angels 1333 East Broad Avenue West Point, Mississippi 39773

Phone: 662-295-3257 Fax: 662-524-3536 Angela Rice, Licensee & Administrator

Public

Capacity: 11

Waverly Care Home 377 West Broad Street

P.O. Box 797

West Point, Mississippi 39773

Phone: 662-494-0074 Fax: 662-494-5580

Robin B. Foster, Licensee &

Administrator Proprietary Capacity: 21

#### **Coahoma County**

Evans & Allen Assisted Living Center 600 Ohio

Avenue

Clarksdale, Mississippi 38614

Phone: 662-592-4167
Diah Washington, Licensee
& Administrator

Proprietary Capacity:

27

The Fisher Spradling House

1251 Lee Drive

Clarksdale, Mississippi 38614

Phone: 662-627-2222 Fax: 662-627-1703

United Methodist Senior Services of

Clarksdale, Inc., Licensee Monica Jennings, Administrator

Non-profit Capacity: 15

#### **Covington County**

Covington Ridge 100 Covington Ridge Place Collins, Mississippi 39428 Phone: 601-765-1100 Fax: 601-765-6133 Kevin Cooksey, Licensee Melinda Lott, Administrator

Proprietary Capacity: 36

# **DeSoto County**

Affordable Senior Care 9080

Lacy Drive

Southaven, Mississippi 38671

Phone: 662-253-8905

Sonal Bhakta Patel, Licensee Donna Taylor, Administrator Proprietary

Capacity: 15

Culpepper Place of Olive Branch

7250 Pleasant Hill Road

Olive Branch, Mississippi 38654

Phone: 662-893-1462 Fax: 662-893-1467 Robert Foster, Licensee

Candice Freeman, Administrator

Proprietary Capacity: 80

Hermitage Gardens of Southaven

108 Clarington Drive

Southaven, Mississippi 38671

Phone: 662-349-9043 Fax: 662-349-7053

Five Star Senior Living, Licensee

Kari Hopper, Administrator

Public Capacity: 65

Assisted Living/Alzheimer

Life Point Village Assisted Living 2782 Starlanding Road East Southaven, Mississippi 38672

Phone: 662-429-7672 Fax: 662-429-1647 SCW Southaven, Licensee Rebecca Kellick, Administrator

Proprietary
Capacity: 101

Assisted Living/Alzheimer

Olive Grove Terrace and Arbors

9684 Goodman Road

Olive Branch, Mississippi 38654

Phone: 662-895-7616 Fax: 662-895-3501

Olive Branch Residential, LLC, License

John Bianio, Administrator

Capacity: 94

Assisted Living/Alzheimer

Silvercreek Senior Living Community

6630 Crumpler Blvd

Olive Branch, Mississippi 38654

Phone: 662-895-8952 Fax: 662-895-8966

Silvercreek Retirement Community, LLC,

Licensee

Leslie Sawyer, Administrator

Proprietary Capacity: 118

Wesley Meadows Personal Care

1325 McIngvale Road

P.O. Box 487

Hernando, Mississippi 38632

Phone: 662-429-2070 Fax: 662-429-2496

United Methodist Senior Services of

DeSoto, Inc., Licensee

Marsha Brasher, Administrator

Non-Profit Capacity: 101 Assisted Living

#### **Forrest County**

Brookdale Hattiesburg I 103 Fox Chase Drive

Hattiesburg, Mississippi 39402

Phone: 601-271-2177 Fax: 601-271-2411 Emeritus Corp, Licensee Lisa Boling, Administrator

Proprietary
Capacity: 90
Assisted Living

Brookdale Hattiesburg II 107 Fox Chase Drive

Hattiesburg, Mississippi 39402

Phone: 601-271-8480 Fax: 601-271-2510 Emeritus Corp, Licensee

Cynthia Headley, Administrator

Proprietary Capacity: 56

Assisted Living/Alzheimer

The Claiborne at Hattiesburg

200 Whispering Pines Blvd Hattiesburg,

Mississippi 39401 Phone: 601-909-2385 Fax: 601-602-6677

Whispering Pines, Licensee Jennifer Thompson, Administrator

Proprietary
Capacity: 80

Assisted Living/Alzheimer

Country Comfort Personal Care Home

330 Pop Runnels Road Petal,

Mississippi 39465 Phone: 601-545-7603 Fax: 601-583-4412

Jo Ann Rushing, Licensee & Administrator

Proprietary
Capacity: 15

Falcon Crest Personal Care Home

4 Falcon Lane

Hattiesburg, Mississippi 39401

Phone: 601-336-4590 Fax: 601-336-4598

Thomas Oswalt, Sr. Licensee

& Administrator
Proprietary Capacity:
15 Assisted Living

# **George County**

Amelia's Garden

145 Mill Street Ext. Lucedale,

Mississippi 39452 Phone: 601-947-0202

Audrey Smith, RN, Licensee & Administrator

Proprietary
Capacity: 15

Assisted Living/Alzheimer

Eva's Place 258 Vestry Road

Perkinston, Mississippi 39573

Phone: 61-945-5053 Fax: 601-945-5054 Katrina Nelson, Licensee Katrina Nelson, Administrator

Proprietary Capacity: 25

Smith Manor

15255 Highway 613

Lucedale, Mississippi 39452

Phone: 601-947-7796 Fax: 601-791-5161

Smith Manor, Inc., Licensee Amy Bound, Administrator

Proprietary Capacity: 15

Sparrow Hills 4285 Beaver Dam Road Lucedale, Mississippi 39452

Phone: 601-766-9106 Fax: 601-766-0462

Todd and Valerie Tanner, Licensee Todd and Valerie Tanner, Administrator

Proprietary Capacity: 26

# **Grenada County**

Providence PCC of Grenada

1855 Hill Drive

Grenada, Mississippi 38901 Phone: 662-226-8556

Fax: 662-229-0556

Providence PCC of Grenada, Licensee

Megan Wicker, Administrator

Proprietary Capacity: 63

# **Hancock County**

**Dunbar Village Courtyard 725** 

**Dunbar Avenue** 

Bay St Louis, Mississippi 39520 Phone:

228-466-3099 Fax: 228-466-3994

Dunbar Village Courtyard, Licensee Amy Lee Ivey, Administrator Proprietary

Capacity: 10
Assisted Living

EZ Living Residential Services

16076 Fire Dept Road Kiln, Mississippi 39556 Phone: 228-255-2592 Fax: 228-586-2307

Michael Henley, Licensee Cynthia Henley, Administrator

Proprietary Capacity: 20 Assisted Living

Woodland Village Nursing Center

Personal Care Home 5427 Gex Road

5427 Gex Road

Diamondhead, Mississippi 39525

Phone: 228-255-4832 Fax: 228-255-4833

Woodland Village Nursing Center, Licensee

Holly Ford, Administrator

Proprietary

Capacity: 2 Assisted

Living

#### **Harrison County**

Bay Cove Assisted Living

680 Bay Cove Drive

Biloxi, Mississippi 39532 Phone: 228-702-0142

Fax: 228-702-0145

David Schonberg, Licensee Nancy McAllister, Administrator

Proprietary
Capacity: 142

Assisted Living/Alzheimer

Brookdale Biloxi

2120 Enterprise Drive

Biloxi, Mississippi 39531

Phone: 228-388-0946 Fax: 228-388-8951

Emeritus Corp, Licensee

Jessica Lahaie, Administrator

Proprietary
Capacity: 105

Assisted Living/Alzheimer

Lakeview Nursing Center

16411 Robinson Road

Gulfport, Mississippi 39503 Phone: 228-831-3001

Fax: 228-831-0408 Brian Cain, Licensee

Diane Carpenter, Administrator

Proprietary /Capacity: 10

Lemoyne Place Assisted Living

14306 Lemoyne Blvd Biloxi, Mississippi 39532 Phone: 228-396-1998 Fax: 228-396-2907

Seniors on the Go, Licensee Melinda Smith, Administrator

Public Capacity: 48 Assisted Living

One Magnolia Place 16391 Robinson Road Gulfport, Mississippi 39503

Phone: 228-832-8400 Fax: 228-832-9493 Brian K. Cain, Licensee

Lisa H. Robinson, Administrator

Proprietary Capacity: 60 Assisted Living

Seashore Oaks Assisted Living

1450 B Beach Blvd Biloxi, Mississippi 39530 Phone: 228-207-5225 Fax: 228-207-0349 Seashore Oaks Assisted Living, LLC, Licensee Dionna Jones, Administrator

Nonprofit Capacity: 42

Senior Oaks 210 Roberts Street Long Beach, Mississippi 39560

Phone: 228-868-7199

Brenda Chapman, Licensee & Administrator

Proprietary Capacity: 11

Serenity Springs Personal Care Home 9405

**Tucker Road** 

Biloxi, Mississippi 39532 Phone: 228-872-3373

Natasha Barkley, Licensee Deborah Finklea, Administrator Proprietary

Capacity: 8

Seashore Highlands 12170 Highland Way Gulfport, Mississippi 39503 Phone: 228-831-7000

Phone: 228-831-7000 Fax: 228-831-7009

Seashore Highlands, Licensee Rebecca Anderson, Administrator

Non-profit Capacity: 75 Assisted Living

#### **Hinds County**

Alpha & Omega Personal Care Home 131 South Prentiss Street Jackson, Mississippi 39203

Phone: 601-354-0783

Arthur Brown, Licensee & Administrator

Non-Profit Capacity: 13

Autumn Light Personal Care Home 1458

Moncure Marble Road

Terry, Mississippi 39170

Phone: 601-878-9684
Jerome Talbert, Licensee
& Administrator
Proprietary Capacity: 23

**Brookdale Clinton** 

501 East Northside Drive Clinton,

Mississippi 39056 Phone: 601-926-1224 Fax: 601-926-1196 Emeritus Corp, Licensee

Clifton Reese Daniels, Administrator Proprietary

Capacity: 108

Eldercare Personal Care Home

232 Moss Avenue

Jackson, Mississippi 39209

Phone: 601-969-2273

Donyale Robbins, Licensee & Administrator

Non-Profit

Capacity: 11

Erie Street Personal Care Home

606 Erie Street

Jackson, Mississippi 39203 Phone: 601-354-9186 Teresa Warner, Licensee

Tommy Warner, Administrator

Non-Profit Capacity: 7 Assisted Living

Fondern Cove Assisted Living 4500 North State Street Jackson, Mississippi 39206

Phone: 601-987-5583 Fax: 601-572-5714

Fondren Cove Assisted Living,

Licensee

Cammie E. Kitchens, Administrator

Non-profit Capacity: 18

Genesis Personal Care Home 2227 Old Vicksburg Road Clinton,

Mississippi 39056 Phone: 601-925-0095

Zebbie Williams, Licensee &

Administrator Proprietary Capacity: 19

Harmony Court Assisted Living

5411 I-55 North

Jackson, Mississippi 39206

Phone: 769-251-2098 Fax: 1-800-394-6187

Harmony Court Asst. Living, Licensee

Angelia L. Wright, Administrator

Proprietary Capacity: 105

Horizons Personal Care Home

438 Clifton Street

Jackson, Mississippi 39203

Phone: 601-592-6174 Wanda George, Licensee

& Administrator

Proprietary Capacity: 15

House of Faith 1160 McLean Street Jackson, Mississippi 39209

Phone: 601-969-6900 Fax: 484-401-3257

Faith Hadley, Licensee & Administrator

Proprietary
Capacity: 15
Assisted Living

McAllister's Personal Care Home

425 Earle Street

Jackson, Mississippi 39203

Phone: 601-354-0783

Arthur Brown, Licensee & Administrator

Non-Profit Capacity: 11

Methodist Home Road Living Center 4560

Methodist Home Road Jackson, Mississippi 39213 Phone: 601-918-4486 Pebla Wright, Licensee & Administrator

Proprietary Capacity: 15

Assisted Living

Mississippi Cares Residential Home

432 Clifton Street

Jackson, Mississippi 39203 Phone: 601-948-8923

Alisa Q. Brown, Licensee Robin Ward, Administrator

Proprietary

Capacity: 24

North Grove Assisted Living

641 Flag Chapel Road

Jackson, Mississippi 39209

Phone: 601-922-2008 Fax: 601-922-2718

Freddie L. Davis, Licensee

Audrey B. Wiley, Administrator

Non-Profit Capacity: 34 Open Arms Personal Care Home 539 Claiborne Avenue Jackson, Mississippi 39209 Phone: 601-715-9911 Carolyn Yarn, Licensee Bettie Robinson, Administrator Proprietary Capacity: 6

Paradise Cove Personal Care Home 1874 Longwood Drive Jackson, Mississippi 39212 Phone: 601-251-5207 Fax: 769-257-5219 Paradise Cove, Licensee Steven Cline, Administrator Proprietary Capacity: 6

Parker's Personal Care Home 532 Earle Street Jackson, Mississippi 39203 Phone: 601-355-2030 Ruby T. Parker, Licensee & Administrator Proprietary Capacity: 16

Riggs Manor Retirement Community
2300 Seven Springs Road
Raymond, Mississippi 39154
Phone: 601-857-5011
Fax: 601-855-8131
United Methodist Senior Services Jackson
Area, Inc., Licensee
Jerone Lacking, Administrator
Non-Profit
Capacity: 94
Assisted Living

St. David's Personal Care Home 714 Rose Street Jackson, Mississippi 39203 Phone: 601-354-0690 Fax: 601-354-0695 Joyce Morgan, Licensee & Administrator Proprietary /Nonprofit Capacity: 8 Shanell's Assisted Living 4022 California Avenue Jackson, Mississippi 39213 Phone/Fax: 601-362-4549 Carnell Kitchens, Licensee & Administrator Proprietary Capacity: 15

Silas Personal Care Home 532 Burns Street Jackson, Mississippi 39203 Phone/Fax: 601-960-7426 Robert Silas, Licensee & Administrator Nonprofit Capacity: 16

Sincere Home Care
5911 Holmes Court
Jackson, Mississippi 39212
Phone: 601-321-9653
Fax: 769-233-8094
Deborah D. Wright, Licensee &
Administrator
Proprietary
Capacity: 14

The Quarters Assisted Living 585 Beasley Road Jackson, Mississippi 39206 Phone: 601-911-9422 Fax: 601-326-2307 Carnell Kitchens, Licensee & Administrator Proprietary/ Capacity: 28 Assisted Living

Westhaven Residential Facility 1625 Westhaven Blvd. Jackson, Mississippi 39209 Phone: 601-487-8875 Fax: 888-511-8743 Dora Jones, Licensee Kenya R. McMullin, Administrator Proprietary Capacity: 12 Utopia Assisted Living 3811 W Northside

Jackson, Mississippi 39209

Phone: 601-209-7990 Fax: 601-366-5949 Patricia Magee, Licensee

& Administrator Proprietary Capacity: 20

#### **Holmes County**

Miss Bernice's Personal Care House 50 Patton Place

Lexington, Mississippi 39095

Phone: 662-834-3344 Fax: 662-834-3314

Zelpha M. Whatley, Licensee &

Administrator Non-Profit Capacity: 18

## Itawamba County

Charleston Place

804 South Adams Street

P.O. Drawer 127

Fulton, Mississippi 38843 Phone: 662-862-2465 Fax: 662-862-5170

James C. Holland, Licensee Melisa Evans, Administrator

Proprietary Capacity: 46

Countrywood Manor 145 Watson Drive

Mantachie, Mississippi 38855

Phone: 662-282-7808
Fax: 662-282-7738
Ken Long, Licensee
Dawn Baker, Administrator

Proprietary Capacity: 78

Dogwood of Fulton

201 West Pierce Town Road Fulton, Mississippi 38843 Phone: 662-862-6120 Fax: 662-862-6146

HSL Holdings TN, LLC, Licensee Millicent Johnson, Administrator

Proprietary Capacity: 36 Assisted Living Phillips Personal Care Home

1207 Sandlin Road Fulton, Mississippi 38843 Phone: 662-862-2665 Dwight Phillips, Licensee Edna Phillips, Administrator

Proprietary Capacity: 14

#### **Jackson County**

Lighthouse

8905 Ocean Springs Road

Ocean Springs, Mississippi 39564

Phone: 228-215-0521 Fax: 228-215-0619 Lighthouse, Licensee

Beth J. Loachim, Administrator

Public

Capacity: 72

Assisted Living/Alzheimer

Sanctuary House 4331 Welch Street

Moss Point, Mississippi 39563

Phone: 228-990-5195 Fax: 228-285-0088

Jane C. Hickson, Licensee

& Administrator

Proprietary
Capacity: 10

Settler's Pointe

13625 Wilfred Seymour Road

Ocean Springs, Mississippi 39565 Phone:

228-872-1746 Fax: 228-762-4498

Haidee Oppie Sheffield, Licensee

Proprietary Capacity: 10

The Gardens

1260 Ocean Springs Road

Ocean Springs, Mississippi 39564

Phone: 228-818-0650 Fax: 228-818-4856

NIC 18 Gardens Leasing, Licensee

Jody Stoddard, Administrator

Proprietary Capacity: 72

#### **Jasper County**

Summerland Manor
12 Summerland Road
Ray Springs Mississippi 36

Bay Springs, Mississippi 39422

Phone: 601-794-2130 Fax: 601-764-3121

Haskins Montgomery, Licensee Eric Jordan, Administrator

Public

Capacity: 48 Assisted Living

## **Jones County**

ComfortCare Assisted Living Facility

1100 West Drive

Laurel, Mississippi 39440 Phone: 601-422-0022 Fax: 601-428-7138

South Central Regional Med Ctr,

Licensee

Heather Gilbert, Administrator

Public Capacity: 12 Assisted Living

Cottonwood Manor 3147 Old Amy Road

Laurel, Mississippi 39443 Phone: 601-425-0095 Fax: 601-428-7279 Robert Hall, Licensee &

Administrator Proprietary Capacity: 24 Assisted Living

Guardian Angels PCH 2

354 Trace Road

Laurel, Mississippi 39443 Phone: 601-340-3086 Fax: 601-340-3156

Vicente Morcivais, Licensee &

Administrator, Proprietary Capacity: 10

Guardian Angels 12 Victory Road

Laurel, Mississippi 39443 Phone/Fax: 601-340-3156 Vicente Morcivais, Licensee &

Administrator

Public Leased /Capacity: 12

Lynnwood Senior Care

59 Line Road

Laurel, Mississippi 39443

Nila Conn, Licensee & Administrator

Phone: 601-425-1059 Fax: 601-425-5311

Proprietary Capacity: 15

Magnolia Gardens Assisted Living of Ellisville

303 East Ivy Street Ellisville,

Mississippi 39437 Phone: 601-477-9041 Fax: 601-477-9006

Deborah Darlene Steverson, Licensee Christy "Terri" Wilson, Administrator

Proprietary
Capacity: 20
Assisted Living

Magnolia Gardens Assisted Living of Laurel

616 East 19<sup>th</sup> Street Laurel, Mississippi 39440 Phone: 601-518-0597 Fax: 601-428-4685

Deborah Darlene Steverson, Licensee

& Administrator

Proprietary / Capacity: 48

Assisted Living

Northview Villa Personal Care

625 Northview Drive Laurel, Mississippi 39440 Phone: 601-426-6488 Fax: 601-426-2644

Barbara R. Hancock, Licensee

& Administrator

Proprietary
Capacity: 54
Assisted Living

Tomorrow's Promise

945 West Drive

Laurel, Mississippi 39440 Phone: 601-543-8294 Fax: 601-651-2189 Shelia Mack, Licensee Kristi Amacker, Administrator

Proprietary
Capacity: 47

#### **Lafayette County**

Elmcroft of Oxford 100 Azalea Drive

Oxford, Mississippi 38655 Phone: 662-234-9600 Fax: 662-234-9670

Elmcroft of Oxford/Bishop Oxford lessee, LLC, Licensee Natasha Willingham, Administrator

Proprietary / Capacity: 90

Hermitage Gardens of Oxford 1488 Belk Blvd.

Oxford, Mississippi 38655 Phone: 662-234-8244 Fax: 662-236-3043

Five Star Quality Care-MS, LLC, Licensee

Nicole T. Smith, Administrator

Public /Capacity: 55
Assisted Living/Alzheimer

The Blake at Oxford 110 Ed Perry Blvd Oxford, Mississippi 38655 Phone: 662-234-5050

Fax: 662-234-8152

The Blake at Oxford, Licensee Morgan Walter, Administrator

Proprietary Capacity: 115

Assisted Living/Alzheimer

## **Lamar County**

Alden Pointe Assisted Living

2 Courtland Avenue

Hattiesburg, Mississippi 39402

Phone: 601-296-9711 Fax; 601-296-9152

Alden Pointe AL, Licensee Kathy McPhail, Administrator Proprietary/Assisted Living

Capacity: 45

Magnolia Place

4901 Highway 589 Sumrall, Mississippi 39482

Phone: 601-758-0600 Fax: 601-765-6133

Kevin Cooksey, Licensee Melinda Lott, Administrator Proprietary /Capacity: 18 Provision Living at Hattiesburg 217 Methodist Blvd

Hattiesburg, Mississippi 39402

Phone: 601-329-2030 Fax: 601-268-6979

Provision Living at Hattiesburg, LLC, Licensee

Carolyn S. Katterjohn, Administrator

Proprietary Capacity: 100

Assisted Living/Alzheimer

## **Lauderdale County**

Aldersgate Assisted Living 6600 Poplar Springs Drive Meridian, Mississippi 39305

Phone: 601-485-9484 Fax: 601-485-6638

Aldersgate Assisted Living, Licensee Lawona Broadfoot, Administrator

Non-Profit Capacity: 58

Bee Hive Homes of Marion

5750 Dale Drive

Marion, Mississippi 39342 Phone: 601-482-8800 Fax: 601-482-8804

Bee Hive Homes of Marion, Licensee

Melba Reed, Administrator

Proprietary Capacity: 16

Brookdale at Meridian 4555 35<sup>th</sup> Avenue

Meridian, Mississippi 39305 Phone: 601-483-4566

Fax: 601-483-1447 Emeritus Corp, Licensee

Dottie Briggs, Administrator

Proprietary
Capacity: 110

Assisted Living/Alzheimer

Fisher Care

5207 Fisher Road

Meridian, Mississippi 39305 Phone: 601-481-4907 Fisher Care, LLC, Licensee

Dwayne Fisher, Administrator

Proprietary Capacity: 8

Magnolia Home

1900 24<sup>th</sup> Avenue

Meridian, Mississippi 39307

Phone: 601-938-2435 Shelia D. Powe, Licensee

& Administrator

Proprietary Capacity: 14
Proprietary Capacity: 14

McCoy Personal Care Home

919 35th Avenue

Meridian, Mississippi 39301

Phone: 601-693-4104

Roderick Phil McCay, Licensee &

Administrator Proprietary

Capacity: 15

Meridian Living

538 Bonita Lakes Dr.

Meridian, Mississippi 39301

Phone: 601-512-0512 Meridian Living, LLC, Licensee

N/A, Administrator

Proprietary Capacity: 20

Assisted Living

## **Leake County**

Bee Hive Homes of Carthage 704 Highway 16 East

Carthage, Mississippi 39051

Phone: 601-267-8222 Fax: 601-741-8050

John M. Mayfield, Licensee

Kim McDill, Administrator

Proprietary Capacity: 16

Madden Lighthouse

242 Thaggard Road

Carthage, Mississippi 39051

Phone: 601-298-9888 Fax: 601-298-2001

Cindy Jones, Licensee & Administrator

Proprietary Capacity: 24

### Lee County

Avonlea Assisted Living & Retirement

Community

2429 Lawndale Drive

Tupelo, Mississippi 38801

Phone: 662-840-6163 Fax: 662-840-5147

Veritas Senior Living, Licensee

Renea Ethridge, Administrator

Proprietary / Capacity: 72

Creekside Manor

200 Knight Drive

Saltillo, Mississippi 38866

Phone: 662-869-7009

Fax: 662-869-7891

Kenneth A. Long, Licensee

Kenneth A. Long, Administrator

Proprietary / Capacity: 88

Assisted Living

Generations Senior Living

1090 CR 811

Saltillo, Mississippi 38866

Phone: 662-346-4264 Fax: 662-580-580-4252

Generations Senior Living, Licensee

Barbara Windham, Administrator

Proprietary /Capacity: 40

Magnolia Manor at Tupelo

1514 CR 41

Tupelo, Mississippi 38801

Phone: 662-842-6776 Fax - 662-842-6512

HSL Holdings TN, LLC, Licensee

Cortney Gasaway, Administrator

Proprietary /Capacity: 122

Assisted Living

Mitchell Center Personal Care Home

2800 West Main Street

P.O. Box 1567

Tupelo, Mississippi 38802

Phone: 662-844-1441

Fax: 662-841-9516

United Methodist Senior Services of Tupelo,

Inc., Licensee

Kasie Wood, Administrator

Non-Profit /Capacity: 60

**Assisted Living** 

Riverbirch Residence, LLC 2554 Main Street P.O. Box 159

Plantersville, Mississippi 38862

Phone: 662-844-3451 Fax: 662-844-3450

Riverbirch Residence, LLC, Licensee Robert J. Lemmons, & Administrator

Public Capacity: 30 Assisted Living

Rosewood Tupelo 2441 McCullough Blvd. Belden, Mississippi 38826 Phone: 662-844-5856 Fax: 662-842-0047 HSL Holdings,TN, LLC Licensee Mandy Armstrong, Administrator Proprietary/ Capacity: 75

Samaritan Garden Personal Care Home 2603 South Gloster Street Tupelo, Mississippi 38801

Phone: 662-566-9974 Fax: 662-566-9921

Mary E. Pulliam, Licensee Lisa Pulliam Administrator Proprietary/Capacity: 32

Assisted Living

Assisted Living

#### **Leflore County**

Country Meadow Personal Care Home

4100 CR 164

Greenwood, Mississippi 38930

Phone: 662-453-4533 Fax: 662-453-4534

Danny F. Edwards, Licensee &

Administrator Proprietary Capacity: 18

Indywood Glen Personal Care

1416 Erie Street

Greenwood, Mississippi 38930

Phone: 662-455-3878 Fax: 662-455-6171

Indywood Glen, Licensee

Sharon Harvey, Administrator

Proprietary
Capacity: 62
Assisted Living

### **Lincoln County**

Bee Hive Homes of Brookhaven 1031 West Congress Street Brookhaven, Mississippi 39601

Phone: 601-990-2141 Fax: 601-990-2273

Nathan Lane Newman, Licensee

Allyson Lee Smith Newell,

Administrator

Proprietary /Capacity: 16

Haven Hall Healthcare Center

101 Mills Street

Brookhaven, Mississippi 39601

Phone: 601-833-5608 Fax: 601-833-5285

Magnolia Healthcare, Inc., Licensee

Margie Guthrie, Administrator

Non-Profit/Capacity: 2 Assisted Living

The Aspen of Brookhaven 500 Silver Cross Drive Brookhaven, Mississippi 39601

Phone: 769-300-5380 Fax: 601-300-2979

The Aspen of Brookhaven, Licensee

Macy Givens, Administrator Proprietary / Capacity: 44

Assisted Living

#### **Lowndes County**

The Arrington

234 Windsor Blvd.

Columbus, Mississippi 39702

Phone: 662-241-0001 Fax: 662-241-0091 Arrington LLC, Licensee

Kenneth A. Phillips, Administrator

Proprietary/ Capacity: 70
Assisted Living/Alzheimer's

Collegeview Personal Care Home 1323

College Street

Columbus, Mississippi 39701

Phone: 662-327-9463 Fax: 662-327-1419

Carolyn P. Reed, Licensee & Administrator

Proprietary /Capacity: 6

Garden Hill Assisted Living 2082 Yorkville Road East Columbus, Mississippi 39702

Phone: 662-329-2772 Fax: 662-329-5108

Brandee Delaney, Administrator

Proprietary Capacity: 62 Assisted Living

New Horizon Residential Living Facility

200 Molly Lane P.O. Box 5046

Columbus, Mississippi 39702

Phone: 662-328-8880 Fax; 662-327-3642

Shellie Holmes, Licensee & Administrator

Proprietary/ Capacity: 12

Trinity Personal Care Center

250 Airline Road

Columbus, Mississippi 39702

Phone: 662-327-6795 Fax: 662-327-3039

United Methodist Senior Services of Golden

Triangle Area, Inc, Licensee Thomas Craig Hill, Administrator

Non-Profit Capacity: 62

#### **Madison County**

Beau Ridge

650 B Highland Colony Parkway Ridgeland, Mississippi 39157

Phone: 601-605-9494 Fax: 601-853-0573

Ridgeland Place, Licensee Debbie Gooch, Administrator

Proprietary Capacity: 74

Assisted Living/Alzheimer

Christian Care Personal Care Home

399 Cauthen Street Canton, Mississippi 39046 Phone: 601-927-0594 Richard Johnson, Licensee

& Administrator Proprietary Capacity: 31 Old Ladies Home 7521 Old Canton Road Madison, Mississippi 39110

Phone: 601-856-1085 Fax: 601-856-1270 Jane Roper, Licensee

J. Anne Thompson, Administrator

Non-Profit Capacity: 20

Ridgeland Place, Assisted L&MC

410 Orchard Park

Ridgeland, Mississippi 39157

Phone: 601-957-0727 Fax: 601-957-0756

Welltower Pegasus Tenant, LLC Michael Ryan, Administrator Proprietary/Capacity: 100 Assisted Living/Alzheimer's

St. Catherine's Village/Campbell Cove

200 Dominican Drive Madison, Mississippi 39110 Phone: 601-856-0160 Fax: 601-856-0118

Lester K. Diamond, Licensee Lisa Wilburn, Administrator

Non-Profit Capacity: 60

Assisted Living/Alzheimer's

St. Catherine's Village/Marian Hall

200 Dominican Drive Madison, Mississippi 39110 Phone: 601-856-0100 Fax: 601-856-0109

Lester K. Diamond, Licensee Lisa Wilburn, Administrator

Non-profit Capacity: 36

Assisted Living/Alzheimer

Seasons Assisted Living 1421-B East Peace Street Canton, Mississippi 39046 Phone: 601-855-5760

Fax: 601-855-5781

Madison CNHM Board of Trustees, Licensee

Daniel Logan, Administrator

Non-profit Capacity: 10

The Blake at Township

608 Steed Road,

Suite A

Ridgeland, Mississippi 39157

Phone: 601-607-1200 Fax: 601-607-1298

Colony Park Senior Care, LLC,

Licensee

Victor O. Smith,

Administrator Proprietary

Capacity: 115

Assisted Living/Alzheimer

The Orchard Personal Care Home 600 South Pear Orchard

Road

Ridgeland, Mississippi

39157

Phone: 601-856-2205 Fax: 601-856-8905 Jackson Metro, LLC.,

Licensee

Sharon Sullivan.

Administrator Proprietary

Capacity: 78

Assisted Living/Alzheimer's

Willard F. Bond Home 7521 Old Canton Road Madison, Mississippi 39110 Phone: 601-856-8041 Fax: 601-856-1270

Stephen Rimmer, Licensee Lucille Nichols, Administrator

Non-profit Capacity: 40

# **Marion County**

The Grove Personal Care Home

11 Pecan Drive

Columbia, Mississippi 39429

Phone: 601-736-4747 Fax: 601-974-3860

2nd Generation Healthcare, Licensee Michael Bradshaw, Administrator

Capacity: 8 Assisted Living Haven House

1448 North Main Street Columbia,

Mississippi 39429 Phone: 601-736-8143 Fax: 601-736-4809

Pine Belt Mental Health Resources, Licensee Aimee Cotton, Administrator Non-profit

Capacity: 14

## Marshall County

Christopher's Manor Assisted Living 885 Highway 178 East Holly Springs, Mississippi 38635 Phone: 662-551-1122 Fax: 662-551-1635 Kenneth Long, Licensee Daniel C. Houck, Administrator Proprietary Capacity: 46 Assisted Living

## **Monroe County**

Garden Suites Assisted Living/ Monroe Regional Hospital 400 South Chestnut Street

P.O. Box 747

Aberdeen, Mississippi 39730

Phone: 662-319-2050 Fax: 662-319-2096

Boa Vida Hospital of Aberdeen, MS, LLC, Licensee

Christopher Chandler, Administrator

Non-Profit Capacity: 22 Assisted Living

Oak Tree Manor 60139 Cotton Gin Port Road

Amory, Mississippi 38821 Phone: 662-256-8406 Fax: 662-256-8883 Kenneth A. Long, Licensee Teresa Childers, Administrator Proprietary

Capacity: 51 **Assisted Living** 

Pressicare Personal Care Home 20434 Old Houston Road Aberdeen, Mississippi 39730 Phone: 662-369-0070

Fax: 662-369-1727

China Danette Johnson, Licensee & Adm.

**Proprietary** Capacity: 10

### **Neshoba County**

Atwood Personal Care Home 101 Pilot Street

Philadelphia, Mississippi 39350 Phone: 601-656-7394

Fax: 601-656-7396 Mark Atwood, Licensee

Katelin Atwood Adams, Administrator

Proprietary/ Capacity 38

Bee Hive Homes of Philadelphia

708 Columbus Avenue

Philadelphia, Mississippi 39350

Phone: 601-656-0220 Fax: 601-656-0220

Bee Hive Homes of Philadelphia, Licensee

Amy Pilgrim, Administrator

Proprietary Capacity 15

### **Newton County**

Bee Hive Homes of Newton

601 South Main Street

Newton, Mississippi 39345

Phone: 601-683-0000 Fax: 601-683-6166

John M. Mayfield, Licensee

Betty McGee, Administrator

Proprietary Capacity: 13

River Birch Estate Assisted Living

606 East Jackson Road Union, Mississippi 39365

Phone: 601-774-9149/601-562-3402

Fax: 601-774-9151 River Birch Estate, LLC,

Licensee

Alisa Munn, Administrator

Proprietary Capacity: 21

Assisted Living/Alzheimer

Woodland Court Personal Care

260 Northside Drive

Newton, Mississippi 39345

Phone: 601-683-2330 Fax: 601-683-3043

Jimmie Rawson, Licensee

& Administrator

Proprietary /Capacity: 41

Assisted Living

#### **Noxubee County**

Elderly Care Center 496 Magnolia Drive

Macon, Mississippi 39341

Phone: 662-726-2630 Fax: 662-726-2229

Carol Pruitt, Licensee &

Administrator Proprietary

Capacity: 15

Oakwood Manor 218 Oakwood Drive

P.O. Box 325

Brooksville, Mississippi 39739

Phone: 662-738-4866 Fax: 662-738-4966

Brooksville Assisted Living Home, Inc.,

Licensee

Aaron Koehn, Administrator

Non-Profit Capacity: 28 Assisted Living

#### **Oktibbeha County**

Beehive Homes of Starkville 2156 Old West Point Road

Starkville, Mississippi 39759 Phone: 662-338-2883

Fax: 662-323-2883

Beehive Homes of Starkville, Licensee

Tracy Moore, Administrator

Proprietary Capacity: 16

Montgomery Gardens Senior Living

4348 Old Highway 12 West Starkville, Mississippi 39759

Phone: 662-323-4663 Fax: 662-323-5001

William Bell Montgomery, Licensee T'Mara Smith Bigger, Administrator

Proprietary Capacity: 36 Assisted Living The Claiborne at Adelaide

74 Claiborne Way

Starkville, Mississippi 39759

Phone: 662-268-9555 Fax: 662-268-8187

Waypoint Adelaide SR Owner LLC, Licensee

Quintina C. Flake, Administrator

Proprietary Capacity: 77

Assisted Living/Alzheimer

Vickers Personal Care Home 114 North Montgomery Street

Starkville, Mississippi 39759

Phone: 662-323-4617 Fax: 662-323-7483

Dawn Vickers, RN, Licensee &

Administrator Proprietary Capacity: 18

#### **Panola County**

Providence PCC of Batesville

640 Keating Road P.O. Box 1632

Batesville, Mississippi 38606

Phone: 662-563-2345 Fax: 662-563-5678 Providence PCC of

Batesville, LLC, Licensee Hollie Roberson, Administrator

Proprietary
Capacity: 54
Assisted Living

#### **Pearl River County**

Bee Hive Homes of Picayune

4000 Wildwood Drive

Picayune, Mississippi 39466

Phone: 769-242-2344 Fax: 769-242-2344

Nathan Lance Newman, Licensee

Kim DuCarpe, Administrator

Proprietary
Capacity: 14
Assisted Living

Blueberry Hills Personal Care Home

1005 South Shivers Street Poplarville, Mississippi 39470

Phone: 228-304-0472 Brad Greer, Licensee Luey Greer, Administrator

Proprietary Capacity: 11

New Country Living Personal Care Home

258 George Ford Rd.

Carriere, Mississippi 39426 Phone: 601-798-5673

Fax: 601-749-9018

Marion C. Fletcher, Licensee Keith Fletcher, Administrator

Proprietary Capacity: 14

Our Place Personal Care Home

27 Alsobrooks Road

Picayune, Mississippi 39466

Phone: 601-799-3303

Patricia A. Carnes, Licensee &

Administrator Proprietary Capacity: 12

St. Oaks Care Center 83 White Chapel Road

Carriere, Mississippi 39426 Phone: 601-798-4440

Fax: 601-798-4447

Richard Heck, Jr., Licensee Jo Ann Augustus, Administrator

Proprietary
Capacity: 15

Timeless Grace Assisted Living 424 Jake Smith Road Carriere,

Mississippi 39426 Phone: 601-799-1600 Fax: 601-799-2689

Timeless Grace Assisted Living, Licensee

Rebecca Welch, Administrator

Proprietary Capacity: 15

## **Perry County**

Community Development Assisted Living I

200 North Front Street Richton,

Mississippi 39476 Phone: 601-788-5799 Fax: 601-788-6702 Oma Hibbler, Licensee Edrick Hibbler, Administrator

Non-profit Capacity: 30 Assisted Living

Community Development Assisted Living II

116 Front Street

Richton, Mississippi 39476 Phone: 601-788-2834 Fax: 601-788-6702 Oma Hibbler, Licensee Erick Hibbler, Administrator

Non-profit Capacity: 12

Friend's Personal Care Home 367 Corinth Church Road Petal,

Mississippi 39465 Phone: 601-545-9545 Fax: 601-545-7877

Robert Lee Friend, Licensee & Administrator

Proprietary Capacity: 12

#### **Pike County**

Aston Court Retirement Community 222 Aston Avenue

McComb, Mississippi 39648

Phone: 601-249-0023 Fax: 601-249-3106

Aston Court Retirement Community,

Licensee

Staci Ann Lock Hamilton,

Administrator

Proprietary/Capacity: 50

Camellia Estates Assisted Living

1714 White Street

McComb, Mississippi 39648 Phone: 601-250-0066

Fax: 601-250-0640
Pike Community Care Center, Licensee

Misty D. Linden, Administrator

**Proprietary** 

Capacity: 48 Assisted Living

The Claiborne at McComb 209 Doug Rushing Drive McComb, Mississippi 39648

Phone: 601-324-5511 Fax: 601-680-4411

The Claiborne at McComb, LLC, Licensee

Lisa Prestridge, Administrator

Proprietary Capacity: 72

Assisted Living/Alzheimer

## **Pontotoc County**

Church Street Manor

36 Elm Lane

P.O. Box 249

Ecru, Mississippi 38841

Phone 662-489-6462

Fax: 662-489-6491

Kenneth Long, Licensee

Shelia Brady, Administrator

Proprietary
Capacity: 40
Assisted Living

#### **Prentiss County**

The Landmark Community Personal Care Home

701 West Church Street Booneville, Mississippi 38829

Phone: 662-728-3539

Fax: 662-728-3508

Travis W. Childers, Licensee

Tami Childers, Administrator Proprietary

Capacity: 40

Mockingbird Assisted Living 1101 West Chambers Drive Booneville, Mississippi 38829

Phone: 662-596-3030 Fax: 662-596-3052

Mockingbird Assisted Living, LLC, Licensee Randall Joe Grooms,

Administrator Public Leased Capacity: 15 Assisted Living

#### **Rankin County**

Brandon Court Personal Care Home

100 Burnham Road

Brandon, Mississippi 39042

Phone: 601-664-2259 Fax: 601-664-2270

Rankin Community Care Center,

Licensee

Felicia Scott, Administrator

Proprietary Capacity: 6 Assisted Living

Briar Hill Rest Home 1201 Gunter Road

Florence, Mississippi 39073

Phone: 601-939-6371 Fax: 601-939-6228

Briar Hill Rest Home, LLC, Licensee Angelia Whittlington, Administrator

Proprietary Capacity: 2

Castlewoods Place Assisted Living

& Memory Care

140 Castlewoods Blvd.

Brandon, Mississippi 39047

Phone: 601-919-1208 Fax: 601-919-1174

Welltower Pegaus Tenant, LLC, Licensee

Jan Davis, Administrator

Proprietary Capacity: 120

Assisted Living/Alzheimer

Peach Tree Village Assisted Living

6100 Old Brandon Road Brandon, Mississippi 39042

Phone: 601-933-1100 Fax: 601-933-1113

Sentry Brandon, Inc., Licensee Bennett Williams, Administrator

Proprietary Capacity: 71

Plain View Assisted Living

214 Spell Drive

Richland, Mississippi 39218

Phone: 601-664-1966 Fax: 601-664-1967

HSL Holdings TN, LLC, Licensee

Tracey Floyd, Administrator

Proprietary Capacity: 55 Assisted Living

The Blake at Flowood

350 Town Center Way, Suite A

Flowood, Mississippi 39232 Phone: 769-345-2202

Fax: 601-510-2287

The Blake at Flowood, Licensee

Chad Polk, Administrator Proprietary / Capacity: 130 Assisted Living/Alzheimer

Villa South Assisted Living

271 College Street

Florence, Mississippi 39073

Phone: 601-845-1888 Fax: 601-845-2448

Villa South, Inc., Licensee

Beth Scarbrough, Administrator Proprietary

Capacity: 50
Assisted Living

Wisteria Gardens 5420 Highway 80 E Pearl, Mississippi 39208 Phone: 601-988-6800

Fax: 601-988-6801

Wisteria Gardens, LLC, Licensee

David Hill, Administrator

Proprietary
Capacity: 6
Assisted Living

## **Scott County**

Bee Hive Homes of Forest 410 Townsend Road Forest, Mississippi 39074 Phone: 601-469-9476

Fax: 601-282-8020

John M. Mayfield, Licensee Tammy Massey, Administrator

Proprietary Capacity: 16

Magnolia Manor 410 East First Street Forest,

Mississippi 39074 Phone: 601-469-4389 Fax: 601-469-4377

Charles R. Rawson, Licensee

& Administrator Proprietary Capacity: 15

Assisted Living

#### **Simpson County**

Chateau Jorja 219 Bass Road Florence, Mississippi 39073 Phone: 601-845-6519

Ruth Christine Howard, Licensee &

Administrator

Fax: 601-845-8585

Proprietary Capacity: 15

Assisted Living

Christopher's Court 219 Bass Road Florence, Mississippi 39073 Phone: 601-845-5619

Ruth Christine Howard, Licensee &

Administrator Proprietary Capacity: 15 Assisted Living

Lakeview Place 1116 Frances Avenue NW Magee, Mississippi 39111 Phone: 601-849-1920 Fax: 601-849-1950

C. Faith Kennedy, Licensee &

Administrator Proprietary Capacity: 15 Assisted Living

Strong River Villa 2994 Highway 13

Mendenhall, Mississippi 39114

Phone: 601-675-7019 Fax: 601-675-7019

C. Faith Kennedy, Licensee

& Administrator

Proprietary Capacity: 15 Assisted Living

#### **Stone County**

Memorial Stone County Nursing & Rehab

Center

1436 East Central Avenue Wiggins, Mississippi 39577 Phone: 601-928-1889

Fax: 601-928-2335

Stone County Nursing & Rehab Center,

Licensee

Ana White, Administrator

Nonprofit Capacity: 1 Assisted Living Trinity Manor 918 Parkway Drive

Wiggins, Mississippi 39577 Phone: 601-403-9822 Fax: 601-403-9823 Carley Davis, Licensee Carley Davis, Administrator

Proprietary / Capacity: 15

## **Sunflower County**

Annie's House, II 916 East Grand Inverness, Mississippi 38756

Phone: 662-830-1256 Fax: 662-743-4404 Nicole Watkins, Licensee Brenda Harvey, Administrator Nonprofit / Capacity: 26

Assisted Living

Elise's Place 924 Broadmoore Street Indianola, Mississippi 38751 Phone: 662-635-9066

Jacqueline Hannah, Licensee & Administrator

Proprietary/ Capacity: 12

Indywood Personal Care Home 541 Dorsett Drive

Indianola, Mississippi 38751

Phone: 662-887-3005 Fax: 662-887-3084 Indywood PCH, Licensee Angelia Byrd, Administrator

Proprietary

Capacity: 29 /Assisted Living

Platinum Plus Care #2 617 Highway 82 West

Indianola, Mississippi 38751

Phone: 662-756-2600 Fax: 662-756-2601

Maple Campbell, Licensee &

Administrator

Proprietary /Capacity: 13

Assisted Living

Ruleville Nursing & Rehab Center 800 Stansel Drive

P.O. Box 368

Ruleville, Mississippi 38771 Phone: 662-756-4361

Fax: 662-756-2788

Ruleville Nursing & Rehab Center, Licensee

Stacy Davis, Administrator

Proprietary Capacity: 9 Assisted Living

Serenity Personal Care Home

31 Britt Road

Indianola, Mississippi 38751

Phone: 662-347-9230 Fax: 662-887-5572

Annie Pierson, Licensee & Administrator

Proprietary Capacity: 6

Assisted Living

Shirley's Personal Care Home

1000 B.B. King Road

Indianola, Mississippi 38751

Phone: 662-887-3000 Fax: 662-887-3055

Shirley Monroe, Licensee &

Administrator **Proprietary** Capacity: 12

Assisted Living

### Tate County

Buckman Enrichment Home

102 Enrichment Cove

Senatobia, Mississippi 38668 Phone: 662-366-6920/6945

Fax: 662-562-6979 Parke Pepper, Licensee Tricia Melvin, Administrator

Non-profit

Capacity: 20 / Assisted Living

Providence PCC of Senatobia

700 Moore's Crossing

Senatobia, Mississippi 38668

Phone: 662-562-9229

Fax: 662-562-9202

Providence of Senatobia, LLC, Licensee

Dana Hall, Administrator

Capacity: 70

## **Tishomingo County**

Carrington House 1670 Whitehouse Road Iuka, Mississippi 38852 Phone: 662-423-3307

Fax: 662-423-3308

Rebecca Cummings, Licensee Lauren Stacy, Administrator Proprietary

Capacity: 25

Southern Magnolia Estates I 1308 North Pearl Street Iuka, Mississippi 38852 Phone: 662-424-0023

Fax: 662-424-0199

HSL Holdings, TN, LLC Licensee

Sherry Buckles, Administrator Proprietary

Capacity: 37

Southern Magnolia Estates, II 1308 North Pearl Street

Iuka, Mississippi 38852 Phone: 662-424-0023 Fax: 662-424-0199

HSL Holdings, Licensee

Angelia McMahan, Administrator

Proprietary Capacity: 18

Southern Magnolia Estates III

267 Front Street/ Highway 366

Golden, Mississippi 38847 Phone: 662-454-0544 Fax: 662-454-0576

HSL Holdings, TN, LLC, Licensee Stephanie Massey, Administrator

Proprietary Capacity: 42

# **Union County**

Dogwood Plantation of New Albany 250 Fairfield Drive

New Albany, Mississippi 38652

Phone: 662-534-7331 Fax: 662-534-7335

HSL Holdings TN, LLC, Licensee Michelle Walker, Administrator

Proprietary Capacity: 24 Magnolia New Albany 1515 Munsford Drive

New Albany, Mississippi 38652

Phone: 662-534-0046 Fax: 662-534-0393

HSL Holdings TN, LLC, Licensee Allyson Hudson, Administrator

Proprietary
Capacity: 65
Assisted Living

Makales Residential Living

514 Hillcrest Drive

New Albany, Mississippi 38652 Phone: 662-539-7364/866-815-5553

Stephanie Waldrop, Licensee

& Administrator

Proprietary / Capacity: 7

The Sunshine Inn 1645 Highway 178

P.O. Box 378

Myrtle, Mississippi 38650 Phone: 662-988-3959 Fax: 662-988-3989 Michael Hale, Licensee

Jeff Galloway, Administrator Proprietary

Proprietary / Capacity: 20

Assisted Living

## **Warren County**

Belmont Gardens Personal Care Home

3201 Wisconsin Avenue

P.O. Box 820874

Vicksburg, Mississippi 39180

Phone: 601-636-8006 Fax: 601-636-0953

Daniel P. Edney, M.D., Licensee Daniel P. Edney II, Administrator

Proprietary Capacity: 32 Heritage House Assisted Living 3101 Wisconsin Avenue P.O. Box 820485

Vicksburg, Mississippi 39180

Phone: 601-638-1514 Fax: 601-638-8738

First Warren Corporation, Licensee

Joyce Hubbard, Administrator

Proprietary Capacity: 41 Assisted Living

### **Washington County**

Broadway Manor Assisted Living 515 North Broad Street

Greenville, Mississippi 38701

Phone: 662-702-5007 Fax: 662-702-5008

Broadway Manor, LLC, Licensee J Melba Thompson, Administrator

Proprietary Capacity: 11

**Destiny Manor** 

104 Martin Luther King Road Arcola, Mississippi 38722 Phone/Fax: 662-827-7500 Maxine Harris, Licensee & Administrator Proprietary

Capacity: 11

Magnolia Gardens of Greenville 1644 South Colorado Street Greenville, Mississippi 38701 Phone: 662-335-9699

Fax: 662-335-9693

Magnolia Gardens of Greenville,

Licensee

Joy Lehman, Administrator

Proprietary

Capacity: 48 / Assisted Living

Nelson's Personal Care Facility Leland, Mississippi 38756 Phone: 662-771-5090 Percy Kenneth Nelson, Licensee & Administrator Proprietary

Capacity: 12

The Pinnacle of Greenville 1880 Fairground Rd.

Greenville, Mississippi 38703 Phone: 662-334-4646

Fax: 662-334-4691

Greenville Assisted Living, LLC, Licensee

Ann Macvaugh, Administrator

Proprietary Capacity: 55

Assisted Living/Alzheimer

## **Wayne County**

Brookwood Villa Personal Care Home 915 Wayne Street Waynesboro, Mississippi 39367

Phone: 601-735-0264 Fax: 601-735-0277

Renee Grimes, Licensee &

Administrator Proprietary Capacity: 30

Southern Living Specialty Care 511 Gray Drive Waynesboro, Mississippi 39367

Phone: 601-735-0120 Fax: 601-735-5180

Robert Stan Trigg, Licensee & Administrator

Proprietary Capacity: 25

## **Webster County**

Vickers Personal Care Home 238 Spring Valley Road Mathiston, Mississippi 39752 Phone: 662-263-4685 Fax: 662-323-7483 Rhea Dawn Vickers, RN, Licensee & Administrator Proprietary Capacity: 14

#### **Winston County**

Atwood Personal Care Home-Noxapater 5611 Hwy 15 S
Louisville, Mississippi 39339
Phone: 662-724-2500
Fax: 662-724-2501
Mark P. Atwood, Licensee
Katelin Atwood Adams, Administrator
Proprietary
Capacity: 17

Bee Hive Homes of Louisville 17451 East Main Street Louisville, Mississippi 39339 Phone: 662-773-0000 Fax: 662-446-9013 John Mayfield, Licensee Carol Ward, Administrator Proprietary Capacity: 20

Home for DVA, LLC 15986 West Main Street Louisville, Mississippi 39339 Phone: 662-705-5111 James Lammond Wilson, Licensee Proprietary Capacity: 15



