2006 Report on Institutions for the Aged or Infirm

Licensed by

Bureau of Health Facilities Licensure and Certification

December 2007

2006

Annual Report on

Institutions for the Aged or Infirm

Licensed by

Mississippi State Department of Health P. O. Box 1700 Jackson, Mississippi 39216

Published December 2007

Health Facilities Licensure and Certification Marilyn Winborne, Director

and

Public Health Statistics Judy Moulder, Director

Table of Contents

Preface	I
Table I:	Nursing Facility Bed Count, Patient Census, Patients Served, and New Admissions as of December 31, 2006
Table II:	Nursing Facility Ownership and Percentage Distribution by Number of Nursing Homes and Licensed Beds as of December 31, 2006
Table III:	Nursing Facility Employees and Percentage Distribution by Title and Whether Full-Time or Part-Time as of December 31, 2006
Table IV:	Licensed Bed Capacity and Beds Set Up and Staffed for Nursing Facilities as of December 31, 20064
Table V:	2006 Nursing Facility Licensed Beds, Occupancy Rates and Average Daily Census
Table VI:	Nursing Facility Bed Count by County and Type of Accommodation as of December 31, 200619
Table VII:	Nursing Facility Bed Count and Percentage Distribution by Type of Accommodation as of December 31, 200621
Table VIII:	Nursing Facilities by Bed Size as of December 31, 200621
Table IX:	Nursing Facilities by Bed Size and County as of December 31, 2006
Table X:	Patients Served During 2006 in Nursing Facilities by Age and Sex24
Table XI:	Number of Nursing Facility Patients by Sex in 200625
Table XII:	Ambulation Status of Patients in Nursing Facilities as of December 31, 2006 and Total Days of Patient Care During 2006
Table XIII:	2006 Nursing Facility Admissions26
Table XIV:	2006 Nursing Facility Admissions by Fee Source26
Table XV:	Destination of Patients Discharged from Nursing Facilities During 200627
Table XVI:	Selected Nursing Facility Data by County28

Table XVII:	ICF/MR Bed Count, Patient Census, Patients Served, and New Admissions as of December 31, 200630
Table XVIII:	ICF/MR Ownership and Percentage Distribution by Number of Nursing Homes and Licensed Beds as of December 31, 200631
Table XIX	ICF/MR Employees and Percentage Distribution by Title and Whether Full-Time or Part-Time as of December 31, 200632
Table XX:	Licensed Bed Capacity and Beds Set Up and Staffed for ICF/MRs as of December 31, 2006
Table XXI:	2006 ICF/MR Licensed Beds, Occupancy Rates and Average Daily Census
Table XXII:	ICF/MR Bed Count by County and Type of Accommodation as of December 31, 2006
Table XXIII:	ICF/MR Bed Count and Percentage Distribution by Type of Accommodation as of December 31, 200635
Table XXIV:	ICF/MRs by Bed Size as of December 31, 2006
Table XXV:	ICF/MRs by Bed Size and County as of December 31, 200636
Table XXVI:	ICF/MR Patients Served During 2006 by Age and Sex
Table XXVII:	Number of ICF/MR Patients by Sex
Table XXVIII:	Ambulation Status of ICF/MR patients as of December 31, 2006 and Total Days of Patient Care During 2006
Table XXIX:	2006 ICF/MR Admissions During 2006 by Place from Which Admitted
Table XXX:	2006 ICF/MR Admissions by Fee Source
Table XXXI:	Destination of Patients Discharged from ICF/MRs During 2006.40
Table XXXII:	Selected ICF/MR Data by County40
Table XXXIII:	Psychiatric Residential Treatment Facility Bed Count, Patient Census, Patients Served, and New Admissions as of December 31, 2006
Table XXXIV:	Psychiatric Residential Treatment Facility Ownership and Percentage Distribution by Number of Nursing Homes and Licensed Beds as December 31, 2006

Table XXXV:	Psychiatric Residential Treatment Facility Employees and Percentage Distribution by Title and Whether Full-Time or Part-Time as of December 31, 2006
Table XXXVI:	Licensed Bed Capacity and Beds Set Up and Staffed for Psychiatric Residential Treatment Facilities as of December 31, 2006
Table XXXVII:	2006 Psychiatric Residential Treatment Facilities Licensed Beds, Occupancy Rates and Average Daily Census
Table XXXVIII:	Psychiatric Residential Treatment Facility Bed Count by County and Type of Accommodation as of December 31, 200645
Table XXXIX:	Psychiatric Residential Treatment Facilities by Bed Size as of December 31, 2006
Table XL:	Patients Served During 2006 in Psychiatric Residential Treatment Facilities by Age and Sex
Table XLI:	Number of Psychiatric Residential Treatment Facility Patients by Sex
Table XLII:	Ambulation Status of Patients in Residential Treatment Facilities as of December 31, 2006 and Total Days of Patient Care During 2006
Table XLIII:	2006 Psychiatric Residential Treatment Facility Admissions by Place from Which Admitted
Table XLIV:	2006 Psychiatric Residential Treatment Facility Admissions by Fee Source
Table XLV:	Destination of Patients Discharged from Psychiatric Residential Treatment Facilities
Table XLVI:	Selected Psychiatric Residential Treatment Facility Data by County49
Table XLVII:	Personal Care Homes, Bed Count, Patient Census, Patients Served, and New Admissions as of December 31, 200650
Table XLVIII:	Personal Care Home Ownership and Percentage Distribution by Number of Personal Care Homes and Licensed Beds as of December 31, 2006
Table XLIX:	Personal Care Home Employees and Percentage Distribution by Title and Whether Full-Time or Part-Time as of December 31, 2006

Table L:	Licensed Bed Capacity and Beds Set Up and Staffed for Personal Care Homes as of December 31, 200653
Table LI:	2006 Personal Care Home Licensed Beds, Occupancy Rates and Average Daily Census
Table LII:	Personal Care Home Bed Count by County and Type of Accommodation as of December 31, 2006
Table LIII:	Personal Care Home Bed Count and Percentage Distribution by Type of Accommodation as of December 31, 200668
Table LIV:	Personal Care Homes by Bed Size as of December 31, 200668
Table LV:	Personal Care Homes by Bed Size and County as of December 31, 2006
Table LVI:	Patients Served During 2006 in Personal Care Homes by Age and Sex
Table LVII:	Number of Personal Care Home Patients by Sex72
Table LVIII:	Ambulation Status of Patients in Personal Care Homes as of December 31, 2006 and Total Days of Patient Care During 2006
Table LIX:	2006 Personal Care Home Admissions by Place from Which Admitted
Table LX:	2006 Personal Care Home Admissions by Fee Source
Table LXI:	Destination of Patients Discharged from Personal Care Homes During 2006
Table LXII:	Selected Personal Care Home Data75
Appendix A:	Questionnaire and Instructions
Appendix B:	Table I for Years 1961 - 200381
Appendix C:	Beds by County, 1994 and 200698
Appendix D:	Licensed and Certified Long-Term Care Facilities

Preface

Skilled Nursing Facilities

Overvi ew

One hundred ninety-nine licensed skilled nursing facilities, 13 intermediate care facilities for the mentally retarded, 7 psychiatric residential treatment facilities and 178 licensed personal care homes responded to the 2006 survey. The data in this report is based upon the information supplied by these respondents.

Riley Healthcare in Lauderdale County was renamed The Oaks Rehab and Healthcare Center.

The following nursing facilities changed licensed bed capacity during the reporting period:

	2004 beds	2005 beds
The Boyington Nursing Facility from Hinds County Nursing & Rehab Center	120 100	180 119
Jefferson County Nursing Home	60	59

One nursing facility was licensed March 1, 2006, J G Alexander Nursing Center in Newton County.

Two nursing facilities closed during 2006; H.C. Watkins Memorial Hospital in Clarke County and River Region Skilled Nursing Facility West Campus in Warren County.

Eighty-one counties are served by nursing homes. This coverage represents 98.8% of all 82 Mississippi counties leaving 1.2% or 1 county, Issaquena County, without nursing home facilities of some type.

Since 1981, personal care home data has been shown and discussed separately to give a clearer picture of nursing care homes in Mississippi. Also, the classification of nursing homes was changed in 1981 making comparisons of data collected before and after 1981 difficult. Nursing home classifications changed again in 1989. Now nursing homes are either licensed as skilled nursing facilities, intermediate care facilities for the mentally retarded, or psychiatric residential treatment facilities.

In order to more accurately reflect data for current and subsequent years, Table I for years 1961-2003 is a separate table found in Appendix B. There were 18,989 skilled nursing facility beds. This figure represents an increase of 101 beds from the previous year.

The total patient census on December 31, 2006, was 17,035. This represents a statewide skilled nursing facility occupancy rate of 90.7%.

The total number of patients served during the year, 32,037, was an increase of 14 from 2005. New admissions to nursing homes decreased by 208 patients.

Ownership

Table II shows that 127or 64% of the nursing homes had proprietary ownership and accounted for 64% of all licensed nursing home beds. In contrast, nonprofit nursing homes accounted for 41 or 20.6% of all nursing homes and 18.3% of the licensed nursing home beds. The remaining 31 or 15% of nursing homes were publicly owned and leased with 17% of the licensed nursing home beds.

Employees

Table III shows that 21,293 people were employed in skilled nursing facilities in Mississippi in 2006. Full-time employees were 16,954 or 80% of this number while 4,339 or 20% were part-time employees. Nursing service employees including R.N.s, L.P.N.s, Aides, and Orderlies accounted for 13,868 or 65.1% of the total number of employees.

Beds

Table IV lists the 199 skilled nursing facilities in alphabetical order, showing that all but 68 of the 18,989 licensed nursing home beds are set up and staffed. County of location is also shown.

Table V shows a state skilled nursing facility occupancy rate of 90.7%, and an average daily census of 16,755. Occupancy rates are calculated on licensed beds, therefore occupancy rates calculated on beds set up and staffed would be higher.

Tables VI gives a breakdown by county of the number of licensed nursing home beds and the type of accommodation available by number of beds set up and staffed. The county having the most skilled nursing facility beds was Hinds, with 1,577 beds licensed and 1,575 set up and staffed for use.

Table VII shows that there were 18,989 licensed nursing care beds in Mississippi, an increase of 101 beds over 2005. Semi-private rooms accounted for 14,819 or 78.3% of the beds set up and staffed; private rooms accounted for 2,937 or 15.5% and wards accounted for 1,162 or 6.1%.

Table VIII shows that 111 or 55.8% of all nursing care facilities had between 60 and 119 beds, 63 facilities or 32% had between 120-179 beds, 16

facilities or 8% had less than 60 beds, 8 or 4% had between 180 and 239, and one facility had more than 240 beds.

Table IX shows the bed count groups by county.

Patient Characteristics

Table X shows that there were 32,037 patients served by the 199 nursing homes in Mississippi during 2006. There was an increase of 14 patients reported served in 2006 than 2005. There were 21,857 patients, age 75 years and older, accounting for 68.2% of all patients served. Females comprised 21,522 or 67% of the patients served during 2006.

Beginning and ending patient census by sex are shown in Table XI. On December 31, 2006 there were 17,035 patients in skilled nursing facilities.

Total patient days are shown in Table XII along with the ambulation status of nursing home patients. During 2006 nursing homes reported 6,179,443 patient days, a slight increase from 6,025,420 patient days reported in 2005. Approximately 43% skilled nursing facility patients were ambulant.

New Admissions

Table XIII indicates that 15,181 new patients were admitted in 2006, for an average of 76 new admissions per facility. New admissions decreased by 208. Admissions from hospitals accounted for 12,024 or 79.2%; admissions from own or relatives home accounted for 1,710 or 11.3%; admissions from another nursing home accounted for 1,124 or 7.4% and the remaining 323 or 2.1 were admitted from other places.

Source of Payments

Table XIV reveals the fee sources for the 15,181 new admissions in 2006. The combined 13,537 Medicare and Medicaid funded patients were 89% of all fee sources. One thousand thirty-eight or 6.8%, of admissions were self-pay. VA sponsored admissions were 223 or 1.5 of fee sources. Other sources of pay accounted for 2.5 percent of the total.

Discharges and Deaths

Table XV shows that live discharges accounted for 74% of patients discharged from nursing homes. The majority of these were to hospitals 43.1%, or homes 42.8%. Approximately 11% were transferred to another nursing facility, and the remaining 2.9% were discharged to other locations.

Table XVI displays total patient days, total admissions and total patients served by county for skilled nursing facilities.

Internediate Care Facilities for the Mentally Retarded

ICF/MR licensed beds increased from 2,724 in 2005 to 2,745 in 2006. Wood Lane ICF/MR in Lafayette County increased bedsize from 470 to 491 February 6, 2006.

The total patient census on December 31, 2006, was 2,622. This represents an ICF-MR occupancy rate of 96.1% and an average daily census of 2,641.87.

The total number of patients served during the year, 2,938 was a decrease of 45 from 2005.

Ownershi p

Table XVIII shows that 7 or 53.9% of the ICF/MRs were publicly owned and accounted for approximately 60.5% of all licensed ICF/MR beds. Proprietary ownership accounted for 5 or 24% of the homes. The remaining 415 beds were non-profit.

Employees

Employees at ICF/MRs are depicted in Table XIX. In 2006 4,750 people were employed at ICF/MR facilities. Approximately 96% of the employees are full-time. Nursing service employees, including R. N. s, L. P. N. s, Aides, and Orderlies, accounted for 3,024 or 63.7% of the total number of employees.

Beds

Table XX lists the 13 ICF/MR homes in alphabetical order, showing that all but 49 of the 2,745 licensed ICF/MR beds are set up and staffed. County of location is also shown.

Licensed beds, occupancy rates and average daily census are shown by county in Table XXI. Occupancy rates are calculated on licensed beds, therefore occupancy rates calculated on beds set up and staffed would be higher.

The state ICF/MR occupancy was 96.1% and the average daily census was 2,641.9.

Table XXII gives a breakdown by county of the number of licensed ICF/MR beds and the type of accommodation available by number of beds set up and staffed. The county having the most ICF/MR beds was Jones, with 712 beds licensed, followed by

Lafayette County with 491 beds, Rankin County with 415, Simpson with 323 beds,

Harrison with 260, Lincoln and Oktibbeha with 140 and Coahoma and Madison 132 each.

Table XXIII shows that there were 2,745 licensed ICF/MR beds in Mississippi. Semi-private rooms accounted for 1,640 or 60.8% of the beds set up and staffed; wards accounted for 977 or 36.2%; and private rooms accounted for 79 or 2.9%.

Table XXIV shows that 6 or 46.1% of all ICF/MR facilities had between 120 and 179 beds, 4 facilities had more than 240 beds, 2 or 15.4% had between 180 and 239, and 1 had between 60-119 or 7.7%. A county listing of licensed beds by type is depicted in Table XXV.

Patient Characteristics

Table XXVI shows that there were 2,938 patients served by the 13 ICF/MRs in Mississippi during 2006, for an average of 226 patients served per facility. There was a slight decrease of patients reported served in 2006 than 2005. Approximately 58% of ICF/MR patients were under 45 years of age, 34% were aged 45 to 64, and 7.1% were aged 65 and older. Males made up 58.2% of the ICF/MR population.

Beginning and ending patient census by sex are shown in Table XXVII. On December 31, 2005, there were 2,683 patients in ICF/MRs, and on December 31, 2006, there were 2,622 patients in ICF/MRs.

Total patient days by classification are shown in Table XXVIII along with the ambulation status of ICF/MR patients. During 2006 ICF/MRs reported 964,428 patient days, a slight decrease from 976,771 patient days reported in 2005. Approximately 80% ICF/MR patients were ambulant.

New Admissions

Table XXIX indicates that 255 new patients were admitted in 2006, for an average of 20 new admissions per facility. New admissions decreased by 106. Admissions from home or relatives home accounted for 143 or 56.1% of all new admissions, 20 or 7.8% were admitted from hospitals, 50 or 19.6% were admitted from other nursing homes. The remaining 42 admissions, 16.5%, were admitted from other places.

Source of Payments

Table XXX reveals the fee sources for the 255 new admissions in 2006. Approximately 91% were Medicaid admissions. The remaining 9% came from Medicare, patients and/or relatives and other sources.

Discharges and Deaths

Live discharges and deaths increased slightly from 2005's statistics. Total number of live discharges and deaths shown in Table XXXI. ICF/MR live discharges accounted for 87.3%. The majority of live discharges, 37.7%, were to homes, 8.7% were discharged to hospitals, 27.9% were transferred to another nursing home, and 25.7% were discharged to other places.

Table XXXII displays total patient days, total admissions and total patients served by county for ICF/MRs.

Psychiatric Residential Treatment Facilities

Total patient census on December 31, 2006 was 277. This represents an increase over 2005.

Ownership

Table XXXIV shows that 60% of the 330 beds were proprietary, 26.7% were public and 13.3% were nonprofit.

Employees

Employees at psychiatric residential treatment facilities are depicted in Table XXXV. In 2006 819 people were employed, of which 83.8% were full-time. Nursing service employees including R.N.s, L.P.N.s, Aides and Orderlies accounted for 511 or 62.4% of the total number of employees.

Beds

Table XXXVI shows that all 330 licensed beds are set up and staffed.

Licensed beds, occupancy rates and average daily census are shown by county in Table XXXVII. The state psychiatric residential treatment facility occupancy rate was 84.4% and average daily census was 281.8.

Table XXXVIII gives a breakdown by county of the number of licensed psychiatric residential treatment facility beds and the type of accommodation available by number of beds set up and staffed.

Table XXXIX shows that there were 330 licensed psychiatric residential treatment facility beds in Mississippi. Semi-private rooms accounted for 146 or 44% of the beds set up and staffed, wards accounted for 143 or 43.3%, and 12.4% of the beds were private.

Patient Characteristics

Table XL shows that there were 921 patients served by the 7 facilities. All but 39 patients were under 18.

Beginning and ending patient census by sex are shown in Table XLI. On December 31, 2005 there were 277 patients in psychiatric residential treatment facilities and on December 31, 2006 there were 290 patients.

Total patient days are shown in Table XLII along with ambulation status. There were 102,840 patient days reported in 2006 and all 294 patients were ambulant.

New Admissions

Of the 644 new patients admitted during 2006, 31.5% were admitted from home, 57.8% were admitted from hospitals, and the remaining 11.5% were admitted from other places.

Source of Payments

Table XLIV reveals that 616, 95.6%, new admissions during 2006 were admitted under Medicaid. The remaining 4.4% were admitted by relatives and other sources.

Discharges and Deaths

Of the 631 discharges, 67.1% returned home, 11.3% transferred to other places, 15.3% were discharged to hospitals, 6.2 were transferred to another nursing home and 4 died.

Table XLVI displays total patient days, total admissions and total patients served by county.

Personal Care Hones

One hundred seventy-eight personal care homes responded to the survey, which represents an increase of 3 over those responding in 2005. The following seven personal care homes opened during 2006.

County	Personal Care Home
Hi nds	Mom & Daughter Personal Care Home
Hi nds	Paradise Haven
Jasper	Summerland Manor
Jones	Alexander Mile Home for Women
Lee	Magnolia Manor
Newton	Bee Hive Homes of Newton Newton
Newton	Mimosa Homes Personal Care Home

The following 2 personal care homes changed names during 2006.

New Name Old Name

Willie Banks PCH Golden Age Home

Olive Grove Terrace Dogwood Plantation of Olive Branch

The following 15 personal care homes changed licensed bed capacity during the reporting period. $\ \ \,$

	2005 Beds	2006 Beds
Aldersgate Personal Care Home	60	58
The Arrington	55	70
Azalea Gardens Assisted Living Center	80	90
Bee Hive of Forest	14	12
Belmont Gardens Personal Care Home	25	32
Carrington House	18	25
Covington Ridge	29	36
The Gardens	49	52
Indywood	28	29
Magnolia Garden Assisted Living of Laurel	28	40
Magnolia Manor	12	15
New Beginning Personal Care Home	11	13
Riggs Manor Retirement Center	32	56
Southern Magnolia Estate	34	37
Southern Magnolia Estates Belmont Golden	20	31

Magnolia Manor in Lee County increased from $50\ \mathrm{to}\ 122\ \mathrm{beds}\ \mathrm{April}\ 1,$ 2007.

The following 7 personal care homes closed or did not respond to the survey.

Harrison Seashore Personal Care Home Shepherd House II

Jackson Dorcester Arms
Lowndes Lakewood Personal Care Marion Sandy Hook
Pearl River Our Place II
Pike McComb Nursing & Rehab Center

Table I

Nursing Facility Bed Count, Patient Census, Patients Served, and New Admissions as of December 31, 2006

-	2004	2005	2006
Counties with Nursing Facilities on December 31	81	81	81
Nursing Facilities on December 31:	200	200	199
Bed Count on December 31:	19, 099	18, 888	18, 989
Patients on December 31:	16, 893	16, 907	17, 035
Patients Served During the Year:	30, 247	32, 023	32, 037
New Admissions During the Year:	13, 445	15, 389	15, 181
Live Discharges During the Year:	9, 348	10, 881	11,053
Deaths During the Year:	4, 006	4, 235	3, 949
Patient Days During the Year:	6, 169, 105	6, 169, 105	6, 179, 443

Appendix B has data for 1961-2003

Table II

Nursing Facility Ownership and Percentage Distribution
by Number of Nursing Facilities by Licensed Beds
as of December 31, 2006

	as	or becomber	01, 2000	
	Nursing	.	Li censed	ъ.
	Facilities	Percent	Beds	Percent
Total	199	100. 00	18, 989	100.00
Proprietary	127	63. 82	12, 171	64. 10
Nonprofit	41	20.60	3, 470	18. 27
Public	28	14. 07	3,050	16.06
Public Leased	3	1.51	298	1.57
**			/ / 3 /	 / / / /
Propri etary 1	Nonprofit	Public	Public Leased	
/_ / ** ** ** ** - **	 / /_ / / ** / **	/ /_ / / ** / **	/ / /	/

3, 470

Proprietary Nonprofit

Public

3,050 /

Public Leased

Table III

Nursing Facility Employees and Percentage Distribution
By Title and Whether Full-Time or Part-Time as of December 31, 2006

	Total Full-Time		Part-Time			
Employees by Type	Number	Percent	Number	Percent	Number	Percent
Total	21, 293	100. 0	16, 954	100. 0	4, 339	100. 0
Admi ni strator	244	1.1	224	1.3	20	0.5
Clerical	661	3. 1	559	3.3	102	2.4
R. N.	1, 519	7.1	1,019	6.0	500	11.5
L. P. N.	3,692	17.3	2,838	16. 7	854	19.7
Aide, Orderly	8,657	40.7	7, 353	43.4	1, 304	30. 1
Maid, Housekeeper	1, 393	6.5	1, 194	7. 0	199	4.6
Laundry Worker	654	3. 1	532	3. 1	122	2.8
Dietitian (ADA)	171	0.8	21	0. 1	150	3.5
Food Service Supervisor	265	1.2	254	1.5	11	0.3
Cook, Other Food Worker	1,949	9.2	1, 594	9.4	355	8. 2
Physical Therapist	199	0.9	64	0.4	135	3. 1
Pharmacist	201	0.9	10	0.1	191	4.4
0ther	1,688	7.9	1, 292	7. 6	396	9. 1

Table IV

Licensed Bed Capacity and Beds Set Up and Staffed for Nursing Facilities as of December 31, 2006

N	0 .	Li censed	Beds Set Up
Nursing Facilities	County	Beds	and Staffed
Total		18, 989	18, 918
Adams County Nursing Center	Adams	105	105
The Arbor	Madi son	60	60
Arnold Avenue Nursing Home	Washi ngton	60	60
Attala County Nursing Center	Attala	120	120
Aurora Australis Lodge	Lowndes	120	120
Autumn Leaves Nursing Home	Washi ngton	60	60
Azalea Gardens Nursing Center	Stone	149	141
Bedford Care Center of Hattiesburg	Forrest	162	162
Bedford Care Center of Mendenhall	Simpson	60	60
Bedford Care Center of Monroe Hall	Forrest	90	90
Bedford Care Center of Newton	Newton	120	120
Bedford Care Center of Petal	Forrest	60	60
Belhaven Nursing Center	Hi nds	60	60
Beverly LivingCenter Meridian	Lauderdal e	120	120
Billdora Nursing Home	Walthall	77	77
Biloxi Community Living Center	Harri son	240	240
Bolivar Health & Rehab Center	Bolivar	75	75
Bolivar Medical Center LTC	Bolivar	35	35
The Boyington Health Care Facility	Harri son	180	180
Brandon Court	Ranki n	100	100
Brandon Nursing & Rehab Center	Ranki n	230	230
Briar Crest Extended Care	Benton	60	60
Briar Hill Rest Home	Ranki n	60	60
Brookwood Manor Nursing Center	Greene	60	60
Bruce Nursing Center	Cal houn	35	35
Calhoun County Nursing Home	Cal houn	120	120
Camellia Estates	Pi ke	30	30
Care Center of Aberdeen	Monroe	120	120
Care Center of Clinton	Hi nds	121	121
Care Center of Laurel	Jones	130	130
Care Center of Louisville	Winston	60	60
Carrington Nursing Center	0kti bbeha	60	60
Carthage Healthcare Center	Leake	99	99
Cedars Health Center	Lee	140	140
Chadwick Nursing & Rehab Center	Hi nds	102	100
Choctaw County Nursing Center	Choctaw	73	60
Choctaw Residential Center	Neshoba	120	120
Claiborne County Nursing Center	Cl ai borne	77	77

Table IV Continued

Licensed Bed Capacity and Beds Set Up and Staffed for Nursing Facilities as of December 31, 2006

		Licensed	Beds Set Up
Nursing Facilities	County	Beds	and Staffed
Claubadala Nausing Contac	C l	110	110
Clarksdale Nursing Center	Coahoma	112	112
Cleveland Nursing & Rehab Center	Bolivar	120	119
Columbia Health & Rehab Center	Marion	119	119
ComfortCare Nursing Center	Jones	126	126
Community Place	Hi nds	60	60
Compere's Nursing Home	Hinds	60	60
Copiah Living Center	Copi ah	60	60
Cornerstone Health & Rehab	Alcorn	95	95
Cottage Grove Nursing Home	Hinds	120	120
CountryBrook Living Center	Lincoln	121	121
Courtyards Community Living Center	Itawamba	66	66
Covenant Health & Rehab of Picayune	Pearl River	120	120
Covenant Health & Rehab of Vicksburg	Warren	120	120
Covington County Nursing Center	Covi ngton	60	60
Crystal Health & Rehab of Greenwood	Leflore	110	110
Daniel Health Care	Itawamba	130	130
DeSoto Healthcare Center	DeSoto	120	120
Dixie White House Nursing Home	Harri son	60	60
Driftwood Nursing Center	Harri son	151	151
Dugan Memorial Home	Clay	60	60
Floy Dyer Manor	Chi ckasaw	66	66
Forest Hill Nursing Center	Hi nds	87	87
Glenburney Nursing Home	Adams	96	96
Glenoaks Nursing Center	George	60	60
Golden Age	Leflore	180	180
Golden LivingCenter Amory	Monroe	152	152
Golden LivingCenter Batesville	Panol a	130	130
Golden LivingCenter Brook Manor	Lincoln	58	58
Golden LivingCenter Eason	Lee	120	120
Golden LivingCenter Eupora	Webster	119	119
Golden LivingCenter Ripley	Ti ppah	140	140
Golden LivingCenter Southaven	DeSoto	140	140
Golden LivingCenter Tylertown	Walthall	60	60
Grace Health & Rehab of Grenada	Grenada	137	137
Graceland Care Center of New Albany	Uni on	120	120
Graceland Care Center of Oxford	Lafayette	180	180
Graceland Care Center of Pontotoc	Pontotoc	60	60
Greenbough Nursing Center	Coahoma	66	60
Greene Rural Health Center	Greene	60	60
Grenada Living Center	Grenada	120	120
G			

Table IV Continued

Licensed Bed Capacity and Beds Set Up and Staffed for Nursing Facilities as of December 31, 2006

Nursing Facilities	County	Li censed Beds	Beds Set Up and Staffed
nursing factificies	Councy	bcus	and Scarred
The Grove	Marion	80	80
Guardian Angel Healthcare	Lauderdal e	128	128
Hattiesburg Convalescent Center	Forrest	184	183
Haven Hall HealthCare Center	Lincoln	81	81
Heritage House Nursing Center	Warren	60	60
Heritage Manor of Rolling Fork	Sharkey	54	54
Highland Home	Madi son	120	120
Hillcrest Nursing Center	Simpson	120	120
Hilltop Manor	Neshoba	60	60
Hinds County Nursing Rehab Center	Hi nds	119	119
Humphreys County Nursing Center	Humphreys	60	60
Indianola Health & Rehab	Sunflower	75	75
J G Alexander Nursing Center	Newton	60	60
Jaquith Nursing Home Adams Inn	Ranki n	59	59
Jaquith Nursing Home Jaquith Inn	Ranki n	87	82
Jaquith Nursing Home Jefferson Inn	Ranki n	86	82
Jaquith Nursing Home Madison Inn	Ranki n	85	80
Jaquith Nursing Home Monroe Inn	Ranki n	88	88
Jaquith Nursing Home Washington Inn	Ranki n	74	63
Jasper County Nursing Home	Jasper	110	110
Jefferson County Nursing Home	Jefferson	60	59
Jefferson Davis Community Hospital ECF	Jeff Davis	60	60
Jones County Rest Home	Jones	122	118
Lackey Convalescent Home	Scott	20	20
Lakeland Nursing & Rehab	Hinds	105	105
Lakeside Living Center	Clarke	120	120
Lakeview Nursing Center	Harri son	105	105
Landmark of Desoto	DeSoto	60	60
The Landmark Nursing & Rehab Center	Prentiss	80	80
Laurelwood Community Living Center	Jones	60	60
Lawrence County Nursing Center	Lawrence	60	60
Leake Memorial ECF	Leake	44	44
Legacy Manor Nursing & Rehab	Washi ngton	60	60
Lexington Manor Nursing Center	Holmes	68	68
Liberty Community Living Center	Ami te	80	80
Longwood Community Living Center	Prentiss	64	64
Madison County Nursing Home	Madi son	95	95
Magnolia Nursing Center	Hi nds	60	60
Manhatten Nursing & Rehab	Hi nds	180	180
Martha Coker Convalescent Home	Yazoo	41	41

Table IV Continued

Licensed Bed Capacity and Beds Set Up and Staffed for Nursing Facilities as of December 31, 2006

Nursing Facilities	County	Li censed Beds	Beds Set Up and Staffed
maroring rucifferes	councy	Doub	una scarroa
McComb Extended Care	Pi ke	145	145
McComb Nursing & Rehab Center	Pike	140	140
Meadville Convalescent Home	Franklin	60	60
Meridian Community Living Center	Lauderdal e	58	58
Methodist Specialty Care Center	Ranki n	60	60
Mississippi Care Center of Alcorn County	Alcorn	125	125
Mississippi Care Center of DeKalb	Kemper	60	60
Mississippi Care Center of Greenville	Washington	116	116
Mississippi Care Center of Morton	Scott	120	120
Mississippi State Veterans Home Collins	Covington	150	150
Mississippi State Veterans Home Jackson	Hi nds	150	150
Mississippi State Veterans Home Kosciusko	Attala	150	150
Mississippi State Veterans Home Oxford	Lafayette	150	150
The Myrtles Nursing Center	Marion	98	98
NMMC/Baldwyn Nursing Facility	Lee	107	107
Neshoba County Nursing Home	Neshoba	148	148
The Nicholas Center	Madi son	60	60
Noxubee County Nursing Home	Noxubee	60	60
Oak Grove Retirement Home	Bolivar	60	60
The Oaks Rehab & Healthcare Center	Lauderdal e	82	80
Ocean Springs Nursing Center	Jackson	115	115
Oxford Health & Rehab Center	Lamar	120	120
Pearl River County Nursing Home	Pearl River	126	126
Perry County Nursing Center	Perry	60	60
Pine Crest Guest Home	Copi ah	120	120
Pine View Health Care Center	Wayne	90	90
Plaza Community Living Center	Jackson	120	120
Pleasant Hills Community Living Center	Hi nds	120	120
Pontotoc Health Services	Pontotoc	44	44
Poplar Springs Nursing Center	Lauderdal e	130	130
Queen City Nursing Center	Lauderdal e	84	84
Quitman County Nursing Home	Qui tman	60	60
Reginald P. White Nursing Facility	Lauderdal e	228	224
Rest Haven Nursing Home	Ti ppah	60	60
River Chase Village	Jackson	60	60
River Place Nursing Center	Monroe	60	60
Riverview Nursing & Rehab Center	Leflore	120	120
Rolling Acres Retirement Center	Smi th	121	121
Ruleville Nursing & Rehab Center	Sunflower	109	109
Sardis Community Nursing Home	Panol a	60	60

Table IV Continued

Licensed Bed Capacity and Beds Set Up and Staffed for Nursing Facilities as of December 31, 2006

Nursing Facilities	County	Li censed Beds	Beds Set Up and Staffed
Senatobia Convalescent Center	Tate	120	120
Shady Lawn Nursing Home	Warren	100	100
Shearer Richardson Memorial Nursing Home	Chi ckasaw	73	73
Shelby Nursing & Rehab	Bolivar	60	60
Silver Cross Home	Lincoln	60	60
Singing River Rehab & Nursing	Jackson	160	160
St. Catherine's Village Siena Center	Madi son	120	120
Starkville Manor Healthcare	0kti bbeha	119	119
Stone County Nursing & Rehab	Stone	59	59
Sunplex Subacute Center	Jackson	73	73
Sunshine Health Care Center	Pontotoc	60	60
Tallahatchie General Hospital ECF	Tallahatchie	68	68
Tippah County Nursing Home	Ti ppah	40	40
Tishomingo Community Living Center	Ti shomi ngo	73	73
Ti shomi ngo Manor	Ti shomi ngo	105	105
Trace Haven Health & Rehab	Adams	58	58
Trinity Healthcare Center	Lowndes	60	60
Trinity Mission Health & Rehab of Great Oaks	Marshall	60	60
Trinity Mission Health & Rehab of Holly Springs	Marshall	120	120
Trinity Mission Health & Rehab of Clinton	Hi nds	145	145
Tunica Nursing Home	Tuni ca	60	60
Tupelo Nursing & Rehab Center	Lee	120	120
Union County Health & Rehab	Uni on	60	60
University Hospital Nursing Center Durant	Holmes	80	80
Vaiden Community Living Center	Carroll	60	60
Vicksburg Convalescent Home	Warren	100	100
Vineyard Court Nursing Center	Lowndes	60	58
Walter B. Crook Nursing Facility	Sunflower	60	60
Washington Care Center	W ashi ngton	60	60
Webster Health Services Nursing Facility	Webster	36	35
West Point Community Living Center	Clay	120	120
Whitfield Nursing Home	Alcorn	44	44
Wilkinson County Nursing Center	Wilkinson	105	105
Willow Creek Retirement Center	Hi nds	88	88
Windham House of Hattiesburg	Lamar	60	60
The Windsor Place Nursing & Rehab	Lowndes	140	140
Winona Manor Healthcare	Montgomery	120	120
Winston County Nursing Home	Winston	120	120
Woodland Village Nursing Center	Hancock	132	132
Yalobusha County Nursing Home	Yal obusha	120	120
Yazoo City Health & Rehab Center	Yazoo	180	179

Table V

2006 Nursing Facility Licensed Beds, Occupancy Rates and Average Daily Census

	Li censed	0ccupanc	y
Nursing Facilities	Beds	Rate	ADC
Total	18, 989	90. 71	16, 755. 82
Adams County	259	91.69	237. 86
Adams County Nursing Center	105	92.02	96.62
Glenburney Nursing Home	96	92.28	88. 59
Trace Haven Health & Rehab	58	90.77	52.65
Alcorn County	264	90. 20	236. 54
Cornerstone Health & Rehab	95	84.46	80. 24
Mississippi Care Center of Alcorn County	125	91.86	114. 82
Whitfield Nursing Home	44	94. 27	41. 48
Amite County			
Liberty Community Living Center	80	97. 94	78. 36
Attala County	270	88. 00	235. 35
Attala County Nursing Center	120	95. 51	114.61
Mississippi State Veterans Home Kosciusko	150	80. 49	120.74
Benton County			
Briar Crest Extended Care	60	77. 68	46.81
Bolivar County	350	86. 79	297. 94
Bolivar Health & Rehab Center	75	83.85	62.89
Bolivar Medical Center LTC	35	94. 14	34. 59
Cleveland Nursing & Rehab Center	120	78. 15	93. 78
Oak Grove Retirement Home	60	88.90	53.34
Shelby Nursing & Rehab	60	88. 90	53. 34
Cal houn County	155	94. 34	144. 52
Bruce Nursing Center	35	96.34	33.72
Calhoun County Nursing Home	120	92.34	110.80
Carroll County			
Vaiden Community Living Center	60	93. 26	55. 96
Chi ckasaw County	139	91. 62	126. 80
Floy Dyer Manor	66	99. 50	65. 67
Shearer Richardson Memorial Nursing Home	73	83.74	61.13

Table V Continued

2006 Nursing Facility Licensed Beds, Occupancy Rates and Average Daily Census

Nursing Facilities	Li censed Beds	Occupancy Rate	ADC
Choctaw County Choctaw County Nursing Center	73	73. 50	53. 65
Claiborne County Claiborne County Nursing Center	77	78. 25	60. 25
Clarke County Lakeside Living Center	120	98. 55	118. 26
Clay County Dugan Memorial Home West Point Community Living Center	180	83. 58	140. 84
	60	99. 73	59. 84
	120	67. 43	81. 00
Coahoma County Clarksdale Nursing Center Greenbough Nursing Center	178	85. 16	153. 14
	112	84. 20	94. 30
	66	86. 12	58. 84
Copiah County Copiah Living Center Pine Crest Guest Home	180	95. 06	171. 36
	60	94. 64	56. 78
	120	95. 49	114. 58
Covington County Covington County Nursing Center Mississippi State Veterans Home Collins	210	89. 73	183. 88
	60	94. 79	56. 88
	150	84. 67	127. 00
DeSoto County DeSoto Healthcare Center Golden LivingCenter Southaven Landmark of Desoto	320 120 140	95. 74 94. 33 98. 23 94. 67	307. 52 113. 19 137. 53
Forrest County Bedford Care Center of Hattiesburg Bedford Care Center Monroe Hall Bedford Care Center of Petal	60	94. 67	56. 80
	496	87. 23	423. 40
	162	67. 74	109. 73
	90	90. 51	81. 46
	60	95. 63	57. 38
Hattiesburg Convalescent Center Franklin County Meadville Convalescent Home	184	95. 02	174. 83
	60	98. 61	59. 16

Table V Continued

2006 Nursing Facility Licensed Beds, Occupancy Rates and Average Daily Census

Nursing Facilities	Li censed Beds	Occupancy Rate	ADC
Coores Country			
George County Glenoaks Nursing Center	60	96.00	57. 60
urchoaks harsing center	00	30.00	37.00
Greene County	120	85.48	102. 58
Brookwood Manor Nursing Center	60	84.63	50. 78
Greene Rural Health Center	60	86. 33	51.80
Grenada County	257	79. 73	202. 47
Grace Health & Rehab of Grenada	137	65. 46	89. 67
Grenada Living Center	120	94. 00	112. 80
Ü			
Hancock County			
Woodland Village Nursing Center	132	94.05	124. 15
Harrison County	736	87. 13	553. 52
Biloxi Community Living Center	240	62.55	150. 11
The Boyington Health Care Facility	180	96.60	117.81
Dixie White House Nursing Home	60	97. 58	58. 54
Driftwood Nursing Center	151	85. 20	128.66
Lakeview Nursing Center	105	93.72	98. 40
Hinds County	1, 577	92. 33	1, 356. 07
Belhaven Nursing Center	60	94. 75	56. 85
Care Center of Clinton	121	96. 35	116. 59
Chadwick Nursing & Rehab Center	102	96. 19	98. 12
Community Place	60	97.11	58. 26
Compere's Nursing Home	60	94. 16	56. 50
Cottage Grove Nursing Home	120	74.75	89. 70
Forest Hill Nursing Center	87	89. 57	77. 93
Hinds County Nursing Rehab Center	119	90. 53	106. 27
Lakeland Nursing & Rehab	105	97.65	12. 53
Magnolia Nursing Center	60	94. 20	56. 52
Manhatten Nursing & Rehab	180	95.92	172.66
Mississippi State Veterans Home Jackson	150	84. 40	126. 60
Pleasant Hills Community Living Center	120	92.09	110. 51
Trinity Mission Health & Rehab of Clinton	145	91. 55	132. 73
Willow Creek Retirement Center	88	95. 79	84. 30

Table V Continued

2006 Nursing Facility Licensed Beds, Occupancy Rates and Average Daily Census

	Licensed	Occupancy	
Nursing Facilities	Beds	Rate	ADC
Holmes County	148	95.06	140. 51
Lexington Manor Nursing Center	68	96. 59	65.68
University Hospital Nursing Center Durant	80	93. 54	74.83
Humphreys			
Humphreys County Nursing Center	60	86.68	52.01
Itawamba County	196	95. 76	187. 97
Courtyards Community Living Center	66	95.35	62.93
Daniel Health Care	130	96. 16	125. 04
Jackson County	528	87. 44	454. 46
Ocean Springs Nursing Center	115	94. 53	108.71
Plaza Community Living Center	120	92.30	110.76
River Chase Village	60	85.75	51.45
Singing River Rehab & Nursing	160	72.82	116. 52
Sunplex Subacute Center	73	91.80	67. 02
Jasper Jasper County Nursing Home	110	98. 63	108. 49
Jefferson			
Jefferson County Nursing Home	60	92.80	54. 75
Jefferson Davis			
Jefferson Davis Community Hospital ECF	60	98. 08	58. 85
Jones County	438	91.99	400. 98
Care Center of Laurel	130	90.80	118.04
ComfortCare Nursing Center	126	98. 80	124. 49
Jones County Rest Home	122	82.98	101. 23
Laurelwood Community Living Center	60	95. 37	57. 22
Kemper County			
Mississippi Care Center of DeKalb	60	96. 13	57. 68
Lafayette County	330	89. 70	294. 57
Graceland Care Center of Oxford	180	84.89	152.81
Mississippi State Veterans Home Oxford	150	94. 51	141. 76

Table V Continued

2006 Nursing Facility Licensed Beds, Occupancy Rates and Average Daily Census

	Li censed	Occupancy	
Nursing Facilities	Beds	Rate	ADC
<u> </u>			
Lamar County	180	83. 59	145. 50
Oxford Health & Rehab Center	120	75. 31	90. 38
Windham House of Hattiesburg	60	91.87	55. 12
Lauderdale County	830	89.89	732.86
Beverly LivingCenter Meridian	120	97.62	117. 14
Guardian Angel Healthcare	128	88. 49	113. 27
Meridian Community Living Center	58	91.44	53.04
The Oaks Rehab & Healthcare Center	82	92.11	75. 53
Poplar Springs Nursing Center	130	77. 13	100. 26
Queen City Nursing Center	84	98.80	82.99
Reginald P. White Nursing Facility	228	83.61	190.63
Lawrence County			
Lawrence County Nursing Center	60	98. 51	59. 11
-			
Leake County	143	97. 59	138. 84
Carthage Healthcare Center	99	96. 31	95.34
Leake Memorial ECF	44	98.87	43.50
Lee County	487	96. 24	468. 93
Cedars Health Center	140	98. 11	137.36
Golden LivingCenter Eason	120	95.45	114. 53
NMMC/Baldwyn Nursing Facility	107	97. 26	104.07
Tupelo Nursing & Rehab Center	120	94. 12	112.97
Leflore County	410	77.88	332.81
Crystal Health & Rehab of Greenwood	110	59.03	64. 93
Golden Age	180	97. 28	175. 10
Riverview Nursing & Rehab Center	120	77.32	92.78
o a constant of the constant o			
Lincoln County	320	95. 51	303. 24
CountryBrook Living Center	121	92.22	111.59
Golden LivingCenter Brook Manor	58	98. 42	57.08
Haven Hall HealthCare Center	81	93.85	76.02
Silver Cross Home	60	97. 54	58. 55

Table V Continued

2006 Nursing Facility Licensed Beds, Occupancy Rates and Average Daily Census

Nursing Facilities Beds Rate ADC		Licensed	0ccupancy	
Aurora Australis Lodge Trinity Heal thcare Center 60 97. 26 58. 35 Vineyard Court Nursing Center 60 79. 07 47. 44 The Windsor Place Nursing & Rehab Center 140 95. 30 133. 42 Madison County 455 95. 25 334. 42 Madison County 455 95. 25 334. 42 The Arbor 60 96. 05 57. 63 Highland Home 120 94. 50 113. 40 Madison County Nursing Home 95 98. 35 93. 43 The Nicholas Center 60 91. 44 54. 87 St. Catherine's Village Siena Center 120 95. 91 15. 09 Marion County 297 95. 90 282. 57 Columbia Health & Rehab Center 119 95. 80 114. 00 The Grove 180 99. 48 77. 99 The Myrtles Nursing Center 98 92. 42 90. 58 Marshall County 180 77. 64 146. 10 Trinity Mission Health & Rehab of Great Oaks 60 67. 03 40. 22 Trinity Mission Health & Rehab of Holly Springs 120 88. 24 105. 88 Monroe County Care Center of Aberdeen 120 76. 34 91. 61 Golden LivingCenter Amory 152 92. 01 139. 85 River Place Nursing Center 120 96. 45 115. 74 Neshoba County Winona Manor Healthcare 120 96. 45 115. 74 Neshoba County Nursing Home 148 98. 82 146. 25 Newton County Nursing Home 148 98. 82 146. 25 Newton County Nursing Home 148 98. 82 146. 25 Newton County Nursing Home 148 98. 82 146. 25	Nursing Facilities	Beds		ADC
Aurora Australis Lodge Trinity Heal thcare Center 60 97. 26 58. 35 Vineyard Court Nursing Center 60 79. 07 47. 44 The Windsor Place Nursing & Rehab Center 140 95. 30 133. 42 Madison County 455 95. 25 334. 42 Madison County 455 95. 25 334. 42 The Arbor 60 96. 05 57. 63 Highland Home 120 94. 50 113. 40 Madison County Nursing Home 95 98. 35 93. 43 The Nicholas Center 60 91. 44 54. 87 St. Catherine's Village Siena Center 120 95. 91 15. 09 Marion County 297 95. 90 282. 57 Columbia Health & Rehab Center 119 95. 80 114. 00 The Grove 180 99. 48 77. 99 The Myrtles Nursing Center 98 92. 42 90. 58 Marshall County 180 77. 64 146. 10 Trinity Mission Health & Rehab of Great Oaks 60 67. 03 40. 22 Trinity Mission Health & Rehab of Holly Springs 120 88. 24 105. 88 Monroe County Care Center of Aberdeen 120 76. 34 91. 61 Golden LivingCenter Amory 152 92. 01 139. 85 River Place Nursing Center 120 96. 45 115. 74 Neshoba County Winona Manor Healthcare 120 96. 45 115. 74 Neshoba County Nursing Home 148 98. 82 146. 25 Newton County Nursing Home 148 98. 82 146. 25 Newton County Nursing Home 148 98. 82 146. 25 Newton County Nursing Home 148 98. 82 146. 25	_			
Trinity Healthcare Center Vineyard Court Nursing Center Vineyard Court Nursing Center Center Vineyard Court Nursing Center Cente	Lowndes County	380	90.60	348. 11
Vineyard Court Nursing Center 60 79.07 47.44 The Windsor Place Nursing & Rehab Center 140 95.30 133.42 Madison County 455 95.25 334.42 The Arbor 60 96.05 57.63 Highland Home 120 94.50 113.40 Madison County Nursing Home 95 98.35 93.43 The Nicholas Center 60 91.44 54.87 St. Catherine's Village Siena Center 120 95.91 15.09 Marion County 297 95.90 282.57 Columbia Health & Rehab Center 119 95.80 114.00 The Grove 80 99.48 77.99 The Myrtles Nursing Center 98 92.42 90.58 Marshall County 180 77.64 146.10 Trinity Mission Health & Rehab of Great Oaks 60 67.03 40.22 Trinity Mission Health & Rehab of Holly Springs 120 88.24 105.88 Mbnroe County 332 87.76 288.42 <	Aurora Australis Lodge	120	90.75	108.90
The Windsor Place Nursing & Rehab Center 140 95. 30 133. 42 Madison County 455 95. 25 334. 42 The Arbor 60 96. 05 57. 63 Highland Home 120 94. 50 113. 40 Madison County Nursing Home 95 98. 35 93. 43 The Nicholas Center 60 91. 44 54. 87 St. Catherine's Village Siena Center 120 95. 91 15. 09 Marion County 297 95. 90 282. 57 Columbia Health & Rehab Center 119 95. 80 114. 00 The Grove 80 99. 48 77. 99 The Myrtles Nursing Center 98 92. 42 90. 58 Marshall County 180 77. 64 146. 10 Trinity Mission Health & Rehab of Great Oaks 60 67. 03 40. 22 Trinity Mission Health & Rehab of Holly Springs 120 88. 24 105. 88 Monroe County 332 87. 76 288. 42 Care Center of Aberdeen 120 76. 34	Trinity Healthcare Center	60	97. 26	58. 35
Madison County 455 95. 25 334. 42 The Arbor 60 96. 05 57. 63 Highland Home 120 94. 50 113. 40 Madison County Nursing Home 95 98. 35 93. 43 The Nicholas Center 60 91. 44 54. 87 St. Catherine's Village Siena Center 120 95. 91 15. 09 Marion County 297 95. 90 282. 57 Columbia Health & Rehab Center 119 95. 80 114. 00 The Grove 80 99. 48 77. 99 The Myrtles Nursing Center 98 92. 42 90. 58 Marshall County 180 77. 64 146. 10 Trinity Mssion Health & Rehab of Great Oaks 60 67. 03 40. 22 Trinity Mssion Health & Rehab of Holly Springs 120 88. 24 105. 88 Monroe County 332 87. 76 288. 42 Care Center of Aberdeen 120 76. 34 91. 61 Golden LivingCenter Amory 152 92. 01 139. 85 River Place Nursing Center 60 94. 93 56	Vineyard Court Nursing Center	60	79.07	47.44
The Arbor Go 96.05 57.63	The Windsor Place Nursing & Rehab Center	140	95. 30	133. 42
The Arbor Go 96. 05 57. 63 Highland Home 120 94. 50 113. 40 Midison County Nursing Home 95 98. 35 93. 43 The Nicholas Center Go 91. 44 54. 87 St. Catherine's Village Siena Center 120 95. 91 15. 09 Marion County 297 95. 90 282. 57 Columbia Health & Rehab Center 119 95. 80 114. 00 The Grove 80 99. 48 77. 99 The Myrtles Nursing Center 98 92. 42 90. 58 Marshall County 180 77. 64 146. 10 Trinity Mission Health & Rehab of Great Oaks Go 67. 03 40. 22 Trinity Mission Health & Rehab of Holly Springs 120 88. 24 105. 88 Mbnroe County 332 87. 76 288. 42 Care Center of Aberdeen 120 76. 34 91. 61 Golden LivingCenter Amory 152 92. 01 139. 85 River Place Nursing Center 60 94. 93 56. 96 Mbntgomery County 328 92. 59 308. 77 Choctaw Residential Center 120 91. 91 110. 29 Hilltop Manor 60 87. 05 52. 23 Neshoba County Nursing Home 148 98. 82 146. 25 Newton County 180 77. 81 148. 12 Bedford Care Center of Newton 120 91. 26 109. 51	Madison County	455	95. 25	334. 42
Highland Home	•			
Madison County Nursing Home 95 98.35 93.43 The Nicholas Center 60 91.44 54.87 St. Catherine's Village Siena Center 120 95.91 15.09 Marion County 297 95.90 282.57 Columbia Health & Rehab Center 119 95.80 114.00 The Grove 80 99.48 77.99 The Myrtles Nursing Center 98 92.42 90.58 Marshall County 180 77.64 146.10 Trinity Mission Health & Rehab of Great Oaks 60 67.03 40.22 Trinity Mission Health & Rehab of Holly Springs 120 88.24 105.88 Monroe County 332 87.76 288.42 Care Center of Aberdeen 120 76.34 91.61 Golden LivingCenter Amory 152 92.01 139.85 River Place Nursing Center 60 94.93 56.96 Montgomery County 328 92.59 308.77 Choctaw Residential Center 120 91.91 110.29 Hilltop Manor 60 87.05 52.23	Highland Home	120	94. 50	
The Nicholas Center St. Catherine's Village Siena Center 120 95.91 15.09 Marion County 297 Columbia Health & Rehab Center 119 95.80 114.00 The Grove 80 99.48 77.99 The Myrtles Nursing Center 98 92.42 90.58 Marshall County 180 77.64 146.10 Trinity Mission Health & Rehab of Great Oaks 60 67.03 40.22 Trinity Mission Health & Rehab of Holly Springs 120 88.24 105.88 Monroe County 332 87.76 288.42 Care Center of Aberdeen 120 76.34 91.61 Golden LivingCenter Amory 152 92.01 139.85 River Place Nursing Center 60 94.93 56.96 Montgomery County Winona Manor Healthcare 120 96.45 115.74 Neshoba County Neshoba County 180 77.81 148.12 Bedford Care Center of Newton 120 91.26 109.51	O .	95		
Marion County 297 95. 90 282. 57 Columbia Health & Rehab Center 119 95. 80 114. 00 The Grove 80 99. 48 77. 99 The Myrtles Nursing Center 98 92. 42 90. 58 Marshall County 180 77. 64 146. 10 Trinity Mission Health & Rehab of Great Oaks 60 67. 03 40. 22 Trinity Mission Health & Rehab of Holly Springs 120 88. 24 105. 88 Monroe County 332 87. 76 288. 42 Care Center of Aberdeen 120 76. 34 91. 61 Golden LivingCenter Amory 152 92. 01 139. 85 River Place Nursing Center 60 94. 93 56. 96 Montgomery County 328 92. 59 308. 77 Choctaw Residential Center 120 96. 45 115. 74 Neshoba County 328 92. 59 308. 77 Choctaw Residential Center 120 91. 91 110. 29 Hilltop Manor 60 87. 05 52. 23 Neshoba County 148 98. 82 146.		60		
Columbia Health & Rehab Center 119 95.80 114.00 The Grove 80 99.48 77.99 The Myrtles Nursing Center 98 92.42 90.58 Marshall County 180 77.64 146.10 Trinity Mission Health & Rehab of Great Oaks 60 67.03 40.22 Trinity Mission Health & Rehab of Holly Springs 120 88.24 105.88 Mbnroe County 332 87.76 288.42 Care Center of Aberdeen 120 76.34 91.61 Golden LivingCenter Amory 152 92.01 139.85 River Place Nursing Center 60 94.93 56.96 Montgomery County 328 92.59 308.77 Neshoba County 328 92.59 308.77 Choctaw Residential Center 120 91.91 110.29 Hilltop Manor 60 87.05 52.23 Neshoba County Nursing Home 148 98.82 146.25 Newton County 180 77.81 148.12 Bedford Care Center of Newton 120 91.26 109.51	St. Catherine's Village Siena Center	120	95. 91	15.09
Columbia Health & Rehab Center 119 95.80 114.00 The Grove 80 99.48 77.99 The Myrtles Nursing Center 98 92.42 90.58 Marshall County 180 77.64 146.10 Trinity Mission Health & Rehab of Great Oaks 60 67.03 40.22 Trinity Mission Health & Rehab of Holly Springs 120 88.24 105.88 Mbnroe County 332 87.76 288.42 Care Center of Aberdeen 120 76.34 91.61 Golden LivingCenter Amory 152 92.01 139.85 River Place Nursing Center 60 94.93 56.96 Montgomery County 328 92.59 308.77 Neshoba County 328 92.59 308.77 Choctaw Residential Center 120 91.91 110.29 Hilltop Manor 60 87.05 52.23 Neshoba County Nursing Home 148 98.82 146.25 Newton County 180 77.81 148.12 Bedford Care Center of Newton 120 91.26 109.51	Marion County	297	95 90	282 57
The Grove	· ·			
The Myrtles Nursing Center 98 92.42 90.58 Marshall County 180 77.64 146.10 Trinity Mission Health & Rehab of Great Oaks 60 67.03 40.22 Trinity Mission Health & Rehab of Holly Springs 120 88.24 105.88 Monroe County 332 87.76 288.42 Care Center of Aberdeen 120 76.34 91.61 Golden LivingCenter Amory 152 92.01 139.85 River Place Nursing Center 60 94.93 56.96 Montgomery County Winona Manor Healthcare 120 96.45 115.74 Neshoba County 328 92.59 308.77 Choctaw Residential Center 120 91.91 110.29 Hilltop Manor 60 87.05 52.23 Neshoba County Nursing Home 148 98.82 146.25 Newton County 180 77.81 148.12 Bedford Care Center of Newton 120 91.26 109.51				
Marshall County 180 77.64 146.10 Trinity Mission Health & Rehab of Great Oaks 60 67.03 40.22 Trinity Mission Health & Rehab of Holly Springs 120 88.24 105.88 Monroe County 332 87.76 288.42 Care Center of Aberdeen 120 76.34 91.61 Golden LivingCenter Amory 152 92.01 139.85 River Place Nursing Center 60 94.93 56.96 Montgomery County Winona Manor Healthcare 120 96.45 115.74 Neshoba County 328 92.59 308.77 Choctaw Residential Center 120 91.91 110.29 Hilltop Manor 60 87.05 52.23 Neshoba County Nursing Home 148 98.82 146.25 Newton County 180 77.81 148.12 Bedford Care Center of Newton 120 91.26 109.51				
Trinity Mission Health & Rehab of Great Oaks Trinity Mission Health & Rehab of Holly Springs Monroe County Sarage	The hyreres harsing center		VA. 12	00.00
Trinity Mission Health & Rehab of Great Oaks Trinity Mission Health & Rehab of Holly Springs 120 88. 24 105. 88 Monroe County 332 87. 76 288. 42 Care Center of Aberdeen 120 76. 34 91. 61 Golden LivingCenter Amory 152 92. 01 139. 85 River Place Nursing Center 60 94. 93 56. 96 Montgomery County Winona Manor Healthcare 120 96. 45 115. 74 Neshoba County Choctaw Residential Center 120 91. 91 110. 29 Hilltop Manor 60 87. 05 52. 23 Neshoba County Nursing Home 148 98. 82 146. 25 Newton County Bedford Care Center of Newton 120 91. 26 109. 51	Marshall County	180	77.64	146. 10
Trinity Mission Health & Rehab of Holly Springs 120 88. 24 105. 88 Monroe County 332 87. 76 288. 42 Care Center of Aberdeen 120 76. 34 91. 61 Golden LivingCenter Amory 152 92. 01 139. 85 River Place Nursing Center 60 94. 93 56. 96 Montgomery County 328 92. 59 308. 77 Neshoba County 328 92. 59 308. 77 Choctaw Residential Center 120 91. 91 110. 29 Hilltop Manor 60 87. 05 52. 23 Neshoba County Nursing Home 148 98. 82 146. 25 Newton County 180 77. 81 148. 12 Bedford Care Center of Newton 120 91. 26 109. 51		60	67.03	40. 22
Care Center of Aberdeen 120 76.34 91.61 Golden LivingCenter Amory 152 92.01 139.85 River Place Nursing Center 60 94.93 56.96 Montgomery County Winona Manor Healthcare 120 96.45 115.74 Neshoba County 328 92.59 308.77 Choctaw Residential Center 120 91.91 110.29 Hilltop Manor 60 87.05 52.23 Neshoba County Nursing Home 148 98.82 146.25 Newton County 180 77.81 148.12 Bedford Care Center of Newton 120 91.26 109.51		s 120	88. 24	
Care Center of Aberdeen 120 76.34 91.61 Golden LivingCenter Amory 152 92.01 139.85 River Place Nursing Center 60 94.93 56.96 Montgomery County Winona Manor Healthcare 120 96.45 115.74 Neshoba County 328 92.59 308.77 Choctaw Residential Center 120 91.91 110.29 Hilltop Manor 60 87.05 52.23 Neshoba County Nursing Home 148 98.82 146.25 Newton County 180 77.81 148.12 Bedford Care Center of Newton 120 91.26 109.51	M	222	07 70	200 40
Golden LivingCenter Amory 152 92.01 139.85 River Place Nursing Center 60 94.93 56.96 Montgomery County Winona Manor Healthcare 120 96.45 115.74 Neshoba County 328 92.59 308.77 Choctaw Residential Center 120 91.91 110.29 Hilltop Manor 60 87.05 52.23 Neshoba County Nursing Home 148 98.82 146.25 Newton County 180 77.81 148.12 Bedford Care Center of Newton 120 91.26 109.51	· ·			
River Place Nursing Center 60 94.93 56.96 Montgomery County Winona Manor Healthcare 120 96.45 115.74 Neshoba County 328 92.59 308.77 Choctaw Residential Center 120 91.91 110.29 Hilltop Manor 60 87.05 52.23 Neshoba County Nursing Home 148 98.82 146.25 Newton County 180 77.81 148.12 Bedford Care Center of Newton 120 91.26 109.51				
Montgomery County 120 96.45 115.74 Neshoba County 328 92.59 308.77 Choctaw Residential Center 120 91.91 110.29 Hilltop Manor 60 87.05 52.23 Neshoba County Nursing Home 148 98.82 146.25 Newton County 180 77.81 148.12 Bedford Care Center of Newton 120 91.26 109.51				
Winona Manor Healthcare 120 96.45 115.74 Neshoba County 328 92.59 308.77 Choctaw Residential Center 120 91.91 110.29 Hilltop Manor 60 87.05 52.23 Neshoba County Nursing Home 148 98.82 146.25 Newton County 180 77.81 148.12 Bedford Care Center of Newton 120 91.26 109.51	River Place Nursing Center	60	94. 93	56. 96
Winona Manor Healthcare 120 96.45 115.74 Neshoba County 328 92.59 308.77 Choctaw Residential Center 120 91.91 110.29 Hilltop Manor 60 87.05 52.23 Neshoba County Nursing Home 148 98.82 146.25 Newton County 180 77.81 148.12 Bedford Care Center of Newton 120 91.26 109.51	Montgomery County			
Choctaw Residential Center 120 91. 91 110. 29 Hilltop Manor 60 87. 05 52. 23 Neshoba County Nursing Home 148 98. 82 146. 25 Newton County 180 77. 81 148. 12 Bedford Care Center of Newton 120 91. 26 109. 51		120	96.45	115.74
Choctaw Residential Center 120 91. 91 110. 29 Hilltop Manor 60 87. 05 52. 23 Neshoba County Nursing Home 148 98. 82 146. 25 Newton County 180 77. 81 148. 12 Bedford Care Center of Newton 120 91. 26 109. 51	Neshoha County	398	92 59	308 77
Hilltop Manor 60 87.05 52.23 Neshoba County Nursing Home 148 98.82 146.25 Newton County 180 77.81 148.12 Bedford Care Center of Newton 120 91.26 109.51	<u>v</u>			
Neshoba County Nursing Home 148 98.82 146.25 Newton County 180 77.81 148.12 Bedford Care Center of Newton 120 91.26 109.51				
Newton County 180 77.81 148.12 Bedford Care Center of Newton 120 91.26 109.51	•			
Bedford Care Center of Newton 120 91.26 109.51	notified touted harding none	110	00.02	110. 20
Bedford Care Center of Newton 120 91.26 109.51	Newton County	180	77. 81	148. 12
		120	91. 26	109. 51
	J G Alexander Nursing Center	60	64. 36	38. 61

Table V Continued

2006 Nursing Facility Licensed Beds, Occupancy Rates and Average Daily Census

	Licensed	Occupancy	
Nursing Facilities	Beds	Rate	ADC
Noxubee County			
Noxubee County Nursing Home	60	92.42	55. 45
Oktibbaha County	179	88. 87	158. 90
Oktibbeha County	60	89. 17	53. 50
Carrington Nursing Center Starkville Manor Healthcare			
Starkville Manor Healthcare	119	88. 57	105. 40
Panola County	190	89. 46	173. 62
Golden LivingCenter Batesville	130	94.67	123.07
Sardis Community Nursing Home	60	84. 25	50. 55
ý o			
Pearl River County	246	58.49	144. 97
Covenant Health & Rehab of Picayune	120	40.30	48. 36
Pearl River County Nursing Home	126	76.68	96.61
Perry County			
Perry County Nursing Center	60	93. 54	56. 13
Pike County	315	91.71	292. 56
Camelia Estates	30	88. 41	26. 52
McComb Extended Care	145	92. 81	134. 57
McComb Nursing & Rehab Center	140	93. 90	131. 47
we comb nut strig & kenab center	140	93. 90	131.47
Pontotoc County	164	99. 28	162.32
Graceland Care Center of Pontotoc	60	99. 21	59. 53
Pontotoc Health Services	44	99.72	43.88
Sunshine Health Care Center	60	98. 91	58. 91
Prentiss County	144	96. 58	139. 50
The Landmark Nursing & Rehab Center	80	99. 21	79. 37
Longwood Community Living Center	64	93. 95	60. 13
Quitman County			
Quitman County Nursing Home	60	97.44	58. 47
Antenna connet marsing none	00	J1.44	JU. 41

Table V Continued

2006 Nursing Facility Licensed Beds, Occupancy Rates and Average Daily Census

Nursing Facilities	Li censed Beds	Occupancy Rate	ADC
nursing raciffices	Deus	масе	ADC
Rankin County	929	92. 03	862.37
Brandon Court	100	98. 35	98. 35
Brandon Nursing & Rehab Center	230	96. 69	222.39
Briar Hill Rest Home	60	99. 32	59. 59
Jaquith Nursing Home Adams Inn	59	89. 49	52.80
Jaquith Nursing Home Jaquith Inn	87	92. 19	80. 21
Jaquith Nursing Home Jefferson Inn	86	92.65	79.68
Jaquith Nursing Home Madison Inn	85	89. 01	75.66
Jaquith Nursing Home Monroe Inn	88	89. 43	78. 70
Jaquith Nursing Home Washington Inn	74	79. 26	58.65
Methodist Specialty Care Center	60	93.89	56. 34
Scott County	140	97. 65	136. 56
Lackey Convalescent Home	20	97. 81	19. 56
Mississippi Care Center of Morton	120	97. 50	117.00
Sharkey County			
Heritage Manor of Rolling Fork	54	82.00	44. 28
Simpson County	180	95.00	171. 33
Bedford Care Center of Mendenhall	60	94.62	56.77
Hillcrest Nursing Center	120	95. 38	114. 56
Smith County			
Rolling Acres Retirement Center	121	84. 97	102.82
Stone County	208	60. 43	121. 63
Azalea Gardens Nursing Center	149	55.90	83. 30
Stone County Nursing & Rehab	59	64. 96	38. 33
Sunflower County	244	91. 06	218. 88
Indianola Health & Rehab	75	86. 36	64.77
Ruleville Nursing & Rehab Center	109	88. 12	94. 29
Walter B. Crook Nursing Facility	60	99. 70	59. 82
Tallahatchie County			
Tallahatchie General Hospital ECF	68	94. 48	64. 24
Tate County			
Senatobia Convalescent Center	120	96.87	116. 25

Table V Continued

2006 Nursing Facility Licensed Beds, Occupancy Rates and Average Daily Census

	Licensed	0ccupancy	
Nursing Facilities	Beds	Rate	ADC
m: 1.0	0.40	00.00	010 75
Tippah County	240	93. 36	218. 75
Golden LivingCenter Ripley	140	88. 30	123. 62
Rest Haven Nursing Home	60	92. 09	55. 25
Tippah County Nursing Home	40	99. 70	39. 88
Ti shomingo County	178	97. 46	172. 99
Tishomingo Community Living Center	73	98. 99	72. 26
Ti shomi ngo Manor	105	95. 93	100. 73
Tuni ca County			
Tunica Nursing Home	60	94.68	56. 81
Helian Country	100	00.44	177 00
Union County	180	93.44	175. 93
Graceland Care Center of New Albany	120	93. 32 93. 56	119. 80 56. 13
Union County Health & Rehab	60	93. 30	30. 13
Walthall County	137	95.84	130. 71
Billdora Nursing Home	77	92. 52	71. 24
Golden LivingCenter Tylertown	60	99. 16	59. 47
o v			
Warren County	380	90. 92	343. 27
Covenant Health & Rehab of Vicksburg	120	91.17	109.41
Heritage House Nursing Center	60	95.86	57. 22
Shady Lawn Nursing Home	100	84. 49	84. 49
Vicksburg Convalescent Home	100	92. 15	92. 15
Washington County	356	83. 47	304. 33
· ·	60	70. 39	42. 23
Arnold Avenue Nursing Home	60	70. 39 81. 88	42. 23 49. 13
Autumn Leaves Nursing Home	60	87. 61	49. 13 52. 56
Legacy Manor Nursing & Rehab Mississippi Care Center of Greenville	116	96. 32	111. 73
* *	60	90. 32 81. 13	48. 68
Washington Care Center	00	61. 13	40. 00
Wayne County			
Pine View Health Care Center	90	92. 93	83. 63
Webster County	155	96.77	149. 75
Golden LivingCenter Eupora	119	96. 48	114. 81
Webster Health Services Nursing Facility	36	97. 06	34. 94
6 · · · · · · · · · · · · · · · · · · ·			-

Table V Continued

2006 Nursing Facility Licensed Beds, Occupancy Rates and Average Daily Census

Nursing Facilities	Li censed Beds	Occupancy Rate	ADC
William County			
Wilkinson County Wilkinson County Nursing Center	105	74. 36	77. 83
Winston County	180	91. 48	165. 20
Care Center of Louisville	60	90.60	54.36
Winston County Nursing Home	120	92.37	110. 84
Yalobusha County			
Yalobusha County Nursing Home	120	89. 72	107.66
Yazoo County	221	89. 14	196. 88
Martha Coker Convalescent Home	41	89. 22	36. 58
Yazoo City Health & Rehab Center	180	89.06	160.30

Table VI

Nursing Facility Bed Count by County and Type of Accommodation as of December 31, 2006

	Total				
	Licensed	Beds Set Up		Semi-	
County	Beds	and Staffed	Private	Pri vate	Ward
Total	10 000	18, 918	9 027	14 010	1 100
10ta1	18, 989	16, 916	2, 937	14, 819	1, 162
Adams	259	259	13	220	26
Alcorn	264	264	36	228	0
Ami te	80	80	0	80	0
Attala	270	270	16	242	12
Benton	60	60	4	56	0
Bolivar	350	349	47	248	54
Cal houn	155	155	31	124	0
Carroll	60	60	16	44	0
Chi ckasaw	139	139	75	64	0
Choctaw	73	60	36	24	0
Claiborne	77	77	3	74	0
Clarke	120	120	6	114	0
Clay	180	180	26	154	0
Coahoma	178	172	8	164	0
Copi ah	180	180	22	158	0
Covington	210	210	16	182	12
DeSoto	320	320	44	276	0
Forrest	496	495	57	432	6
Franklin	60	60	12	48	0
George	60	60	4	56	0
Greene	120	120	42	78	0
Grenada	257	257	11	186	60
Hancock	132	132	6	126	0
Harrison	736	736	57	544	135
Hi nds	1, 577	1, 575	184	1, 232	159
Holmes	148	148	8	140	0
Humphreys	60	60	2	58	0
Issaquena	0	0	0	0	0
Itawamba	196	196	18	178	0
Jackson	528	528	76	428	24
Jasper	110	110	58	46	6
Jefferson	59	59	9	50	0
Jeff Davis	60	60	28	32	0
Jones	438	434	14	404	16
Kemper	60	60	4	56	0
Lafayette	330	330	28	290	12
Lamar	180	180	30	150	0
Lauderdal e	830	824	78	738	8
Lawrence	60	60	10	50	0
Leake	143	143	43	100	0
		-	- -		-

Table VI Continued

Nursing Facility Bed Count by County and Type of Accommodation as of December 31, 2006

	Total				
	Licensed	Beds Set Up		Semi-	
County	Beds	and Staffed	Pri vate	Private	Ward
-					
Lee	487	487	170	278	39
Leflore	410	410	72	314	24
Lincoln	320	320	22	298	0
Lowndes	380	378	51	306	21
Madi son	455	455	181	274	0
Marion	297	297	51	228	18
Marshall	180	180	12	168	0
Monroe	332	332	13	310	9
Montgomery	120	120	40	80	0
Neshoba	328	328	134	194	0
Newton	180	180	8	172	0
Noxubee	60	60	4	56	0
0kti bbeha	179	179	9	170	0
Panol a	190	190	49	102	39
Pearl River	246	246	54	192	0
Perry	60	60	8	52	0
Pi ke	315	315	51	264	0
Pontotoc	164	164	46	118	0
Prentiss	144	144	3	138	3
Quitman	60	60	2	58	0
Rankin	929	904	154	394	356
Scott	140	140	13	124	3
Sharkey	54	54	4	50	0
Simpson	180	180	6	174	0
Smi th	121	121	7	114	0
Stone	208	200	12	172	16
Sunflower	244	244	70	174	0
Tallahatchie	68	68	64	4	0
Tate	120	120	6	114	0
Ti ppah	240	240	38	202	0
Ti shomi ngo	178	178	91	78	9
Tuni ca	60	60	2	58	0
Union	180	180	6	170	4
Walthall	137	137	7	130	0
Warren	380	380	37	288	55
Washington	356	356	88	256	12
Wayne	90	90	4	86	0
Webster	155	154	44	110	0
Wilkinson	105	105	9	96	0
Winston	180	180	60	120	0
Yalobusha	120	120	42	78	0
Yazoo	221	220	15	181	24
	WWI	~~0	10	101	~ 1

Table VII

Nursing Facility Bed Count Percentage Distribution
by Type of Accommodation as of December 31, 2006

	Total	Percent
Licensed Bed Capacity	18, 989	100.0
Total Beds Set Up	18, 918	99. 6
Private	2, 937	15.5
Semi - Pri vate	14, 819	78. 3
Ward	1, 162	6. 1

Table VIII

Nursing Facilities by Bed Size as of December 31, 2006

	Total	Percent
Total	199	100. 0
<60	16	8.0
60 to 119	111	55.8
120 to 179	63	31.6
180 to 239	8	4. 0
240 & up	1	0. 5

Table IX

Nursing Facilities by Bed Size and County as of December 31, 2006

	<60	60 to 119	120 to 179	180 to 239	240 & UP	<u>Total</u>
Total	16	111	63	8	1	199
Adams	1	2	0	0	0	3
Alcorn	1	1	1	0	0	3
Ami te	0	1	0	0	0	1
Attala	0	0	2	0	0	2
Benton	0	1	0	0	0	1
Bolivar	1	3	1	0	0	5
Cal houn	1	0	1	0	0	2
Carroll	0	1	0	0	0	1
Chi ckasaw	0	2	0	0	0	2
Choctaw	0	1	0	0	0	1
Claiborne	0	1	0	0	0	1
Clarke	0	0	1	0	0	1
Clay	0	1	1	0	0	2
Coahoma	0	2	0	0	0	2
Copi ah	0	1	1	0	0	2
Covington	0	1	1	0	0	2
DeSoto	0	1	2	0	0	3
Forrest	0	2	1	1	0	4
Franklin	0	1	0	0	0	1
George	0	1	0	0	0	1
Greene	0	2	0	0	0	2
Grenada	0	0	2	0	0	2
Hancock	0	0	1	0	0	1
Harrison	0	2	1	1	1	5
Hi nds	0	9	5	1	0	15
Holmes	0	2	0	0	0	2
Humphreys	0	1	0	0	0	1
Itawamba	0	1	1	0	0	2
Jackson	0	3	2	0	0	5
Jasper	0	1	0	0	0	1
Jefferson	0	1	0	0	0	1
Jeff Davis	0	1	0	0	0	1
Jones	0	1	3	0	0	4
Kemper	0	1	0	0	0	1
Lafayette	0	0	1	1	0	2
Lamar	0	1	1	0	0	2
Lauderdal e	1	2	3	1	0	7
Lawrence	0	1	0	0	0	1
Leake	1	1	0	0	0	2
Lee	0	1	3	0	0	4

Table IX Continued

Nursing Facilities by Bed Size and County as of December 31, 2006

	<60	60 to 119	120 to 179	180 to 239	240 & UP	<u>Total</u>
Leflore	0	1	1	1	0	0
Lincoln	0 1	1 2	1 1	1 0	0 0	3 4
Lincorn	0	2	2	0	0	4
Madi son		3	2	0		4 5
	0 0	3 3	0	0	0 0	3
Mari on						
Marshall	0	1	1	0	0	2
Monroe	0	1	2	0	0	3
Montgomery	0	0	1	0	0	1
Neshoba	0	1	2	0	0	3
Newton	0	1	1	0	0	2
Noxubee	0	1	0	0	0	1
0kti bbeha	0	2	0	0	0	2
Panol a	0	1	1	0	0	2
Pearl River	0	0	2	0	0	2
Perry	0	1	0	0	0	1
Pike	1	0	2	0	0	3
Pontotoc	1	2	0	0	0	3
Prentiss	0	2	0	0	0	2
Qui tman	0	1	0	0	0	1
Ranki n	1	8	0	1	0	10
Scott	1	0	1	0	0	2
Sharkey	1	0	0	0	0	1
Simpson	0	1	1	0	0	2
Smi th	0	0	1	0	0	1
Stone	1	0	1	0	0	2
Sunflower	0	3	0	0	0	3
Tallahatchie	0	1	0	0	0	1
Tate	0	0	1	0	0	1
Ti ppah	1	1	1	0	0	3
Ti shomi ngo	0	2	0	0	0	2
Tuni ca	0	1	0	0	0	1
Uni on	0	1	1	0	0	2
Walthall	0	2	0	0	0	2
Warren	0	3	1	0	0	4
Washington	0	5	0	0	0	5
Wayne	0	1	0	0	0	1
Webster	1	1	0	0	0	2
Wilkinson	0	1	0	0	0	1
Winston	0	1	1	0	0	2
Yalobusha	0	0	1	0	0	1
Yazoo	1	0	0	1	0	2
IdZUU	1	U	U	1	U	۵

Table X

Patients Served During 2006
in Nursing Facilities by Age Group and Sex

Age	Total	Percent
Total	32, 037	100. 0
<18	6	0.0
18-44	523	1.6
45-64	3, 822	11.9
65-74	5, 829	18. 2
75-84	10, 949	34. 2
>=85	10, 908	34. 0
Sex	32, 037	100.0
Male	10, 515	32.8
Femal e	21, 522	67. 2

Table XI

Number of Nursing Home Facility Patients by Sex in 2006

	Total	Male	<u>Female</u>
Total Patients December 31, 2005	16, 856	5, 003	11, 853
New Admissions 2006	15, 181	5, 512	9, 669
Live Discharges	11,053	3, 989	7, 064
Deaths	3, 949	1, 360	2, 589
Total Patients December 31, 2006	17, 035	5, 166	11, 869

Table XII

Ambulation Status of Patients in Nursing Facilities
as of December 31, 2006 and Total Days of Patient Care During 2006

	Total	<u>Percent</u>
Total Patients	17, 029	100. 0
Ambulant Patients	7, 399	43. 4
Non-ambulant Patients	9, 630	56.6
Total Patient Days	6, 179, 443	

Table XIII
2006 Nursing Facility Admissions

	Total	Percent
Total	15, 181	100.0
Hospital	12,024	79. 2
Another Nursing Home	1, 124	7.4
Own or Relative's Home	1,710	11.3
0ther	323	2. 1

Table XIV
2006 Nursing Home Admissions by Fee Source

	Total	Percent
Total	15, 181	100. 0
Medi care	10, 468	69. 0
Medi cai d	3, 068	20. 2
Patients and/or Relatives	1, 038	6.8
VA Sponsored	223	1.5
Welfare Only	0	0.0
Welfare and Other Sources	0	0.0
All Other Sources	384	2. 5

Table XV

Destination of Patients Discharged from Nursing Homes During 2006

	Total	Percent
Total	15, 002	100. 0
Deaths	3, 949	26. 3
Live Discharges	11, 053	73.7
Returned to Own or Relatives Home	4, 735	42.8
Transferred to Hospital	4, 765	43. 1
Transferred to Another Nursing Home	1, 235	11. 2
All Others	318	2. 9

			Total	
-	Patient Days	Admi ssi ons	Patients Served	
Total	6, 179, 443	15, 181	32, 037	
Adams	86, 821	285	520	
Alcorn	86, 338	454	696	
Ami te	28, 600	55	134	
Attala	85, 902	163	413	
Benton	17, 012	36	88	
Bolivar	108, 750	215	511	
Calhoun	52, 750	56	204	
Carroll	20, 424	53	110	
Chi ckasaw	46, 282	61	188	
Choctaw	19, 583	31	83	
Claiborne	21, 991	44	106	
Clarke	43, 164	55	175	
Clay	51, 406	122	256	
Coahoma	55, 167	113	270	
Copi ah	62, 549	119	287	
Covington	67, 115	147	300	
DeSoto	112, 244	414	715	
Forrest	154, 543	278	704	
Franklin	21, 595	19	79	
George	21, 023	50	108	
Greene	37, 439	104	213	
Grenada	73, 902	145	392	
Hancock	45, 315	157	276	
Harri son	202, 037	916	1, 466	
Hi nds	527, 821	1, 536	2, 959	
Holmes	51, 286	76	213	
Humphreys	18, 983	44	97	
Itawamba	68, 599	264	443	
Jackson	165, 877	733	1, 194	
Jasper	39, 600	37	143	
Jefferson	19, 985	29	88	
Jeff Davis	21, 480	30	90	
Jones	146, 358	298	679	
Kemper	21, 053	29	89	
Lafayette	107, 518	197	487	
Lamar	53, 107	247	382	
Lauderdal e	267, 495	475	1, 192	
Lawrence	21, 573	22	82	
Leake	50, 679	92	231	

Table XVI Continued
2006 Selected Skilled Nursing Facility Data

		Total	Total
	Patient Days	Admi ssi ons	Patients Served
Lee	171, 147	423	899
Leflore	121, 477	164	511
Lincoln	110, 683	307	609
Lowndes	127, 066	291	639
Madi son	158, 564	371	807
Marion	103, 135	188	472
Marshall	53, 327	222	396
Monroe	105, 273	240	535
Montgomery	42, 245	41	158
Neshoba	112, 701	151	466
Newton	51, 786	149	257
Noxubee	20, 239	32	88
0kti bbeha	57, 999	183	341
Panol a	63, 373	186	364
Pearl River	52, 916	227	326
Perry	20, 486	56	114
Pi ke	106, 784	471	771
Pontotoc	59, 246	55	216
Prentiss	50, 916	103	244
Qui tman	21, 340	21	81
Ranki n	314, 763	666	1, 515
Scott	49, 844	52	190
Sharkey	16, 161	20	67
Simpson	62,499	118	279
Smi th	37, 528	33	139
Stone	44, 393	209	346
Sunflower	79, 892	230	446
Tallahatchie	23, 449	16	84
Tate	42, 430	67	181
Ti ppah	79, 844	183	409
Ti shomi ngo	63, 142	115	282
Tuni ca	20, 734	46	97
Uni on	61, 362	140	305
Walthall	47, 718	60	188
Warren	125, 398	282	641
Washington	111, 079	339	627
Wayne	30, 526	53	141
Webster	54, 658	120	266
Wilkinson	28, 498	71	142
Winston	60, 297	93	260
Yal obusha	39, 297	89	177
Yazoo	71, 862	97	298

Table XVII

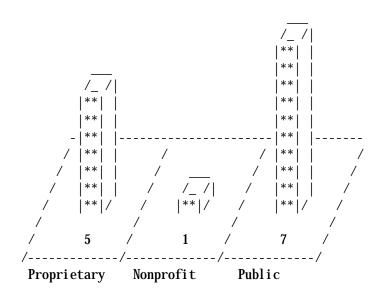
ICF/MR Bed Count, Patient Census, Patients Served, and New Admissions as of December 31, 2006

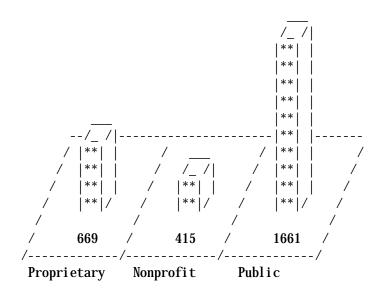
	2004	2005	2006
Counties with ICF/MRs on December 31	9	9	9
ICF/MRs on December 31:	13	13	13
Bed Count on December 31:	2, 724	2, 724	2, 745
Patients on December 31:	2, 652	2, 683	2, 622
Patients Served During the Year:	2, 946	2, 983	2, 938
New Admissions During the Year:	295	331	255
Live Discharges During the Year:	246	300	276
Deaths During the Year:	48	35	40
Patient Days During the Year:	968, 455	976, 771	964, 428

Appendix B has data for 1961-2003

 $\label{thm:continuous} Table~XVIII$ ICF/MR~Ownership~and~Percentage~Distribution by Number of Homes and Licensed Beds as of December 31, 2006

	Number	Percent	Number	Percent
Total	13	100.00	2, 745	100.00
Proprietary	5	38. 46	669	24. 37
Nonprofit	1	7.69	415	15. 12
Public	7	53.85	1,661	60. 51





	Total		Full-Time		Part-Time	
Employees by Type	Number	Percent	Number	Percent	Number	Percent
Total	4, 750	100. 0	4, 537	100. 0	213	100. 0
Administrator	99	2. 1	98	2.2	1	0.5
Clerical	152	3. 2	146	3. 2	6	2.8
R. N.	118	2.5	110	2.4	8	3.8
L. P. N.	282	5.9	249	5.5	33	15.5
Aide, Orderly	2,624	55. 2	2, 526	55.7	98	46.0
Maid, Housekeeper	105	2.2	98	2.2	7	3.3
Laundry Worker	48	1.0	41	0.9	7	3.3
Dietitian (ADA)	22	0.5	17	0.4	5	2.3
Food Service Supervisor	16	0.3	16	0.4	0	0.0
Cook, Other Food Worker	164	3. 5	149	3. 3	15	7.0
Physical Therapist	15	0.3	6	0. 1	9	4. 2
Pharmacist	14	0.3	6	0.1	8	3.8
0ther	1, 091	23.0	1,075	23.7	16	7.5

Table XX

Licensed Bed Capacity and Beds Set Up and Staffed for ICF/MRs as of December 31, 2006

Facility	County	Li censed Beds	Beds Set Up and Staffed
Total		2, 745	2, 696
Canton Manor	Madison	132	132
Clover Circle ICF/MR	Jones	197	197
Delta Manor	Coahoma	132	132
Hillside ICF/MR	Jones	138	138
Hudspeth Regional Center	Ranki n	415	424
Lincoln Residential Center	Lincoln	140	140
Millcreek ICF/MR	Si mpson	125	125
Paul D. Cotten ICF/MR	Jones	94	94
Pecan Grove ICF/MR	Jones	283	271
Rolling Hills Center	0kti bbeha	140	140
South Miss Regional Center	Harri son	260	220
W.L. Jaquith ICF/MR	Simpson	198	198
Woodlane ICF/MR	Lafayette	491	485

Table XXI
2006 ICF/MR Licensed Beds, Occupancy Rates and Average Daily Census

County	Li censed Beds	Occupancy Rate	ADC
Total	2, 745	96. 13	2641. 87
Coahoma County			
Delta Manor	132	99. 98	131.97
Harrison			
South Mississippi Regional Center	260	80. 55	209. 43
Jones County	712	93. 69	676. 92
Clover Circle ICF/MR	197	98. 41	193. 87
Hillside ICF/MR	138	99. 57	137. 41
Paul D. Cotten ICF/MR	94	81.82	76. 91
Pecan Grove ICF/MR	283	94.96	268. 73
Lafaviatta County			
Lafayette County Woodlane ICF/MR	491	99. 07	484. 33
Lincoln County			
Lincoln Residential Center	140	100.00	140. 00
Madison County			
Canton Manor	132	99. 94	131. 92
Oktibbeha County Rolling Hills Center	140	99. 90	139. 86
notifing milis center	140	33. 30	133. 60
Rankin County			
Hudspeth Regional Center	415	98. 99	410. 78
Simpson County	323	98. 26	316.66
Millcreek ICF/MR	125	99. 24	124. 05
W. L. Jaquith ICF/MR	198	97. 28	192. 61

Table XXII

ICF/MR Bed Count by County and Type of Accommodation as of December 31, 2006

	Total				
	Li censed	Beds Set Up			
County	Beds	And Staffed	Private	Semi - Pri vate	Ward
Total	2, 745	2, 696	79	1, 640	977
Coahoma	132	132	5	58	69
Harri son	260	220	8	212	0
Jones	712	700	21	288	391
Lafayette	491	485	3	476	6
Lincoln	140	140	7	124	9
Madison	132	132	0	66	66
0kti bbeha	140	140	7	64	69
Ranki n	415	424	15	166	243
Simpson	323	323	13	186	124

 $\begin{tabular}{ll} Table ~XXIII \\ ICF/MR ~Bed ~Count ~and ~Percentage ~Distribution \\ by ~Type ~of ~Accommodation ~as ~of ~December ~31, ~2006 \\ \end{tabular}$

	Total	<u>Percent</u>
Licensed Bed Capacity	2, 745	100. 0
Total Beds Set Up	2, 696	98. 2
Private	79	2.9
Semi-Private	1,640	60.8
Ward	977	36. 2

 $\label{eq:table XXIV} ICF/MRs \ by \ Bed \ Size \ and \ County \ as \ of \ December \ 31, \ 2006$

	Total	<u>Percent</u>
Total	13	100. 0
< 60	0	0.0
60 to 119	1	7.7
120 to 179	6	46. 1
180 to 239	2	15. 4
240 & Up	4	30.8

 $\label{eq:table XXV} \mbox{ICF/MRs by Bed Size and County as of December 31, 2006}$

	< 60	60 to 119	120 to 179	180 to 239	240 & UP	<u>Total</u>
Total	0	1	6	2	4	13
Coahoma	0	0	1	0	0	1
Harri son	0	0	0	0	1	1
Jones	1	1	1	1	1	4
Lafayette	0	0	0	0	1	1
Lincoln	0	0	1	0	0	1
Madi son	0	0	1	0	0	1
0kti bbeha	0	0	1	0	0	1
Rankin	0	0	0	0	1	1
Simpson	0	0	1	1	0	2

Table XXVI

ICF/MR Patients Served During 2006 by Age Group and Sex

Age	Total	Percent
Total	2, 938	100.0
<18	303	10.3
18-44	1, 402	47.7
45-64	1,005	34. 2
65-74	163	5. 5
75-84	46	1.6
>=85	19	0.6
Sex	2, 938	100. 0
Male	1, 711	58. 2
Female	1, 227	41.8

 $\label{eq:table XXVII} % \begin{subarray}{ll} \end{subarray} Table XXVII % \begin{subarray}{ll} \end{subarray} % \begin{subarray}{ll} \end{subar$

-	Total	Male	<u>Female</u>
Total Patients December 31, 2005	2, 683	1, 552	1, 131
New Admissions 2006	255	159	96
Live Discharges	276	169	107
Deaths	40	20	20
Total Patients December 31, 2006	2, 622	1, 522	1, 100

Table XXVIII

Ambulation Status of ICF/MR Patients as of December 31, 2006 and Total Days of Patient Care

-	Total	Percent
Total Patients	2, 622	100. 0
Ambulant Patients	2, 084	79. 5
Non-Ambul ant	538	20. 5
Total Patient Days	964, 428	

Table XXIX
2006 ICF/MR Admissions

	Total	<u>Percent</u>
Total	255	100.0
Hospital	20	7.8
Another Nursing Facility	50	19.6
Own or Relative's Home	143	56. 1
Other	42	16.5

Table XXX
2006 ICF/MR Admissions by Fee Source

	Total	Percent	
Total	255	100. 0	
Medi care	0	0.0	
Medi cai d	232	91.0	
Patients and/or Relatives	13	5. 1	
VA Sponsored	0	0.0	
Welfare Only	0	0.0	
Welfare and Other Sources	0	0.0	
All Other Sources	10	3.9	

 $\label{eq:table_XXXI} \textbf{Destination of ICF/MR Patients Discharged During 2006}$

	Total	Percent
Total	316	100. 0
Deaths	40	12.7
Live Discharges	276	87.3
Returned to Own or Relatives Home	104	37.7
Transferred to Hospital	24	8.7
Transferred to Another Nursing Home	77	27.9
All Others	71	25.7

 $\label{eq:table_XXXII} % \begin{center} \end{center} Table XXXII % \begin{center} \end{center} % \begin{center} \end{center}$

	Patient Days	Total Admissions	Total Patients Served
Total	964, 428	255	2, 938
Coahoma	48, 168	10	142
Harrison	76, 442	1	243
Jones	247, 074	58	744
Lafayette	176, 779	73	543
Lincoln	51, 240	12	152
Madi son	48, 151	14	145
0kti bbeha	51,050	9	149
Rankin	149, 941	4	436
Simpson	115, 583	74	384

Table XXXIII

Psychiatric Residential Treatment Facility Bed Count, Patient Census,
Patients Served, and New Admissions as of December 31, 2006

	2004	2005	2006
Counties with Facilities on December 31	7	7	7
Facilities on December 31:	7	7	7
Bed Count on December 31:	310	330	330
Patients on December 31:	247	276	277
Patients Served During the Year:	729	857	921
New Admissions During the Year:	534	611	644
Live Discharges During the Year:	482	532	627
Deaths During the Year:	0	0	4
Patient Days During the Year:	76, 816	98, 422	102, 840

Appendix B has data for 1994-2003

Psychiatric Residential Treatment Facility Ownership and Percentage Distrubution by Number of Facilities and Licensed Beds as of December 31, 2006

	Faci:	Facilities		ed Beds
-	Number	Percent	Number	Percent
Total	7	100.00	330	100.00
Propri etary	4	57. 14	198	60.00
Nonprofit	1	14. 29	44	13. 33
Public	2	28. 57	88	26.67

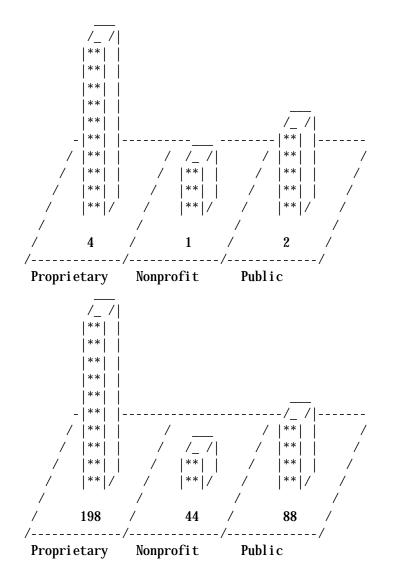


Table XXXV

Psychiatric Residential Treatment Facility Employees and Percentage Distribution By Title and Whether Full-Time or Part-Time as of December 31, 2006

	To	otal	Ful l	Full-Time		t-Time
Employees by Type	Number	Percent	Number	Percent	Number	Percent
Total	819	100.0	686	100.0	133	100.0
	10	4 5	11	1.0	4	0.0
Admi ni strator	12	1.5	11	1.6	1	0.8
Clerical	53	6. 5	53	7. 7	0	0.0
R. N.	54	6.6	46	6.7	8	6.0
L. P. N.	122	14. 9	110	16.0	12	9.0
Aide, Orderly	335	40.9	258	37.6	77	57.9
Maid, Housekeeper	18	2.2	14	2.0	4	3.0
Laundry Worker	1	0.1	0	0.0	1	0.8
Dietitian (ADA)	5	0.6	0	0.0	5	3.8
Food Service Supervisor	5	0.6	5	0.7	0	0.0
Cook, Other Food Worker	25	3. 1	24	3. 5	1	0.8
Physical Therapist	3	0.4	0	0.0	3	2.3
Pharmacist	5	0.6	1	0. 1	4	3.0
0ther	181	22.1	164	23.9	17	12.8

Table XXXVI

Licensed Bed Capacity and Beds Set Up and Staffed for Psychiatric Residential Treatment Facilities as of December 31, 2006

Facility	County	Li censed Beds	Beds Set Up and Staffed
Total		330	330
Cares Center	Hi nds	44	44
The Crossings	Lauderdal e	60	60
Di amond Grove Center	Winston	30	30
Millcreek Psychiatric Res/Treatment Facility	Si mpson	57	57
Millcreek of Pontotoc	Pontotoc	51	51
Parkwood Behavioral Health System	DeSoto	40	40
Specialized Treatment Facility	Harri son	48	48

Table XXXVII 2006 Psychiatric Residential Treatment Facility Licensed Beds, Occupancy Rates and Average Daily Census

<u>Facility</u>	Li censed Beds	Occupancy Rate	ADC
Total	330	84. 40	281.75
DeSoto County Parkwood Behavioral Health System	40	93. 86	37. 54
Harrison County Specialized Treatment Facility	48	25. 57	12. 27
Hinds County Cares Center	44	90. 90	39. 99
Lauderdale County The Crossings	60	99. 90	59. 94
Pontotoc County Millcreek of Pontotoc	51	99. 83	50. 92
Simpson County Millcreek Psychiatric Res/Treatment Facility	57	99. 48	56. 79
Winston County Diamond Grove Center	30	81. 29	24. 39

Table XXXVIII

Psychiatric Residential Treatment Facility Bed Count by County and Type of Accommodation as of December 31, 2006

County	Total Licensed Beds	Beds Set Up And Staffed	Private	Semi-Private	Ward
Total	330	330	41	146	143
DeSoto	40	40	0	0	40
Harri son	48	48	24	24	0
Hi nds	44	44	0	34	10
Lauderdal e	60	60	0	6	54
Pontotoc	51	51	15	0	36
Simpson	57	57	2	52	3
Winston	30	30	0	30	0

Table XXXIX

Psychiatric Residential Treatment Facility Bed Count by County and Percentage Distribution by Type of Accommodation as of December 31, 2006

	Total	<u>Percent</u>
Licensed Bed Capacity	330	100. 0
Total Beds Set Up and Staffed	330	100.0
Private	41	12.4
Semi-Private	146	44. 2
Ward	143	43.3

Table XL

Patients Served During 2006
in Psychiatric Residential Treatment Facilities
by Age Group and Sex

Age	Total	Percent
Total	921	100. 0
<18	882	95.8
18-44	39	4. 2
45-64	0	0.0
65-74	0	0.0
75-84	0	0.0
>=85	0	0.0
Total	921	100.0
Male	616	66. 9
Femal e	305	33. 1

Table XLI

Number of Psychiatric Residential Treatment Facility
Patients by Sex in 2006

	Total	Male	Female
Total Patients December 31, 2005	277	186	91
New Admissions 2006	644	430	214
Live Discharges 2006	627	420	207
Deaths	4	4	0
Total Patients December 31, 2006	290	192	98
Live Discharges 2006 Deaths	627	420	207

Table XLII

Ambulation Status of Patients in Psychiatric Residential
Treatment Facilities as of December 31, 2006
and Total Days of Patient Care During 2006

	Total	<u>Percent</u>
Total Patients	294	100. 0
Ambulant Patients	294	100.0
Non Ambulant Patients	0	0.0
Total Patient Days	102, 840	

Table XLIII

2006 Psychiatric Residential Treatment Facility Admissions

	Total	Percent
Total	644	100. 0
Hospital	367	57.0
Another Nursing Home	0	0.0
Own or Relatives Home	203	31.5
0ther	74	11.5

Table XLIV

2006 Psychiatric Residential Treatment Facility
Admissions by Fee Source

	Total	Percent
Total	644	100. 0
Medicare	0	0.0
Medi cai d	616	95.6
Patients and/or Relatives	9	1.4
VA Sponsored	0	0.0
Welfare Only	0	0.0
Welfare and Other Sources	0	0.0
All Other Sources	19	3.0

Table XLV

Destination of Patients Discharged
from Psychiatric Residential Treatment Facilities During 2006

	Total	Percent
Total	631	100. 0
Deaths	4	0.6
Live Discharges	627	99. 4
Returned to Own or Relatives Home	421	67. 1
Transferred to Hospital	96	15. 3
Transferred to Another Nursing Home	39	6. 2
All Others	71	11.3

Table XLVI
Selected 2006 Psychiatric Residential Treatment Facility Data

	Doti out Dove	Total	Total
	Patient Days	Admi ssi ons	Patients Served
Total	102, 840	644	921
DeSoto	13, 703	93	133
Harri son	4, 479	29	35
Hi nds	14, 598	101	139
Lauderdale	21, 878	108	168
Pontotoc	18, 584	101	152
Simpson	20, 697	120	177
Winston	8, 901	92	117

Table XLVII

Personal Care Home Bed Count, Patient Census, Patients Served, and New Admissions as of December 31, 2006

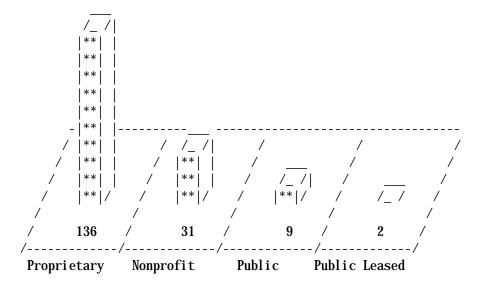
-	2004	2005	2006
Counties with Personal Care Homes on December 31	56	57	57
Nursing Facilities on December 31:	173	175	178
Bed Count on December 31:	4, 731	4, 842	5, 054
Patients on December 31:	3, 582	3, 761	3.892
Patients Served During the Year:	5, 316	5, 594	5, 791
New Admissions During the Year:	1, 990	2, 172	2,066
Live Discharges During the Year:	1, 346	1, 369	1, 461
Deaths During the Year:	388	464	438
Patient Days During the Year:	1, 072, 666	1, 149, 543	1, 239, 690

Appendix B has data for 1961-2003

Table XLVIII

Personal Care Home Ownership and Percentage Distribution by Number of Homes and Licensed Beds as of December 31, 2006

	Personal		License	ed
	Care Homes	Percent	Beds	Percent
Total	178	100. 00	5, 054	100.00
Propri etary	136	76. 40	3, 889	76. 95
Nonprofit	31	17. 42	845	16. 72
Public	9	5.06	289	5.72
Public Leased	2	1. 12	31	0.61



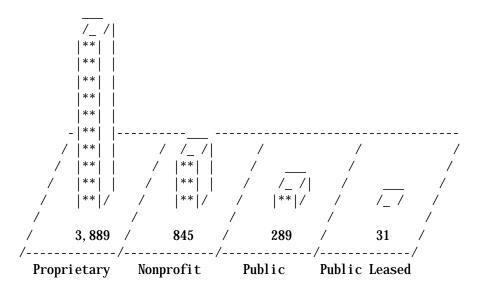


Table XLIX

Personal Care Home Employees and Percentage Distribution
By Title and Whether Full-Time or Part-Time as of December 31, 2006

	To	Total Full-Time Part-		-Time		
Employees by Type	Number	Percent	Number	Percent	Number	<u>Percent</u>
Total	4, 280	100. 0	3, 217	100. 0	1, 063	100. 0
Admi ni strator	190	4. 4	184	5. 7	6	0.6
Clerical	158	3.7	112	3.5	46	4.3
R. N.	142	3.3	94	2.9	48	4.5
L. P. N.	465	10.9	332	10. 3	133	12.5
Aide, Orderly	1, 956	45.7	1, 516	47. 1	440	41.4
Maid, Housekeeper	294	6. 9	219	6.8	75	7.1
Laundry Worker	64	1.5	48	1.5	16	1.5
Dietitian (ADA)	54	1.3	23	0.7	31	2.9
Food Service Supervisor	85	2.0	74	2.3	11	1.0
Cook, Other Food Worker	531	12.4	349	10.8	182	17. 1
Physical Therapist	17	0.4	3	0. 1	14	1.3
Pharmacist	13	0.3	1	0.0	12	1.1
0ther	311	7.3	262	8. 1	49	4.6

 $\label{localize} \mbox{ Table L}$ Licensed Bed Capacity and Beds Set Up and Staffed for Personal Care Homes as of December 31, 2006

Personal Care Home	County	Li censed Beds	Beds Set Up and Staffed
rersonar oure none	councy	Deus	unu Beulleu
Total		5, 054	4, 515
A Connected Heart	Harri son	8	16
Alden Pointe	Lamar	45	37
Aldersgate Personal Care	Lauderdal e	58	42
Alexander Milne Home for Women	Jones	56	50
Alpha Personal Care Home	Harri son	14	14
Alpha/Omega Personal Care Home	Hi nds	13	13
Alternative Personal Care	Jackson	12	12
Arnold's Personal Care Home	Adams	15	15
Aston Court Retirement Community	Pi ke	50	20
Atwood Personal Care Home #1	Attala	9	9
Atwood Personal Care Home #2	Attala	31	31
Autumn Light	Hi nds	23	23
Avonlea Assisted Living	Lee	72	69
Azalea Gardens Assisted Living	Lafayette	80	80
Bar-Sel Personal Care Home	Marion	11	10
Bee Hive Homes of Forest	Scott	12	12
Bee Hive Homes of Newton	Newton	12	6
Bee Hive Homes of Philadelphia	Neshoba	12	12
Belmont Gardens Personal Care	Warren	32	24
Belmont Place	Warren	11	10
Benndale Personal Care	George	11	11
Brandon Court	Ranki n	6	6
Briar Hill Rest Home	Ranki n	2	2
Brooksville Assisted Living Home	Noxubee	10	7
Brookwood Villa	Wayne	24	12
Bruce Nursing Center	Cal houn	20	20
Bryants Residental Care Facility	Simpson	21	21
Camelia Estates	Pi ke	48	48
Campbell's Personal Care Home	Hi nds	6	6
Cantrell's Personal Care Home	0kti bbeha	15	15
Carrington House	Ti shomi ngo	25	16
Casa De Lola	Jackson	15	14
Central Mississippi Personal Care Home	Hi nds	13	13
Central Mississippi Residential Center	Newton	48	48
Chapman Oaks	Harri son	15	13
Cherub's Personal Care Home	Lowndes	13	12
Christian Care Assisted Living	Madi son	31	31
Christopher's Personal Care Home	Marshall	46	46

Table L Continued

Licensed Bed Capacity and Beds Set Up and Staffed for Personal Care Homes as of December 31, 2006

Danganal Cana Hama	Country	Li censed	Beds Set Up
Personal Care Home	County	Beds	and Staffed
Church Street Personal Care Home of Ecru	Pontotoc	40	40
Church Street Personal Care Home	Pontotoc	14	14
Cleveland Personal Care Community	Bolivar	95	75
Clifton Street Assisted Living	Hi nds	36	36
Collegeview Personal Care Home	Lowndes	6	6
ComfortCare Assisted Living Facility	Jones	12	12
Community Residential Home	Perry	12	12
Community Welfare & Health Center	Hi nds	14	14
Cornerstone Personal Care Home	Bolivar	16	16
Cottonwood Manor	Jones	24	19
Country Comfort Personal Care Home	Forrest	16	16
Country Cottage Corinth	Alcorn	29	28
Country Meadow Personal Care Home	Leflore	12	4
Country Wood Plantation	Itawamba	32	14
Covington Ridge	Covington	36	24
Dogwood Plantation of Corinth	Alcorn	40	32
Dogwood Plantation of Fulton	Itawamba	32	30
Dogwood Plantation of New Albany	Uni on	24	20
Eldercare Personal Care Home	Hi nds	11	11
Elderly Care Center	Noxubee	15	14
Erie Street Personal Care Home	Hi nds	11	11
Fairfield of Batesville	Panol a	54	51
Flowers Glen Personal Care	Coahoma	36	35
Fondern's Personal Care Home	Clay	7	7
Friend's Personal Care Home	Perry	10	10
Garden Suites Assisted Living	Monroe	22	19
Gena's Four Seasons Personal Care Home	Hi nds	8	8
Golden LivingCenter Ripley Personal Care	Ti ppah	10	10
Golden Meadow	Clarke	20	17
Graceland of Grenada	Grenada	38	35
Graceland of Grenada North	Grenada	20	18
Green Oak Manor	Uni on	12	10
Hartford Place	Forrest	20	19
Haven Hall Healthcare Center	Lincoln	15	15
Heritage House Assisted Living	Warren	41	41
Heritage House of Castlewoods	Ranki n	110	90
Heritage Manor	Lawrence	12	12
Hermitage Gardens of Oxford	Lafayette	64	48
Hermitage Gardens of Southaven	DeSoto	65	65
Homeplace of Columbus	Lowndes	62	62

Table L Continued

Licensed Bed Capacity and Beds Set Up and Staffed for Personal Care Homes as of December 31, 2006

D. I.G. W	G .	Li censed	Beds Set Up
Personal Care Home	County	Beds	and Staffed
Homeplace of Saltillo	Lee	72	51
Hope Personal Care Home	Hi nds	18	18
Indywood	Sunflower	29	27
Indywood Estate	Bolivar	38	38
Indywood Glen	Leflore	62	62
Izora's Personal Care Home	Hi nds	12	12
JRS & J Adult Care Center	Winston	16	16
La Dora Acres	Simpson	12	10
La Estella Leon Home	Madi son	5	5
Lakeside Village Residential Living	Winston	15	14
Lakeview Nursing Center Personal Care Home	Harrison	10	10
Langford's Magnolia Personal Care Home	Chi ckasaw	24	17
Lawrence County Personal Care Home	Lawrence	10	10
Lawson Personal Care Home	Bolivar	13	13
Loyalton of Biloxi	Harri son	105	81
Loyalton of Hattiesburg	Forrest	90	83
Magnolia Gardens Assisted Living	Jones	40	35
Magnolia Gardens of Greenville	W ashi ngton	48	48
Magnolia House	Adams	46	46
Magnolia Manor	Scott	15	11
Magnolia Manor at Tupelo	Lee	50	35
Magnolia Personal Care	Pearl River	60	47
Magnolia Place	Lamar	18	14
Magnolia Place of New Albany	Uni on	50	38
Magnolia Regional Residential Living	Newton	27	27
McAllisters Personal Care Home	Hi nds	11	11
McCoy Personal Care Home	Lauderdal e	15	15
Mi mosa Homes	Newton	7	7
Miss Bernice's House	Holmes	16	16
Mitchell Center Personal Care	Lee	60	52
Mom & Daughter Personal Care Home	Hi nds	13	13
Monroe County Rest Home	Monroe	12	12
Myles Retreat Home Golden Age	Hi nds	43	43
Neshoba County Nursing Home	Neshoba	22	22
New Beginning Personal Care Home	Jackson	11	13
New Country Living Personal Care Home	Pearl River	14	14
New Dawn Retirement Center	Lincoln	8	8
North Grove Personal Care Home	Hi nds	34	34
Northview Care Center	Jones	54	32
O'Brian's Personal Care Home	0kti bbeha	22	22

Table L Continued

Licensed Bed Capacity and Beds Set Up and Staffed for Personal Care Homes as of December 31, 2006

Personal Care Home	County	Li censed Beds	Beds Set Up and Staffed
	D 11	4.4	4.4
O'McDougle Love & Care Home	Ranki n	11	11
Oaktree Plantation	Monroe	43	41
Old Ladies Home Association	Madison	20	20
Olive Grove Terrace	DeSoto	36	32
Our Place Personal Care Home	Pearl River	12	11
Paradise Haven	Hinds	6	6
Parker's Personal Care Home	Hi nds	16	16
Peach Tree Village	Ranki n	71	71
Phillips Personal Care Home	Itawamba	14	14
Pine Meadow Alzheimer Special	Forrest	56	56
Pine View Health Care Center	Wayne	3	3
Pope Personal Care Home	Hi nds	6	6
Ramsey Springs Village	George	24	24
Ramsey's Personal Care Home	Hi nds	12	10
Rebekah's House	Harri son	8	8
Ridgeland Point	Madi son	100	87
Riggs Manor Retirement Community	Hi nds	56	42
Riverbirch Residence	Lee	30	30
Rosewood Residence	Lee	75	69
Ruleville Nursing & Rehab Center	Sunflower	11	11
Samaritan Garden	Lee	32	30
Seasons	Madi son	10	0
Serenity Personal Care Home	Lincoln	9	9
Shady Oaks Home for the Elderly	Lincoln	13	12
Shady Oaks of Carriere	Pearl River	11	11
Silvercrest Personal Care	George	9	8
Silverleaf Manor	Lauderdal e	80	57
Smith Manor	George	14	14
Southern Living	Wayne	30	25
Southern Magnolia Estates I	Ti shomi ngo	37	37
Southern Magnolia Estates II	Ti shomi ngo	18	18
Southern Magnolia Estates II Belmont Golden	Ti shomi ngo	31	25
Southern Pines Personal Care	Pearl River	20	20
St. Catherine's Village Campbell Cove	Madi son	36	36
St. Catherine's Village Marian Hall	Madi son	60	60
St. David's Personal Care Home	Hi nds	8	8
Stone County Nursing & Rehab	Stone	1	1
Strickland's Personal Care Home	Hi nds	6	6
Summerland Manor	Jasper	48	48
T S Personal Care Home	Hi nds	10	10

Table L Continued

Licensed Bed Capacity and Beds Set Up and Staffed for Personal Care Homes as of December 31, 2006

		Li censed	Beds Set Up
Personal Care Home	County	Beds	and Staffed
	-		
The Arrington	Lowndes	70	56
The Gardens	Jackson	52	46
The Grove	Mari on	8	8
The HomePlace of Nettleton	Lee	7	7
The Landmark Community	Prentiss	40	40
The Orchard Personal Care Home	Madi son	61	56
The Sunshine Inn	Uni on	20	15
Trace Point Assisted Living	Hi nds	88	67
Trinity Place Personal Care	Lowndes	62	53
Vickers Personal Care Home	Webster	13	13
Vickers Personal Care Home	0kti bbeha	18	18
Waverly Care Home	Clay	21	21
Wellington Place	Washi ngton	55	52
Wesley Meadows Retirement Community	DeSoto	30	30
Willard F. Bond Home	Madi son	40	32
Willie Banks Center	George	10	10
Windham House of Hattiesburg	Lamar	13	12
Woodland Court	Newton	24	24
Woodland Village Nursing Center	Hancock	2	2
Yalobusha County Assisted Living Facility	Yal obusha	2	2

Table LI
2006 Personal Care Home Licensed Beds, Occupancy Rates and Average Daily Census

Personal Care Home	Li censed Beds	Occupancy Rate	ADC
Total	5, 054	77. 32	3, 408. 85
Adams County	61	85. 30	53. 07
Arnold's Personal Care Home	15	81.94	12. 29
Magnolia House	46	88. 65	40. 78
Alcorn County	69	83.84	52.44
Country Cottage Corinth	29	96. 55	28.00
Dogwood Plantation of Corinth	40	71. 10	24. 44
Attala County	40	78. 78	36. 18
Atwood Personal Care Home #1	9	57. 56	5. 18
Atwood Personal Care Home #2	31	100.00	31.00
Bolivar County	162	83. 42	127. 52
Cleveland Personal Care Community	95	71.45	67.88
Cornerstone Personal Care Home	16	68. 20	10. 91
Indywood Estate	38	94.02	35. 73
Lawson Personal Care Home	13	100.00	13.00
Calhoun County			
Bruce Nursing Center	20	76.89	15. 38
Chi ckasaw County			
Langford's Magnolia Personal Care Home	24	53.08	12.74
Clarke County			
Golden Meadow	20	86.68	17.34
Clay County	28	85. 12	21. 75
Fondern's Personal Care Home	7	100.00	7. 00
Waverly Care Home	21	70. 24	14.75
Coahoma County			
Flowers Glen Personal Care	36	65.30	23. 51
Covington County			
Covington Ridge	36	72.72	26. 18

Table LI Continued

2006 Personal Care Home Licensed Beds, Occupancy Rates and Average Daily Census

	Li censed	Occupancy	
Personal Care Home	Beds	Rate	ADC
DeSoto County	131	87. 75	83. 03
Hermitage Gardens of Southaven	65	86. 81	56. 42
Olive Grove Terrace	36	N/A	N/A
Wesley Meadows Retirement Community	30	88.68	26. 61
Forrest County	182	82. 41	116. 08
Country Comfort Personal Care Home	16	N/A	N/A
Hartford Place	20	83.96	16.79
Loyalton of Hattiesburg	90	87. 52	56.85
Pine Meadow Alzheimer Special Care Center	56	75. 78	42.44
George County	68	82. 09	45. 56
Benndale Personal Care	11	81. 22	8. 94
Ramsey Springs Village	24	62. 50	15. 00
Silvercrest Personal Care	9	84. 63	7. 62
Smith Manor	14	100.00	14.00
Willie Banks Center	10	N/A	N/A
Grenada County	58	84. 83	49. 17
Graceland of Grenada	38	84.66	32. 17
Graceland of Grenada North	20	85. 00	17. 00
Hancock County			
Woodland Village Nursing Center	2	N/A	N/A
Harrison County	160	59. 29	77. 02
Alpha Personal Care Home	14	38. 20	5.35
Chapman Oaks	15	72.84	10.93
A Connected Heart	8	87.88	7.03
Lakeview Nursing Center Personal Care Home	10	51. 26	5. 13
Loyalton of Biloxi	105	46. 27	48. 58
Rebekah's House	8	N/A	N/A
Hinds County	474	78. 43	195. 01
Alpha/Omega Personal Care Home	13	100.00	13.00
Autumn Light	23	81. 20	18.68
Campbell's Personal Care Home	6	100.00	6.00
Central Mississippi Personal Care Home	13	100.00	13.00
Clifton Street Assisted Living	36	N/A	N/A
Community Welfare & Health Center	14	N/A	N/A

Table LI Continued

2006 Personal Care Home Licensed Beds, Occupancy Rates and Average Daily Census

	Li censed	Occupancy	
Personal Care Home	Beds	Rate	ADC
Eldercare Personal Care Home	11	88. 42	9.73
Erie Street Personal Care Home	11	N/A	N/A
Gena's Four Seasons Personal Care Home	8	88. 25	7.06
Hope Personal Care Home	18	97. 56	17. 56
Izora's Personal Care Home	12	50.00	6.00
McAllisters Personal Care Home	11	N/A	N/A
Mom & Daughter Personal Care Home	13	N/A	N/A
Myles Retreat Home Golden Age	43	11. 56	4.97
North Grove Personal Care Home	34	90.65	30. 82
Paradise Haven	6	N/A	N/A
Parker's Personal Care Home	16	93.75	15.00
Pope Personal Care Home	6	97.63	5.86
Ramsey's Personal Care Home	12	49.89	5. 99
Riggs Manor Retirement Community	56	74. 25	30. 58
St. David's Personal Care Home	8	N/A	N/A
Strickland's Personal Care Home	6	60. 50	3.63
T S Personal Care Home	10	71. 26	7. 13
Trace Point Assisted Living	88	N/A	N/A
8			
Holmes County			
Miss Bernice's House	16	40.84	6. 53
Itawamba County	78	56.60	48. 90
Country Wood Plantation	32	48. 96	15.67
Dogwood Plantation of Fulton	32	90.62	29.00
Phillips Personal Care Home	14	30. 22	4. 23
1			
Jackson County	90	78. 43	58. 45
Alternative Personal Care	12	100.00	12.00
Casa De Lola	15	59. 32	8. 90
The Gardens	52	75. 97	37. 55
New Beginning Personal Care Home	11	N/A	N/A
0 0			
Jasper County			
Summerland Manor	48	33. 25	15.96

Table LI Continued

2006 Personal Care Home Licensed Beds, Occupancy Rates and Average Daily Census

	Li censed	0ccupancy	
Personal Care Home	Beds	Rate	ADC
Jones County	186	64.67	131. 24
Alexander Milne Home for Women	56	89. 49	50. 11
ComfortCare Assisted Living Facility	12	28.68	3.44
Cottonwood Manor	24	65.00	15.60
Magnolia Gardens Assisted Living	40	89. 36	34.64
Northview Care Center	54	50.84	27. 45
Lafayette County	144	68. 70	96. 31
Azalea Gardens Assisted Living	80	52.30	41.84
Hermitage Gardens of Oxford	64	85. 11	54. 47
Lamar County	76	80. 88	59. 18
Alden Pointe	45	73. 52	33. 08
Magnolia Place	18	82. 25	14. 81
Windham House of Hattiesburg	13	86. 87	11. 29
Lauderdale County	153	76. 41	110. 48
Aldersgate Personal Care	58	76. 41 76. 97	45. 02
McCoy Personal Care Home	15	86.67	13. 00
Silverleaf Manor	80	65. 58	52. 46
ZIIVOIIOMI MAMOI		00.00	021 10
Lawrence County	22	67.57	7.83
Heritage Manor	12	53.65	6.44
Lawrence County Personal Care Home	10	13.92	1. 39
Lee County	398	75. 08	287. 97
Avonlea Assisted Living	72	89.86	64.70
Homeplace of Saltillo	72	56. 16	40. 43
The HomePlace of Nettleton	7	N/A	N/A
Magnolia Manor at Tupelo	50	41. 29	20.64
Mitchell Center Personal Care	60	78.75	47. 25
Riverbirch Residence	30	97.99	29. 40
Rosewood Residence	75	74. 12	55. 59
Samaritan Garden	32	87.37	29. 96
Leflore County	74	67. 05	63. 33
Country Meadow Personal Care Home	12	39.63	4. 76
Indywood Glen	62	94. 47	58. 57

Table LI Continued

2006 Personal Care Home Licensed Beds, Occupancy Rates and Average Daily Census

	Licensed	Occupancy	
Personal Care Home	Beds	Rate	ADC
Lincoln County	45	54.40	24.02
Haven Hall Healthcare Center	15	65.04	9.76
New Dawn Retirement Center	8	62.77	5.02
Serenity Personal Care Home	9	60. 97	5.49
Shady Oaks Home for the Elderly	13	28.83	3.75
Lowndes County	213	77. 08	157. 87
The Arrington	70	68. 09	43. 82
Cherub's Personal Care Home	13	78. 67	10. 23
Collegeview Personal Care Home	6	78. 63	4. 72
Homeplace of Columbus	62	77. 24	47. 89
Trinity Place Personal Care	62	82.78	51. 21
Madison County	363	82. 50	289. 77
Christian Care Assisted Living	31	65. 87	20. 42
Willard F. Bond Home	40	57. 79	23. 18
La Estella Leon Home	5	N/A	N/A
Old Ladies Home Association	20	94. 36	18. 87
The Orchard Personal Care Home	61	86. 46	52. 73
Ridgeland Point	100	85. 55	85. 55
St. Catherine's Village Campbell Cove	36	97. 85	35. 23
St. Catherine's Village Marian	60	89.65	53. 79
Seasons	10	N/A	N/A
Scasons	10	14/ 11	14/ 71
Marion County	19	72.73	8.0
Bar-Sel Personal Care Home	11	72.73	8.0
The Grove	8	N/A	N/A
Marshall County	40	07 00	07 70
Christopher's Personal Care Home	46	85. 90	35. 52
Monroe County	77	79. 32	59. 85
Garden Suites Assisted Living	22	67.88	14. 93
Monroe County Rest Home	12	91.00	10. 92
Oaktree Plantation	43	79.07	34.00
Neshoba County	34	70. 42	21. 97
Bee Hive Homes of Philadelphia	12	90. 18	10. 82
Neshoba County Nursing Home	22	50.66	11. 15

Table LI Continued

2006 Personal Care Home Licensed Beds, Occupancy Rates and Average Daily Census

Personal Care Home	Li censed Beds	Occupancy Rate	ADC
Newton County	118	66. 45	79. 39
Bee Hive Homes of Newton	12	38.77	4. 65
Central Miss Residential Center	48	77. 08	37.00
Magnolia Regional Residential Home	27	58. 27	15. 73
Mimosa Homes	7	N/A	N/A
Woodland Court	24	91.69	22.01
Noxubee County	25	78. 04	20. 32
Brooksville Assisted Living Home	10	61.86	6. 19
Elderly Care Center	15	94. 23	14. 13
Okti bbeha County	55	76. 58	27. 40
Cantrell's Personal Care Home	15	90.00	13. 50
O'Brian's Personal Care Home	22	63. 16	13.90
Vickers Personal Care Home	18	N/A	N/A
Panola County			
Fairfield of Batesville	54	90.74	49. 10
Pearl River County	117	73. 19	78.63
Magnolia Personal Care	60	77.42	46. 45
New Country Living Personal Care Home	14	63. 50	8.89
Our Place Personal Care Home	12	88. 47	10.62
Shady Oaks of Carriere	11	N/A	N/A
Southern Pines Personal Care	20	63. 37	12.67
Perry County	22	100.00	22.00
Community Residential Home	12	100.00	12.00
Friend's Personal Care Home	10	100.00	10.00
Pike County	98	61. 98	60. 35
Aston Court Retirement Community	50	42.03	21.02
Camelia Estates	48	81.94	39. 33
Pontotoc County	54	N/A	N/A
Church Street Personal Care Home	14	N/A	N/A
Church Street Personal Care Home of Ecru	40	N/A	N/A
Prentiss County			
The Landmark Community	40	62. 91	25. 16

Table LI Continued

2006 Personal Care Home Licensed Beds, Occupancy Rates and Average Daily Census

	Li censed	0ccupancy	
Personal Care Home	Beds	Rate	ADC
Rankin County	200	87. 83	159. 28
Brandon Court	6	97. 08	5. 82
Briar Hill Rest Home	2	90.00	1. 80
Heritage House of Castlewoods	110	89. 89	98. 88
0' McDougle Love & Care Home	11	N/A	N/A
Peach Tree Village	71	74. 34	52. 78
8			
Scott County	27	76. 56	19. 39
Bee Hive Homes of Forest	12	95.48	11.46
Magnolia Manor	15	57.63	7. 93
Sinnan County	33	01 96	10 16
Simpson County Property Residental Cons Essility	33 21	91. 26 91. 26	19. 16 19. 16
Bryants Residental Care Facility La Dora Acres	12	91. 26 N/A	19. 16 N/A
La Dola Actes	12	N/A	IV/ A
Stone County			
Stone County Nursing & Rehab	1	N/A	N/A
8			
Sunflower County	40	53. 22	28. 48
Indywood	29	94.44	27. 16
Ruleville Nursing & Rehab Center	11	12.00	1. 32
Tippah County			
Golden LivingCenter Ripley Personal Care	10	63. 37	6. 34
Ti shomingo County	111	93.66	100. 73
Carrington House	25	88.00	22.00
Southern Magnolia Estates I	37	98.69	35. 78
Southern Magnolia Estates II	18	99. 36	17. 88
Southern Magnolia Estates II Belmont Golden	31	88.61	25.07
Union County	106	70. 99	77. 56
Dogwood Plantation of New Albany	24	72.73	17. 18
Green Oak Manor	12	59.82	7. 18
Magnolia Place of New Albany	50	76. 41	38. 20
The Sunshine Inn	20	75.00	15.00

Table LI Continued

2006 Personal Care Home Licensed Beds, Occupancy Rates and Average Daily Census

	Li censed	Occupancy	
Personal Care Home	Beds	Rate	ADC
Warren County	84	83. 19	69. 29
Belmont Gardens Personal Care	32	81. 28	24. 61
Belmont Place	11	81.07	8. 92
Heritage House Assisted Living	41	87. 23	35. 76
Washington County	103	74.06	74. 68
Magnolia Gardens of Greenville	48	97.08	46.60
Wellington Place	55	51.05	28. 08
Wayne County	57	62.44	34. 16
Brookwood Villa	24	51. 87	12. 45
Pine View Health Care Center	3	N/A	N/A
Southern Living	30	72.37	21.71
Webster County			
Vickers Personal Care Home	13	N/A	N/A
Winston County	31	68. 04	20. 27
JRS & J Adult Care Center	16	41. 28	6. 05
Lakeside Village Residential Living	15	94. 79	14. 22
Yal obusha			
Yalobusha County Assisted Living Facility	2	100.00	2.00

Table LII

Personal Care Home Bed Count by County and Type of Accommodation as of December 31, 2006

	Total				
	Li censed	Beds Set Up			
County	Beds	And Staffed	Private	Semi-Private	Ward
Total	5, 054	4, 515	3, 023	1, 138	354
Adams	61	61	49	12	0
Alcorn	69	60	44	16	0
Attala	40	40	33	6	1
Bolivar	162	142	120	6	16
Cal houn	20	20	14	6	0
Chi ckasaw	24	17	15	2	0
Clarke	20	17	11	6	0
Clay	28	28	20	8	0
Coahoma	36	35	33	2	0
Covington	36	24	24	0	0
DeSoto	131	127	105	22	0
Forrest	182	174	104	70	0
George	68	67	35	32	0
Grenada	58	53	47	6	0
Hancock	2	2	0	2	0
Harri son	160	142	79	54	9
Hi nds	474	437	125	196	116
Holmes	16	16	2	14	0
Itawamba	78	58	40	12	6
Jackson	90	85	45	28	12
Jasper	48	48	48	0	0
Jones	186	148	70	34	44
Lafayette	144	128	124	4	0
Lamar	76	63	57	6	0
Lauderdal e	153	114	87	12	15
Lawrence	22	22	8	8	6
Lee	398	343	216	102	25
Leflore	74	66	66	0	0
Lincoln	45	44	12	32	0
Lowndes	213	189	165	24	0
Madi son	363	327	248	48	31
Marion	19	18	4	14	0
Marshall	46	46	30	16	0
Monroe	77	72	62	10	0
Neshoba	34	34	12	22	0
Newton	118	112	13	88	11
Noxubee	25	21	17	4	0

Table LII

Personal Care Home Bed Count by County and Type of Accommodation as of December 31, 2006

<u>County</u>	Total Licensed Beds	Beds Set Up And Staffed	Private	Semi-Private	Ward
0kti bbeha	55	55	55	0	0
Panol a	54	51	51	0	0
Pearl River	117	103	50	50	3
Perry	22	22	0	6	16
Pi ke	98	68	68	0	0
Pontotoc	54	54	28	26	0
Prentiss	40	40	40	0	0
Ranki n	200	180	130	50	0
Scott	27	23	13	6	4
Simpson	33	31	10	0	21
Stone	1	1	1	0	0
Sunflower	40	38	28	10	0
Ti ppah	10	10	0	10	0
Ti shomi ngo	111	96	91	4	1
Union	106	83	59	20	4
Warren	84	75	64	4	7
Washington	103	100	100	0	0
Wayne	57	40	26	8	6
Webster	13	13	5	8	0
Winston	31	30	18	12	0
Yal obusha	2	2	2	0	0

Table LIII

Personal Care Home Bed Count and Percentage Distribution
By Type of Accommodation as of December 31, 2006

	Total	Percent
Licensed Bed Capacity	5, 054	100. 0
Total Beds Set Up	4, 515	89. 4
Private	3, 023	67. 0
Semi-Private	1, 138	25. 2
Ward	354	7.8

Table LIV

Personal Care Homes by Bed Size as of December 31, 2006

	Total	Percent
Total	178	100. 0
< 15	70	39. 3
15 to 29	41	23. 0
30 to 44	27	15. 2
45 to 59	18	10.1
>= 60	22	12.3

Table LV

Personal Care Homes by Bed Size and County as of December 31, 2006

	Under 15	15 to 29	30 to 44	45 to 59	60 & UP	<u>Total</u>
Total	70	41	27	18	22	178
Adams	0	1	0	1	0	2
Alcorn	0	1	1	0	0	2
Attala	1	0	1	0	0	2
Bolivar	1	1	1	0	1	4
Cal houn	0	1	0	0	0	1
Chi ckasaw	0	1	0	0	0	1
Clarke	0	1	0	0	0	1
Clay	1	1	0	0	0	2
Coahoma	0	0	1	0	0	1
Covington	0	0	1	0	0	1
DeSoto	0	0	2	0	1	3
Forrest	0	2	0	1	1	4
George	4	1	0	0	0	5
Grenada	0	1	1	0	0	2
Hancock	1	0	0	0	0	1
Harri son	4	1	0	0	1	6
Hi nds	16	3	3	1	1	24
Holmes	0	1	0	0	0	1
Itawamba	1	0	2	0	0	3
Jackson	2	1	0	1	0	4
Jasper	0	0	0	1	0	1
Jones	1	1	1	2	0	5
Lafayette	0	0	0	0	2	2
Lamar	1	1	0	1	0	3
Lauderdale	0	1	0	1	1	3
Lawrence	2	0	0	0	0	2
Lee	1	0	2	1	4	8
Leflore	1	0	0	0	1	2
Lincoln	3	1	0	0	0	4
Lowndes	2	0	0	0	3	5
Madi son	2	1	3	0	3	9
Marion	2	0	0	0	0	2
Marshall	0	0	0	1	0	1
Monroe	1	1	1	0	0	3
Neshoba	1	1	0	0	0	2
Newton	2	2	0	1	0	5
Noxubee	1	1	0	0	0	2
0kti bbeha	0	3	0	0	0	3
Panol a	0	0	0	1	0	1

Table LV Continued

Personal Care Homes by Bed Size and County as of December 31, 2006

	Under 15	15 to 29	30 to 44	45 to 59	60 & UP	<u>Total</u>
Pearl River	3	1	0	0	1	5
Perry	2	0	0	0	0	2
Pike	0	0	0	2	0	2
Pontotoc	1	0	1	0	0	2
Prentiss	0	0	1	0	0	1
Ranki n	3	0	0	0	2	5
Scott	1	1	0	0	0	2
Simpson	1	1	0	0	0	2
Stone	1	0	0	0	0	1
Sunflower	1	1	0	0	0	2
Ti ppah	1	0	0	0	0	1
Ti shomi ngo	0	2	2	0	0	4
Uni on	1	2	0	1	0	4
Warren	1	0	2	0	0	3
Washington	0	0	0	2	0	2
Wayne	1	1	1	0	0	3
Webster	1	0	0	0	0	1
Winston	0	2	0	0	0	2
Yal obusha	1	0	0	0	0	1

Table LVI

Patients Served During 2006 in Personal Care Homes
by Age Group and Sex

Age	Total	Percent
Total	5, 791	100. 0
<18	0	0.0
18-44	238	4. 1
45-64	455	7. 9
65-74	479	8.3
75-84	1, 906	32. 9
>=85	2, 713	46.8
Total	5, 791	100. 0
Male	1,637	28.3
Female	4, 154	71.7

Table LVII

Number of Personal Care Home Patients by Sex in 2006

	Total	Male	<u>Female</u>
Total Patients December 31, 2005	3, 725	980	2, 745
New Admissions 2006	2,066	657	1, 409
Live Discharges 2006	1, 461	449	1, 012
Deaths	438	133	305
Total Patients December 31, 2006	3, 892	1, 055	2, 837

Table LVIII

Ambulation Status of Patients in Personal Care Homes as of December 31, 2006 and Total Days of Patient Care

	Total	Percent
Total Patients	3, 892	100. 0
Ambulant Patients	3, 720	95.6
Non-Ambulant Patients	172	4.4
Total Patient Days	1, 240, 638	

Table LIX
2006 Personal Care Home Admissions

	Total	Percent
Total	2, 066	100.0
Hospital	438	21. 2
Another Nursing Home	285	13.8
Own or Relative's Home	1, 114	53.9
Other	229	11.1

Table LX
2006 Personal Care Home Admissions by Fee Source

	Total	Percent
Total	2, 066	100. 0
Medi care	0	0.0
Medi cai d	0	0.0
Patients and/or Relataives	1, 988	96. 2
VA Sponsored	3	0. 1
Welfare Only	1	0.0
Welfare and Other Sources	0	0.0
All Other Sources	74	3.6

Table LXI

Disposition of Patients Discharged from Personal Care Homes During 2006

	Total	Percent
Total	1,899	100. 0
Deaths	438	23. 1
Live Discharges	1, 461	76.9
Returned to Own or Relatives Home	413	28.3
Transferred to Hospital	420	28. 7
Transferred to Another Nursing Home	490	33. 5
All Others	138	9. 4

Table LXII
Selected 2006 Personal Care Home Data

		Total	Total
	Patient Days	Admi ssi ons	Patients Served
Total	1, 240, 638	2, 066	5, 791
Adams	19, 370	19	76
Alcorn	20, 600	44	99
Attala	13, 387	17	55
Bolivar	46, 545	76	198
Calhoun	6, 561	5	23
Chi ckasaw	4, 650	6	21
Clarke	6, 328	4	21
Clay	7, 939	6	29
Coahoma	8, 581	19	45
Covington	9, 556	5	34
DeSoto	30, 306	53	164
Forrest	50, 370	89	255
George	16, 709	23	84
Grenada	17, 948	24	72
Hancock	0	0	0
Harri son	28, 109	143	184
Hi nds	71, 174	158	496
Holmes	2, 385	8	23
Itawamba	17, 847	20	71
Jackson	21, 333	53	125
Jasper	2, 538	19	19
Jones	38, 534	54	182
Lafayette	35, 152	40	132
Lamar	21, 604	44	102
Lauderdale	40, 327	65	174
Lawrence	2, 858	12	18
Lee	102, 481	168	455
Leflore	23, 115	21	79
Lincoln	8, 765	23	43
Lowndes	57, 660	77	248
Madi son	105, 744	189	480
Marion	2, 920	0	9
Marshall	14, 423	18	56
Monroe	21, 847	17	80
Neshoba	8, 018	10	32
Newton	28, 270	82	163
Noxubee	7, 417	2	23
0kti bbeha	10,000	16	68
Panol a	17, 885	28	79

Table LXII Continued

Selected 2006 Personal Care Home Data

	D D	Total	Total
	Patient Days	Admi ssi ons	Patients Served
Pearl River	28, 700	67	166
Perry	8, 030	18	42
Pike	22, 027	37	95
Pontotoc	0	11	48
Prentiss	9, 185	7	33
Rankin	58, 138	68	230
Scott	7, 076	9	28
Simpson	6,995	12	43
Stone	0	0	0
Sunflower	10, 394	15	43
Ti ppah	2, 313	5	12
Ti shomi ngo	36, 768	38	125
Uni on	28, 410	33	109
Warren	25, 290	28	82
Washington	27, 256	30	114
Wayne	12, 469	10	50
Webster	0	11	20
Winston	7, 601	10	32
Yal obusha	730	0	2

Appendix A

INSTRUCTIONS FOR PREPARATION

0F

ANNUAL REPORT FOR INSTITUTION FOR THE AGED OR INFIRM

PAGE 1

The information to be entered on Page 1 is mostly self-explanatory with the possible exception of the section regarding "Number of employees as of December 31, 2006." Only those workers who are employees of the institution and are paid by the institution should be shown. A full-time employee is one who works approximately forty (40) hours per week in the institution. Aconsultant should be counted as part-time.

In reporting the number of employees for the distinct parts - report only those employees that staff the distinct part.

PAGE 2

SECTION A. Number of patients by race and sex.

- Line 1. Enter number of patients in the facility at midnight on date shown. Enter race and sex in appropriate column. The entries on Line 1 must correspond with Line 5 of the 2005 report.
- Line 2. Enter number of patients admitted during the year by race and sex. It is possible that a person might have been admitted more than one time during the year.
- Line 3. Enter live discharges by race and sex.
- Line 4. Enter number of patients by race and sex who died in the facility.
- Line 5. Enter the number of patients by race and sex who were in the facility at midnight on date shown. The figures shown on Line 5 must equal the total of Lines 3 and 4 subtracted from the total of Lines 1 and 2. These figures must check both horizontally and vertically.
- SECTION B. Source of fees at the time of admission for all patients admitted in 2006.

The source of fees for patients in 2006 will be the admissions in Section A, Line 2. Enter source of fees for payment at the time of admission. The total shown in Section B, Line 8, must be identical to the total shown in Section A, Line 2. Do not make any entry on Line 7 that will apply in Lines 1 through 6. Explain any entry on line 7 in "Remarks/Comments" section below.

SECTION C. Place from which patients were admitted in 2006.

Enter number of patients admitted from each of the places shown. Do not make any entry on Line 4 that will apply in Lines 1 through 3. Explain any entry on Line 4 in "Remarks/Comments" section below.

SECTION D. Number of patients served by age group during 2006

Show all patients served during the calendar year of 2006 in the appropriate age and sex group. This will be the same number of patients shown in Section A, Lines 1 and 2. Line 7 must equal the total of Lines 1 and 2 in Section A.

SECTION E. Total days of patient care rendered by facility during 2006.

Each day that a patient is in the facility is considered a patient day. Section E is the total of days for all patients served during the day.

SECTION F. Ambulation status of patients in the facility on December 31, 2006.

Note that Section F asks for ambulation status on one particular day, December 31, 2006. The total on Line 3 must be the same as the total on Line 5, Section A.

SECTION G. Disposition of live discharges in 2006.

Enter number of patients who were discharged from the facility to each of the places shown. Explain any entry on Line 4 in "Remarks/Comments" section below. The total shown on Line 5 must be the same as shown on Line 3 in Section A.

Please keep a copy of the completed annual report for reference in completing next year's report.

2006 ANNUAL REPORT

STREET ADDRESS:					
CITY:	ZIP	COUNTY	TELEPHO	NE NO.	
NAME OF LICENSEE:				AX NO	
NAME OF ADMINISTRATOR	:				
Classification of Lic Ownership of Facility Medicare Certified Be	12/31/06 _	PublicPu	blic Leased _	Non-profitPi	ropri etary
Bed count-number of b (total number of beds					06
Number of rooms with				per of beds	
Number of rooms with			; Num	oer of beds	
Number of rooms with	3 beds on 12	2/31/06	; Num	per of beds	
Number of rooms with	4 beds on 12	2/31/06	; Num	per of beds	
Number of rooms with	(specify)	eus on 12/31/00_	; Nulli • Num	per of beds per of beds	
Other accommodations TOTAL NUMBER of beds	installed on	set up in all	rooms on 12/3	31/06	
which he or she funct nurse functions as an	administrat		ministrator li	ine and indicate who	
CATEGORY FULL-		should be counte	d as part-tim	FULL-TIME	
CATEGORY FULL-	TIME PART-1	TI ME	-		
CATEGORY FULL- ADM NI STRATOR(s)	TIME PART-1	TIME DIET	TITIAN (ADA)	FULL-TIME	
CATEGORY FULL- ADM NI STRATOR(s) CLERI CAL	TIME PART-1	TIME DIET FOOD	TITIAN (ADA) SERVICE SUPE	FULL-TIME RVISOR	
CATEGORY FULL- ADM NI STRATOR(s)	TIME PART-1	TIME DI ET FOOD COOK	TITIAN (ADA)	FULL-TIME RVI SOR ERS	
ADMI NI STRATOR(s) CLERI CAL R. N. 's L. P. N. 's AIDES & ORDERLIES	TIME PART-1	TIME DI ET FOOD COOK PHYS PHAR	TITIAN (ADA) SERVICE SUPE S & FOOD WORK ICAL THERAPIS	FULL-TIME RVI SOR ERS	
ADMINISTRATOR(s) CLERICAL R. N. 's L. P. N. 's AIDES & ORDERLIES HOUSEKEEPERS & MAIDS	TIME PART-1	TIME DI ET FOOD COOK PHYS PHAR OTHE	TITIAN (ADA) SERVICE SUPE S & FOOD WORK ICAL THERAPIS MACIST R WORKERS	FULL-TIME RVI SOR ERS	
ADMI NI STRATOR(s) CLERI CAL R. N. 's L. P. N. 's AIDES & ORDERLIES	TIME PART-1	TIME DI ET FOOD COOK PHYS PHAR OTHE	TITIAN (ADA) SERVICE SUPE S & FOOD WORK ICAL THERAPIS	FULL-TIME RVI SOR ERS	
ADM NI STRATOR(s) CLERI CAL R. N. 's L. P. N. 's AI DES & ORDERLI ES HOUSEKEEPERS & MAIDS LAUNDRY WORKERS	TIME PART-1	TIME DIET FOOD COOK PHYS PHAR OTHE TOTA y name, registra	TITIAN (ADA) SERVICE SUPEI S & FOOD WORKI ICAL THERAPIST C WORKERS L EMPLOYEES tion number a	FULL-TIME RVISOR ERS T and shift worked and	PART-TIME
CATEGORY FULL- ADMINISTRATOR(s) CLERICAL R. N. 's L. P. N. 's AIDES & ORDERLIES HOUSEKEEPERS & MAIDS LAUNDRY WORKERS List as of 12/31/06 A L. P. N. 's by name, lic	TIME PART-1	TIME DIET FOOD COOK PHYS PHAR OTHE TOTA y name, registra and shift worke	TITIAN (ADA) SERVICE SUPER S & FOOD WORK ICAL THERAPIST MACIST R WORKERS L EMPLOYEES tion number and d. List only	FULL-TIME RVISOR ERS T and shift worked and	PART-TIME
CATEGORY FULL- ADMINISTRATOR(s) CLERICAL R. N. 's L. P. N. 's AIDES & ORDERLIES HOUSEKEEPERS & MAIDS LAUNDRY WORKERS List as of 12/31/06 A L. P. N. 's by name, lic nurse NAME	TIME PART-1	TIME DIET FOOD COOK PHYS PHAR OTHE TOTA y name, registra and shift worke	TITIAN (ADA) SERVICE SUPER S & FOOD WORK ICAL THERAPIST MACIST R WORKERS L EMPLOYEES tion number and d. List only	FULL-TIME RVISOR ERS Ind shift worked and those who function	PART-TIME
CATEGORY FULL- ADMI NI STRATOR(s) CLERI CAL R. N. 's L. P. N. 's AIDES & ORDERLIES HOUSEKEEPERS & MAIDS LAUNDRY WORKERS List as of 12/31/06 A L. P. N. 's by name, lic nurse NAME	TIME PART-1	TIME DIET FOOD COOK PHYS PHAR OTHE TOTA y name, registra and shift worke	TITIAN (ADA) SERVICE SUPER S & FOOD WORK ICAL THERAPIST MACIST R WORKERS L EMPLOYEES tion number and d. List only	FULL-TIME RVISOR ERS Ind shift worked and those who function	PART-TIME
CATEGORY FULL- ADMI NI STRATOR(s) CLERI CAL R. N. 's L. P. N. 's AIDES & ORDERLIES HOUSEKEEPERS & MAIDS LAUNDRY WORKERS List as of 12/31/06 A L. P. N. 's by name, lic nurse NAME	TIME PART-1	TIME DIET FOOD COOK PHYS PHAR OTHE TOTA y name, registra and shift worke	TITIAN (ADA) SERVICE SUPER S & FOOD WORK ICAL THERAPIST MACIST R WORKERS L EMPLOYEES tion number and d. List only	FULL-TIME RVISOR ERS Ind shift worked and those who function	PART-TIME all as a

SEC	CTION A. NUMBER OF PATIENTS	BY RACE A	AND SEX WHITE	OTHER	BLACK	WHITE	OTHER
		MALES	MALES	MALES	FEMALES	FEMALES	FEMALES
1.	Total Patients 12/31/05						
2.	New admissions 2006						
۵. 3.	Live discharges 2006						
4.	Di ed						
5 .	TOTAL patients 12/31/06	<u> </u>					
SEC	TION B. SOURCE OF FEES AT	TIME OF		SECTION E.			
	AISSION FOR PATIENTS ADMITTED						
				TOTAL days	of patient	care rende	ered
1.	Medicare				y during 20		
2.				3	, ,		
3.	Patients and/or relatives						
4.	VA sponsored			SECTION F.	AMBULATI O	N STATUS O	F
5.	Welfare only			PATIENTS I	N HOME AS O	F 12/31/06	
6.	Welfare only			1. Ambula	ınt		
7.	Other (specify)			2. Non-ar	nbulant		
8.				3. TOTAL	patients 12	/31/06	
	Another nursing home Own or relative's home Other (specify)		1. 2. 3. 4. 5.	Returned to Transferred Transferred Other (spec	GPOSITION OF GCHARGES IN 2 O own or related to a hospital to another cify)	2006. ative's hon tal nursing h	ome
	TION D. NUMBER OF PATIENTS RING 2006 BY AGE GROUP:	SERVED					
1.	Under 18 years		5.	75 - 84 yea	ırs		
2.				85 years ar			
	45 - 64 years			TOTAL patie			_
4.				during 2006			
Pl€	nimum Rate \$po ease attach current rate scho marks:	er month: edule.			p	er month.	
т	soutific that the character is f			An Abr beer	a.C 1		
	certify that the above information						
νat	e,		51 gned				

Appendix B

Table I

Nursing Homes, Bed Count, Patient Census, Patients Served,
And New Admissions by Type of Nursing Home and Year
All as of December 31, 1961-2003

Item and Type of Institution	1961	1962	1963	1964	<u> 1965</u>
Counties with Institutions					
on December 31	36	36	39	39	39
Institutions on December 31:	96	97	102	99	93
Intensive Nursing Care	*	*	*	*	*
Skilled Nursing Care	*	*	*	*	*
Intermediate Nursing Care	*	*	*	*	*
Bed Count on December 31:	2, 626	2, 699	2, 797#	2, 811#	2, 853
Intensive Nursing Care	*	*	*	*	*
Skilled Nursing Care	*	*	*	*	*
Intermediate Nursing Care	*	*	*	*	*
Patients on December 31:	1, 958	2, 107	2, 221#	2, 349	2, 382
Intensive Nursing Care	*	*	*	*	*
Skilled Nursing Care	*	*	*	*	*
Intermediate Nursing Care	*	*	*	*	*
Patients Served during Year:	3, 702	4, 025	4, 063#	4, 259#	4, 234
Intensive Nursing Care	*	*	*	*	*
Skilled Nursing Care	*	*	*	*	*
Intermediate Nursing Care	*	*	*	*	*
New Admissions During Year:	2, 002	2, 081	1, 977#	2, 084#	1, 981
Intensive Nursing Care	*	*	*	*	*
Skilled Nursing Care	*	*	*	*	*
Intermediate Nursing Care	*	*	*	*	*

^{*} Institutions were not classified by type until 1966.

[#] Excludes beds or patients in one home for which no information was available.

Table I
1961-2003 Continued

Item and Type of Institution	1966	1967	1968	1969	1970
Counties with Institutions					
on December 31:	37	40	42	47	51
Institutions on December 31:	64	69	83	94	104
Intensive Nursing Care	2	2	2	3	2
Skilled Nursing Care	19	33	51	63	72
Intermediate Nursing Care	43	34	30	28	30
Bed Count on December 31:	2, 838	3, 230	4, 314	5, 334	6, 126
Intensive Nursing Care	140	141	171	275	167
Skilled Nursing Care	957	1,848	3,008	3,954	4,736
Intermediate Nursing Care	1, 741	1, 241	1, 135	1, 105	1, 223
Patients on December 31:	2, 202	2, 809	3, 642	4, 064	4, 995
Intensive Nursing Care	47	98	115	160	91
Skilled Nursing Care	648	1,631	2, 592	2, 971	3,861
Intermediate Nursing Care	1,507	1, 080	935	933	1, 043
Patients Served during Year:	3, 846	5, 610	7, 759	9, 806	11, 059
Intensive Nursing Care	90	302	527	590	450
Skilled Nursing Care	1, 138	3, 502	5, 756	7, 791	9,012
Intermediate Nursing Care	2, 618	1,806	1, 476	1, 425	1, 597
New Admissions During Year:	1, 894	3, 455	4, 956	6, 194	7, 016
Intensive Nursing Care	67	249	429	475	379
Skilled Nursing Care	620	2, 497	4,029	5, 198	6,089
Intermediate Nursing Care	1, 207	709	498	521	548

Table I
1961-2003 Continued

Item and Type of Institution	1971	1972	1973	1974	1975
Counties with Institutions					
on December 31:	52	53	54	60	61
Institutions on December 31:	109	112	114	126	130
Intensive Nursing Care	1	1	1	1	1
Skilled Nursing Care	73	79	84	99	102
Intermediate Nursing Care	35	32	29	26	27
Bed Count on December 31:	6, 710	7, 072	7, 346	8, 159	8, 821
Intensive Nursing Care	63	64	64	64	41
Skilled Nursing Care	4, 925	5, 426	5, 901	6, 792	7, 308
Intermediate Nursing Care	1, 722	1, 582	1, 381	1, 303	1, 472
Patients on December 31:	5, 859	5, 866	6, 980	7, 737	8, 384
Intensive Nursing Care	37	31	32	30	36
Skilled Nursing Care	4, 263	4, 953	5,667	6, 502	6, 968
Intermediate Nursing Care	1, 559	1, 444	1, 281	1, 205	1, 380
Patients Served during Year:	11, 775	11, 460	12, 382	13, 572	14, 130
Intensive Nursing Care	82	55	64	65	64
Skilled Nursing Care	9, 348	9, 222	10, 441	11, 728	12, 032
Intermediate Nursing Care	2, 345	2, 183	1, 877	1,779	2, 034
New Admissions During Year:	6, 898	5, 667	5, 923	6, 345	6, 559
Intensive Nursing Care	43	18	33	33	34
Skilled Nursing Care	6,020	4,868	5, 260	5, 751	5,600
Intermediate Nursing Care	835	781	630	561	925

Table I
1961-2003 Continued

1976	1977	1978	1979	1980
63	66	67	67	68
03	00	07	07	00
146	151	158	163&	165
			0	0
				128
35	35	32	32	37
10, 393	11, 220	12, 399	13, 417	14, 038
41	0	0	0	0
				11, 032
				3, 006
۵,000	۵, ۱۵۱	۵, 100	۵, ۱۰۰	0,000
9, 740	10,600	11, 760+	12, 812	13, 093*
35	0	0	0	0
7, 665	8, 357	9, 531	10, 474	10, 631
2,040	2, 243	2, 229	2, 338	2, 462
15, 941	17, 161	18, 881+	19, 925	19, 721*#
51	0	0	0	0
				16, 319
				3, 402
,	,	,	,	•
7, 649	7, 478	8, 432+	8, 148	7, 185*#
15	0	0	0	0
5, 916	6, 156	7, 180	6, 970	5, 867
1,718	1, 322	1, 252	1, 178	1, 318
	63 146 1 110 35 10, 393 41 8, 046 2, 306 9, 740 35 7, 665 2, 040 15, 941 51 12, 790 3, 100 7, 649 15 5, 916	63 66 146 151 1 0 110 116 35 35 10, 393 11, 220 41 0 8, 046 8, 763 2, 306 2, 457 9, 740 10, 600 35 0 7, 665 8, 357 2, 040 2, 243 15, 941 17, 161 51 0 12, 790 13, 936 3, 100 3, 225 7, 649 7, 478 15 0 5, 916 6, 156	63 66 67 146 151 158 1 0 0 110 116 126 35 35 32 10, 393 11, 220 12, 399 41 0 0 8, 046 8, 763 9, 946 2, 306 2, 457 2, 453 9, 740 10, 600 11, 760+ 35 0 0 7, 665 8, 357 9, 531 2, 040 2, 243 2, 229 15, 941 17, 161 18, 881+ 51 0 0 12, 790 13, 936 15, 728 3, 100 3, 225 3, 153 7, 649 7, 478 8, 432+ 15 0 0 5, 916 6, 156 7, 180	63 66 67 67 146 151 158 163& 1 0 0 0 0 110 116 126 130 35 35 32 32 10, 393 11, 220 12, 399 13, 417 41 0 0 0 0 8, 046 8, 763 9, 946 10, 920 2, 306 2, 457 2, 453 2, 497 9, 740 10, 600 11, 760+ 12, 812 35 0 0 0 0 7, 665 8, 357 9, 531 10, 474 2, 040 2, 243 2, 229 2, 338 15, 941 17, 161 18, 881+ 19, 925 51 0 0 0 12, 790 13, 936 15, 728 16, 724 3, 100 3, 225 3, 153 3, 201 7, 649 7, 478 8, 432+ 8, 148 15 0 0 0 5, 916 6, 156 7, 180 6, 970

[&]amp; - <code>Excludes</code> patients in three facilities for which no information was available.

^{+ -} In the original 1979 report four facilities which closed during the year were inadvertently included.

^{* -} Excludes patients in two facilities for which no information was available.

^{# -} Includes patients from one facility which closed during the year.

Table I
1961-2003 Continued

Item and Type of Nursing Home	1981	1982	1983	1984
Counties with Nursing Homes				
Counties with Nursing Homes on December 31:	72	72	72	72
Nursing Homes on December 31:	163	165	167	170
Skilled Nursing Care	32	32	32	35
Intermediate Nursing Care	29	27	28	31
Skilled/Intermediate	102	106	107	104
Bed Count on December 31:	13, 455	13, 793	14, 091	14, 171
Skilled Nursing Care	2, 122	2, 285	2, 290	2, 435
Intermediate Nursing Care	1, 730	1, 659	1, 778	2, 021
Skilled/Intermediate	9, 603	9, 849	10, 023	9, 715
Patients on December 31:	12, 961	13, 456	13, 807	13, 796
Skilled Nursing Care	1, 998	2, 236	2, 227	2, 356
Intermediate Nursing Care	1,636	1, 586	1,640	1, 906
Skilled/Intermediate	9, 327	9, 634	9, 940	9, 534
Patients Served During the Year:	19, 753	19, 866	19, 813	20, 904
Skilled Nursing Care	3, 401	3, 524	3, 348	3, 927
Intermediate Nursing Care	2, 453	2, 387	2, 361	2, 945
Skilled/Intermediate	13, 899	13, 955	14, 104	14, 032
New Admissions During the Year:	7, 573	6, 831	6, 351	7, 214
Skilled Nursing Care	1, 408	1, 315	1, 111	1, 700
Intermediate Nursing Care	904	853	857	1,099
Skilled/Intermediate	5, 261	4,663	4, 383	4, 415

Table I
1961-2003 Continued

Item and Type of Nursing Home	1985	1986	1987	1988	1989
Counties with Nursing Homes					
on December 31:	71	72	72	73	74
Nursing Homes on December 31:	174	182	189	163	172
Skilled Nursing Care	37	47	65	35	38
Intermediate Nursing Care	36	44	47	21	21
Skilled/Intermediate	101	91	77	107	113
Bed Count on December 31:	14, 472	14, 613	14, 763	14, 949	15, 450
Skilled Nursing Care	2, 637	3, 281	4, 813	4, 451	4, 012
Intermediate Nursing Care	2, 216	2,990	2,736	2,816	2, 408
Skilled/Intermediate	9, 619	8, 342	7, 214	7, 682	9, 030
Patients on December 31:	14, 047	14, 128	14, 303	14, 524	14, 867
Skilled Nursing Care	2, 522	3, 122	4, 668	4, 310	3, 779
Intermediate Nursing Care	2,063	2,831	2,586	2,740	2, 319
Skilled/Intermediate	9, 462	8, 175	7, 049	7, 474	8, 769
Patients Served During the Year:	21, 142	21, 680	21, 695	21, 684	22, 220
Skilled Nursing Care	4, 423	5, 649	8, 120	7, 327	6, 518
Intermediate Nursing Care	3, 089	4, 295	3,638	3,842	3, 162
Skilled/Intermediate	13, 630	11, 736	9, 937	10, 515	12, 540
New Admissions During the Year:	7, 324	7, 683	7, 614	7, 475	7, 696
Skilled Nursing Care	1, 949	2, 487	3, 173	3, 019	2, 806
Intermediate Nursing Care	1, 126	1, 526	1, 419	1, 163	871
Skilled/Intermediate	4, 249	3, 670	3, 022	3, 293	4, 019

Table I
1961-2003 Continued

Item and Type of Nursing Home	1990	1991	1992	1993
Counties with Nursing Homes on December 31:	74	77	77	78
Nursing Homes on December 31:	166	170	173	173
Bed Count on December 31:	15, 322	15, 768	16, 051	16, 251
Patients on December 31:	15, 000	15, 374	15, 693	15, 781
Patients Served During the Year:	21, 923	22, 126	22, 084	23, 007
New Admissions During the Year:	7, 344	7, 121	6, 713	7, 361
Live Discharges During the Year:	3, 864	3, 842	3, 486	4, 140
Deaths During the Year:	3, 059	2, 910	2, 905	3, 086
Patient Days During the Year:	5, 397, 817	5, 512, 559	5, 682, 504	5, 703, 676

Table I
1961-2003 Continued

Item and Type of Nursing Home	1994	1995	1996	1997
Counties with Nursing Homes on December 31:	79	79	79	79
Nursing Homes on December 31:	174	175*	179	179
Bed Count on December 31:	16, 371	16, 531	17, 208	17, 335
Patients on December 31:	15, 942	15, 897	16, 326	16, 576
Patients Served During the Year:	23, 717	24, 402	25, 352	27, 211
New Admissions During the Year:	8, 008	8, 545	9, 423	10, 957
Live Discharges During the Year:	4, 568	5, 285	5, 677	7, 144
Deaths During the Year:	3, 207	3, 220	3, 349	3, 491
Patient Days During the Year:	5, 728, 105	5, 763, 387	5, 870, 540	5, 967, 856

 $^{{}^*\}mathrm{The}$ Myrtles in Marion County did not submit a 1995 annual report.

Table I
1961-2003 Continued

Item and Type of Nursing Home	1998	1999	2000	2001
Counties with Nursing Homes on December 31:	79	79	80	81
Nursing Homes on December 31:	179*	181	189	193
Bed Count on December 31:	17, 376	17, 631	18, 161	18, 566
Patients on December 31:	16, 508	16, 588	16, 504	16, 720
Patients Served During the Year:	27, 798	28, 003	28, 384	29, 131
New Admissions During the Year:	11, 280	11, 460	11, 798	12, 632
Live Discharges During the Year:	7, 670	7, 729	7, 923	8, 532
Deaths During the Year:	3, 620	3, 686	3, 957	3, 879
Patient Days During the Year:	5, 991, 645	6, 026, 899	6, 033, 737	6, 039, 511

 $^{{}^*\}text{Crawford Nursing Home in Hinds County is not included.}$

Table I
1961-2003 Continued

<u>Item and Type of Nursing Home</u>	2002	2003
Counties with Nursing Homes on December 31:	81	81
Nursing Homes on December 31:	199	198
Bed Count on December 31:	18, 896	18, 961
Patients on December 31:	16, 619	16, 827
Patients Served During the Year:	29, 465	29, 803
New Admissions During the Year:	12, 767	13, 192
Live Discharges During the Year:	8, 801	8, 883
Deaths During the Year:	4, 045	4, 093
Patient Days During the Year:	6, 039, 599	6, 121, 195

Table II

ICF/MR, Bed Count, Patient Census, Patients Served,
And New Admissions as of December 31, 1981-2003

	1981	1982	1983	1984
Counties with ICF/MRs on December 31:	10	10	10	10
ICF/MRs on December 31:	13	14	14	14
Bed Count on December 31:	1, 338	1, 577	1, 582	1, 582
Patients on December 31:	1, 294	1, 518	1, 553	1, 556
Patients Served During the Year:	1, 503	1, 791	1, 812	1, 771
New Admissions During the Year:	511	497	289	218

Table II
1981-2003 Continued

	1985	1986	1987	1988	1989
Counties with ICF/MRs on December 31:	9	9	9	9	9
ICF/MRs on December 31:	13	13	12	12	12
Bed Count on December 31:	1, 565	1, 572	1, 622	1, 622	1, 622
Patients on December 31:	1, 526	1, 546	1, 559	1, 570	1, 587
Patients Served During the Year:	1, 759	1, 824	1, 832	1, 820	1, 850
New Admissions During the Year:	225	297	286	260	280

Table II
1981-2003 Continued

	1990	1991	1992	1993
Counties with ICF/MRs on December 31:	9	9	9	9
ICF/MR Facilities on December 31:	12	12	12	12
Bed Count on December 31:	1, 876	1, 856	1, 856	1, 970
Patients on December 31:	1, 820	1, 798	1, 815	1, 931
Patients Served During the Year:	2, 110	2, 025	1, 977	2, 124
New Admissions During the Year:	292	205	179	309
Live Discharges During the Year:	281	215	143	176
Deaths During the Year:	9	12	19	19
Patient Days During the Year:	655, 672	644, 383	656, 806	690, 919

Table II
1981-2003 Continued

	1994	1995	1996	1997
Counties with ICF/MRs on December 31:	9	9	9	9
ICF/MR Facilities on December 31:	12	12	12	13
Bed Count on December 31:	2, 065	2, 131	2, 225	2, 409
Patients on December 31:	2, 020	2, 109	2, 190	2, 335
Patients Served During the Year:	2, 202	2, 321	2, 394	2, 775
New Admissions During the Year:	271	301	285	514
Live Discharges During the Year:	164	186	174	406
Deaths During the Year:	18	26	30	34
Patient Days During the Year:	717, 814	757, 021	772, 670	834, 604

Table II
1981-2003 Continued

	1998	1999	2000	2001
Counties with ICF/MRs on December 31:	9	9	9	9
ICF/MR Facilities on December 31:	13	13	13	13
Bed Count on December 31:	2, 480	2, 538	2, 611	2, 639
Patients on December 31:	2, 409	2, 484	2, 484	2, 581
Patients Served During the Year:	2, 665	2, 740	2, 881	2, 930
New Admissions During the Year:	329	331	397	380
Live Discharges During the Year:	218	223	279	307
Deaths During the Year:	39	33	52	42
Patient Days During the Year:	834, 604	893, 381	925, 759	936, 510

Table II

1981-2003 Continued

	2002	2003
Counties with ICF/MRs on December 31:	9	9
ICF/MR Facilities on December 31:	13	13
Bed Count on December 31:	2, 639	2, 709
Patients on December 31:	2, 584	2, 651
Patients Served During the Year:	2, 843	2, 984
New Admissions During the Year:	262	400
Live Discharges During the Year:	213	286
Deaths During the Year:	46	47
Patient Days During the Year:	947, 384	956, 344

Table III

Psychiatric Residential Treatment Facility Bed count, Patient Census, Patients Served, and New Admissions as of December 31, 1994-2002

	1994	1995	1996
Counties with Psy/Res Treatment Fac. on December 31:	2	4	4
Psy/Res Treatment Fac. on December 31:	2	4	4
Bed Count on December 31:	88	158	147
Patients on December 31:	107	111	98
Patients Served During the Year:	170	234	385
New Admissions During the Year:	73	147	274
Live Discharges During the Year:	63	123	287
Deaths During the Year:	0	0	0
Patient Days During the Year:	8, 038	35, 103	40, 344

Table III
1994-2002 Continued

	1997	1998	1999
Counties with Psy/Res Treatment Fac. on December 31:	5	5	4
Psy/Res Treatment Fac. on December 31:	5	5	4
Bed Count on December 31:	177	196	166
Patients on December 31:	135	160	142
Patients Served During the Year:	480	758	476
New Admissions During the Year:	382	391	332
Live Discharges During the Year:	345	367	334
Deaths During the Year:	0	0	0
Patient Days During the Year:	44, 965	58, 569	51, 160

Table III
1994-2002 Continued

	2000	2001	2002
Counties with Psy/Res Treatment Fac. on December 31:	5	4	5
Psy/Res Treatment Fac. on December 31:	5	4	5
Bed Count on December 31:	203	173	208
Patients on December 31:	184	165	195
Patients Served During the Year:	575	546	626
New Admissions During the Year:	433	382	448
Live Discharges During the Year:	391	381	431
Deaths During the Year:	0	0	0
Patient Days During the Year:	61, 928	60, 549	67, 826

Table IV

Personal Care Homes, Bed Count, Patient Census, Patients Served,
And New Admissions as of December 31, 1966-2003

	1966	1967	1968	1969	1970
Counties with Personal Care Home on December 31:	es 14	13	12	12	11
Institutions on December 31:	22	18	16	15	12
Bed Count on December 31:	324	277	223	207	165
Patients on December 31:	280	235	197	175	150
Patients Served during Year:	597	510	476	248	187
New Admissions During Year:	314	294	277	74	43
Live Discharges During Year:	92	51	44	65	35
Deaths During Year:	24	28	9	8	2
Inpatient Days During Year:	103, 270	72, 283	60, 085	63, 003	52, 363

Table IV
1966-2003 Continued

	1971	1972	1973	1974	1975
Counties with Personal Care Home	_				
on December 31:	12	12	11	N/A	N/A
Institutions on December 31:	13	13	12	8	9
Bed Count on December 31:	266	272	252	167	189
Patients on December 31:	208	201	168	105	111
Patients Served during Year:	263	243	221	130	137
New Admissions During Year:	43	36	29	19	16
Live Discharges During Year:	42	31	42	19	21
Deaths During Year:	13	11	11	6	5
Inpatient Days During Year:	74, 455	74, 052	66, 930	N/A	N/A

Table IV
1966-2003 Continued

	1976	1977	1978	1979	1980
Counties with Institutions on December 31:	9	7	8	N/A	8
Institutions on December 31:	9	9	9	9	11
Bed Count on December 31:	187	199	161	155	177
Patients on December 31:	110	121	107	112	139
Patients Served During Year:	135	159	135	130	188
New Admissions During Year:	24	39	22	20	54
Live Discharges During Year:	21	35	27	11	40
Deaths During Year:	4	3	1	7	9
Inpatient Days During Year:	N/A	N/A	40, 528	39, 064	47, 006

Table IV
1966-2003 Continued

	1981	1982	1983	1984	1985
Counties with Personal Care Homes					
on December 31:	6	7	11	15	16
Personal Care Homes on December 31:	14	18	33	41	48
Bed Count on December 31:	193	293	509	617	782
Patients on December 31:	168	240	421	493	605
Patients Served During the Year:	N/A	294	586	720	936
New Admissions During the Year:	N/A	152	337	296	452
Live Discharges During the Year:	N/A	52	155	217	318
Deaths During the Year:	N/A	2	12	10	15
Inpatient Days During Year:	N/A	60, 376	113, 243	171, 367	199, 945

Table IV
1966-2003 Continued

	1986	1987	1988	1989	1990
Counties with Personal Care Homes on December 31:	24	24	26	28	33
Personal Care Homes on December 31:	65	70	76	79	89
Bed Count on December 31:	1,064	1, 206	1, 339	1, 476	1, 745
Patients on December 31:	732	906	974	1, 041	1, 229
Patients Served During the Year:	1, 173	1, 415	1,510	1,610	1, 907
New Admissions During the Year:	572	733	626	713	890
Live Discharges During the Year:	425	471	504	542	636
Deaths During the Year:	17	39	32	27	44
Patient Days During Year:	234, 613	291, 609	332, 713	359, 511	401, 147

Table IV
1966-2003 Continued

	1991	1992	1993	1994	1995
Counties with Personal Care Homes on December 31:	36	37	40	39	43
Personal Care Homes on December 31:	102	111	124	128	140
Bed Count on December 31:	2,005	2, 302	2, 477	2, 490	2,710
Patients on December 31:	1, 420	1, 665	1, 859	1, 798	1, 976
Patients Served During the Year:	2, 285	2, 567	2, 825	2, 910	3, 090
New Admissions During the Year:	1,036	1, 123	1, 227	1, 273	1, 353
Live Discharges During the Year:	795	824	873	990	1, 014
Deaths During the Year:	70	78	93	122	100
Patient Days During the Year:	486, 542	563, 430	608, 894	592, 642	657, 255

Table IV
1966-2003 Continued

	1996	1997	1998	1999	2000
Counties with Personal Care Homes on December 31:	50	51	33	56	53
Personal Care Homes on December 31:	153	159	89	194	203
Bed Count on December 31:	2, 856	3, 392	1, 745	4, 710	5, 013
Patients on December 31:	1, 821	2, 242	1, 229	3, 074	3, 360
Patients Served During the Year:	2, 950	3, 439	1, 907	4, 569	5, 028
New Admissions During the Year:	1, 229	1, 544	890	2, 115	2, 045
Live Discharges During the Year:	990	1,040	636	1, 265	1, 413
Deaths During the Year:	139	158	44	230	260
Patient Days During the Year:	620, 742	643, 081	401, 147	713, 486	789, 382

Table IV
1966-2003 Continued

	2001	2002	2003
Counties with Personal Care Homes			
on December 31:	57	56	56
Personal Care Homes on December 31:	190	194	180
Bed Count on December 31:	4, 826	4, 783	4, 700
Patients on December 31:	3, 191	3, 552	3, 473
Patients Served During the Year:	5, 174	5, 349	5, 275
New Admissions During the Year:	1, 983	1, 976	1,879
Live Discharges During the Year:	1, 462	1, 423	1, 388
Deaths During the Year:	334	374	378
Patient Days During the Year:	917, 944	956, 586	995, 100

Appendix C Nursing Facility Beds by County 1996-2006

County	1996	2006
Total	17, 208	18, 989
Adams County Adams County Nursing Center Glenburney Healthcare	274 120 96	259 105 96
Trace Haven Health and Rehab	58	58
Alcorn County Corinth Health and Rehab Mississippi Care Center of Alcorn County	264 95 125	264 95 125
Whitfield Nursing Home	44	44
Amite County Liberty Community Living Center		80
Attala County		270
Attala County Nursing Center Mississippi State Veterans Home Kosciusko	119	120 150
Benton County Briar Crest Extended Care	60	60
Bolivar County	409	350
Bolivar Health and Rehab Center	75	75 25
Bolivar Medical Center Cleveland Nursing and Rehab Center	34 120	35 120
Oak Grove Retirement Home	60	60
Shelby Nursing and Rehab	120	60
Calhoun County	145	155
Bruce Nursing Center	25	35
Calhoun County Nursing Home	120	120
Carroll County Vaiden Community Living Center		60
Chi ckasaw County	132	139
Floy Dyer Manor	66	66
Shearer Richardson Memorial Nursing Home	66	73
Choctaw County Choctaw County Nursing Center	66	73
Claiborne County Claiborne County Nursing Center	71	77
, , ,		• • •
Clarke County H.C. Watkins Memorial Hospital	131 11	
Lakeside Living Center	120	120
Clay County	180	180
Dugan Memorial Home	60	60
Pine Crest Guest Home	120	120

County	1996	2006
Cookom County	206	178
Coahoma County Clarksdale Nursing Center	200 120	112
Greenbough Nursing Center	66	66
Northwest Mississippi Regional Medical Center	20	00
Copi ah County		180
Copiah Living Center		60
Pine Crest Guest Home	120	120
Covington County	210	210
Covington County Nursing Home	60	60
Mississippi State Veterans Home Collins	150	150
DeSoto County	240	320
Desoto Healthcare Center	120	120
Golden LivingCenter Southaven Landmark of DeSoto	120	140 60
France et Country	050	400
Forrest County Redford Core Conton of Mattiaghung	656 192	496 162
Bedford Care Center of Hattiesburg Bedford Care Center Monroe Hall	220	90
Bedford Care Center of Petal	60	60
Hattiesburg Convalescent Center	184	184
Franklin County Meadville Convalescent Home	60	60
Coorgo County		
George County Glenoaks Nursing Center	60	60
Greene County	120	120
Brookwood Manor Nursing Center	60	60
Greene Rural Health Center	60	60
Grenada County	257	257
Grenada Health and Rehab Center	137	137
Grenada Living Center	120	120
Hancock County	149	
Dunbar Village Terrace	89	
Woodland Village Nursing Center	60	132
Harrison County	801	736
Biloxi Community Living Center	230	240
The Boyington	120	180
Dixie White House Nursing Home	60	60
Driftwood Nursing Center	151	151
Lakeview Nursing Center Miramar Lodge Healthcare	60 180	105
Hinds County	1, 403	1, 577
Belhaven Nursing Center	1, 403 60	60
Care Center of Clinton	121	121
Chadwick Nursing and Rehab Center	102	102

County	1996	2006
Community Nursing Home	60	60
Compere's Nursing Home	60	60
Cottage Grove Nursing Home	60	120
Forest Hill Nursing Center	71	87
Hinds County Nursing and Rehab Center	119	119
Lakeland Nursing and Rehab	105	105
Magnolia Nursing Center	60	60
Manhattan Nursing and Rehab Center Mississippi State Veterans Home Jackson	180 150	180 150
Pleasant Hills Community Living Center	120	120
Trinity Mission Health & Rehab of Clinton	135	145
Willow Creek Retirement Center	100	88
Holmes County	126	148
Lexington Manor Nursing Center	66	68
University Hospital Nursing Center Durant	60	80
Humphreys County	0.0	
Humphreys County Nursing Center	60	60
Itawamba County	190	196
Courtyards Community Living Center	60	66
Daniel Health Care	130	130
Jackson County	442	528
Ocean Springs Nursing Center	103	115
Plaza Community Living Center	120	120
River Chase Village	150	60
Singing River Rehab and Nursing	153 66	160 73
Sunplex Subacute Center	00	73
Jasper County Jasper County Nursing Home	104	110
Jasper councy nursing none	104	110
Jefferson County		0.0
Jefferson County Nursing Home	55	60
Jeff Davis County		
Jefferson Davis Community Hospital ECF	60	60
Jones County	507	438
Care Center of Laurel	130	130
Comfortcare Nursing Center	40	126
Jones County Rest Home	122	122
Lakeview Nursing Facility	155	00
Laurelwood Community Living Center	60	60
Kemper County	79	
Kemper Home Place Nursing Facility	19	
Mississippi Care Center of DeKalb	60	60
Lafayette County	330	330
Graceland Care Center of Oxford	180	180
Mississippi State Veterans Home Oxford	150	150

County	1996	2006
Lamar County		180
Adventist Health Center	120	120
Windham House		60
Lauderdale County	786	830
Beverly Healthcare Broadmoor	120	120
Guardian Angel Healthcare, Inc	99	128
Meridian Community Living Center	58	58
Poplar Springs Nursing Center	120	130
The Oaks Rehab Healthcare Center	82	82
Queen City Nursing Center	81	84
Reginald P White Nursing Facility	226	228
Lawrence County		
Lawrence County Nursing Center	60	60
Leake County	143	143
Carthage Health Care Center	99	99
Leake Memorial ECF	44	44
Lee County	458	487
Beverly Healthcare Eason	120	120
Cedars Health Center	130	140
NMC Baldwyn Nursing Facility	88	107
Tupelo Nursing and Rehab Center	120	120
Leflore County	410	410
Crystal Health & Rehab of Greenwood	110	180
Golden Age	180	110
Riverview Nursing & Rehab Center	120	120
Lincoln County	305	320
Golden LivingCenter Brook Manor	58	58
Countrybrook Living Center	121	121
Haven Hall Healthcare Center	66	81
Silver Cross Home	60	60
Lowndes County	240	380
Aurora Australis Lodge	120	120
Trinity Healthcare Center	60	60
Vineyard Court Nursing Center	60	60
The Windsor Place Nursing and Rehab Center		140
Madison County	240	455
The Arbor		60
Hi ghl and Home		120
Madison County Nursing Home	60	95
The Nichols Center	60	60
St Catherine's Village Sienna Center	120	120
Marion County	260	297
Columbia Health and Rehab Center	119	119
The Grove	60	80
The Myrtles Nursing Center	81	98

County	1996	2006
Marshall County Trinity Mission Health & Rehab of Great Oaks		180 60
Trinity Mission Health & Rehab of Holly Springs	120	
Monroe County	240	332
Golden LivingCenter Amory	120	152
Care Center of Aberdeen	120	120
River Place Nursing Center		60
Montgomery County Winona Manor Healthcare	120	120
Neshoba County	298	328
Choctaw Residential Center	120	120
Hilltop Manor	60	60
Neshoba County Nursing Home	118	148
Newton County		180
Bedford Care Center of Newton	120	120
J G Alexander Nursing Center		60
Noxubee County		
Noxubee County Nursing Home	60	60
Okti bbeha County		179
Carrington Nursing Center		60
Starkville Manor Healthcare	119	119
Panola County	180	190
Golden LivingCenter Batesville	120	130
Sardis Community Nursing Home	60	60
Pearl River County	186	246
Covenant Health and Rehab of Picayune	120	120
Pearl River County Nursing Home	66	126
Perry County		
Perry County Nursing Center	66	60
Pike County	265	315
Camellia Estates		30
McComb Extended Care	145	145
McComb Nursing and Rehab Center	120	140
Pontotoc County	164	164
Graceland Care Center of Pontotoc	60	60
Pontotoc Health Services	44	44
Sunshine Health Care Center	60	60
Prentiss County		144
The Landmark Nursing and Rehab	0.4	80
Longwood Community Living Center	64	64

County	1996	2006
Quitman County Quitman County Nursing Home	60	60
Rankin County	747	929
Brandon Court		100
Brandon Nursing and Rehab Center	230	230
Briar Hill Rest Home	60	60
Jaquith Nursing Home Adams Inn	457	59
Jaquith Nursing Home Jaquith Inn		87 86
Jaquith Nursing Home Jefferson Inn		86 85
Jaquith Nursing Home Madison Inn Jaquith Nursing Home Monroe Hall		88
Jaquith Nursing Home Washington		74
Methodist Specialty Care Center		60
Scott County	150	140
Lackey Convalescent Home	30	20
Mississippi Care Center of Morton	120	120
Sharkey County	60	EA
Heritage Manor Rolling Fork	60	54
Simpson County	180	180
Bedford Care Center of Mendenhall	60	60
Hillcrest Nursing Center	120	120
Smith County	404	404
Rolling Acres Retirement Center	121	121
Stone County		208
Azalea Gardens Nursing Center	147	149
Stone County Nursing and Rehab		59
Sunflower County	216	244
Indianola Health and Rehab	75	75
Ruleville Nursing and Rehab Center	99	109
Walter B Crook Nursing Facility	42	60
Tallahatchie County		
Tallahatchie General Hospital ECF	61	68
Tate County Senatobia Convalescent Center	120	120
Tinnah County	216	240
Tippah County Golden LivingCenter Ripley	120	140 140
Rest Haven Nursing Home	60	60
Tippah County Nursing Home	36	40
Ti shomingo County	180	178
Tishomingo Community Living Center	60	73
Ti shomi ngo Manor	120	105

County	1996	2006
Tunica County Tunica Nursing Home	60	60
Union County Graceland Care Center of New Albany Union County Health & Rehab	120	180 120 60
Walthall County Beverly Healthcare Tylertown Billdora Nursing Home	120 60 60	137 60 77
Warren County Covenant Health and Rehab of Vicksburg Heritage House Nursing Center River Region Health System SNF Shady Lawn Nursing Home Vicksburg Convalescent Home	410 120 60 31 99 100	380 120 60 100 100
Washington County Arnold Avenue Nursing Home Autumn Leaves Nursing Home Legacy Manor Nursing and Rehab Mississippi Care Center of Greenville Washington Care Center	356 60 60 120 116	356 60 60 60 116 60
Wayne County Pine View Health Care Center	73	90
Webster County Golden LivingCenter Eupora Webster Health Services Nursing Facility	132 99 33	155 119 36
Wilkinson County Wilkinson County Nursing Center	105	105
Winston County Care Center of Louisville Winston County Nursing Home	180 60 120	180 60 120
Yalobusha County Yalobusha County Nursing Home	59	120
Yazoo County Martha Coker Convalescent Home Yazoo City Health and Rehab Center	221 41 180	221 41 180

County	1996	2006
Total	2, 225	2, 745
Coahoma County Delta Manor	130	132
Harrison County South Mississippi Regional Center	220	260
Jones County Clover Circle ICF/MR Hillside ICF/MR Pecan Grove ICF/MR Paul D. Cotten ICF/MR	517 142 138 237	712 197 138 283 94
Lafayette County Woodlane ICF/MR	340	491
Lincoln County Lincoln Residential Center	140	140
Madison County Canton Manor	130	132
Oktibbeha County Rolling Hills Center	130	140
Rankin County Hudspeth Regional Center	325	415
Simpson County Millcreek ICF/MR W.L. Jaquith ICF/MR	293 123 170	323 125 198

Psychiatric Residential Treatment Facility Beds by County 1996-2006

County	1996	2006
Total	147	330
DeSoto County Parkwood Behavioral Health System	40	40
Harrison County Specialized Treatment Facility	30	48
Hinds County Cares Center	22	44
Lauderdale County The Crossings		60
Pontotoc County Millcreek of Pontotoc		51
Simpson County Millcreek Psy Res/Treatment	55	57
Winston County Diamond Grove Center		30

County	1996	2006
Total	2, 856	5, 054
Adams County Arnold's Personal Care Home Magnolia House	16	61 15 46
Alcorn County Country Cottage Corinth Dogwood Plantation of Corinth		69 29 40
Attala County Atwood Personal Care Home #1 Atwood Personal Care Home #2	21 7 14	40 9 31
Benton County Oak Hill Personal Care Home	31	
Bolivar County Cleveland Personal Care Community Cornerstone Personal Care Home Indywood Estate Lawson Personal Care Home		162 95 16 38 13
Calhoun County Bruce Nursing Center	25	20
Chickasaw County Langford's Magnolia Personal Care Home	10	24
Clarke County Golden Meadow H.C. Watkins Memorial Hospital	20 13 7	20
Clay County Fondren's Personal Care Home Waverly Care Home	7	28 7 21
Coahoma County Flowers Glen Personal Care	26	36
Covington County Covington Ridge		36
DeSoto County Hermitage Gardens of Southaven Olive Grove Terrace Wesley Meadows Retirement Community		131 65 36 30

County	1996	2006
Forrest County	101	182
The Arlington	72	
Country Comfort Personal Care Home		16
Hartford Place	19	20
Jamison Personal Care Home	10	0.0
Loyalton of Hattiesburg		90
Pine Meadow Special Care Center		56
George County		68
Benndale Personal Care		11
Willie Banks Center	10	10
Ramsey Springs Village		24
Silvercrest Personal Care		9
Smith Manor		14
Grenada County	68	58
Graceland of Grenada	28	38
Graceland of Grenada North	18	20
Rosemont Personal Care Home	36	
Stanford House Personal Care Home	4	
Hancock County		
Dunbar Village Courtyard	54	
Woodland Village Nursing Center		2
Harrison County	151	160
A Connecting Heart	101	8
Alpha Personal Care Home	12	14
Azalea Manor Retirement Home	14	
Chapman Oaks	20	15
Jackson's Personal Care Home	11	
The Kare Centre Personal Car	10	
Klondyke Acres	10	4.0
Lakeview Nursing Center Personal Care Home		10
Loyalton of Biloxi Rebekah's House		105 8
Seashore Personal Care Home	50	· ·
Twin Oaks @ Pass Christian	00	
Westchester Personal Care Home	24	
Hinds County	381	474
All Grace Personal Care Home	24	
Alpha & Omega Personal Care Home	13	13
Ann's Personal Care Home	18	
Autumn Light		23
Campbell's Personal Care Home		6
Central Mississippi Personal Care Home	13	13
Cheney's Personal Care Home	16	
Clifton Street Assisted Living	4.4	36
Community Health and Welfare	14	14
Eldercare Personal Care Home Erie Street Personal Care Home	13	11
F&K Personal Care Home	4	11
Gena's Four Seasons Personal Care Home	4	8
della o rour ocasono rerodiar care none		U

County	1996	2006
Hope Personal Care Home		18
Izora's Personal Care Home	12	12
Lou's Personal Care Home	6	
McAllister's Personal Care Home	12	11
Mom & Daughter Personal Care Home		13
Myles Retreat Home for the Golden Age	24	43
North Grove Personal Care	34	34
Paradi se Haven		6
Parker's Personal Care Home	16	16
Pope Personal Care Home	6	6
R & R Personal Care Home	10	
Ramsey's Personal Care Home	12	12
Riggs Manor Retirement Community Assisted Living		56
Rose Manor Personal Care Home	28	
St David's Personal Care Home		8
Spirit of Life Personal Care	23	
Strickland's Personal Care Home	6	6
T's Personal Care Home		10
Trace Point Retirement		88
Triple "A" Personal Care Home	16	
Walker's Personal Care Home	8	
Wells Personal Care Home	5	
Holmes County		
Miss Bernice's House		16
University Hospital Nursing Center	20	
Itawamba County		78
Countrywood Plantation		32
Dogwood Plantation of Fulton		32
Phillips Personal Care Home	14	14
Thirtips Torsonar oure none		
Jackson County	189	90
A New Beginning Care Center	100	11
Alternative Personal Care Home		12
Bay Towers Personal Care	50	12
Casa De Lola	00	15
Chateau DeVille Personal Care	7	10
Dorchester Arms	32	
The Gardens	02	52
Gautier Personal Care Home	39	٠
Home Share of Ocean Springs	10	
Jackson County Personal Care	20	
Majestic Personal Care Home	20	
Restoratioan Adult Extended	11	
nester dell'our riddre Excended		
Jasper County		
Summerland Manor		48
Jones County	124	186
Alexander Milne Home for Women		56
Berrywood Personal Care	12	
ComfortCare Assisted Living Facility		12
Cottonwood Manor		24

County	1996	2006
Magnolia Gardens Assisted Living	41	40
Northview Care Center	54	54
State Manor	9	
The Village Care Home	8	
Lafayette County		144
Azalea Gardens Assisted Living	24	80
Hermitage Gardens of Oxford		64
Lamar County		34
Magnolia Place		18
Windham House		16
Lamar County		76
Alden Pointe		45
Magnolia Place Wilkerson Homes	10	18
Windham House of Hattiesburg	10	13
variation rouse of interesting		10
Lauderdale County	130	153
Aldersgate Personal Care	60	58
Benchmark Health Care	53	1 5
McCoy Personal Care Home Queen City Personal Care Home	15 2	15
Silverleaf Manor	٤	80
Lawrence County		22
Heritage Manor Personal Care Home		12
Lawrence County Personal Care Home		10
·	0.0	
Leake County Madden Memories	26	
Walnut Grove TLC	14 12	
warnut Grove ILC	12	
Lee County	193	398
Avonlea Assisted Living Davis Personal Care Home	10	72
Dogwood Plantation	19 24	
Dogwood Plantation #2	24	
Eastpark Manor Personal Care	18	
Elderly Angels	7	
Golden Age Personal Care	11	
Homeplace of Saltillo		72
The HomePlace of Nettleton		7
Magnolia Manor of Tupelo Mitchell Center Personal Care	60	50 60
Riverbirch Residence	OU	30
Rosewood Residence	20	75
Samaritan Garden	20	32
Sanders Personal Care Home	10	

County	1996	2006
Leflore County		74
Country Meadow Personal Care Home		12 60
Indywood Glen Life Help Alternative Living	22	00
Lincoln County	52	45
Haven Hall Healthcare Center	30	15
New Dawn Retirement Center		8
Serenity Personal Care Home	9	9
Shady Oaks Home for the Elderly	13	13
Lowndes County	152	213
The Arrington	40	70
Cherub's Personal Care Home	10	13
Collegeview Personal Care Home	6	6
Dale Personal Care Home #1 Dale Personal Care Home #2	10 20	
Golden Age Care Home	9	
Homeplace of Columbus	J	62
Lakewood Personal Care	7	7
Quality Care Personal Care	18	·
Tender Care Personal Care	10	
Trinity Place Personal Care	62	62
Madison County	186	363
Willard F. Bond Home		40
Chateau Ridgeland	45	
Christian Care Assisted Living		31
La Estella Leon Home		5
Old Ladies Home Association	20	20
The Orchard Personal Care Home	61	61
Ridgeland Point Assisted Living		100
St Catherine's Village Campbell Cove	00	36
St Catherine's Village Marion Hill Seasons	60	60 10
Marion County	91	19
Bar-Sel Personal Care	11	11
The Grove		8
Haven House	14	
Myrtles Health Care Facility	37	
Sandy Hook Estate Personal Care Home	14	
Star B Rest Home Personal Care Home	15	
Marshall County		40
Christopher's Personal Care Home		46
Monroe County	22	77
Garden Suites Assisted Living		22
Magnolia Plantation	10	
Monroe County Rest Home	12	12
Oak Tree Plantation		43

County	1996	2006
Neshoba County Bee Hive Homes of Philadelphia	15	36 14
Elder Care	13	11
Neshoba County Nursing Home	2	22
Newton County	59	118
Bee Hive Homes of Newton		12
Central Mississippi Residential Center Magnolia Regional Residential Home		48 27
Mimosa Homes	25	7
Newton Regional Hospital	25 10	
Patsy's Personal Care Home Woodland Court	24	24
Noxubee County	23	25
Brooksville Assisted Living Home	_	10
Classic House Personal Care Elderly Care Center	8 15	15
Okti bbeha County	104	55
Cantrell's Personal Care Home	16	15
Country Care Personal Care Home	7	
Fulgham's Personal Care Home	22	
Maben Personal Care Home	13	0.0
O'Brian's Personal Care Home	10	22
Vickers Personal Care Home	18	18
TLC Personal Care Home #1 TLC Personal Care Home #2	10 8	
Panola County Fairfield of Batesville		54
Pearl River County	72	117
Magnolia Personal Care	51	60
New Country Living Personal Care Home	14	14
Our Place	7	12
Shady Oaks of Carriere Southern Pines Personal Care Home		11 20
Perry County		22
Community Assisted Living		12
Friends Personal Care Home		10
Pike County	34	98
Aston Court Retirement Community	25	50
Camellia Estates The Governor's Personal Care	9	48
Pontotoc County	60	54
Church Street Personal Care	10	14
Church Street Personal Care Home of Ecru	39	40
Windham House, Inc. North	11	

County	1996	2006
Prentiss County Honeysuckle Cottage Personal Care The Landmark Community	30	40
Rankin County Bob's Personal Care Home	60 5	200
Brandon Court		6
Briar Hill Rest Home Personal Care Home	4	2 110
Heritage House of Castlewoods O'McDougle's Love & Care Home	11	110
Peach Tree Village	40	71
Scott County		27
Bee Hive Homes of Forest		12
Magnolia Manor		15
Simpson County	50	33
Bryant's Residential Care Facility The Castin Personal Care Home	21 15	21
Chatea Ray Personal Care Home	13 14	
La Dora Acres		12
Stone County		
Stone County Nursing & Rehab		1
Sunflower County		40
Indywood		29
Ruleville Nursing & Rehab Center		11
Tippah County		40
Golden LivingCenter Ripley PC		10
Ti shomingo County		111
Carrington House		25
Southern Magnolia Estates I Southern Magnolia Estates II		37 18
Southern Magnolia Estates II Belmont Golden		31
Tishomingo Living Center	46	
Union County	22	106
Best Friends Personal Care Home	7	
Dogwood Plantation New Albany Green Oak Manor		24 12
Magnolia Place of New Albany		50
Rolling Hills Personal Care	15	
Sunshine Inn		20
Warren County	38	84
Belmont Gardens Personal Care		32
Belmont Place	0.4	11 41
Heritage House Assisted Living Lovin' Care Personal Care Home	24 14	41

Personal Care Home Beds by County 1996-2006

County	1996	2006
Washington County	0	103
In Him Loving & Caring Retirement	6	40
Magnolia Gardens of Greenville		48
Wellington Place of Greenville		55
Wayne County	46	57
Brookwood Villa Personal Care	7	24
Personal Care Retirement Home	11	
Pine View Health Care Center		3
Soul angi ana Place	9	
Southern Living	6	30
Southern Plantation Personal Care Home	5	
Total Care of Waynesboro	8	
Webster County		
Vickers Personal Care Home	10	13
Winston County		31
Community Care Inn	7	
JRS & J Adult Care Center		16
Lakeside Village		15
Yalobusha County		
Yalobusha County Assisted Living		2

Licensed and Certified Long-Term Care Facilities

Adans County

Adams County Nursing Center 587 John R. Junkin Drive Natchez, Mississippi 39120

Phone: 601-446-8426 Fax: 601-446-8474

Adams Community Care Center, LLC,

Licensee

Edward E. Crow, Administrator

Non-profit Medicaid/Medicare Capacity: 105

Glenburney Nursing Home 555 John R. Junkin Drive Natchez, Mississippi 39120 Phone: 601-442-4395 Fax: 601-442-0321 Glenburney Healthcare, LLC, Licensee Amanda K. Floyd, Administrator

Proprietary Medicaid/Medicare Capacity: 96

Trace Haven Health and Rehab 344 Arlington Avenue Natchez, Mississippi 39120

Phone: 601-442-4393 Fax: 601-446-8909

Dynamic Natchez Operataing Co., LLC,

Li censee

Linda T. Crain, Administrator

Proprietary Medicaid/Medicare Capacity: 58

Alcorn County

Cornerstone Health & Rehab of Corinth

302 Alcorn Drive

Corinth, Mississippi 38834

Phone: 662-286-2286 Fax: 662-286-2289

Cornerstone Health & Rehab of Corinth.

LLC, Licensee

Robin C. Skelton, Administrator

Proprietary Medicaid/Medicare Capacity: 95 Mississippi Care Center of Alcorn County

3701 Joanne Drive

Corinth, Mississippi 38834

Phone: 662-287-8071 Fax: 662-287-8073

Miss. Care Center of Alcorn County,

LLC,

Licensee

Lisa Hosford, Administrator

Proprietary

Medicai d/Medicare

Capacity: 125

Whitfield Nursing Home Inc.

2101 East Proper Street

P.O. Drawer 1425

Corinth, Mississippi 38834

Phone: 662-286-3331 Fax: 662-286-0026

Ann J. Whitfield, Licensee

Sarah J. Whitfield, Administrator

Proprietary
Medicaid
Capacity: 44

Amite County

Liberty Community Living Center 323 Industrial Park Drive

P. O. Box 676

Liberty, Mississippi 39645

Phone: 601-657-1000 Fax: 601-657-1008

CLC of Liberty, LLC, Licensee Sally T. McCoy, Administrator

Proprietary Capacity: 80

Attala County

Attala County Nursing Center

326 Highway 12 West

Kosciusko, Mississippi 39090

Phone: 662-289-1200 Fax: 662-289-3070

Attala Community Care Center, LLC,

Licensee

Holly G. Cornett, Administrator

Non-Profit

Medicaid/Medicare

Capacity: 120

Mississippi State Veteran's Home

310 Autumn Ridge Drive

Kosciusko, Mississippi 39090

Phone: 662-289-7809 Fax: 662-289-7824

Andrian A. Grice. Licensee

Sandras A. Anderson, Administrator

Public Non-Profit Capacity: 150

Benton County

Briar Crest Extended Care 16056 Boundary Drive P. O. Box 490

Ashland, Mississippi 38603

Phone: 662-224-6196 Fax: 662-224-6899

Vangurd of Ashland, LLC, Licensee Bridgette Hornbeck, Administrator

Proprietary Medicaid/Medicare Capacity: 60

Bolivar County

Bolivar Health & Rehab. Center 200 Martin L. King Jr. Drive Cleveland, Mississippi 38732

Phone: 662-843-5347 Fax: 662-843-0751

Dynamic Cleveland Operating Company,

LLC.

Li censee

Sherry Davis, Administrator

Proprietary Medicaid/Medicare Capacity: 75

Bolivar Medical Center Long Term Care Fac.

901 East Sunflower Road P.O. Box 1380

Cleveland, Mississippi 38732

Phone: 662-846-2520 Fax: 662-846-2521 Steve Nichols, Licensee

Patricia D. Rowe, Administrator

Proprietary Medi cai d Capacity: 35 Cleveland Nursing and Rehab. Center 4036 Highway 8, East P. O. Box 1688

Cleveland, Mississippi 38732

Phone: 662-843-4014 Fax: 662-843-5401

Cleveland Nursing & Rehab Center, LLC,

Licensee

Jeanette McKinion, Administrator

Proprietary Medicaid/Medicare Capacity: 120

Oak Grove Retirement Home, Inc.

209 Oak Circle P. O. Box 198

Duncan, Mississippi 38740

Phone: 662-395-2577 Fax: 662-395-2568

Charles E. Smith. Licensee &

Admi ni strator **Proprietary** Medi cai d Capacity: 60

Shelby Nursing and Rehab Center

1108 Church Street

Shelby, Mississippi 38774

Phone: 662-398-5117 Fax: 662-398-7766

Pensacola Health Trust, Licensee

Sharon Peacock, Administrator

Proprietary Medi cai d Capacity: 60

Calhoun County

Bruce Nursing Center, Inc.

176 Highway 9 South

P. O. Box 1280

Bruce, Mississippi 38915

Phone: 662-412-5100

Fax: 662-412-5122

Bruce Nursing Center, Licensee Stanley Northrip, Administrator

Proprietary Medi cai d Capacity 35

-116-

Calhoun County Nursing Home

152 Burke Road

Calhoun City, Mississippi 38916

Phone: 662-628-6611
Fax: 662-628-6300
Cal houn County, Licensee
Rita Parker, Administrator

Non-Profit Medicaid Capacity: 120

Carroll County

Vaiden Community Living Center 1300 Highway 35 North Vaiden, Mississippi 39176

Phone: 662-464-7714 Fax: 662-464-7741

CLC of Vaiden, LLC, Licensee William E. Daves, Administrator

Medicare/Medicaid Capacity: 60

Chickasaw County

Floy Dyer Manor 1000 East Madison

Houston, Mississippi 38851

Phone: 662-456-1101 Fax: 662-456-1106

Robert M Thornton, Jr. Licensee Linda S. Boutwell, Administrator

Proprietary Medicaid/Medicare Capacity: 66

Shearer Richardson Memorial Nursing Home

512 Rockwell Drive P.O. Box 420

Okolona, Mississippi 38860

Phone: 662-447-5463 Fax: 662-447-3856

Brenda G. Wise, Licensee & Administrator

Non-profit Medicaid Capacity: 73

Choctaw County

Choctaw County Nursing Home 311 West Cherry Street

P. O. Box 1039

Ackerman, Mississippi 39735

Phone: 662-285-3257
Fax: 662-285-2725
Jeffery Morse, Licensee
Pamela S. Nail, Administrator
Proprietary

Medicaid
Capacity: 73

Claiborne County

Claiborne County Nursing Center 2124 Old Highway 61 South

P. O. Box 1018

Port Gibson, Mississippi 39150

Phone: 601-437-8737 Fax: 601-437-8724

Claiborne County Nursing Center, Inc.,

Li censee

Phyllis Nugent, Administrator

Proprietary Medicaid/Medicare Capacity: 77

Clarke County

Lakeside Living Center 191 Highway 511 East

P. O. Drawer 10

Quitman, Mississippi 39355

Phone: 601-776-2141 Fax: 601-776-5505

Pensacola Health Trust, Inc, Licensee

Tony Hamrick, Administrator

Proprietary Medicaid/Medicare Capacity: 120

Clay County

Dugan Memorial Home 804 East Main Street

P. O. Box 698

West Point, Mississippi 39773

Phone: 662-494-3640 Fax: 662-494-3641

Stephen L. McAlilly, Licensee Tammy Martin, Administrator

Non-profit Medicaid/Medicare Capacity: 60 West Point Community Living Center

1122 North Eshman Avenue

P.O. Box 817

West Point, Mississippi 39773

Phone: 662-494-6011 Fax: 662-494-6926

CLC of West Point, LLC, Licensee Colin K. Faulkner, Administrator

Proprietary
Medicaid/Medicare
Capacity: 120

Coahona County

Clarksdale Nursing Center 1120 Ritchie Street P.O. Box 1304

Clarksdale, Mississippi 38614

Phone: 662-627-2591 Fax: 662-624-6233

Caregivers, LLC, Licensee

Jo Ellen Hillman, Administrator

Proprietary Medicaid/Medicare Capacity: 112

Greenbough Nursing Center 340 DeSoto Avenue, Extended Clarksdale, Mississippi 38614

Phone: 662-627-3486 Fax: 662-627-5654

Pensacola Health Trust, Inc., Licensee

Amanda Kirk, Administrator

Proprietary
Medicaid/Medicare
Capacity: 66

Copiah County

Copiah Living Center 806 West Georgetown Street

Crystal Springs, Mississippi 39059

Phone: 601-892-1880 Fax: 601-892-8739

Copiah Community Care Ctr, LLC, Licensee

Jayne Robinson, Administrator

Non-profit

Medicare/Medicaid Capacity: 60 Pine Crest Guest Home Inc.

133 Pine Street

Hazlehurst, Mississippi 39083

Phone: 601-894-1411
Fax: 601-894-3282
Pinecrest, LLC, Licensee
Kathryn Watkins, Administrator

Proprietary Medicaid/Medicare Capacity: 120

Covington County

Covington County Nursing Center 1207 South Fir Avenue

P. O. Box 1089

Collins, Mississippi 39428

Phone: 601-765-8262 Fax: 601-765-0080

Collins Community Care Ctr, Licensee

Brenda J. Leone, Administrator

Non-Profit
Medicaid/Medicare
Capacity: 60

Mississippi State Veterans Home 3261 Highway 49

Collins, Mississippi 39428

Phone: 601-765-0403 Fax: 601-765-5045

Adrian A. Grice, Licensee Dawn Bullock, Administrator

Public Non-Profit Capacity: 150

DeSoto County

DeSoto Health Care Center 7805 Southcrest Parkway Southaven, Mississippi 38671

Phone: 662-349-7500 Fax: 662-349-2069

DeSoto Healthcare, Inc., Licensee Donald Scripper, Administrator

Golden LivingCenter Southaven
(Formerly Beverly Healthcare

Southaven)

1730 Dorchester Drive

Southaven, Mississippi 38671

Phone: 662-393-0050 Fax: 662-393-5179

GGNSC Southaven, LLC, Licensee James O. Strom, Administrator

Proprietary Medicaid/Medicare Capacity: 140

Landmark of DeSoto 3068 Nail Road West

Horn Lake, Mississippi 38637

Phone: 662-280-1219 Fax: 662-280-4575

DeSoto Community Care Center, LLC,

Li censee

Donald R. Blunt, Administrator

Non-Profit

Mi edi cai d/Medi care

Capacity: 60

Forrest County

Bedford Care Center of Hattiesburg

#10 Medical Boulevard

 $Hattiesburg,\ Mississippi\quad 39401$

Phone: 601-264-3709 Fax: 601-264-1144

Bedford Care Center of Hattiesburg, LLC,

Li censee

Howard D. Franklin, Administrator

Proprietary Medicaid/Medicare Capacity: 162

Bedford Care Center - Monroe Hall

300 Cahal Street

Hattiesburg, Mississippi 39401

Phone: 601-544-5300 Fax: 601-582-2639

Bedford Care Center Monroe Hall, LLC,

Licensee

Robert M Perry, Administrator

Proprietary
Medicaid/Medicare
Capacity: 90

Bedford Care Center of Petal 908 South George Street Petal, Mississippi 39465

Phone: 601-544-7441 Fax: 601-582-3217

Bedford Care Center Petal. LLC. Licensee

Elaine F. Brannan, Administrator

Proprietary Medicaid/Medicare Capacity: 60

Hattiesburg Convalescent Center

514 Bay Street

Hattiesburg, Mississippi 39401

Phone: 601-544-4230 Fax: 601-582-2480

Jewell C. McMahan, Licensee &

Admi ni strator

Proprietary Medicaid

Capacity: 184

Franklin County

 $\label{thm:meadville Convalescent Home} \\$

300 Hi ghway 556

Meadville, Mississippi 39653

Phone: 601-384-5861 Fax: 601-384-5862 Meadville LLC, Licensee

Sarah B. Boykin, Administrator

Proprietary Medicaid/Medicare Capacity: 60

George County

Glen Oaks Nursing Center

55 Susanne Street

Lucedale, Mississippi 39452

Phone: 601-947-2783
Fax: 601-947-6182
Harold Beebe, Licensee
Teresa Crabtree, Administrator

Propri etary

Medicaid/Medicare Capacity: 60

Greene County

Brookwood Manor Nursing Center

1300 Melody Lane P. O. Box 640

Leakesville, Mississippi 39451

Phone: 601-394-2331 Fax: 601-394-2738 Delco, Inc., Licensee Kellie Hill, Administrator

Proprietary Medicaid/Medicare Capacity: 60

Greene Rural Health Center 1017 Jackson Avenue

P.O. Box 819

Leakesville, Mississippi 39451

Phone: 601-394-2371
Fax: 601-394-5495
Dorothy Woods, Licensee
Fay Hunt, Administrator

Non-Profit Medicaid/Medicare Capacity: 60

Grenada County

Grace Health & Rehab of Grenada

1966 Hill Drive

Grenada, Mississippi 38901

Phone: 662-226-2442 Fax: 662-226-7000

Grace Health & Rehab of Grenada, LLC,

Licensee

Elizabeth L. Sprenger, Administrator

Proprietary Medicaid/Medicare Capacity: 137

Grenada Living Center 1950 Grandview Drive

Grenada, Mississippi 38901

Phone: 662-226-9554 Fax: 662-226-5537

Community Care Center of Grenada, LLC,

Licensee

Thomas Craig Hill, Administrator

Non-Profit
Medicaid/Medicare
Capacity: 120

Hancock County

Woodland Village Nursing Center

5427 Gex Road

Diamondhead, Mississippi 39525

Phone: 228-255-4832 Fax: 228-255-4833

Woodland Village Nursing Center, LLC,

Li censee

Angela Powell, Administrator

Proprietary Medicaid/Medicare Capacity: 132

Harrison County

Biloxi Community Living Center

2279 Atkinson Road

Biloxi, Mississippi 39531

Phone: 228-388-1805 Fax: 228-388-9617

CLC Biloxi, LLC, Licensee

R. J. Alipour, Administrator

Proprietary Medicaid/Medicare

Capacity: 240

The Boyington Nursing Facility

1530 Broad Avenue

Gulfport, Mississippi 39501

Phone: 228-864-6544 Fax: 228-868-8544

Pensacola Health Trust, Inc., Licensee

Dennis S. Forsythe, Jr., Administrator

Proprietary Medicaid/Medicare Capacity: 180

Increased from 120 beds 11/18/06

Dixie White House Nursing Home

538 Menge Avenue

Pass Christian, Mississippi 39571

Phone: 228-452-4344 Fax: 228-452-2264

Pensacola Health Trust, Inc., Licensee

William S. Trevvett, Administrator Proprietary

Medicaid/Medicare Capacity: 60 Driftwood Nursing Center

1500 Broad Avenue

Gulfport, Mississippi 39501

Phone: 228-868-1314 Fax: 228-863-8966

Strategic Healthcare, Inc., Licensee Alicia D. Johnson, Administrator

Proprietary Medicaid/Medicare Capacity: 151

Lakeview Nursing Center 16411 Robinson Road

Gulfport, Mississippi 39503

Phone: 228-831-3001
Fax: 228-831-0408
Brian Cain, Licensee
Cheryl Ishee, Administrator

Proprietary Medicaid/Medicare Capacity: 105

Hinds County

Belhaven Nursing Center 1004 North Street

Jackson, Mississippi 39202

Phone: 601-355-0763 Fax: 601-355-9775

Belhaven Nursing Center, Licensee Eric McMillan, Administrator

Proprietary Medicaid/Medicare Capacity: 60

Care Center of Clinton 1251 Pinehaven Road

Clinton, Mississippi 39056

Phone: 601-924-2996 Fax: 601-924-6447

Care Center of Clinton, Ltd., Licensee

Mardie O. Dixon, Administrator

Proprietary Medicaid/Medicare Capacity: 121

Chadwick Nursing & Rehab Center

1900 Chadwick Drive

Jackson, Mississippi 39204

Phone: 601-372-0231 Fax: 601-372-0234

Chadwick Nursing & Rehab Center, LLC,

Licensee

Paula Hazel, Administrator

Proprietary Medicaid/Medicare Capacity: 102 Community Place 1129 Langley Avenue

Jackson, Mississippi 39204

Phone: 601-355-0617 Fax: 601-948-7506

Community Place, Licensee

Anne-Michelle Daniel, Administrator

Non-profit Medicaid/Medicare Capacity: 60

Compere's Nursing Home 865 North Street

Jackson, Mississippi 39202

Phone: 601-948-6531

Fax: 601-948-6166

Plumpoint Christian Living Ctr, Inc,,

Licensee

Lisha Woodard, Administrator

Proprietary
Medicaid/Medicare
Capacity: 60

Cottage Grove Nursing Home

1116 Forest Avenue

Jackson, Mississippi 39206

Phone: 601-366-6461 Fax: 601-362-4041

Cottage Grove Nursing Home, LD, Licensee

Jaudine Cleveland, Administrator

Proprietary Medicaid Capacity: 120

Forest Hill Nursing Center

927 Cooper Road

Jackson, Mississippi 39212

Phone: 601-372-0141 Fax: 601-372-0931

Forest Hill Nursing Center, Inc.,

Li censee

Ray Jones, Administrator

Proprietary Medicaid/Medicare Capacity: 87

Hinds County Nursing & Rehab Center

3454 Albermarle Road

Jackson, Mississippi 39213

Phone: 601-362-5394 Fax: 601-366-9276

Hinds Co. Nursing & Rehab Ctr, LLC,

Licensee

Lissa A. Collins, Administrator

Lakeland Nursing & Rehab Center

3680 Lakel and Lane

Jackson, Mississippi 39216

Phone: 601-982-5505 Fax: 601-362-1883

Lakeland Nursing & Rehab Center, LLC,

Licensee

Abby Little, Administrator

Proprietary Medicaid/Medicare

Capacity: 105

Magnolia Nursing Center 3701 Peter Quinn Drive Jackson, Mississippi 39213

Phone: 601-366-1712 Fax: 601-366-1715

Magnolia Nursing Center, Inc., Licensee

Tommy L. Massey, Administrator

Proprietary Medicaid/Medicare Capacity: 60

Manhattan Nursing & Rehab Center

4540 Manhattan Road

Jackson, Mississippi 39206

Phone: 601-982-7421 Fax: 601-366-7121

Manhattan Nursing & Rehab Center, LLC,

Licensee

Bobbie Blackard, Administrator

Proprietary Medicaid/Medicare Capacity: 180

Mississippi State Veterans Home

4607 Lindbergh Drive

Jackson, Mississippi 39209

Phone: 601-354-7205 Fax: 601-354-6060

Adrian A. Grice, Licensee

Marjorie H. Guthrie, Administrator

Public Non-Profit Capacity: 150

Pleasant Hills Community Living Center

1600 Raymond Road

Jackson, Mississippi 39204

Phone: 601-371-1700 Fax: 601-371-1006

CLC of Jackson, LLC, Licensee

Margaret Heggins, Administrator

Proprietary Medicaid/Medicare Capacity: 120 Trinity Mission Health & Rehab of

 ${\tt Clinton}$

102 Woodchase Park Drive Clinton, Mississippi 39056

Phone: 601-924-7043 Fax: 601-924-8633

Trinity Mission Health & Rehab of

Clinton,

LLC, Li censee

Andrew S. Overholser, Administrator

Proprietary
Medicaid/Medicare
Capacity: 145

Willow Creek Retirement Center

49 Willow Creek Lane Byram, Mississippi 39272

Phone: 601-863-4201 Fax: 601-863-4202

Med Force Management, Licensee Steve Hall, Administrator

Proprietary Medicaid/Medicare Capacity: 88

Holnes County

Lexington Manor Nursing Center

56 Rockport Road

Lexington, Mississippi 39095

Phone: 662-834-3021 Fax: 662-834-4848

Lexington Manor Nursing Ctr, LLC,

Li censee

Judy Richards, Administrator

Proprietary
Medicaid/Medicare
Capacity: 68

University Hospital Nursing Center-

Durant

15481 Bowling Green Road Durant, Mississippi 39063

Phone: 662-653-4106 Fax: 662-653-3940

Daniel W. Jones, MD, Licensee Jan Irby Maddux, Administrator

Non-Profit Medicaid Capacity: 80

Humphreys County

Humphreys County Nursing Center

500 C. C. C. Road

Belzoni, Mississippi 39038

Phone: 662-247-1821 Fax: 662-247-2078

Humphreys Community Care Center, LLC,

Li censee

Linda Yarborough, Administrator

Non-Profit Medicaid/Medicare Capacity: 60

Itawanba County

Courtyards Community Living Center

907 East Walker Street

P.O. Box 69

Fulton, Mississippi 38843

Phone: 662-862-6140 Fax: 662-862-6143

CLC of Fulton, LLC, Licensee

David Seay, Administrator

Proprietary Medicaid/Medicare Capacity: 66

Daniel Health Care

804 South Adams Street

P.O. Drawer 127

Fulton, Mississippi 38843

Phone: 662-862-2165 Fax: 662-862-2167

Daniel Health Care, Inc., Licensee

Phyllis Wilborn, Administrator

Proprietary
Medicaid/Medicare
Capacity: 130

Jackson County

Ocean Springs Nursing Center

1199 Ocean Springs Road

Ocean Springs, Mississippi 39564

Phone: 228-875-9363 Fax: 228-872-4500

Pensacola Health Trust, Licensee

Kris Drake, Administrator

Proprietary Medicaid/Medicare Capacity: 115 Plaza Community Living Center

4403 Hospital Road

Pascagoula, Mississippi 39581

Phone: 228-762-8960 Fax: 228-769-1810

CLC Pascagoula, LLC, Licensee Johnnie Walters, Administrator

Proprietary Medicaid/Medicare Capacity: 120

River Chase Village

5090 Gautier Vancleave Road Gautier, Mississippi 39553

Phone: 228-522-6700 Fax: 228-522-3383

Sentry Care Inc, Licensee James N. Payne, Administrator

Proprietary Medicaid/Medicare Capacity: 60

Singing River Rehab & Nursing Center

3401 Main Street

Mbss Point, Mississippi 39563

Phone: 228-762-7451 Fax: 228-769-2294

Pensacola Health Trust, Inc., Licensee

Mark M. Odom, Administrator

Proprietary Medicaid/Medicare Capacity: 160

Sunplex Subacute Center

6520 Sun Scope Drive

Ocean Springs, Mississippi 39564

Phone: 228-875-1177 Fax: 228-875-1149

CLC of Ocean Springs, LLC, Licensee James T. Williams, Jr, Administrator

Proprietary Medicare/Medicaid Capacity: 73

Jasper County

Jasper County Nursing Home

15 A South Sixth Street

Bay Springs, Mississippi 39422

Phone: 662-764-2101 Fax: 662-764-2930 James Knotts, Licensee

Marshall Kenneth Posey, Administrator

Public Medicaid Capacity: 110

Jefferson County

Jefferson County Nursing Home

910 Main Street P.O. Box 1089

Fayette, Mississippi 39069

Phone: 601-786-3888 Fax: 601-786-9400

Dudley Guice, Sr., Licensee

Montina Fletcher-Bolton, Administrator

Public

Medicaid/Medicare Capacity: 60

Jefferson Davis County

Jefferson Davis Community Hospital ECF

1320 Winfield Street

P. O. Drawer 1288

Prentiss, Mississippi 39474

Phone: 601-792-4276 Fax: 601-792-2947 Reggie Magee, Licensee

Ora Nell Hooker, Administrator

Non-Profit Medicaid/Medicare Capacity: 60

Jones County

Care Center of Laurel

935 West Drive

Laurel, Mississippi 39440

Phone: 601-649-8006 Fax: 601-426-6366

Care Center of Laurel, Ltd, Licensee

Lisa L. Haskins, Administrator

Proprietary Medicaid/Medicare Capacity: 130

Comfort Care Nursing Center

1100 West Drive

Laurel, Mississippi 39440 Phone: 601-422-0022

Fax: 601-428-7138

South Central Regional Medical Center,

Li censee

Ladd Hatten. Administrator

Public

Medicaid/Medicare Capacity: 126 Jones County Rest Home 683 County Home Road

Ellisville, Mississippi 39437

Phone: 601-477-3334 Fax: 601-477-2172

South Central Regional Medical Center,

Licensee

Sylvia Staples, Administrator

Proprietary
Medicaid/Medicare
Capacity: 122

Laurelwood Community Living Center

1036 West Drive

Laurel, Mississippi 39440

Phone: 601-425-3191 Fax: 601-428-1164

CLC of Laurel, LLC, Licensee

Rene' Read, Administrator

Proprietary Medicaid/Medicare Capacity: 60

Kenper County

Mississippi Care Center of DeKalb

220 Willow Avenue

P.O. Box 577

DeKalb, Mississippi 39328

Phone: 601-743-5888 Fax: 601-743-4506

Kemper County LTC, Inc., Licensee Patty C. Nester, Administrator

Patty C. Nester, Administ Proprietary

Medicaid/Medicare Capacity: 60

Lafayette County

Graceland Care Center of Oxford

1301 Belk Blvd.

Oxford, Mississippi 38655

Phone: 662-234-7821 Fax: 662-234-0294

Lafayette LTC, Inc., Licensee

John B. (Ley) Falkner, Administrator

Mississippi State Veterans Home

120 Veterans Drive

Oxford, Mississippi 38655

Phone: 662-236-7641 Fax: 662-236-7863

Adrian A. Grice, Licensee

Mary Lewis Wilson, Administrator

Public Non-Profit Capacity: 150

Lanar County

Oxford Health & Rehab Center

6428 Highway 11 South

Lumberton, Mississippi 39455

Phone: 601-794-8566 Fax: 601-794-8859

Hyperion Foundation, Inc., Licensee

L. J. Daniels, III, Administrator

Non-Profit

Medicaid/Medicare

Capacity: 120

Windham House of Hattiesburg

37 Hillcrest Drive

Hattiesburg, Mississippi 39402

Phone: 601-264-0058 Fax: 601-264-7329

Lamar Community Care Ctr, LLC, Licensee

April J. Powell, Administrator

Proprietary Capacity: 60

Lauderdale County

Beverly LivingCenter Meridian

(Formerly Beverly Healthcare

Broadmoor)

4728 Highway 39 North

Meridian, Mississippi 39301

Phone: 601-482-8151 Fax: 601-483-6333

Beverly Enterprises-MS, Licensee

Raymond J. Cook, Administrator

Proprietary

Medicaid/Medicare

Capacity: 120

Guardian Angel Healthcare

6434 Dale Drive

P. O. Box 307

Marion, Mississippi 39342

Phone: 601-482-5606 Fax: 601-482-7801

Guardian Angel Healthcare, Inc.,

Li censee

Mark Perritt, Administrator

Proprietary Medicaid/Medicare Capacity: 128

Meridian Community Living Center

517 33rd Street

Meridian, Mississippi 39305

Phone: 601-483-3916

Fax: 601-484-6770

CLC of Meridian, LLC, Licensee

Jim Myrick, Administrator

Propri etary

Medicai d/Medicare

Capacity: 58

Poplar Springs Nursing Center

6615 Poplar Springs Drive

Meridian, Mississippi 39305

Phone: 601-483-5256

Fax: 601-483-7081

Poplar Springs Nursing Center, LLC,

Li censee

Phyllis Nugent, Administrator

Proprietary

Medicare/Medicaid

Capacity: 130

Queen City Nursing Center

1201 28th Avenue

Meridian, Mississippi 39301

Phone: 601-483-1467

Fax: 601-483-1483

Queen City Nursing Center, Inc.,

Li censee

Barbara Howard, Administrator

Proprietary

Medicai d/Medicare

Capacity: 84

The Oaks Rehab and Healthcare Center

(Riley Nursing Center)

3716 Highway 39 North

Meridian, Mississippi 39301

Phone: 601-482-7164

Fax: 601-482-5305

Riley Healthcare, LLC, Licensee

Shirley Graham, Administrator

Proprietary

Medicaid/Medicare

Capacity: 82

Reginald P. White Nursing Center 1451 & 1455 North Lakeland Drive P.O. Box 4128, West Station Meridian, Mississippi 39304

Phone: 601-581-0135 Fax: 601-581-0187

A. Randel Hendrix, Ph.D., Licensee

Wanda Kennedy, Administrator

Public Medicaid Capacity: 228

Lawrence County

Lawrence County Nursing Center

700 Jefferson Street

P.O. Box 398

Monticello, Mississippi 39654

Phone: 601-587-2593 Fax: 601-587-5354

Monticello Community Care Center, LLC,

Li censee

Gary Stafford, Administrator

Non-Profit Medicaid/Medicare Capacity: 60

Leake County

 ${\bf Carthage\ Health\ Care\ Center,\ Inc.}$

1101 East Franklin Street

Carthage, Mississippi 39051 Phone: 601-267-4551

Fax: 601-267-7242

Beverly Enterprises, MS, Inc., Licensee

Charles Small, Administrator

Proprietary
Medicaid/Medicare
Capacity 99

cupacity ou

Leake Memorial ECF

310 Ellis Street

Carthage, Mississippi 39351

Phone: 601-267-1356 Fax: 601-267-1358 David Howell, Licensee

Robert Faulkner, Administrator

Non-Profit Medicaid Capacity: 44

Lee County

Cedars Health Center 2800 West Main Street

Tupelo, Mississippi 38801

Phone: 662-844-1441

Fax: 662-841-8769

Steve McAlilly, Licensee

Gregory Warnick, Administrator

Non-profit Medicaid/Medicare Capacity: 140

Golden LivingCenter Eason

(Beverly Healthcare Eason Boulevard)

2273 South Eason Boulevard Tupelo, Mississippi 38804

Phone: 662-842-2461 Fax: 662-841-2884

GGNSC Tupelo, LLC, Licensee Lisa Robinson, Administrator

Proprietary Medicaid/Medicare Capacity: 120

North Mississippi Medical Center

Baldwyn Nursing Facility 739 4th Street South

739 4^{cm} Street South

Baldwyn, Mississippi 38824

Phone: 662-365-4091
Fax: 662-365-4142
Gerald Wages, Licensee
Mike Bass, Administrator

Non-Profit Medicaid/Medicare Capacity: 107

Tupelo Nursing & Rehab Center

1901 Briar Ridge Road Tupelo, Mississippi 38804

Phone: 601-844-0675

Fax: 662-842-6838

Tupelo Nursing & Rehab Center, LLC,

Li censee

Rhonda Smith, Administrator

Leflore County

Crystal Health & Rehab of Greenwood

907 Highway 82 West

Greenwood, Mississippi 38930

Phone: 662-453-9173 Fax: 662-455-9455

Crystal Health & Rehab of Greenwood,

LLC,,

Li censee

Angela M Whittington, Administrator

Propri etary

Medicai d/Medicare

Capacity: 110

Golden Age

2901 Highway 82 East

Greenwood, Mississippi 38930

Phone: 662-453-6323 Fax: 662-455-9686

Golden Age, Inc., Licensee Thomas E. Hill, Administrator

Non-profit Medicaid/Medicare Capacity: 180

Riverview Nursing & Rehabilitation

Center

1600 West Claiborne Extended Greenwood, Mississippi 38930

Phone: 662-453-8140 Fax: 662-455-3973

Magnolia Healthcare, Inc., Licensee

Mary Rose, Administrator

Non-Profit Medicaid/Medicare Capacity: 120

cupacity. 120

Lincoln County

Country Brook Living Center

525 Brookman Drive

Brookhaven, Mississippi 39601

Phone: 601-833-2350 Fax: 601-835-2358

SSC Brookhaven Operating Co., LLC,

Li censee

Bradley Burt, Administrator

Proprietary
Medicaid/Medicare
Capacity: 121

Golden LivingCenter Brook Manor (Beverly Healthcare Brookhaven)

519 Brookman Drive

Brookhaven, Mississippi 39601

Phone: 601-833-2881 Fax: 601-833-2360

GGNSC Brookhaven, LLC, Licensee Stephanie Barton, Administrator

Proprietary
Medicaid/Medicare

Capacity: 58

Haven Hall Healthcare Center

101 Mills Street

Brookhaven, Mississippi 39601

Phone: 601-833-5608 Fax: 601-833-5285

Magnolia HealthCare, Licensee

Kenneth Smith, Administrator Non-Profit

Medicaid/Medicare Capacity: 81

Silver Cross Home 503 Silver Cross Drive

Brookhaven, Mississippi 39601

Phone: 601-833-2361 Fax: 601-833-3115

Silver Cross Home, Licensee Gussie W. Ashley, Administrator

Non-profit Medicaid/Medicare

Capacity: 60

Lowndes County

Aurora Australis Lodge

310 Emerald Drive

Columbus, Mississippi 39702

Phone: 662-327-8021 Fax: 662-327-8925

Aurora Australis, LLC, Licensee Kathy Kendrick, Administrator

Proprietary
Medicaid/Medicare
Capacity: 120

Trinity Healthcare Center

230 Airline Road

Columbus, Mississippi 39702

Phone: 662-327-9404 Fax: 662-328-1445

Steven L. McAlilly, Licensee

Stanley C. Maynard, Administrator Non-Profit

Medicaid/Medicare Capacity: 60 Vineyard Court Nursing Center

2002 5th Street North

Columbus, Mississippi 39705

Phone: 662-328-1133 Fax: 662-328-0774

Professional Healthcare Management,

Inc.,

Li censee

Sherry Law, Administrator

Proprietary Medicaid/Medicare Capacity: 60

The Windsor Place Nursing and Rehab

Center

81 Windsor Blvd.

Columbus, Mississippi 39702

Phone: 662-241-5518 Fax: 662-241-5590

Windsor Place Nursing & Rehab Ctr, Inc,

Licensee

Mark S. Clay, Administrator

Proprietary Medicaid/Medicare Capacity: 140

Madison County

The Arbor Skilled Nursing Facility 600 South Pear Orchard Road

600 South Pear Orchard Road Ridgeland, Mississippi 39157

Phone: 601-856-2205 Fax: 601-898-8905

The Orchard, Ltd., Licensee Diane W. Bates, Administrator

Proprietary Capacity: 60 Non-participating

Highland Home

638 Highland Colony Parkway Ridgeland, Mississippi 39157

Phone: 601-853-0415 Fax: 601-853-0515

Madison Community Care Center, LLC,

Licensee

Misty D. Linden, Administrator

Proprietary Medicare/Medicaid Capacity: 120 Madison County Nursing Home 1421 A East Peace Street

P. O. Box 488

Canton, Mississippi 39046

Phone: 662-855-5760 Fax: 662-855-5871

Madison County Nursing Home, Board of

Trustees, Licensee

Daniel Logan, Administrator

Non-Profit
Medicaid
Capacity: 95

The Nichols Center 1308 Highway 51 North

P. O. Drawer 720

Madison, Mississippi 39110

Phone: 601-853-4343 Fax: 601-853-9691

The Nicholas Center, LLC, Licensee

Joseph Cokely, Administrator

Proprietary
Medicaid/Medicare
Capacity: 60

St. Catherine's Village-Siena Center

200 Dominican Drive

Madison, Mississippi 39110

Phone: 601-856-0100 Fax: 601-856-0109

Sister M Dorothea Sondgeroth, Licensee

Mary Margaret Judy, Administrator

Non-Profit Non-Participating Capacity: 120

Marion County

Columbia Health & Rehab. Center

1506 North Main Street

Columbia, Mississippi 39429 Phone: 601-736-9557

Phone: 601-736-9557 Fax: 601-736-7523

Dynamic Columbia Operating Co, LLC,

Licensee

Dan Dabney, Administrator

The Grove 11 Pecan Drive

Columbia, Mississippi 39429

Phone: 601-736-4747 Fax: 601-736-4073

J. R. S. M Enterprises, Licensee Jack Bradshaw, Administrator

Proprietary Medicaid Capacity: 80

The Myrtles Nursing Center 1018 Alberta Avenue

Columbia, Mississippi 39429

Phone: 601-731-1745 Fax: 601-736-3886

The Myrtles Nursing Ctr, LLC, Licensee

Jeanette M Crain, Administrator

Proprietary Medicaid/Medicare Capacity: 98

Marshall County

Trinity Mission Health & Rehab

of Great Oaks

Byhalia, Mississippi 38611

Phone: 662-838-3670 Fax: 662-838-3740

Trinity Mission Health & Rehab of

Great Oaks, Licensee Denise Stacks, Administrator Proprietary Medicaid/Medicare

Capacity: 60

Trinity Mission Health & Rehab of Holly Springs

1315 Highway 4 East

Holly Springs, Mississippi 38635

Phone: 662-252-1141 Fax: 662-252-4836

Trinity Mission Health & Rehab of Holly Springs, LLC, Licensee

Craig Johnston, Administrator

Proprietary Medicaid/Medicare Capacity: 120

Monroe County

Care Center of Aberdeen 505 Jackson Street

P. O. Box 211

Aberdeen, Mississippi 39730

Phone: 662-369-6431 Fax: 662-369-6473

Care Center of Aberdeen, Ltd, Licensee

West Westbrooke, Administrator

Proprietary Medicaid/Medicare Capacity: 120

Golden LivingCenter - Amory

(Beverly Healthcare Amory)

1215 Earl Frye Drive

Amory, Mississippi 38821

Phone: 662-256-9344

Fax: 662-256-9991

GGNSC Amory, LLC, Licensee

Donna K. Ballard, Administrator

Proprietary

Medicaid/Medicare

Capacity: 152

River Place Nursing Center

1126 Earl Frye Blvd.

Amory, Mississippi 38821

Phone: 662-257-9919 Fax: 662-257-9530 AMEC. LLC. Licensee

Reynolds Fortenberry, Administrator

Proprietary Capacity: 60

Montgonery County

Winona Manor Nursing Home

627 Middleton Road

Winona, Mississippi 38967

Phone: 662-283-1260 Fax: 662-283-4704

Centennial Healthcare Property, Licensee

Marvell Morgan, Administrator

Proprietary Medicaid/Medicare

Capacity: 120

Neshoba County

Choctaw Residential Center 135 Hospital Circle

Philadelphia, Mississippi 39350

Phone: 601-656-2582 Fax: 601-656-0670

Mississippi Band of Choctaw Indians,

Licensee

Judy I. Rudolph, Administrator

Proprietary Medicaid Capacity: 120

Hilltop Manor , Inc. 101 Kirkland Street Union, Mississippi 39365 Phone: 601-774-8233

Hilltop MS Healthcare LLC, Licensee Dewanda S. Page, Administrator

Proprietary
Medicaid/Medicare

Fax: 601-774-5177

Capacity: 60

Neshoba County Nursing Home 1001 Holland Avenue

P. O. Box 648

Philadelphia, Mississippi 39350

Phone: 601-663-1200
Fax: 601-663-1497
Marvin Page, Licensee

Robert W. Cole, Administrator

Public

Medicaid/Medicare Capacity: 148

Newton County

Bedford Care Center of Newton 1009 South Main Street Newton, Mississippi 39345

Phone: 601-683-6601 Fax: 601-683-3081

Bedford Care Center of Newton,

Li censee

Frances Griffin, Administrator

Proprietary Medicaid/Medicare Capacity: 120 J. G. Alexander Nursing Center

25112 Hi ghwway 15

Union, Mississippi 39365 Phone: 601-774-5065

Phone: 601-774-5065 Fax: 601-774-5535

Alliance-Laird Nursing Home, LLC,

Li censee

Elizabeth Mitchell, Administrator

Non-profit Medicaid/Medicare

Capacity: 60 Licensed 3/01/06

Noxubee County

Noxubee County Nursing Home 606 North Jefferson Street

P. O. Box 480

Macon, Mississippi 39341

Phone: 662-726-2097 Fax: 6620726-9588

James Gillespie, Licensee Linda Nichols, Administrator

Public
Medicaid
Capacity: 60

Oktibbeha County

The Carrington Nursing Center

307 Reed Road

P. O. Box 908

Starkville, Mississippi 39759

Phone: 662-323-2202 Fax: 662-323-2414

The Carrington LLC, Licensee Lacey J. Vowell, Administrator

Proprietary Medicaid/Medicare Capacity: 60

Starkville Manor Nursing Home

1001 Hospital Road

P.O. Box 1466

Starkville, Mississippi 39760

Phone: 662-323-6360 Fax: 662-323-4413

Starkville Manor Healthcare, LLC,

Li censee

Stacy Morgan, Administrator

Panola County

Golden LivingCenter - Batesville (Beverly Healthcare of Batesville)

154 Woodland Road

Batesville, Mississippi 38606

Phone: 662-563-5636 Fax: 662-563-5815

GGNSC Batesville, LLC, Licensee Antionette Lambert, Administrator

Proprietary Medicaid/Medicare Capacity: 130

 $Sard is \ \ Community \ \ Nursing \ \ Home$

613 East Lee Street

Sardis, Mississippi 38666

Phone: 662-487-2720 Fax: 662-487-0040

Sardis Community Nursing Home, LLC,

Li censee

Brenda D. Riley, Administrator

Non-profit Medicaid/Medicare

Capacity: 60

Pearl River County

 $\hbox{ Covenant Health \& Rehab of Picayune } \\$

1620 Read Road

Picayune, Mississippi 39573

Phone: 601-798-1811 Fax: 601-798-2362

Covenant Health & Rehab of Picayune, LP,

Li censee

Keri H. Ladner, Administrator

Proprietary Medicaid/Medicare Capacity: 120

Pearl River County Nursing Home

305 West Moody Street

P.O. Box 392

Poplarville, Mississippi 39470

Phone: 601-795-4543 Fax: 601-795-9863 H. S. Garrett, Licensee

Dorothy C. Bilbo, Administrator

Non-Profit Medicaid Capacity: 126

Perry County

Perry County Nursing Center

206 Bay Avenue

P. O. Box 1620

Richton, Mississippi 39476

Phone: 601-788-2490 Fax: 601-788-2499

Perry Community Care Center, LLC,

Li censee

Carl L. Young, Administrator

Non-Profit

Medicai d/Medicare

Capacity: 60

Pike County

Camellia Estates

1714 White Street

McComb, Mississippi 39648

Phone: 601-250-0066 Fax: 601-250-0640

Pike Community Care Center, LLC,

Li censee

Charlotte Marshall, Administrator

Non-Profit Capacity: 30

McComb Extended Care & Nursing Home

501 South Locust Street

McComb, Mississippi 39648

Phone: 601-684-8111 Fax: 601-684-2881

McComb Extended Care, LLC, Licensee

Kathy P. Hazelip, Administrator

Proprietary

Medicaid/Medicare

Capacity: 145

McComb Nursing & Rehab Center

415 Marion Avenue

 $\begin{tabular}{ll} McComb, & Mississippi, & 39648 \end{tabular} \label{table_equation}$

Phone: 601-684-8700 Fax: 601-249-2982

McComb Nursing & Rehab Center, LLC,

Li censee

Sandra Hall, Administrator

Proprietary Medicaid/Medicare

Pontotoc County

Graceland Care Center of Pontotoc 278 Eight Street West

P. O. Box 547

Pontotoc, Mississippi 38863

Phone: 662-489-6411 Fax: 662-489-8498

Pontotoc LTC, Inc., Licensee Donna Stephens, Administrator Proprietary

Medicaid/Medicare Capacity: 60

Pontotoc Nursing Home 176 South Main Street P.O. Box 790

Pontotoc, Mississippi 38863

Phone: 662-488-7640
Fax: 662-488-7675
Gerald Wages, Licensee
Fred B. Hood, Administrator
Non-Profit
Medicaid/Medicare

Medicaid/Medica Capacity: 44

Sunshine Health Care Center 1677 Highway 9 North Pontotoc, Mississippi 38863

Phone: 662-489-1189 Fax: 662-489-6634

Sunshine Health Care Ctr, Inc., Licensee

Kelly Fesmire, Administrator

Proprietary Medicaid/Medicare Capacity: 60

Prentiss County

The Landmark Nursing & Rehab Center 100 Lauren Drive

100 Lauren Drive

Booneville, Mississippi 38829

Phone: 662-720-0972 Fax: 662-720-0977

Travis Childers, Licensee David Horn, Administrator

Proprietary Capacity: 80 Longwood Community Living Center

200 Long Street

P. O. Box 326

Booneville, Mississippi 38829

Phone: 662-728-6234 Fax: 662-728-6944

CLC of Booneville, LLC, Licensee

Teresa W. Davis, Administrator

Proprietary Medicaid/Medicare Capacity: 64

Quitnan County

Quitman County Nursing Home 1350 Getwell Drive

Marks, Mississippi 38646

Phone: 662-326-8031 Fax: 662-326-2717

Quitman County Nursing Home, LLC, Licensee Barbara Learned, Administrator

Proprietary Medicaid Capacity: 60

Rankin County

Brandon Court Nursing Home

100 Burhman Road

Brandon, Mississippi 39042

Phone: 601-664-2259 Fax: 601-664-2260

Rankin Community Care Center, LLC,

Li censee

Tony L. Wehunt, Administrator

Proprietary Medicaid/Medicare Capacity: 100

Brandon Nursing & Rehab Center 355 Crossgates Boulevard Brandon, Mississippi 39042

Phone: 601-825-3192 Fax: 601-825-6398

Brandon Nursing & Rehab Center, LLC,

Li censee

Eric McMillan, Administrator

Proprietary Medicaid/Medicare Capacity: 230 Briar Hill Rest Home 1201 Gunter Road

Florence, Mississippi 39073

Phone: 601-939-6371 Fax: 601-939-6228

Briar Hill Rest Home, LLC, Licensee E. Charlene Quarles, Administrator

Proprietary Medicaid/Medicare Capacity: 60

Jaquith Nursing Home - Adams Inn

3550 Highway 468 West

P. 0. Box 207 Building 31

Whitfield, Mississippi 39193

Phone: 601-351-8015 Fax: 601-351-8243

James G. Chastain, Licensee Gerald Reed, Administrator

Public Medicaid Capacity: 59

Jaquith Nursing Home -Jaquith Inn

3550 Highway 468 West

P.O. Box 207
Building 78 & 69

Whitfield, Mississippi 39193

Phone: 601-351-8211 Fax: 601-351-8243

James G. Chastain, Licensee Marac Lewis. Administrator

Non-Profit Medicaid Capacity: 87

Jaquith Nursing Home - Jefferson Inn

3550 Highway 468 West

P. O. Box 207
Building 29 & 33

Whitfield, Mississippi 39193

Phone: 601-351-8151 Fax: 601-351-8243

James G. Chastain, Licensee Keith Grubbs, Administrator

Non-Profit Medicaid Capacity: 86 Jaquith Nursing Home - Madison Inn

3550 Highway 468 West

P. O. Box 207 Building 28 & 34

Whitfield, Mississippi 39193

Phone: 601-351-8151 Fax: 601-351-8243

James G. Chastain, Licensee John Keith Grubbs, Administrator

Non-Profit Medicaid Capacity: 85

Jaquith Nursing Home - Monroe Inn

3550 Highway 468 West

P.O. Box 207 Building 40 & 41

Whitfield, Mississippi 39193

Phone: 601-351-8103 Fax: 601-351-8243

James G. Chastain, Licensee Jim Dedeaux, Administrator

Non-Profit Medicaid Capacity: 88

Jaquith Nursing Home - Washington Inn

3550 Highway 468 West

P. O. Box 207 Building 46 & 48

Whitfield, Mississippi 39193

Phone: 601-351-8411 Fax: 601-351-8243

James G. Chastain, Licensee Marc Lewis, Administrator

Non-Profit Medicaid Capacity: 74

Methodist Specialty Care Center 1 Layfair Drive, Suite 500

Flowood, Mississippi 39232

Phone: 601-420-7760 Fax: 601-420-7770

Miss. Methodist Hospital & Rehab

Center, Inc., Licensee Jan Robertson, Administrator

Non-Profit Medicaid Capacity: 60

Scott County

S. E. Lackey Convalescent Home

266 First Avenue

Forest, Mississippi 39117

Phone: 601-469-3951 Fax: 601-469-3681

Joseph S. McNulty, III, Licensee Donna G. Riser, Administrator

Non-Profit Non-Participating Capacity: 20

Mississippi Care Center of Morton

96 Old Highway 80 East Morton, Mississippi 39117

Phone: 601-732-6361 Fax: 601-732-2220

Scott County LTC, Licensee Stephen N. Pace, Administrator

Proprietary Medicaid/Medicare Capacity: 120

Sharkey County

Heritage Manor of Rolling Fork

431 West Race Street

P.O. Box 279

Rolling Fork, Mississippi 39159

Phone: 662-873-6218 Fax: 662-873-6050

Rolling Fork HealthCare, LLC, Licensee Walter M Gorton, Jr., Administrator

Proprietary Medicaid/Medicare Capacity: 54

Simpson County

Bedford Care Center of Mendenhall

925 West Mangum Avenue

Mendenhall, Mississippi 39114

Phone: 601-847-1311 Fax: 601-847-0857

Bedford Care Center of Mendenhall, LLC,

Li censee

Carolyn Davis, Administrator

Proprietary Medicaid/Medicare Capacity: 60 Hillcrest Nursing Center 1401 First Avenue, N.E. Magee, Mississippi 39111 Phone: 601-849-0384

Hillcrest Nursing Center, LLC, Licensee

Cherry L. Jones, Administrator

Proprietary Medicaid/Medicare Capacity: 120

Fax: 601-849-9327

Smith County

Rolling Acres Retirement Center

309 Magnolia Drive

P. O. Box 128

Raleigh, Mississippi 39153

Phone: 601-782-4244 Fax: 601-782-9616

Rolling Acres Retirement Center, Inc.,

Licensee

Cleta Millins. Administrator

Proprietary Medicaid Capacity: 121

Stone County

Azalea Gardens Nursing Center

530 Hall Street

Wiggins, Mississippi 39577

Phone: 601-928-5281 Fax: 601-928-9090 H. C. Cain, Licensee

Joan E. Smith, Administrator

Proprietary Medicaid/Medicare Capacity: 149

Stone County Nursing & Rehab Center

1436 East Central Avenue Wiggins, Mississippi 39577

Phone: 601-928-1889 Fax: 601-928-2335

Stone County Nursing & Rehab Center,

Inc., Li censee

Robert McBeth, Administrator

Proprietary Medicaid/Medicare Capacity: 59

Sunflower County

Indianola Health & Rehab. Center 401 Highway 82 West

Indianola, Mississippi 38751

Phone: 662-887-2682 Fax: 662-887-3817

Dynamic Indianola Operating Company,

LLC.

Licensee

Rebecca Rylee, Administrator

Proprietary Medicaid/Medicare Capacity: 75

Ruleville Nursing & Rehab Center

800 Stansel Drive

Ruleville, Mississippi 38771

Phone: 662-756-4361 Fax: 662-756-2788

Ruleville Nursing & Rehab Center, LLC,

Li censee

Tina Alexander, Administrator

Proprietary Medicaid/Medicare Capacity: 109

Walter B. Crook Nursing Facility

840 North Oak Avenue

P.O. Box 369

Ruleville, Mississippi 38771

Phone: 662-756-2711 Fax: 662-756-4114

Mark Blackwood, Licensee

Bonnie Hatten Thorton. Administrator

Public

Medicaid/Medicare Capacity: 60

Tallahatchie County

Tallahatchie General Hospital Extended Care Facility

201 South Market Street

P. O. Box 230

Charleston, Mississippi 38921

Phone: 662-647-5535 Fax: 662-647-3677

Bobby J. Brunson, Jr., Licensee &

Administrator

Public. Medi cai d Capacity: 68

Tate County

Senatobia Convalescent Center

402 Getwell Drive

Senatobia, Mississippi 38668

Phone: 662-562-5664 Fax: 662-562-0054

Long Term Care, Inc., Licensee Thomas Hand, Administrator

Proprietary Medicaid/Medicare Capacity: 120

Tippah County

Golden LivingCenter - Ripley

(Beverly Healthcare Ripley)

101 Cunningham Street

Ripley, Mississippi 38663

Phone: 662-837-3011 Fax: 662-837-0230

GGNSC Ripley, LLC, Licensee

Roger Jordan, Administrator

Proprietary

Medicai d/Medicare

Capacity: 140

Rest Haven Nursing Home

103 Cunningham Drive

Ripley, Mississippi 38663

Phone: 662-837-3062

Fax: 662-837-1395

Vanguard of Ripley, LLC, Licensee

Aileen Holt, Administrator

Proprietary

Medicaid/Medicare

Capacity: 60

Tippah County Nursing Home 1005 City Avenue North

P. O. Box 499

Ripley, Mississippi 38663

Phone: 662-837-9221 Fax: 662-837-2110

Barry Hobson, Licensee

Jerry Y. Green, Administrator

Non-Profit

Medicaid/Medicare

Tishomingo County

Tishomingo Community Living Center

1410 West Quitman Street

P. O. Box 562

Iuka, Mississippi 38852

Phone: 662-423-3422 Fax: 662-423-5259

CLC of Iuka, LLC, Licensee

Pamela Lovelace Bates, Administrator

Proprietary Medicaid/Medicare Capacity: 73

Tishomingo Manor 230 Khaki Street

Iuka, Mississippi 38852

Phone: 662-423-9112 Fax: 662-423-9121

Tishomingo Community Care Center, LLC,

Licensee

Debra C. Estes, Administrator

Proprietary Medicaid/Medicare Capacity: 105

Tunica County

Tunica Nursing Home 1024 Highway 61 South

Tunica, Mississippi 38676

Phone: 662-363-3164 Fax: 662-363-4191

Tunica Nursing Home, LLC, Licensee

Barbara Lenard, Administrator

Proprietary Medicaid Capacity: 60

Union County

Graceland Care Center of New Albany

118 South Glenfield Road

New Albany, Mississippi 38652

Phone 662-534-9506 Fax: 662-534-2407

Union LTC, Inc., Licensee

Karen L. Clayton, Administrator

Proprietary
Medicaid/Medicare
Capacity: 120

Union County Health & Rehab 1111 Bratton Road

New Albany, Mississippi 38652

Phone: 662-539-0502 Fax: 662-539-0602

Union County Health & Rehab Ctr, Inc.,

Li censee

Carolyn Wilson, Adminstrator

Proprietary Medicare/Medicaid Capacity: 60

Walthall County

Billdora Nursing Home

314 Enoch Street

Tylertown, Mississippi 39667

Phone: 601-876-2173 Fax: 601-876-6776

Billdora Nursing Home, Licensee Hollis Day, Jr., Administrator

Proprietary Medicaid/Medicare

Capacity: 77

Golden LivingCenter - Tylertown (Beverly Healthcare Tylertown)

200 Medical Circle

P. O. Box 112

Tylertown, Mississippi 39667

Phone: 601-876-2107 Fax: 601-876-5990

GGNSC Tylertown, LLC, Licensee Gayle Bullock, Administrator

Proprietary Medicaid/Medicare Capacity: 60

Warren County

Covenant Health & Rehab of Vicksburg

2850 Porters Chapel Road

Vicksburg, Mississippi 39180

Phone: 601-638-9211 Fax: 601-636-4986

Covenant Health & Rehab of Vicksburg,

LLC.

Licensee

Peggy Mingee, Administrator

Proprietary

Medicaid/Medicare

Heritage House Nursing Center

3103 Wisconsin Avenue

P.O. Box 820485

Vicksburg, Mississippi 39180

Phone: 601-638-1514 Fax: 601-638-8738

Community Care Center of Vicksburg, LLC,

Li censee

Robert Greer, Administrator

Non-Profit Medicaid/Medicare Capacity: 60

River Region Skilled Nursing Facility West Campus 1111 North Frontage Road Vicksburg, Mississippi 39180

Phone: 601-619-3291 Fax: 601-631-6094

Philip Clendenin, Licensee Sabrina Cagle, Administrator

Proprietary Medicare Capacity: 25 Closed

Shady Lawn Nursing Home 60 Shady Lawn Place

Vicksburg, Mississippi 39180

Phone: 601-636-1448
Fax: 601-636-8811
Shady Lawn LLC, Licensee

James E. Rife, Sr., Administrator

Proprietary Medicaid/Medicare Capacity: 100

Vicksburg Convalescent Home

1708 Cherry Street

Vicksburg, Mississippi 39180

Phone: 601-638-3632 Fax: 601-638-3998

Vicksburg Convalescent LLC, Licensee

Amy U. Brown, Administrator

Proprietary Medicaid/Medicare Capacity: 100

Washington County

Arnold Avenue Nursing Home

402 Arnold Avenue

Greenville, Mississippi 38701

Phone: 662-332-0318 Fax: 662-335-7892

Magnolia Healthcare, Inc., Licensee

Diane Kelly, Administrator

Non-Profit Medicaid/Medicare Capacity: 60

Autumn Leaves Nursing Home 570 North Solomon Street

Greenville, Mississippi 38703

Phone: 662-335-5863 Fax: 662-335-5874

Magnolia Healthcare, Inc, Licensee Selena M Knox-Binion, Administrator

Non-profit Medicaid/Medicare Capacity: 60

Legacy Manor Nursing & Rehab Center 1935 North Theobald Street Extended Greenville, Mississippi 38703

Phone: 662-334-4501 Fax: 662-335-4989

American Legacy Property, LLC, Licensee

J. Linda Byrd, Administrator

Non-Profit Medicaid/Medicare Capacity: 60

Miss. Care Center of Greenville

1221 East Union Street

Greenville, Mississippi 38703

Phone: 662-335-5811 Fax: 662-332-2551

Washington County LTC, Inc., Licensee

Tessa Cooper, Administrator

Proprietary Medicaid/Medicare Capacity: 116

Washington Care Center 1920 Lisa Drive Ext.

Greenville, Mississippi 38703

Phone: 662-335-2897 Fax: 662-335-2130

 $Washington \ Care \ Center, \ LLC, \ Licensee$

Myra Joy Lehman, Administrator

Proprietary Capacity: 60

Wayne County

Pine View Health Care Center

1304 Walnut Street

Waynesboro, Mississippi 39367

Phone: 601-735-9025 Fax: 601-735-0813

Pensacola Health Trust, Inc., Licensee

Joan B. Stanford, Administrator

Proprietary Medicaid/Medicare Capacity: 90

Webster County

Golden LivingCenter - Eupora (Beverly Healthcare Eupora)

200 Walnut Avenue

Eupora, Mississippi 39744

Phone: 662-258-8293 Fax: 662-258-2345

GGNSC Eupora, Inc., Licensee Gerald C. Gary, Administrator

Proprietary Medicaid/Medicare Capacity: 119

Webster Health Services Nursing Facility

500 Veterans Memorial Blvd. Eupora, Mississippi 39744

Phone: 662-258-6221
Fax: 662-258-9291
John Heer, Licensee
Bob Jones, Administrator

Non-Profit Medicaid Capacity: 36

Wilkinson County

Wilkinson County Nursing Center 166 South Lafayette Street

P.O. Box 310

Centreville, Mississippi 39631

Phone: 601-645-5253 Fax: 601-645-6389

Winston County Nursing Center, LLC,

Li censee

Justin W. Johnson, Administrator

Proprietary Medicaid/Medicare Capacity: 105

Winston County

Care Center of Louisville 543 East Main Street

P. O. Box 542

Louisville, Mississippi 39339

Phone: 662-773-8047 Fax: 662-773-2530

Care Corps MS III, Licensee Deborah G. White, Administrator

Proprietary Medicaid/Medicare Capacity: 60

Winston County Nursing Home

562 East Main Street

Louisville, Mississippi 39339

Phone: 662-773-6211 Fax: 662-773-6223 Lex Taylor, Licensee

W. Dale Saulters, Administrator

Non-profit Medicaid/Medicare Capacity: 120

Yalobusha County

Yalobusha County Nursing Home

630 South Main Street

P. O. Box 728

Water Valley, Mississippi 38965

Phone: 662-473-1411
Fax: 662-473-4922
Linda Ingram, Licensee
Terry Varner, Administrator

Public Medicaid Capacity: 120

Yazoo County

Martha Coker Convalescent Home

401 East Ninth Street

Yazoo City, Mississippi 39194

Phone: 662-746-4621 Fax: 662-746-5709

Richard A. Darden, Jr., Licensee Julie M Hoffman, Administrator

Non-Profit

Non-Parti ci pati ng

Yazoo City Health & Rehab. Center 925 Calhoun Avenue

Yazoo City, Mississippi 39194

Phone: 662-746-6651 Fax: 662-746-6090

Dynamic Yazoo City Operating Company,

LLC, Licensee

Roy Dumas, Administrator

Proprietary

Medicaid/Medicare Capacity: 180

Licensed ICF/Ms

Coahona County

Delta Manor

701 Highway 322 West

Clarksdale, Mississippi 38614

Phone: 662-627-2212 Fax: 662-627-1727

Thomas D. Scott, Licensee Linda M Brady, Administrator

Proprietary Medicaid Capacity: 132

Harrison County

South ${\bf Mississippi}$ Regional Center

1170 West Railroad Street

Long Beach, Mississippi 39560

Phone: 228-868-2923 Fax: 228-865-9364

Albert R. Hendrix, Ph.D., Licensee Pamela C. Baker, Ph.D., Administrator

Public Medicaid Capacity: 260

Jones County

Clover Circle ICF/MR Ellisville State School

1101 Highway 11 South

Ellisville, Mississippi 39437 Phone: 601-477-9384, Ext. 294

Fax: 601-477-5694

A. Randel Hendrix, Ph.D., Licensee

Candace Norris, Administrator

Public Medicaid Capacity: 197

Paul D. Cotton ICF/MR Ellisville State School

1101 Highway 11 South

Ellisville, Mississippi 39437

Phone: 601-477-9384 Fax: 601-477-5694

A. Randel Hendrix, Ph.D., Licensee

Andria Wade. Administrator

Public Medicaid Capacity: 94 Hillside ICF/MR

Ellisville State School 1101 Highway 11 South

Ellisville, Mississippi 39437

Phone: 601-477-9384 Fax: 601-477-5694

A. Randel Hendrix, Ph. D, Licensee

Cynthia Cooley, Administrator Public

Medicaid Capacity: 138

Pecan Grove ICF/MR

Ellisville State School

1101 Highway 11 South

Ellisville, Mississippi 39437

Phone: 601-477-9384 Fax: 601-477-5694

A. Randel Hendrix, Ph.D., Licensee

James Walters, Administrator

Public
Medicaid
Capacity: 283

Lafayette County

Woodlane ICF/MR

North Mississippi Regional Center

967 Regional Center Drive

Oxford, Mississippi 38655

Phone: 662-234-1476 Fax: 662-234-1699

A. Randel Hendrix, Ph.D., Licensee

Carole B. Haney, Administrator

Public Medicaid Capacity: 491

Increased from 470 2/06/06

Lincoln County

Lincoln Residential Center

524 Brookman Drive

Brookhaven, Mississippi 39601

Phone: 601-835-1884 Fax: 601-833-0430 Thomas Scott, Licensee

Charlyn Stafford Beeson, Administrator

Proprietary Medicaid Capacity: 140

Madison County

Canton Manor

1145 East Tisdale Avenue Canton, Mississippi 39046

Phone: 662-859-6712 Fax: 662-859-2355

Thomas D. Scott, Licensee Albertha Miller, Administrator

Proprietary Medicai d Capacity: 132

Oktibbeha County

Rolling Hills Development Center 200 Womack Road Starkville, Mississippi 39759 Phone: 662-323-9183

Fax: 662-323-1089

Thomas D. Scott, Licensee Chuck Prestwood, Administrator

Proprietary Medi cai d Capacity: 140

Rankin County

Hudspeth Regional Center Highway 475 South P.O. Box 127-B Whitfield, Mississippi 39193

Phone: 601-664-6000

A. Randel Hendrix, Licensee

John P. Lipscomb, Ph.D., Administrator

Non-Profit Medi cai d Capacity: 415

Simpson County

Millcreek. ICF/MR

900 First Avenue, Northeast Magee, Mississippi 39111

Phone: 601-849-4221 Fax: 601-849-6427

Kevin P. Sheehan. Licensee Lisa B. Hilton, Administrator

Proprietary Medi cai d

Capacity: 125 W. L. Jaquith ICF/MR Boswell Regional Center 1049 Hi ghway 149 P. O. Box 128

Magee, Mississippi 39111 Phone: 601-867-5000 Fax: 601-849-2586

A. Randel Hendrix, Licensee Bruce W. Womack, Administrator

Public Medicaid

Licensed Psychiatric Residential Facilities

DeSoto County

 $Parkwood\ Behavioral\ Health\ System$

8135 Goodman Road

Olive Branch, Mississippi 38654

Phone: 662-895-4900 Fax: 662-895-4403

M Andrew Mayo, Ph. D., Licensee

& Administrator

Proprietary Medicaid Capacity: 40

Harrison County

Specialized Treatment Facility

14426 James Bond Road

Gulfport, Mississippi 39503

Phone: 228-328-6000 Fax: 228-328-6035

Sandy A. Rogers, Ph.D., Licensee &

Admi ni strator

Public Capacity: 48

Hinds County

Cares Center, Inc.

402 Wesley Avenue

Jackson, Mississippi 39202

Phone: 601-352-7784 Fax: 601-355-3703

David Sanders, Licensee

Jerry Jackson, Administrator

Non-profit Capacity: 44

Lauderdale County

The Crossings

5000 Highway 39 North

Meridian, Mississippi 39301

Phone: 601-483-5452 Fax: 601-581-9944

PSI Crossings, LLC, Licensee

Stacy Rae Andreacchio, Administrator

Proprietary Capaciaty: 60

Pontotoc County

Millcreek of Pontotoc

1814 Highway 15 North

P. O. Box 619

Pontotoc, Mississippi 38863

Phone: 662-488-8878 Fax: 662-488-8767

Kevin Sheehan, Licensee

Matt Wiltshire, Administrator

Proprietary Medicaid Capacity: 51

Simpson County

Millcreek Psychiatric Residential

Treatment Facility

900 First Avenue, Northeast

P. O. Box 1160

Magee, Mississippi 39111

Phone: 601-849-4221

Fax: 601-849-6427 Kevin P. Sheehan, Licensee

Lisa Hilton, Administrator

Proprietary Medicaid

Capacity: 57

Winston County

Diamond Grove Center 2311 Highway 15 South

P. O. Box 848

Louisville, Mississippi 39339

Phone: 662-779-0119 Fax: 662-779-0126

Diamond Grove Center, Licensee

Patrick R. Swoopes, Administrator

Non-Profit Capacity: 30

Licensed Personal Care Hones

Adans County

Arnold's Personal Care Home 722 North Rankin Street Natchez, Mississippi 39120

Phone: 601-442-7519

Rebecca N. Foreman, Licensee

& Administrator Proprietary Capacity: 15

Magnolia House 311 Highland Boulevard Natchez, Mississippi 39120

Phone: 601-446-5097 Fax: 601-446-5097

Sentry Care, Inc., Licensee Lisa Welsh, Administrator

Proprietary Capacity: 46

Alcorn County

Country Cottage Corinth 3002 North Polk Street Corinth, Mississippi 38834 Phone: 662-287-7811 Wade C. White, Licensee April Davis, Administrator

Proprietary Capacity: 29

Dogwood Plantation of Corinth 1101 Levee Road

Corinth, Mississippi 38834

Phone: 662-286-7021 Fax: 662-286-7074

DuJuana Frazier Thompson, Licensee Tamara L. Hartnell, Administrator

Proprietary Capacity: 40

Attala County

Atwood Personal Care Home #1 406 North Jackson Street Kosciusko, Mississippi 39090

Phone: 662-289-2590 Fax: 662-289-3334

Atwood Personal Care Home, Inc, Licensee

Mark P Atwood, Administrator

Proprietary Capacity: 9

Atwood Personal Care Home #2

328 Goodman Street

Kosciusko, Mississippi 39090

Phone: 662-289-2547 Fax: 662-289-3334

Atwood Personal Care Home, Inc, Licensee

Mark P. Atwood, Administrator

Proprietary Capacity: 31

Bolivar County

Cleveland Personal Care Community

800 Third Street

Cleveland, Mississippi 38732

Phone: 662-846-6160 Fax: 662-846-6164

Cleveland Personal Care Home

Residential Living, LLC, Licensee

Megan Young, Administrator

Proprietary Capacity: 95 Assisted Living

Cornerstone Personal Care Home

102 East McWilliams Street

P. O. Box 126

Winstonville, Mississippi 38781

Phone: 662-741-2703

Charline Brandon, R.N., Licensee &

Administrator Non-profit Capacity: 16

Indywood Estate

218 Ronaldman Road

Cleveland, Mississippi 38732

Phone: 662-843-7885 Fax: 662-843-7985

Indywood Estate, LLC, Licensee Shirley Edmondson, Administrator

Proprietary Capacity: 38

Lawson Personal Care Home

407 Old Highway 61 Shaw, Mississippi 38773 Phone: 662-754-3278 Fax: 662-754-3807

Helen F. Lawson. Licensee &

Administrator Proprietary Capacity: 13

Calhoun County

Bruce Nursing Center Personal Care Home 176 Highway 9 North

P. O. Box 1280

Bruce, Mississippi 38915 Phone: 662-412-5100

Fax: 662-412-5122

Bruce Nursing Center, Licensee Stanley Northrip, Administrator

Public Leased Capacity: 20 Assisted Living

Chickasaw County

Langford's Magnolia Personal Care Home

127 Country Road 31

Houston, Mississippi 38851

Phone: 662-456-9400 Fax: 662-628-4018

Nancy A. Langford, Licensee &

Administrator Proprietary Capacity: 24

Clarke County

Golden Meadow

4043 Country Road 110

Shubuta, Mississippi 39360

Phone: 601-776-2019 Fax: 601-735-5180

G. Keith Winters, Licensee

& Administrator

Proprietary

Capacity: 20

Clay County

Fondern's Personal Care Home

20016 Dill Road

Pheba, Mississippi 39755

Phone: 662-494-7119

Betty Fondern-Phelps, Licensee &

Admi ni strator

Proprietary

Capacity: 7

Waverly Care Home

315 West Broad Street

P.O. Box 797

West Point, Mississippi 39773

Phone: 662-494-0074

Fax: 662-494-7189

Robin B. Foster, Licensee &

Admi ni strator

Proprietary

Capacity: 21

Coahona County

Flowers Glen Personal Care

1251 Lee Drive

Clarksdale, Mississippi 38614

Phone: 662-627-2222 Fax: 662-627-1703

Steve McAlilly, Licensee

William F. Lewis, Administrator

Non-profit Capacity: 36

Covington County

Covington Ridge Retirement Personal

Care Home

100 Covington Ridge Place #30

Collins, Mississippi 39428

Phone: 601-765-1100

Fax: 601-765-1101

Kevin Cooksey, Licensee

Melinda Lott, Administrator

Propri etary

Capacity: 36

DeSoto County

Hermitage Gardens of Southaven

108 Clarington Drive

Southaven, Mississippi 38671

Phone: 662-349-9350

Fax: 662-349-7053

Five Star Quality Care MS, LLC, Licensee

Laura Hollowell, Administrator

Proprietary

Capacity: 65

Assisted Living/Alzehimer's

Olive Grove Terrace

(Formerly Dogwood Plantation of Olive

Branch)

9684 Goodman Road

Olive Branch, Mississippi 38654

Phone: 662-895-7609

Fax: 662-895-3501

Olive Brance Residential, LLC, Licensee

Iris Tyler, Administrator

Wesley Meadows Retirement Community

1325 McIngvale Road

P. O. Box 487

Hernando, Mississippi 38632

Phone: 662-429-2070 Fax: 662-429-2496

Stephen L. McAlilly, Licensee

Marian Norwood, Administrator

Non-Profit Capacity: 30 Assisted Living

Forrest County

Country Comfort Personal Care Home

330 Pop Runnels Road

Petal, Mississippi 39465

Phone: 601-545-7603 Fax: 601-544-0136

Doyle Rushing, Licensee

Jo Ann Rushing, Administrator

Proprietary Capacity: 16

Hartford Place Personal Care

705 Hall Avenue

Hattiesburg, Mississippi 39401

Phone: 601-545-8333 Fax: 601-545-8399

Jack C. Cooley, II, Licensee

& Administrator

Proprietary

Capacity: 20

Loyalton of Hattiesburg

103 Fox Chase Drive

Hattiesbsurg, Mississippi 39402

Phone: 601-271-2177 Fax: 601-271-2411

Daniel R. Baty, Licensee

Pamela M Kelly, Administrator

Proprietary Capacity: 90 Assisted Living

Pine Meadow Alzheimer Special

Care Center

107 Fox Chase Drive

Hattiesburg, Mississippi 39402

Phone: 601-271-8480 Fax: 601-271-2510

Daniel R. Baty, Licensee

Pam Ball, RN, Administrator

Proprietary Capacity: 56

Assisted Living/ Alzheimer's

George County

Willie Banks Center

(Formerly Golden Age Home)

578 Park Street

Lucedale, Mississippi 39452

Phone: 601-766-0401

Mary Ellen Banks, Licensee

Sharlane Blackston, Administrator

Proprietary Capacity: 10

Benndale Personal Care Home

118 Golden Years Drive

Lucedale, Mississippi 39452

Phone: 601-945-5100

Juanita Marre Casey, Licensee

& Administrator

Propri etary

Capacity: 11

Ramsey Springs Village

258 Vestry Road

Perkinston, Mississippi 39573

Phone: 601-945-2862 Fax: 601-945-2865

Prasant Desai. Licensee & Administrator

Capacity: 24

Silvercrest Personal Care

1272 Highway 98 West

Lucedale, Mississippi 39452

Phone: 601-947-9312

Proprietary

Rita L. Perkins, Licensee &

Administrator Capacity: 9

Smith Manor

15255 Highway 613

Lucedale, Mississippi 39452

Phone: 601-947-7796

Mark Smith, Licensee & Administrator

Proprietary Capacity: 14

Grenada County

Graceland of Grenada

1855 Hill Drive

Grenada, Mississippi 38901

Phone: 662-226-8556 Fax: 662-229-0556

Graceland of Grenada, LLC, Licensee

Becky Adams, Administrator

Proprietary

Capacity: 38

Graceland of Grenada North 21 Rosemont Drive

Grenada, Mississippi 38901

Phone: 662-226-3363 Fax: 662-226-5406

Graceland Of Grenada North, LLC,

Licensee

Becky Adams, Administrator

Proprietary Capacity: 20

Hancock County

Woodland Village Nursing Center Personal Care Home

5427 Gex Road

Diamondhead, Mississippi 39525

Phone: 228-255-4832 Fax: 228-255-4833

Woodland Village Nursing Center, LLC,

Li censee

Angela Powell, Administrator

Proprietary Capacity: 2

Harrison County

Alpha Personal Care Home

2521 21st Avenue

Gulfport, Mississippi 39501

Phone: 228-864-0580

Kellie Compton, Licensee & Administrator

Proprietary Capacity: 14

Chapman Oaks

210 Roberts Street

Long Beach, Mississippi 39560

Phone: 228-868-7199 Fax: 228-868-9769

Chapman Oaks, Inc, Licensee Brenda Chapman, Administrator

Proprietary
Capacity: 15

A Connected Heart

16116 Vick Road

Gulfport, Mississippi 39503

Phone: 228-831-4242 Fax: 228-832-5710

Gregory Sullivan, Licensee &

Administrator Proprietary Capacity: 8 Lakeview Nursing Center 16411 Robinson Road

Gulfport, Mississippi 39503

Phone: 228-831-3001 Fax: 228-831-0408 Brian Cain, Licensee

Cherly Ishee, Administrator

Proprietary Capacity: 10

Loyalton of Biloxi 2120 Enterprise Drive Biloxi, Mississippi 39531 Phone: 228-388-0946

Fax: 228-388-8951

Daniel R. Baty, Licensee

Gary L. Barton, Jr., Administrator

Proprietary Capacity: 105 Assisted Living

Rebekah's House 136 Pine Grove

Biloxi, Mississippi 39531

Phone: 228-669-4617 Fax: 228-388-7493

Rebekah's House, LLC, Licensee, Elizabeth Metcalf, Administrator

Proprietary Capacity 8

Closed 8/28/05 - March 2006

Seashore Personal Care Home 1450 Beach Boulevard

Biloxi, Mississippi 39530

Phone: 228-435-3860 Fax: 228-435-9957

Steve McAlilly, Licensee Mike Mahan, Administrator

Non-profit Capacity: 50

Shepherd House II 13251 Highway 15 North Biloxi, Mississippi 39532 Phone: 228-396-0056

Fax: 228-396-0057

Jackie Johnson, Licensee Laurie Parker, Administrator

Non-Profit Capacity: 9

Hinds County

Alpha & Omega Personal Care Home

131 South Prentiss Street Jackson, Mississippi 39203

Phone: 601-354-0783

Rev. Myrtle McAllister, Licensee &

Administrator Non-Profit Capacity: 13

Autumn Light Inc.

1458 Moncure Marble Road

Terry, Mississippi 39170 Phone: 601-878-9684

Autumn Light Care Home, Licensee Jerome Talbert, Administrator

Non-Profit Capacity: 23

Campbell's Personal Care Home

852 Crawford Street

Jackson, Mississippi 39203

Campbell's PCH, Licensee

Andrew Campbell, Administrator

Phone: 601-968-9977

Proprietary Capacity: 6

Central Mississippi Personal Care Home

915 Hunt Street P. O. Box 3301

Jackson, Mississippi 39203

Phone: 601-355-8076 Fax: 601-969-9794

Robert E. Ward, Licensee & Administrator

Proprietary Capacity: 13

Clifton Street Assisted Living

438 Clifton Street

Jackson, Mississippi 39203 Barbara Spencer, Licensee &

Admi ni strator

Phone: 601-949-2713

Proprietary Capacity: 36

Community Welfare & Health Center

1208 Wiggins Street

Jackson, Mississippi 39203

Phone: 601-352-4721 Jimmy Robinson, Licensee Ruth Davis, Administrator

Non-Profit Capacity: 14

Eldercare Personal Care Home

232 Mss Avenue

Jackson, Mississippi 39209

Phone: 601-969-2273 LaFrances Evans, Licensee Donyale Robbins, Administrator

Non-Profit Capacity: 11

Erie Personal Care Home

606 Erie Street

Jackson, Mississippi 39203

Phone: 601-354-9186

Theresa Warner, Licensee & Administrator

Proprietary Capacity: 11

Gena's Four Season's Personal Care

Home & Assisted Living

103 Jackson Street

Edwards, Mississippi 39066

Phone: 601-852-9300 Fax: 601-852-9303

Diane Wheaton, Licensee & Administrator

Capacity: 8
Assisted Living

Hope Personal Care Home 2227 Old Vicksburg Road Clinton, Mississippi 39056

Phone: 601-924-2236 Fax: 601-924-2212

Gloria Areghan, Licensee Teddy Ogiamien, Administrator

Proprietary Capacity: 18

Izora's Personal Care Home

430 Earle Street

Jackson, Mississippi 39203

Phone: 601-352-6161

Eula Warner, Licensee & Administrator

Proprietary Capacity: 12

Rev. McAllister's Personal Care Home

425 Earle Street

Jackson, Mississippi 39207

Phone: 601-352-4271

Rev. Myrtle McAllister, Licensee &

Administrator Non-Profit Capacity: 11 Mom & Daughter Personal Care Home

1243 Kennington Avenue Jackson, Mississippi 39213

Phone: 601-352-4930

Rodella Tidwell, Licensee &

Administrator Proprietary Capacity: 13 Licensed 10/23/06

Myles Retreat Home for the Golden Age

5911 Holmes Circle

Jackson, Mississippi 39213

Phone: 601-956-4185 Fax: 601-956-4314

Bennie M Johnson, Licensee &

Administrator Proprietary Capacity: 43

North Grove Personal Care Home

641 Flag Chapel Road

Jackson, Mississippi 39209

Phone: 601-922-2008
Fax: 601-922-2718
Freddie Davis, Licensee

Audrey B. Wiley, Administrator

Non-Profit Capacity: 34

Assisted Living

Paradise Haven

2025 Martin Luther King Jr Drive

Jackson, Mississippi 39213

Phone: 601-691-0777 Fax: 601-957-0292

Susie Bradford-Jones, Licensee

& Administrator

Proprietary Capacity: 6 Licensed 2/01/06

Parker's Personal Care Home

532 Earle Street

Jackson, Mississippi 39203

Phone: 601-355-2030

Ruby T. Parker, Licensee & Administrator

Proprietary Capacity: 16

Pope Personal Care Home

4314 Sunset Drive

Jackson, Mississippi 39213

Phone: 601-982-4012

Chetossa Ann Pope, Licensee &

Administrator Non-profit Capacity:

Ramsey's Personal Care Home

438 Earle Street

Jackson, Mississippi 39203

Phone: 601-982-3858

Richard Ramsey, Licensee & Administrator

Proprietary Capacity: 12

Riggs Manor Retirement Community

2300 Seven Springs Road

Raymond, Mississippi 39154 Phone: 601-857-5011

Fax: 601-857-8131

Stephen McAlilly, Licensee

Kay Higginbotham, Administrator

 $\hbox{Non-Profit}$

Capacity: 56
Assisted Living

Increased from 32 beds 9/11/06

St. David's Personal Care Home

714 Rose Street

Jackson, Mississippi 39203

Phone: 601-354-0690

Joyce Morgan, Licensee & Administrator

Non-Profit Capacity: 8

Strickland's Personal Care Home

516 Melba Street

Jackson, Mississippi 39203

Phone: 601-944-1208

Christenia Strickland, Licensee

& Administrator

Proprietary

Capacity: 6

T's Personal Care Home

3651 Mbsley Avenue

Jackson, Mississippi 39206

Phone: 601-366-6484

Mary E. Tillman, Licensee &

Administrator Proprietary

Capacity: 10

Trace Point Assisted Living

501 East Northside Drive

Clinton, Mississippi 39056

Phone: 601-926-1224

Fax: 601-926-2070

Daniel R. Baty, Licensee

Heather Taggert, Administrator

Propri etary

Capacity: 88

Assisted Living

Holnes County

Miss Bernice's House

50 Patton Place

Lexington, Mississippi 39095

Phone: 662-834-3344

Fax: 662-834-3314

Zelpha M Whatley, Licensee &

Admi ni strator

Non-Profit

Capacity: 16

Assisted Living

Itawanba County

Country Wood Plantation

145 Watson Drive

Mantachie, Mississippi 38855

Phone: 662-282-7808

Fax: 662-282-7738

Jimmy Young, Licensee

Rachael Leathers, Administrator

Proprietary

Capacity: 32

Dogwood Plantation of Fulton

201 West Pierce Town Road

Fulton, Mississippi 38843

Phone: 662-862-6120

James B. Shannon, Licensee

Greg K. McKissick, Administrator

Propri etary

Capacity: 32

Phillips Personal Care Home

1207 Sandlin Road

Fulton, Mississippi 38843

Phone: 662-862-2665

Dwight Phillips, Licensee

Edna Phillips, Administrator

Propri etary

Capacity: 14

Jackson County

Alternative Personal Care Home

6816 Washington Avenue

Ocean Springs, Mississippi 39564

Phone: 228-872-7022

Melissa E. Webster. Licensee

& Administrator

Proprietary

Casa De Lola

4213 Walter Street

Mbss Point, Mississippi 39563

Phone: 228-475-9606 Fax: 228-475-1762

Brigetta A. Jenkins-Bracks, Licensee

& Administrator Proprietary Capacity: 15

The Gardens at Ocean Springs 1260 Ocean Springs Road

Ocean Springs, Mississippi 39564

Phone: 228-818-0650 Fax: 228-818-4856 Steven Carter, Licensee Erin Hollis, Administrator Proprietary

Capacity: 52

Increased from 49 11/09/06

New Beginning Personal Care Home 2803 Criswell Avenue

Pascagoula, Mississippi 39567

Phone: 228-696-8807 Fax: 228-696-8810

New Beginning Care Home, Licensee

Wanda Carew, Administrator

Non-profit Capacity: 11

Jasper County

Summerland Manor 12 Summerland Road

Bay Springs, Mississippi 39422

Phone: 601-764-2130 James Knotts, Licensee Kenneth Posey, Administrator

Public Capacity: 48 Licensed 6/09/06

Jones County

ComfortCare Assisted Living Facility

1100 West Drive

Laurel, Mississippi 39440

Phone: 601-422-0022 Fax: 601-428-7138

South Central Regional Med Ctr, Licensee

Heather Gilbert, Administrator

Public Capacity: 12 Cottonwood Manor, Inc. 3147 Old Amy Road

Laurel, Mississippi 39443

Phone: 601-425-0095 Fax: 601-425-9902

Paulette Butler, Licensee Brooke Batter. Administrator

Proprietary Capacity: 24

Magnolia Gardens Assisted Living of

Laurel

945 West Drive

Laurel, Mississippi 39440

Phone: 601-649-6660 Fax: 601-428-4685

Deborah Darlene Steverson, Licensee

& Administrator

Proprietary Capacity: 40 Increased from 28

Alexander Milne Home for Women

616 East 19th Street

Laurel, Mississippi 39440

Phone: 601-399-0700 Fax: 601-399-0603

Milne Asylum for Destitute Orphan Girls,

Li censee

Melba C. Thorton, Administrator

Non-Profit Capacity: 56 Licensed 7/07/06

Northview Care Center 625 Northview Drive

Laurel, Mississippi 39440

Phone: 601-426-3782 Fax: 601-426-2644

R. G. Hancock, Licensee & Administrator

Proprietary Capacity: 54

Lafayette County

Azalea Gardens Assisted Living Center (Formerly Azalea Court)

100 Azalea Drive

Oxford, Mississippi 38655

Phone: 662-234-9600 Fax: 662-234-9670

Oxford Senior Living, LLC, Licensee Sandra Enfinger, Administrator

Proprietary Capacity: 90

Increased from 80 4/01/07

Assisted Living

Hermitage Gardens of Oxford

1488 Belk Blvd.

Oxford, Mississippi 38655

Phone: 662-234-8244 Fax: 662-236-3043

Five Star Quality Care-MS, LLC, Licensee

Beth Chandler, Administrator

Proprietary Capacity: 64

Assisted Living/Alzheimer's

Lanar County

Alden Pointe 2 Courtland Drive

Hattiesburg, Mississippi 39402

Phone: 601-296-9711 Fax; 601-296-9152

David Schonberg, Licensee Kathy McPhail, Administrator

Proprietary Capacity: 45 Assisted Living

Magnolia Place 4901 Highway 589

Sumrall, Mississippi 39482

Phone: 601-758-0600 Fax: 601-755-1101 Kevin Cooksey, Licensee Deborah King, Administrator

Proprietary Capacity: 18

Windham House of Hattiesburg

37 Hillcrest Drive

Hattiesburg, Mississippi 39402

Phone: 601-264-0058 Fax: 601-264-7329

Lamar Community Care Center, LLC,

Li censee

April J. Powell, Administrator

Proprietary Capacity: 13 Assisted Living

Lauderdale County

Aldersgate Personal Care Home 6600 Poplar Springs Drive Meridian, Mississippi 39305

Phone: 601-485-9484 Fax: 601-485-9638

Stephen L. McAlilly, Licensee Lawona Broadfoot, Administrator

Non-Profit Capacity: 58

Reduced from 60 4/01/06

McCoy's Personal Care Home

919 35th Avenue

Meridian, Mississippi 39301

Phone: 601-693-4104

Mary Cleo McCoy, Licensee &

Administrator Proprietary Capacity: 15

Silverleaf Manor 4555 35th Avenue

Meridian, Mississippi 39305

Phone: 601-483-4566 Fax: 601-483-1447 Dani el Baty, Li censee

Shelia Nettles, Administrator

Proprietary Capacity: 80 Assisted Living

Lawrence County

Heritage Manor Personal Care Home

2051 Ferguson Mill Road

Silver Creek, Mississippi 39663

Phone: 601-886-7251 Fax: 601-886-9990

Carrol Ann Hudspeth, Licensee

& Administrator Proprietary Capacity: 12

Lawrence County Personal Care Home

1134 East Broad Street

Monticello, Mississippi 39654

Phone: 601-587-9226 Fax: 601-587-7000

Carroll Cann Hudspeth, Licensee

& Administrator Proprietary Capacity: 10

Lee County

Avonlea Assisted Living

2429 Lawndale Drive

Tupelo, Mississippi 38801

Phone: 662-840-6163 Fax: 662-842-4742

PVHHA/SIMS-Avonlea, LLC, Licensee

Kenneth A. Long, Administrator

Proprietary Capacity: 72 Assisted Living The HomePlace of Nettleton 298 Main Street

Nettleton, Mississippi 38858

Phone: 662-963-0606 Fax: 662-963-3859

Joyce G. Heyman, Licensee &

Administrator Proprietary Capacity: 7 Assisted Living

Homeplace of Saltillo 200 Knight Drive

Saltillo, Mississippi 38866

Phone: 662-869-7009 Fax: 662-869-1016

Denny Nooner, Jr., Licensee Shirley A. Hester, Administrator

Proprietary Capacity: 72 Assisted Living

Magnolia Manor at Tupelo 1514 CR 41

Tupelo, Mississippi Phone: 662-842-6776

Fax - 662-842-6512 John Dillman, Licensee

Donna Pharr, Administrator

Proprietary Capacity: 122 Licensed 4/01/06

Increased from 50 beds 4/01/07

Assisted Living

Mitchell Center Personal Care Home 2800 West Main Street

Tupelo, Mississippi 38801 Phone: 662-844-1441

Stephen McAlilly, Licensee Linda Neighbors, Administrator

Non-Profit Capacity: 60

Fax: 662-841-9516

Riverbirch Residence 2554 Main Street

P. O. Box 159

Plantersville, Mississippi 38862

Phone: 662-844-3451 Fax: 662-844-3450

Robert J. Lemmons. Licensee &

Administrator Proprietary Capacity: 30 Assisted Living Rosewood Personal Care Home 2441 McCullough Blvd. Belden, Mississippi 38826

Phone: 662-844-5856 Fax: 662-844-5323

Marilyn B. Hicks, Licensee &

Administrator Proprietary Capacity: 75 Assisted Living

Samaritan Garden

2603 South Gloster Street Tupelo, Mississippi 38803

Phone: 662-566-9974 Fax: 662-566-9921

George R. Pulliam, Licensee

Lisa L. Satterwhite, Administrator

Proprietary Capacity: 32 Assisted Living

Leflore County

Country Meadow Personal Care Home

4100 CR 164

Greenwood, Mississippi 38930

Phone: 662-453-4533 Fax: 662-453-4534

Danny F. Edwards, Licensee &

Administrator Proprietary Capacity: 12

Indywood Glen 1416 Erie Street

Greenwood, Mississippi 38930

Phone: 662-455-3878
Fax: 662-455-6171
Indywood Glen, LLC, Licensee
Sharon Harvey, Administrator
Proprietary

Capacity: 62

Lincoln County

Haven Hall Healthcare Center

101 Mills Street

Brookhaven, Mississippi 39601

Phone: 601-833-5608 Fax: 601-833-5285

Magnolia Healthcare, Inc., Licensee

Kenneth Smith, Administrator

Non-profit Capacity: 15 New Dawn Retirement Center 3987 Silverton Trial SE Ruth, Mississippi 39662 Phone: 662-823-4020

Frone: 662-823-402 Fax: 601-823-4031

Elaine Davis, Licensee & Administrator

Proprietary Capacity: 8

Serenity Personal Care Home 1519 East Lincoln Road SE Brookhaven, Mississippi 39601

Phone: 601-833-5072 Fax: 601-833-5112

Carolyn A. Crump, Licensee

& Administrator Proprietary Capacity: 9

Shady Oaks Home for the Elderly 617 North Whitworth Avenue Brookhaven, Mississippi 39601

Phone: 601-835-1366 Fax: 601-823-6652 Patricia Ann Coon, Licensee &

Administrator

Proprietary Capacity: 13

Lowndes County

The Arrington 234 Windsor Blvd.

Columbus, Mississippi 39702

Phone: 662-241-0001 Fax: 662-241-0091

The Arrington LLC, Licensee Ken Phillips, Administrator

Proprietary Capacity: 70

Increased from 55 8/21/06

Cherubs Personal Care Home 289 Sanders Mill Road Steens, Mississippi 39766

Phone: 662-356-4227 Fax: 662-356-4203

Bonny York, Administrator

Proprietary
Capacity: 13

Collegeview Personal Care Home

1323 College Street

Columbus, Mississippi 39701

Phone: 662-327-9463 Fax: 662-327-1419

Carolyn P. Reed, Licensee

& Administrator Proprietary Capacity: 6

Homeplace of Columbus 2082 Yorkville Road East Columbus, Mississippi 39702

Phone: 662-329-2772 Fax: 662-329-2889

Denny Nooner, Jr., Licensee Yvone Fortner, Administrator

Proprietary Capacity: 62

Trinity Place Personal Care Center

250 Airline Road

Columbus, Mississippi 39702

Phone: 662-327-6795 Fax: 662-327-3039

Stephen McAlilly, Licensee

Stanley C. Maynard, Administrator

Non-Profit Capacity: 62

Madison County

Christian Care Assisted Living Center 399 Cauthen Street

Canton, Mississippi 39046

Phone: 601-859-6432 Fax: 601-859-6432

Richard E. Johnson, Licensee

& Administrator Proprietary

Capacity: 31

La Estella Leon Home 3567 North Liberty Street

P.O. Box 921

Canton, Mississippi 39046

Phone: 601-407-1856 Fax: 601-859-5911

Terence L. Sanders, Licensee

Charolette P. Sanders, Administrator

Non-profit Capacity: 5

Old Ladies Home 7521 Old Canton Road

Madison, Mississippi 39110

Phone: 601-856-1085 Fax: 601-856-1270 Jane Roper, Licensee

J. Anne Thompson, Administrator

Non-Profit Capacity: 20

The Orchard Personal Care Home 600 South Pear Orchard Road Ridgeland, Mississippi 39157

Phone: 601-856-2205 Fax: 601-856-8905

The Orchard, LTD., Licensee Sandra Garvin, Administrator

Proprietary Capacity: 61

Ridgeland Point Assisted Living

410 Orchard Park

Ridgeland, Mississippi 39157

Phone: 601-957-0727
Fax: 601-957-0756
Daniel Baty, Licensee
Julia Edwards, Administrator
Proprietary
Capacity: 100

St. Catherine's Village/Campbell Cove

200 Dominican Drive

Assisted Living

Madison, Mississippi 39110

Phone: 601-856-0160 Fax: 601-856-0118

Sister Mary Dorothea Sondgeroth,

Licensee

Melva Butler, Administrator

Non-Profit Capacity: 36

Assisted Living/Alzehimer

St. Catherine's Village/Marian Hall

200 Dominican Drive

Madison, Mississippi 39110

Phone: 601-856-0100 Fax: 601-856-0109

Sister Mary Dorothea Sondgeroth,

Licensee

Mary Margaret Judy, Administrator

Non-profit Capacity: 60 Assisted Living Seasons Assisted Living 1421-A East Peace Street

P.O. Box 488

Canton, Mississippi 39046

Phone: 601-855-5760 Fax: 601-855-5781

Madison County Nursing Home Board of

Trustees, Licensee Daniel Logan, Administrator

Non-profit Capacity: 3 Assisted Living

Willard F. Bond Home 7521 Old Canton Road

Madison, Mississippi 39110

Phone: 601-856-8041 Fax: 601-856-1270 Alvis Hunt, Licensee

Lucille Nichols, Administrator

Non-profit Capacity: 40

Marion County

Bar-Sel Personal Care Home 608 Branton Avenue Columbia, Mississippi 39429

Jo Selman, Licensee & Administrator

Phone: 601-736-7355

Proprietary Capacity: 11

The Grove Personal Care Home

11 Pecan Drive

Columbia, Mississippi 39429

Phone: 601-736-4747
Fax: 601-736-4073
JRSM Enterprises, Licensee
Jack Bradshaw, Administrator
Proprietary

Capacity: 8

Marshall County

Christopher's Personal Care Home

885 Highway 178 East

Holly Springs, Mississippi 38635

Phone: 662-551-1122 Fax: 662-551-1635

Gail M Houck, Licensee & Administrator

Proprietary Capacity: 46

Assisted Living/Alzheimer's

Monroe County

Garden Suites Assisted Living 400 South Chestnut Street

P. O. Box 747

Aberdeen, Mississippi 39730

Phone: 662-319-2085 Fax: 662-319-2096

Steve Fontaine, Licensee & Administrator

Non-Profit Capacity: 22

Monroe County Rest Home 50051 County Home Road Aberdeen, Mississippi 39730

Phone: 662-369-4485

Barbara E. Mabry, Licensee

& Administrator Proprietary Capacity: 12

Oak Tree Plantation 60139 Cotton Gin Port Road Amory, Mississippi 38821 Phone: 662-256-8406 Fred C. Heckant, Licensee Brad Wilson, Administrator

Proprietary Capacity: 43 Increased from 34

Neshoba County

Bee Hive Home of Philadelphia 708 Columbus Avenue

Philadelphia, Mississippi 39350

Phone: 601-656-0220 John M Mayfield, Licensee Jana Mayatt, Administrator

Proprietary Capacity: 12

Neshoba County Personal Care Home

1001 Holland Avenue

Philadelphia, Mississippi 39350

Phone: 601-663-1200 Fax: 601-663-1497 Marvin Page, Licensee

Robert W. Cole, Administrator

Public Capacity: 22

Newton County

Bee Hive Homes of Newton 601 South Main Street Newton, Mississippi 39345 Phone: 601-683-0000 John M Mayfield, Licensee

Amy Comans, Administrator Proprietary

Proprietary
Capacity: 12
Licensed 6/02/06

Central Miss. Residential Center

701 Northside Drive

P. O. Box 470

Newton, Mississippi 39345 Phone: 601-683-4200 Fax: 601-683-4210

Mack H. Yeager, Ph.D., Licensee &

Admi ni strator

Publ i c

Capacity: 48

Magnolia Regional Residential Home

606 East Jackson Road Union, Mississippi 39365 Phone: 601-774-9961

Hilda Brantely Hollis, Licensee &

Administrator Proprietary Capacity: 27

Mi mosa Homes

102 Mimosa Street

Newton, Mississippi 39045

Phone: 601-683-3448 Fax: 601-469-3621

Proprietary

Vernessia Lay, Licensee & Administrator

Capacity: 7 Licensed 2/01/06

Woodland Court

260 Northside Drive

Newton, M.ssissippi 39345 Phone: 601-683-2330 Fax: 601-683-3043

Woodland Court, Inc., Licensee Shirley Jones, Administrator

Proprietary Capacity: 24

Noxubee County

Brooksville Assisted Living Home 355 North Pine Street

P. O. Box 325

Brooksville, Mississippi 39739

Phone: 662-738-4866 Fax: 662-738-4966 Joe Johnson, Licensee Norman Baize. Administrator

Non-Profit Capacity: 10

Elderly Care Center, Inc. 496 Magnolia Drive

Macon, Mississippi 39341 Phone: 662-726-2630

Fax: 662-726-2229

Carol Pruitt. Licensee & Administrator

Proprietary Capacity: 15

Oktibbeha County

Cantrell's Personal Care Home

1279 Highway 12 West

Starkville, Mississippi 39759

Phone: 662-323-5948

Vicki Cantrell Rushing, Licensee &

Admi ni strator **Proprietary** Capacity: 15

O'Brian's East Personal Care Home

1587 Old Highway 82 East

Starkville, Mississippi 39579

Phone: 662-323-5876 Fax: 662-323-5235

Betty O'Brian, Licensee

Melecia Ann Swedbergh, Administrator

Proprietary Capacity: 22

Vickers Personal Care Home 114 North Montgomery Street Starkville, Mississippi 39759

Phone: 662-323-4617

Dawn Vickers, Licensee & Administrator

Proprietary Capacity: 18

Panola County

Fairfield of Batesville 640 Keating Road

P. O. Box 1632

Batesville, Mississippi 38606

Phone: 662-563-2345 Fax: 662-563-5678

John Phillips, III, Licensee Angela Fava, Administrator

Proprietary Capacity: 54 Assisted Living

Pearl River County

Magnolia Personal Care Home 174 Cliff Mitchell Road

Picayune, Mississippi 39466

Phone: 601-798-4007 Fax: 601-798-4029

Harrington & Associates, LLC, Licensee James E. Harrington, Administrator

Proprietary Capacity: 60

New Country Living Personal Care Home

258 George Ford Road

Carriere, Mississippi 39426

Phone: 601-798-5673 Fax: 601-749-9018

Marion Carolyn Fletcher, Licensee &

Administrator **Proprietary** Capacity: 14

Our Place Personal Care Home

27 Alsobrooks Road

Picayune, Mississippi 39466

Phone: 601-799-3303

Patricia A. Carnes. Licensee &

Administrator **Proprietary** Capacity: 12

Shady Oaks of Carriere 83 White Chapel Road

Carriere, Mississippi 39426

Phone: 601-798-0207

Frank Duncan, Licensee & Administrator

Proprietary Capacity: 11 Southern Pines Personal Care Home

340 Sycamore Road

Carriere, Mississippi 39426

Phone: 601-798-9969 Fax: 601-798-2259

Betty Fletcher, Licensee & Administrator

Proprietary Capacity: 20

Perry County

Community Residential Home

109 El m Avenue

Richton, Mississippi 39476

Phone: 601-788-5865 Fax: 601-788-5722

Community Residential Home, Inc.,

Li censee

Oma Hibbler, Admistrator

Proprietary Capacity: 12

Friend's Personal Care Home

367 Corinth Church Road

Petal, Mississippi 39465

Phone: 601-545-9545 Fax: 601-545-7877

Robert Lee Friend. Licensee &

Administrator Proprietary

Capacity: 10

Pike County

Aston Court Retirement Community

222 Aston Avenue

McComb, Mississippi 39648

Phone: 601-249-0023 Fax: 601-249-3106

Aston Court Retirement Community, Inc.,

Licensee

Staci Ann Lock Hamilton, Administrator

Proprietary Capacity: 50

Camellia Estates Assisted Living

1714 White Street

McComb, Mississippi 39648

Phone: 601-250-0066 Fax: 601-250-0640

Pike Community Care Center, LLC,

Li censee

Charlotte Marshall, Administrator

Proprietary Capacity: 48

Assisted Living

Pontotoc County

Church Street Personal Care Home

407 Church Street

Pontotoc, Mississippi 38863

Phone: 662-488-0443

Beth Mapp, R.N., Licensee &

Administrator Proprietary Capacity: 14

Church Street Personal Care Home of Ecru

36 Elm Lane

P. O. Box 249

Ecru, Mississippi 38841

Phone 662-489-6462

Fax: 662-489-6491

Beth Waldo, Licensee & Administrator

Proprietary Capacity: 40

Prentiss County

The Landmark Community Personal Care

Home

701 West Church Street

Booneville, Mississippi 38829

Phone: 662-728-3539

Travis W. Childers, Licensee &

Administrator Proprietary

Capacity: 40

Rankin County

Brandon Court Personal Care Home

100 Burnham Road

Brandon, Mississippi 39042

Phone: 601-664-2259 Fax: 601-664-2260

Rankin Community Care Center, LLC,

Li censee

Tony L. Wehunt, Administrator

Proprietary Capacity: 6 Assisted Living

Briar Hill Rest Home

1201 Gunter Road

Florence, Mississippi 39073

Phone: 601-939-6371

Fax: 601-939-6228

Briar Hill Rest Home, Licensee

Edith Charlene Quarles, Administrator

 ${\bf Propri\,etary}$

Heritage House of Castlewoods 140 Castlewoods Blvd. Brandon, Mississippi 39047 Phone: 601-919-1208 Fax: 601-919-1174 L. Rodney Chamblee, Licensee Michael Lalo, Administrator Proprietary Capacity: 110 Assisted Living/Alzheimers

O'McDougle's Love & Care Home 319 North Avenue P. O. Box 644 Pelahatachie, Mississippi 39145 Phone: 601-854-7925 Fax: 601-362-2207 Charlene M Brown, Licensee & Administrator Proprietary

Peach Tree Village 6100 Old Brandon Road Brandon, Mississippi 39042 Phone: 601-933-1100 Fax: 601-933-1113 Sentry Care, Inc., Licensee Mary Kim Smith, Administrator Proprietary Capacity: 71 Assisted Living

Scott County

Capacity: 11

Bee Hive Home of Forest
410 Townsend Road
Forest, Mississippi 39074
Phone: 601-469-9476
John M Mayfield, Licensee
Eunice Williamson, Administrator
Proprietary
Capacity: 12
Decreased from 14 4/01/06

Magnolia Manor
410 East First Street
Forest, Mississippi 39074
Phone: 601-469-4389
Fax: 601-732-8037
Paulette Butler, Licensee &
Administrator
Proprietary
Capacity: 15

Simpson County

Bryant's Residential Care Facility

1310 Highway 541 South

P. O. Box 972

Magee, Mississippi 39111 Phone: 601-849-6160 Fax: 601-849-4733

Yvonne Bryant, Licensee & Administrator

Proprietary Capacity: 21

La Dora Acres 1116 Frances Avenue

Magee, Mississippi 39111 Phone: 601-849-1920

Fax: 601-849-1950

Minnie D. Lane, RN, Licensee &

Administrator Proprietary Capacity: 12 Assisted Living

Stone County

Stone County Nursing & Rehab Center

1436 East Central Avenue Wiggins, Mississippi 39577

Phone: 601-928-1889 Fax: 601-928-2335

Stone County Nursing & Rehab Center,

Inc., Licensee

Robert McBeth, Administrator

Proprietary Capacity: 1 Assisted Living

Sunflower County

Indywood

541 Dorsett Drive

Indianola, Mississippi 38751

Phone: 662-887-3005 Fax: 662-887-3057 Indywood, Li censee

Eleta Grimmett, Administrator

Proprietary Capacity: 29 Assisted Living Ruleville Nursing & Rehab Center

800 Stansel Drive

Ruleville, Mississippi 38771

Phone: 662-756-4361 Fax: 662-756-2788

Ruleville Nursing & Rehab Center, LLC,

Licensee

Tina Alexander, Administrator

Proprietary Capacity: 11 Assisted Living

Tippah County

Golden LivingCenter - Ripley Personal

Care

(Formerly Beverly Healthcare Personal

Care)

101 Cunningham Street

Ripley, Mississippi 38863

Phone: 662-837-3011 Fax: 662-837-0230

GGNSC Ripley, LLC, Licensee Roger Jordan, Administrator

Proprietary Capacity: 10 Assisted Living

Tishomingo County

Carrington House

1670 White House Road Iuka, Mississippi 38852

Phone: 662-423-3307

Fax: 662-423-3308

Beverly Ann Vatalaro, Licensee

& Administrator

Propri etary

Capacity: 25

Increased from 18 beds

Southern Magnolia Estates I 1308 North Pearl Street

Iuka, Mississippi 38852

Phone: 662-424-0023 Fax: 662-424-0199

Trev Clark, RN, Licensee & Administrator

Proprietary Capacity: 37

Southern Magnolia Estates, II

1308 North Pearl Street

Iuka, Mississippi 38852

Phone: 662-424-0023 Fax: 662-424-0199

Trev Clark, RN, Licensee & Administrator

Proprietary Capacity: 18 Southern Magnolia Estates II Of Belmont Golden

267 Front Street/Highway 366 Golden, Mississippi 38847

Phone: 662-454-0544 Fax: 662-454-0576

Trev Clark, RN, Licensee

Michael Jackson Clark, Administrator

Proprietary Capacity: 31

Increased from 20 beds 4/01/06

Union County

Dogwood Plantation of New Albany

250 Fairfield Drive

New Albany, Mississippi 38652

Phone: 662-534-7331

James B. Shannon, IV, Licensee

Don Turner, Administrator

Proprietary Capacity: 24

Green Oak Manor

600 Highway 30 West

New Albany, Mississippi 38652

Phone: 662-534-5602 Fax: 662-534-3050 Gena Vail, Licensee

Cheryl Jackson, Administrator

Proprietary Capacity: 12

Magnolia Place of New Albany

1515 Munsford Drive

New Albany, Mississippi 38652

Phone: 662-534-0046 Fax: 662-534-0393

R. Bruce Cole, Licensee & Administrator

Proprietary Capacity: 50

Sunshine Inn 1645 Highway 178

P. O. Box 378

Myrtle, Mississippi 38650

Phone: 662-988-3959 Fax: 662-988-3989

Vicki M Smith, Licensee & Adminstrator

Proprietary Capacity: 20

Warren County

Belmont Gardens Personal Care Home

3201 Wisconsin Avenue

P.O. Box 820874

Vicksburg, Mississippi 39180

Phone: 601-636-8006 Fax: 601-636-0593

Joe M Ross, Jr., Licensee

Sharon Ladd, Administrator

Proprietary Capacity: 32

Increased from 25 4/01/06

Belmont Place

1002 Belmont Street

P. O. Box 820874

Vicksburg, Mississippi 39180

Phone: 601-636-8004

Fax: 601-629-6490

Joe M Ross, Jr., Licensee Sharon Ladd, Administrator

Proprietary Capacity: 11

Heritage House Assisted Living Center

3101 Wisconsin Avenue

P.O. Box 820485

Vicksburg, Mississippi 39180

Phone: 601-638-1514 Fax: 601-638-8738

First Warren Corporation, Licensee

Robert Greer, Administrator

Proprietary Capacity: 41 Assisted Living

Washington County

Magnolia Gardens of Greenville 1644 South Colorado Street

Greenville, Mississippi 38703

Phone: 662-335-9699 Fax: 662-335-9693

Magnolia Gardens of Greenville,

Li censee

Joe Ann Fava, Administrator

Proprietary Capacity: 48 Wellington Place of Greenville

1880 Fairground Road

Greenville, Mississippi 38703

Phone: 662-334-4646 Fax: 662-334-4691

BLC Wellington -Greenville, MS, LLC,

Li censee

Wanda Grassi, Administrator

Proprietary Capacity: 55 Assisted Living

Whyne County

Brookwood Villa Personal Care Home

915 Wayne Street

Waynesboro, Mississippi 39367

Phone: 601-735-0264

Sherry Busby, Licensee & Administrator

Proprietary Capacity: 24

Pine View Health Care Center

1304 Walnut Street

Waynesboro, Mississippi 39367

Phone: 601-735-9025 Fax: 601-735-0813

Pensacola Health Trust, Inc., Licensee

Joan B. Stanford, Administrator

Proprietary Capacity: 3

Southern Living 511 Gray Drive

Waynesboro, Mississippi 39367

Phone: 601-735-0120 Fax: 601-735-5180

Robert Stan Trigg, Licensee &

Administrator Proprietary Capacity: 30

Webster County

Vicker's Personal Care Home

Route 3, Box 695 A Spring Valley Road

Mathiston, Mississippi 39752

Phone: 662-263-4685

Rhea Dawn Vickers. Licensee &

Administrator Proprietary Capacity: 13

Winston County

J R S & J Senior Adult Care Center

803 West Main Street

P. O. Box 1009

Louisville, Mississippi 39339

Phone: 662-773-8750 Fax: 662-773-8721

Fax: 662-773-8721

James R. Wilson, Licensee & Administrator

Proprietary Capacity: 16

Lakeside Village Residential Living

8862 Highway 15 South

Louisville, Mississippi 39339

Mail: P.O. Box 401

Noxapater, Mississippi 39346

Phone: 662-724-2500 Fax: 662-724-2501 Kevin Weeks, Licensee Tyla Weeks, Administrator

Proprietary Capacity: 15

Yalobusha County

Yalobusha County Assisted Living Center

630 South Main Street

P. O. Box 728

Water Valley, Mississippi 38965

Phone: 662-473-1411
Fax: 662-473-4922
Linda Ingram, Licensee
Terry Varner, Administrator

Public
Capacity: 2
Assisted Living