2009

Report on Institutions for the Aged or Infirm

Licensed by

Bureau of Health Facilities Licensure and Certification

December 2010

Annual Report on

Institutions for the Aged or Infirm

Licensed by

Mississippi State Department of Health P.O. Box 1700 Jackson, Mississippi 39216

Published December 2010

Health Facilities Licensure and Certification Marilynn Winborne, Director

Table of Contents

Prefac	ce 	
Table	I:	Nursing Facility Bed Count, Patient Census, Patients Served, and New Admissions as of December 31, 2009
Table	II:	Nursing Facility Ownership and Percentage Distribution by Number of Nursing Homes and Licensed Beds as of December 31, 2009
Table	III:	Nursing Facility Employees and Percentage Distribution by Title and Whether Full-Time or Part-Time as of December 31, 2009
Table	IV:	Licensed Bed Capacity and Beds Set Up and Staffed for Nursing Facilities as of December 31, 2009
Table	V:	2009 Nursing Facility Licensed Beds, Occupancy Rates and Average Daily Census
Table	VI:	Nursing Facility Bed Count by County and Type of Accommodation as of December 31, 200918
Table	VII:	Nursing Facility Bed Count and Percentage Distribution by Type of Accommodation as of December 31, 200920
Table	VIII:	Nursing Facilities by Bed Size as of December 31, 200920
Table	IX:	Nursing Facilities by Bed Size and County as of December 31, 200923
Table	X:	Patients Served During 2009 in Nursing Facilities by Age and Sex23
Table	XI:	Number of Nursing Facility Patients by Sex in 200924
Table	XII:	Ambulation Status of Patients in Nursing Facilities as of December 31, 2009 and Total Days of Patient Care24
Table	XIII:	2009 Nursing Facility Admissions25
Table	XIV:	2009 Nursing Facility Admissions by Fee Source25
Table	XV:	Destination of Patients Discharged from Nursing Facilities During 200926
Table	XVI:	Selected Nursing Facility Data by County2

Table	XVII:	ICF/MR Bed Count, Patient Census, Patients Served, and New Admissions as of December 31, 200929
Table	XVIII:	ICF/MR Ownership and Percentage Distribution by Number of Nursing Homes and Licensed Beds as of December 31, 2009
Table	XIX	ICF/MR Employees and Percentage Distribution by Title and Whether Full-Time or Part-Time as of December 31, 200931
Table	XX:	Licensed Bed Capacity and Beds Set Up and Staffed for ICF/MRs as of December 31, 200932
Table	XXI:	2009 ICF/MR Licensed Beds, Occupancy Rates and Average Daily Census
Table	XXII:	ICF/MR Bed Count by County and Type of Accommodation as of December 31, 200934
Table	XXIII:	ICF/MR Bed Count and Percentage Distribution by Type of Accommodation as of December 31, 200934
Table	XXIV:	ICF/MRs by Bed Size as of December 31, 200935
Table	XXV:	ICF/MRs by Bed Size and County as of December 31, 200935
Table	XXVI:	ICF/MR Patients Served During 2009 by Age and Sex
Table	XXVII:	Number of ICF/MR Patients by Sex in 200937
Table	XXVIII:	Ambulation Status of ICF/MR patients as of December 31, 2009 and Total Days of Patient Care
Table	XXIX:	2009 ICF/MR Admissions During 2009 by Place from Which Admitted
Table	XXX:	2009 ICF/MR Admissions by Fee Source38
Table	XXXI:	Destination of Patients Discharged from ICF/MRs During 200939
Table	XXXII:	2009 Selected ICF/MR Data by County39
Table	XXXIII:	Psychiatric Residential Treatment Facility Bed Count, Patient Census, Patients Served, and New Admissions as of December 31, 200940

Table	XXXIV:	Psychiatric Residential Treatment Facility Ownership and Percentage Distribution by Number of Nursing Homes and Licensed Beds as December 31, 200941
Table	XXXV:	Psychiatric Residential Treatment Facility Employees and Percentage Distribution by Title and Whether Full-Time or Part-Time as of December 31, 200942
Table	XXXVI:	Licensed Bed Capacity and Beds Set Up and Staffed for Psychiatric Residential Treatment Facilities as of December 31, 200943
Table	XXXVII:	2009 Psychiatric Residential Treatment Facilities Licensed Beds, Occupancy Rates and Average Daily Census43
Table	XXXVIII:	Psychiatric Residential Treatment Facility Bed Count by County and Type of Accommodation as of December 31, 200944
Table	XXXIX:	Psychiatric Residential Treatment Facility Bed Count by County and Percentage Distribution by Type of Accommodation as of December 31, 200944
Table	XL:	Patients Served During 2009 in Psychiatric Residential Treatment Facilities by Age and Sex
Table	XLI:	Number of Psychiatric Residential Treatment Facility Patients by Sex in 200946
Table	XLII:	Ambulation Status of Patients in Residential Treatment Facilities as of December 31, 2009 and Total Days of Patient Care46
Table	XLIII:	2009 Psychiatric Residential Treatment Facility Admissions by Place from Which Admitted47
Table	XLIV:	2009 Psychiatric Residential Treatment Facility Admissions by Fee Source47
Table	XLV:	Destination of Patients Discharged from Psychiatric Residential Treatment Facilities48
Table	XLVI:	Selected Psychiatric Residential Treatment Facility Data by County48
Table	XLVII:	Personal Care Homes, Bed Count, Patient Census, Patients Served, and New Admissions as of December 31, 200949

Table 1	XLVIII:	Personal Care Home Ownership and Percentage Distribution by Number of Personal Care Homes and Licensed Beds as of December 31, 200950
Table :	XLIX:	Personal Care Home Employees and Percentage Distribution by Title and Whether Full-Time or Part-Time as of December 31, 200951
Table :	L:	Licensed Bed Capacity and Beds Set Up and Staffed for Personal Care Homes as of December 31, 200952
Table :	LI:	2009 Personal Care Home Licensed Beds, Occupancy Rates and Average Daily Census56
Table :	LII:	Personal Care Home Bed Count by County and Type of Accommodation as of December 31, 200963
Table :	LIII:	Personal Care Home Bed Count and Percentage Distribution by Type of Accommodation as of December 31, 2009
Table :	LIV:	Personal Care Homes by Bed Size as of December 31, 200965
Table :	LV:	Personal Care Homes by Bed Size and County as of December 31, 200966
Table :	LVI:	Patients Served During 2009 in Personal Care Homes by Age Group and Sex68
Table :	LVII:	Number of Personal Care Home Patients by Sex in 200969
Table :	LVIII:	Ambulation Status of Patients in Personal Care Homes as of December 31, 2009 and Total Days of Patient Care
Table :	LIX:	2009 Personal Care Home Admissions70
Table :	LX:	2009 Personal Care Home Admissions by Fee Source70
Table :	LXI:	Destination of Patients Discharged from Personal Care Homes During 200971
Table :	LXII:	2009 Selected Personal Care Home Data72
Append	ix A:	Questionnaire and Instructions74
Append	ix B:	Table I for Years 1961 - 200678
Append	ix C:	Beds by County, 1999 and 200999
Append	ix D:	Licensed and Certified Long-Term Care Facilities as of December 31, 2009119

Preface

Skilled Nursing Facilities

Overview

Two hundred two licensed skilled nursing facilities, 14 intermediate care facilities for the mentally retarded, 7 psychiatric residential treatment facilities and 165 licensed personal care homes responded to the 2009 survey. The data in this report is based upon the information supplied by these respondents.

Six nursing facilities changed names during the reporting period.

2009 Name 2008 Name

Ashland Health & Rehab Briar Crest Extended Care

Bedford Care of Marion

Clinton Health Care

Golden Living Center Carthage

Golden Living Center Meridian

Greene Rural Health Care

Guardian Angel Healthcare

Care Center of Clinton

Beverly Living Center Carthage

Beverly Living Center Meridian

Brookwood Manor Nursing Center

Three nursing facilities increased their licensed bed capacity. Dunbar Village in Hancock County increased licensed beds from 60 to 70; Martha Coker Home in Yazoo County increased from 41 to 60 licensed beds and Tallahatchie General Hospital increased from 68 to 98 licensed beds.

Bedford Care of Marion decreased from 128 beds to 76 beds.

Eighty-one counties are served by nursing homes. This coverage represents 98.8% of all 82 Mississippi counties leaving 1.2% or 1 county, Issaquena County, without nursing home facilities of some type.

Since 1981, personal care home data has been shown and discussed separately to give a clearer picture of institutions for the aged or infirm in Mississippi. Also, the classification was changed in 1981 making comparisons of data collected before and after difficult. Classifications changed again in 1989. Now institutions for aged or infirm include facilities licensed as nursing homes (e.g. skilled nursing facilities and nursing facilities), intermediate care facilities for the mentally retarded, personal care homes and psychiatric residential treatment facilities.

In order to more accurately reflect data for current and subsequent years, Table I for years 1961-2006 is a separate table found in Appendix B. There were 19,156 skilled nursing facility beds. This figure represents an increase of 135 beds from the previous year.

The total patient census on December 31, 2009, was 17,078. This represents a statewide skilled nursing facility occupancy rate of 88.7%.

The total number of patients served during the year, 35,459, was an increase of 971 from 2008. New admissions to nursing homes increased by 825 patients.

Ownership

Table II shows that 136 or 67% of the nursing homes had proprietary ownership and accounted for 69% of all licensed nursing home beds. In contrast, nonprofit nursing homes accounted for 39 or 19.3% of all nursing homes and 16.2% of the licensed nursing home beds. The remaining 27 or 13.1% of nursing homes were publicly owned and leased with 13.9% of the licensed nursing home beds.

Employees

Table III shows that 22,575 people were employed in skilled nursing facilities in Mississippi in 2009. Full-time employees were 17,874 or 79.2% of this number while 4,701 or 20.8% were part-time employees. Nursing service employees including R.N.s, L.P.N.s, Aides, and Orderlies accounted for 14,775 or 65.4% of the total number of employees.

Beds

Table IV lists the 202 skilled nursing facilities in alphabetical order, showing that all but 202 of the 19,156 licensed nursing home beds are set up and staffed. County of location is also shown.

Table V shows a state skilled nursing facility occupancy rate of 88.7%, and an average daily census of 16,759.6 Occupancy rates are calculated on licensed beds, therefore occupancy rates calculated on beds set up and staffed would be higher.

Tables VI gives a breakdown by county of the number of licensed nursing home beds and the type of accommodation available by number of beds set up and staffed. The county having the most skilled nursing facility beds was Hinds, with 1,577 beds licensed and 1,575 set up and staffed for use.

Table VII shows that there were 19,156 licensed nursing care beds in Mississippi, an increase of 135 beds over 2008. Semi-private rooms accounted for 14,906 or 78.6% of the beds set up and staffed; private rooms accounted for 3,120 or 16.5% and wards accounted for 928 or 4.9%.

Table VIII shows that 114 or 56.4% of all nursing care facilities had between 60 and 119 beds, 63 facilities or 31.1% had between

120-179 beds, 16 facilities or 7.9% had less than 60 beds, 8 or 4% had between 180 and 239, and one facility had more than 240 beds.

Table IX shows the bed count groups by county.

Patient Characteristics

Table X shows that there were 35,459 patients served by the 202 nursing homes in Mississippi during 2009. There was an increase of 971 patients reported served in 2009 than 2008. There were 23,603 patients, age 75 years and older, accounting for 66.2% of all patients served. Females comprised 23,603 or 65.8% of the patients served during 2009.

Beginning and ending patient census by sex are shown in Table XI. On December 31, 2009 there were 17,078 patients in skilled nursing facilities.

Total patient days are shown in Table XII along with the ambulation status of nursing home patients. During 2009 nursing homes reported 6,204,423 patient days, an increase from 6,151,056 patient days reported in 2008. Approximately 42% skilled nursing facility patients were ambulant.

New Admissions

Table XIII indicates that 18,489 new patients were admitted in 2009, for an average of 92 new admissions per facility. New admissions increased by 1,581. Admissions from hospitals accounted for 15,633 or 84.6%; admissions from own or relatives home accounted for 1,581 or 8.6%; admissions from another nursing home accounted for 1,015 or 5.5% and the remaining 260 or 1.4 were admitted from other places.

Source of Payments

Table XIV reveals the fee sources for the 18,489 new admissions in 2009. The combined 16,255 Medicare and Medicaid funded patients were 88% of all fee sources. One thousand one hundred twenty-two or 5.5%, of admissions were self-pay. VA sponsored admissions were 179 or 1.0% of fee sources. Twenty-three Welfare and other admissions were reported.

Discharges and Deaths

Table XV shows that live discharges accounted for 78.8% of patients discharged from nursing homes. The majority of these were to hospitals 43.9%, or homes 45.8%. Approximately 8% were transferred to another nursing facility, and the remaining 2.3% were discharged to other locations.

Table XVI displays total patient days, total admissions and total patients served by county for skilled nursing facilities.

Intermediate Care Facilities for the Mentally Retarded

There were 2,745 licensed ICF/MR beds in 2009.

The total patient census on December 31, 2009, was 2,643. This represents an ICF-MR occupancy rate of 96.3% and an average daily census of 2,644.1.

The total number of patients served during the year, 2,901 was a decrease of 25 from 2008.

Ownership

Table XVIII shows that 8 or 57.1% of the ICF/MRs were publicly owned and accounted for approximately 75% of all licensed ICF/MR beds. Proprietary ownership accounted for 5 or 35.7% of the beds. The remaining 20 beds were non-profit.

Employees

Employees at ICF/MRs are depicted in Table XIX. In 2009 4,839 people were employed at ICF/MR facilities. Approximately 96% of the employees are full-time. Nursing service employees, including R.N.s, L.P.N.s, Aides, and Orderlies, accounted for 3,064 or 63.3% of the total number of employees.

Beds

Table XX lists the 14 ICF/MR homes in alphabetical order, showing that all but 66 of the 2,745 licensed ICF/MR beds are set up and staffed. County of location is also shown.

South Mississippi Regional Center decreased their licensed beds from 260 to 240.

Licensed beds, occupancy rates and average daily census are shown by county in Table XXI. Occupancy rates are calculated on licensed beds, therefore occupancy rates calculated on beds set up and staffed would be higher.

The state ICF/MR occupancy was 96.3% and the average daily census was 2,644.1.

Table XXII gives a breakdown by county of the number of licensed ICF/MR beds and the type of accommodation available by number of beds set up and staffed. The county having the most ICF/MR beds was Jones, with 712 beds licensed, followed by Lafayette County with 491 beds, Rankin County with 415, Simpson with 323 beds, Harrison with 240, Madison with 152, Lincoln and Oktibbeha with 140, and Coahoma with 132 beds.

Table XXIII shows that there were 2,745 licensed ICF/MR beds in Mississippi. Semi-private rooms accounted for 1,660 or 63.7% of the beds set up and staffed; wards accounted for 893 or 33.3%; and private rooms accounted for 80 or 3%.

Table XXIV shows that 6 or 42.9% of all ICF/MR facilities had between 120 and 179 beds, 4 facilities had more than 240 beds, 2 or 14.3% had between 180 and 239, 1 had between 60-119 or 7.4% and 1 had fewer than 60 beds. A county listing of licensed beds by type is depicted in Table XXV.

Patient Characteristics

Table XXVI shows that there were 2,901 patients served by the 14 ICF/MRs in Mississippi during 2009, for an average of 207 patients served per facility. There was a slight decrease of patients reported served in 2009 than 2008. Approximately 55% of ICF/MR patients were under 45 years of age, 36% were aged 45 to 64, and 9.1% were aged 65 and older. Males made up 59.2% of the ICF/MR population.

Beginning and ending patient census by sex are shown in Table XXVII. On December 31, 2008, there were 2,622 patients in ICF/MRs, and on December 31, 2009, there were 2,643 patients in ICF/MRs.

Total patient days by classification are shown in Table XXVIII along with the ambulation status of ICF/MR patients. During 2009 ICF/MRs reported 965,087 patient days, a slight increase from 955,073 patient days reported in 2008. Approximately 79% ICF/MR patients were ambulant.

New Admissions

Table XXIX indicates that 279 new patients were admitted in 2009, for an average of 20 new admissions per facility. New admissions decreased by 4. Admissions from home or relatives home accounted for 176 or 63.1% of all new admissions, 29 or 7.2% were admitted from hospitals, 38 or 13.6% were admitted from other nursing homes. The remaining 45 admissions, 16.1%, were admitted from other places.

Source of Payments

Table XXX reveals the fee sources for the 279 new admissions in 2009. Approximately 98.9% were Medicaid and Medicare admissions. The remaining 1.1% came from patients and/or relatives and other sources.

Discharges and Deaths

Live discharges and deaths decreased slightly from 2008's statistics while. Total number of live discharges and deaths are shown in Table XXXI. ICF/MR live discharges accounted for 82.6%. The majority of live discharges, 51.6%, were to homes, 4.7% were

discharged to hospitals, 25.8% were transferred to another nursing home, and 17.8% were discharged to other places.

Table XXXII displays total patient days, total admissions and total patients served by county for ICF/MRs.

Psychiatric Residential Treatment Facilities

Total patient census on December 31, 2009 was 346. This represents a slight increase over 2008.

Ownership

Table XXXIV shows that 57.1% of the 346 beds were proprietary, 28.6% were public and 14.3% were nonprofit.

Employees

Employees at psychiatric residential treatment facilities are depicted in Table XXXV. In 2009 874 people were employed, of which 84.1% were full-time. Nursing service employees including R.N.s, L.P.N.s, Aides and Orderlies accounted for 544 or 62.3% of the total number of employees.

Beds

Table XXXVI shows that all 346 licensed beds are set up and staffed.

Cares Center increased their licensed bed capacity from 44 to 60.

Licensed beds, occupancy rates and average daily census are shown by county in Table XXXVII. The state psychiatric residential treatment facility occupancy rate was 88.6% and average daily census was 306.7.

Table XXXVIII gives a breakdown by county of the number of licensed psychiatric residential treatment facility beds and the type of accommodation available by number of beds set up and staffed.

Table XXXIX shows that there were 346 licensed psychiatric residential treatment facility beds in Mississippi. Semi-private rooms accounted for 156 or 45.1% of the beds set up and staffed, wards accounted for 133 or 38.4%, and 16.5% of the beds were private.

Patient Characteristics

Table XL shows that there were 974 patients served by the 7 facilities. All but 51 patients were under 18.

Beginning and ending patient census by sex are shown in Table XLI. On December 31, 2008 there were 303 patients in psychiatric residential treatment facilities and on December 31, 2009 there were 321 patients.

Total patient days are shown in Table XLII along with ambulation status. There were 111,940 patient days reported in 2009 and all 321 patients were ambulant.

New Admissions

Of the 671 new patients admitted during 2009, 42.3% were admitted from home, 50.2% were admitted from hospitals, and the remaining 7.5% were admitted from other places.

Source of Payments

Table XLIV reveals that 657, 97.9%, new admissions during 2009 were admitted under Medicaid. The remaining 2.1% were admitted by relatives and other sources.

Discharges and Deaths

Of the 653 discharges, 70.8% returned home, 16.4% transferred to other places, 10.3% were discharged to hospitals, 6.1% were transferred to another nursing home. No deaths were reported in 2009.

Table XLVI displays total patient days, total admissions and total patients served by county.

Personal Care Homes

One hundred sixty-two personal care homes responded to the survey, which represents a decrease of 3 over those responding in 2008. The following personal care homes opened during 2009.

Personal Care Home					
Wisteria Manor Personal Care Home					
The Oliver House					
Life Pointe Village Assisted Living					
Eldercare Personal Care Home					
Genesis Personal Care Home					
Vicki's House of Hope					
Lauderdale Fisher Care					
Magnolia Home					
Atwood Personal Care Home					
Timeless Grace Assisted Living					
Scott Del Cottage					
Magnolia Manor					

The following personal care homes changed names during 2008.

New	w Name	Old	Name
иеw	v name	Old	Νċ

Emeritus at Forrest Park	Loyalton of Hattiesburg
Emeritus at Pine Meadow	Pine Meadow Alzheimer Special
Emeritus at Trace Pointe	Trace Pointe Assisted Living

The following eleven personal care homes changed licensed bed capacity during the reporting period.

	2008 Beds	2009 Beds
Brandon Court	6	5
Cottonwood Manor	21	24
Emeritus at Trace Pointe	88	108
Fern Brooke Personal Care Home	24	15
Golden Meadow	20	15
Hermitage Gardens of Southaven	59	55
Love & Gracious Personal Care Home	5	11
McAllisters Personal Care Home	11	12
Southern Living Specialty Care	30	25
Wesley Meadows Retirement Community	30	35
Windham House of Hattiesburg	13	12

The following 13 personal care homes closed or did not respond to the survey.

County Personal Care Home

Bolivar Cornerstone Personal Care Home Clay Fondern's Personal Care Home Grenada Graceland of Grenada North

Hinds Autumn Light

Mom & Daughter Personal Care Home

St David Personal Care Home

Lawrence County Personal Care Home Lincoln Shady Oaks Home for the Elderly

Lowndes Cherub's Personal Care

Newton Magnolia Residential Living Center

Pearl River Magnolia Personal Care

Yalobusha Yalobusha General Hospital & Nursing Home

Table I

Nursing Facility Bed Count, Patient Census, Patients Served, and New Admissions as of December 31, 2009

	2007	2008	2009
Counties with Nursing Facilities on December	er 31 81	81	81
Nursing Facilities on December 31:	203	201	202
Bed Count on December 31:	19,141	19,021	19,156
Patients on December 31:	17,026	16,981	17,078
Patients Served During the Year:	33,040	34,488	35,459
New Admissions During the Year:	16,020	17,664	18,489
Live Discharges During the Year:	12,125	13,491	14,493
Deaths During the Year:	3,889	4,016	3,888
Patient Days During the Year:	6,192,813	6,151,056	6,204,423

Appendix B has data for 1961-2006

Table II

Nursing Facility Ownership and Percentage Distribution by Number of Nursing Homes and Licensed Beds as of December 31, 2009

	Nurs	ing	Licensed		
	Facilities Percen			<u>Percent</u>	
Total	202	100.00	19,156	100.00	
Proprietary	135	66.83	13,141	68.60	
Nonprofit	39	19.31	3,108	16.22	
Public	27	13.37	2,847	14.86	
Public Leased	1	0.50	60	0.31	

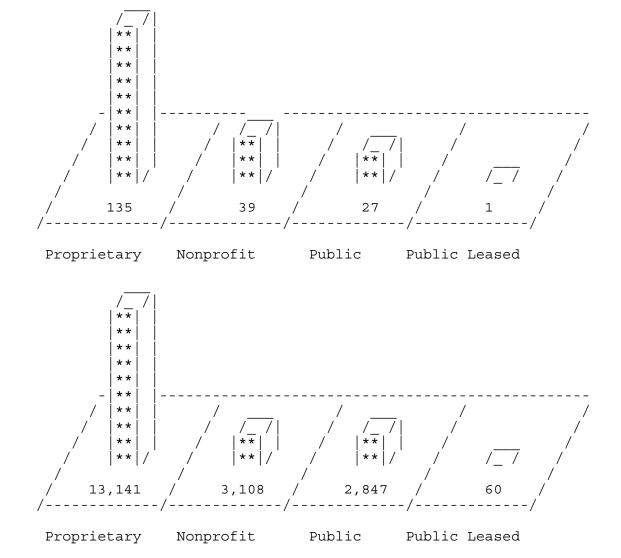


Table III

Nursing Facility Employees and Percentage Distribution
By Title and Whether Full-Time or Part-Time as of December 31, 2009

	To	tal	Full	-Time	Part-Time	
	Number	Percent	Number	Percent	Number	Percent
Total	22,575	100.0	17,874	100.0	4,701	100.0
Administrator	248	1.1	229	1.3	19	0.4
Clerical	685	3.0	592	3.3	93	2.0
R.N.	1,832	8.1	1,232	6.9	600	12.8
L.P.N.	3,980	17.6	3,031	17.0	949	20.2
Aide, Orderly	8,963	39.7	7,565	42.3	1,398	29.7
Maid, Housekeeper	1,417	6.3	1,205	6.7	212	4.5
Laundry Worker	696	3.1	557	3.1	139	3.0
Dietitian (ADA)	172	0.8	23	0.1	149	3.2
Food Service Supervisor	230	1.0	221	1.2	9	0.2
Cook, Other Food Worker	2,124	9.4	1,707	9.6	417	8.9
Physical Therapist	230	1.0	80	0.4	150	3.2
Pharmacist	202	0.9	9	0.1	193	4.1
Other	1,796	8.0	1,423	8.0	373	7.9

Table IV

Licensed Bed Capacity and Beds Set Up and Staffed for Nursing Facilities as of December 31, 2009

Nursing Facility	County	Licensed Beds	Beds Set Up and Staffed
Total		19,156	18,954
Adams County Nursing Center	Adams	105	105
The Arbor	Madison	60	60
Arnold Avenue Nursing Home	Washington	60	60
Ashland Health & Rehab	Benton	60	60
Attala County Nursing Center	Attala	120	120
Aurora Health & Rehab	Lowndes	120	120
Autumn Leaves Nursing Home	Washington	60	60
Azalea Gardens Nursing Center	Stone	149	125
Baldwyn Nursing Facility	Lee	107	107
Bedford Alzheimers Care Center	Forrest	20	20
Bedford Care Center of Marion	Lauderdale	76	76
Bedford Care Center Monroe Hall	Forrest	60	60
Bedford Care Center of Hattiesburg	Forrest	162	162
Bedford Care Center of Mendenhall	Simpson	60	60
Bedford Care Center of Newton	Newton	120	117
Bedford Care Center of Petal	Forrest	60	60
Belhaven Senior Care	Hinds	60	60
Billdora Senior Care	Walthall	77	77
Biloxi Community Living Center	Harrison	240	185
Bolivar Medical Center LTC	Bolivar	35	35
Boyington Health Care Facility	Harrison	180	180
Brandon Court	Rankin	100	100
Brandon Nursing & Rehab Center	Rankin	230	230
Briar Hill Rest Home	Rankin	60	60
Bruce Community Living Center	Calhoun	35	35
Calhoun Nursing Home	Calhoun	120	120
Camellia Estate	Pike	30	30
Care Center of Aberdeen	Monroe	120	120
Care Center of Laurel	Jones	130	130
The Carrington Nursing Center	Oktibbeha	60	60
Cedars Health Center	Lee	140	140
Chadwick Nursing & Rehab Center	Hinds	102	100
Choctaw County Nursing Center	Choctaw	73	60
Choctaw Residential Center	Neshoba	120	120
Claiborne County Senior Care	Claiborne	77	77
Clarksdale Nursing Center	Coahoma	112	112
Cleveland Nursing & Rehab Center	Bolivar	120	119
Clinton Healthcare	Hinds	121	121
ComfortCare Nursing Center	Jones	126	126
Community Place	Hinds	60	60
Comperes Nursing Home	Hinds	60	60
Copiah Living Center	Copiah	60	60

Table IV Continued

Licensed Bed Capacity and Beds Set Up and Staffed for Nursing Facilities as of December 31, 2009

		Licensed	Beds Set Up
Nursing Facility	County	Beds	and Staffed
Cornerstone Health & Rehab Corinth	Alcorn	95	95
Cottage Grove Nursing Home	Hinds	120	120
Countrybrook Living Center	Lincoln	121	119
Courtyards	Itawamba	66	66
Covenant Health & Rehab	Pearl River	120	120
Covenant Health & Rehab of Vicksburg	Warren	120	120
Covington County Nursing Center	Covington	60	60
Crown Health & Rehab of Natchez	Adams	58	58
Crystal Health & Rehab of Greenwood	Leflore	110	110
Desoto Healthcare Center	DeSoto	120	120
Dixie White House Nursing Home	Harrison	60	60
Driftwood Nursing Center	Harrison	151	151
Dugan Memorial Home	Clay	60	60
Dunbar Village	Hancock	70	70
Floy Dyer Manor	Chickasaw	66	66
Forest Hill Nursing Center	Hinds	87	87
Glenburney Nursing Home	Adams	96	96
Glenoaks Nursing Center	George	60	60
Golden Age Nursing Home	Leflore	180	180
Golden Living Center Amory	Monroe	152	152
Golden Living Center Batesville	Panola	130	130
Golden Living Center Brook Manor	Lincoln	58	58
Golden Living Center Carthage	Leake	99	99
Golden Living Center Eason Blvd	Lee	120	120
Golden Living Center Eupora	Webster	119	119
Golden Living Center Meridian	Lauderdale	120	120
Golden Living Center Ripley	Tippah	140	140
Golden Liiving Center Southaven	DeSoto	140	140
Golden Living Center Tylertown	Walthall	60	60
Grace Health & Rehab of Grenada	Grenada	137	137
Graceland Care Center of New Albany	Union	120	120
Graceland Care Center of Oxford	Lafayette	180	180
Graceland Care Center of Pontotoc	Pontotoc	60	60
Greenbough Nursing Center	Coahoma	66	60
Greenbriar Nursing Center	Harrison	60	60
Greene Rural Health Center	Greene	60	60
Grenada Living Center	Grenada	120	110
The Grove	Marion	80	80
Hattiesburg Health & Rehab	Forrest	184	181
Haven Hall Healthcare Center	Lincoln	81	81
Heritage House Nursing Center	Warren	60	60
Heritage Manor Rolling Fork	Sharkey	54	54
Highland Home	Madison	120	120
Hillcrest Nursing Center	Simpson	120	120

Table IV Continued

Licensed Bed Capacity and Beds Set Up and Staffed for Nursing Facilities as of December 31, 2009

		Licensed	Beds Set Up
Nursing Facility	County	Beds	and Staffed
Hilltop Manor	Neshoba	60	60
Hinds County Nursing & Rehab	Hinds	119	119
Holmes County LTC Center Durant	Holmes	80	80
Humphreys County Nursing Center	Humphreys	60	60
J. G. Alexander Nursing Center	Newton	60	60
JNH Adams Inn	Rankin	133	86
JNH Jaquith Inn	Rankin	87	82
JNH Jefferson Inn	Rankin	86	82
JNH Madison Inn	Rankin	85	80
JNH Monroe Inn	Rankin	88	88
Jasper County Nursing Home	Jasper	110	110
Jefferson County Nursing Home	Jefferson	60	59
Jefferson Davis Community Hospital	Jeff Davis	60	60
Jones County Rest Home	Jones	122	118
Joy Health & Rehab of Cleveland	Bolivar	75	75
Lackey Convalescent Home	Scott	20	20
Lakeland Nursing & Rehab	Hinds	105	105
Lakeside Living Center	Clarke	120	120
Lakeview Nursing Center	Harrison	105	104
Landmark of DeSoto	DeSoto	60	60
Laurelwood Community Living Center	Jones	60	60
Lawrence County Nursing Center	Lawrence	60	60
Leake Memorial ECF	Leake	44	44
Leakesville Rehab & Nursing Center	Greene	60	60
Legacy Manor Nursing & Rehab	Washington	60	60
Lexington Manor Senior Care	Holmes	68	68
Liberty Community Living Center	Amite	80	80
Liberty Health & Rehab of Indianola	Sunflower	75	75
Longwood Community Living Center	Prentiss	64	64
Louisville Healthcare	Winston	60	60
Mississippi Care Center of Alcorn County	Alcorn	125	125
Mississippi Care Center of DeKalb	Kemper	60	60
Mississippi Care Center of Greenville	Washington	116	116
Mississippi Care Center of Morton	Scott	120	120
Mississippi State Veterans Home Collins	Covington	150	150
Mississippi State Veterans Home Jackson	Hinds	150	150
Mississippi State Veterans Home Kosciusko	Attala	150	150
Mississippi State Veterans Home Oxford	Lafayette	150	150
Madison County Nursing Home	Madison	95	95
Magnolia Senior Care	Hinds	60	60
Manhattan Nursing & Rehab Center	Hinds	180	180
Martha Coker Greenhouse Homes	Yazoo	60	60
McComb Extended Care	Pike	145	145
McComb Nursing & Rehab Center	Pike	140	140

Table IV Continued

Licensed Bed Capacity and Beds Set Up and Staffed for Nursing Facilities as of December 31, 2009

		Licensed	Beds Set Up
Nursing Facility	County	Beds	and Staffed
Meadville Convalescent Home	Franklin	60	60
Meridian Community Living Center	Lauderdale	58	58
Methodist Specialty Care Center	Rankin	60	60
Neshoba County Nursing Home	Neshoba	148	148
Noxubee Country Nursing Home	Noxubee	60	60
Oak Grove Retirement Home	Bolivar	60	60
Oasis Health & Rehab of Yazoo	Yazoo	180	180
Ocean Springs Nursing Center	Jackson	115	115
Oxford Health & Rehab Center	Lamar	120	120
Pearl River County Nursing Home	Pearl River	126	126
Perry County Nursing Center	Perry	60	60
Pine Crest Guest Home	Copiah	120	120
Pine View Health Care Center	Wayne	90	90
Plaza Community Living Center	Jackson	120	120
Pleasant Hills Community Living Center	Hinds	120	120
Pontotoc Nursing Home	Pontotoc	44	44
Poplar Springs Nursing Center	Lauderdale	130	130
Queen City Nursing Center	Lauderdale	84	84
Quitman County Nursing Home	Quitman	60	60
Reginald P. White Nursing Facility	Lauderdale	226	226
Rest Haven Health & Rehab	Tippah	60	60
River Chase Village	Jackson	60	60
River Place Nursing Center	Monroe	60	60
Riverview Nursing & Rehab Center	Leflore	120	120
Rolling Acres Retirement Center	Smith	121	121
Ruleville Nursing & Rehab Center	Sunflower	109	109
Sardis Community Nursing Home	Panola	60	60
Senatobia Convalescent Center	Tate	120	120
Shady Lawn Health & Rehab	Warren	100	92
Shearer Richardson Memorial Nursing	Chickasaw	73	73
Shelby Nursing & Rehab Center	Bolivar	60	60
Silver Cross Home	Lincoln	60	60
Singing River Rehab & Nursing	Jackson	160	160
Song Health & Rehab of Columbia	Marion	119	119
St Catherine's Village Sienna Center	Madison	120	120
Starkville Manor	Oktibbeha	119	119
Stone County Nursing & Rehab Center	Stone	59	59
Sunplex Subacute Center	Jackson	73	73
Sunshine Health Care	Pontotoc	60	60
Tallahatchie General Hospital ECF	Tallahatchie		98
The Landmark Nursing & Rehab	Prentiss	80	80
The Meadows of Fulton	Itawamba	130	130
The Myrtles Nursing Center	Marion	98	98
The Nichols Center	Madison	60	60

Table IV Continued

Licensed Bed Capacity and Beds Set Up and Staffed for Nursing Facilities as of December 31, 2009

		Licensed	Beds Set Up
Nursing Facility	County	Beds	and Staffed
The Oaks Rehab Healthcare Center	Lauderdale	82	80
Tippah County Nursing Home	Tippah	40	40
Tishomingo Community Care Center	Tishomingo	105	105
Tishomingo Community Living Center	Tishomingo	73	73
Trinity Healthcare Center	Lowndes	60	60
Trinity Mission Health & Rehab	Hinds	145	145
Trinity Mission Health & Rehab	Marshall	60	60
Trinity Mission Health & Rehab	Marshall	120	120
Tunica Nursing Home	Tunica	60	60
Tupelo Nursing & Rehab Center	Lee	120	120
Union County Health & Rehab	Union	60	60
Vaiden Community Living Center	Carroll	60	60
Vicksburg Convalescent Home	Warren	100	95
Vineyard Court Nursing Center	Lowndes	60	60
Walter B Crook Nursing Facility	Sunflower	60	60
Washington Care Center	Washington	60	60
Webster Health Services	Webster	36	35
West Point Community Living Center	Clay	120	120
Whitfield Nursing Home	Alcorn	44	44
Wilkinson County Senior Care	Wilkinson	105	105
Willow Creek Retirement Center	Hinds	88	88
Windham House	Lamar	60	60
Windsor Place Nursing & Rehab	Lowndes	140	140
Winona Manor Healthcare	Montgomery	120	120
Winston County Nursing Home	Winston	120	120
Wisteria Gardens	Rankin	52	52
Woodland Village Nursing Center	Hancock	132	132
Yalobusha General Hospital & Nursing Home	Yalobusha	120	120

Table V

2009 Nursing Facility Licensed Beds, Occupancy Rates and Average Daily Census

	Licensed	Occupancy	Average Daily
Facility	Beds	Rate	_
Total	19,156	88.74	16,759.60
Adams County	259	88.94	230.35
Adams County Nursing Center Crown Health & Rehab of Natchez	105	85.22 89.57	89.48
Glenburney Nursing Home	58 96	92.62	51.95 88.92
Alcorn County	264	90.07	237.78
Cornerstone Health & Rehab Corinth	95	93.34	88.67
Mississippi Care Center of Alcorn Coun	ty 125	90.79	
Whitfield Nursing Home	44	80.97	35.63
Amite County			
Liberty Community Living Center	80	98.77	79.02
Attala County	270	90.67	116.66
Attala County Nursing Center	120	85.35	102.42
Mississippi State Veterans Home Kosciu	sko 150	94.93	14.24
Benton County Ashland Health & Rehab	60	85.04	51.02
Dalifaran Garata	250	00.00	214 55
Bolivar County	350	89.88	314.57
Bolivar Medical Center LTC	35	97.52	34.13
Cleveland Nursing & Rehab Center	120 75	90.55 88.54	108.67
Joy Health & Rehab of Cleveland Oak Grove Retirement Home	60	92.34	66.41 55.40
Shelby Nursing & Rehab Center	60	83.27	49.96
-	4	00.00	100 45
Calhoun County	155	92.38	
Bruce Community Living Center	35	71.00	14.20
Calhoun Nursing Home	120	91.06	109.27
Carroll County			
Vaiden Community Living Center	60	95.53	57.32
Chickasaw County	139	92.37	128.40
Floy Dyer Manor	66	98.80	65.21
Shearer Richardson Memorial Nursing Ho	me 73	86.56	63.19
Choctaw County			
Choctaw County Nursing Center	73	76.91	56.14

Table V Continued

2009 Nursing Facility Licensed Beds, Occupancy Rates and Average Daily Census

	Licensed	Occupancy	Average Daily
<u>Facility</u>	Beds	Rate	Census
g1 11 g			
Claiborne County	7.7	00.64	60 70
Claiborne County Senior Care	77	90.64	69.79
Clarke County			
Lakeside Living Center	120	99.18	119.02
5			
Clay County	180	80.65	145.16
Dugan Memorial Home	60	95.62	57.37
West Point Community Living Center	120	73.16	87.79
Coahoma County	178	81.57	145.19
Clarksdale Nursing Center	112	78.85	88.31
Greenbough Nursing Center	66	86.18	56.88
Copiah County	180	81.89	147.41
Copiah Living Center	60	85.65	51.39
Pine Crest Guest Home	120	80.01	96.02
Fine Clest Guest nome	120	00.01	90.02
Covington County	210	95.53	200.61
Covington County Nursing Center	60	89.15	53.49
Mississippi State Veterans Home Collin	s 150	98.08	147.12
DeSoto County	320	94.30	301.77
Desoto Healthcare Center	120	92.34	110.81
Golden Lliving Center Southaven	140	96.82	135.55
Landmark of DeSoto	60	92.35	55.41
Formagh Country	400	01 00	442 70
Forrest County Bedford Alzheimers Care Center	486 20	91.09	442.70
		95.07	19.01
Bedford Care Center of Hattiesburg	162	89.51	145.01
Bedford Care Center Monroe Hall	60	98.38	59.03
Bedford Care Center of Petal	60	96.17	57.70
Hattiesburg Health & Rehab	184	88.02	161.95
Franklin County			
Meadville Convalescent Home	60	97.92	58.78
ricadville convarescent nome	00	27.22	30.70
George County			
Glenoaks Nursing Center	60	89.00	53.40
			0.5 - 5
Greene County	120	78.07	93.68
Greene Rural Health Center	60	90.38	54.23
Leakesville Rehab & Nursing Center	60	65.75	39.45

Table V Continued

2009 Nursing Facility Licensed Beds, Occupancy Rates and Average Daily Census

	Licensed	Occupancy	Average Daily
Facility	Beds	Rate	Census
Grenada County	257	81.16	208.58
Grace Health & Rehab of Grenad	137	81.22	111.27
Grenada Living Center	120	81.09	97.31
Hancock County	202	88.99	179.76
Dunbar Village	70	94.29	66.00
Woodland Village Nursing Center	132	86.18	113.76
Harrison County	796	77.82	619.43
Biloxi Community Living Center	240	61.67	148.00
Boyington Health Care Facility	180	76.46	137.62
Dixie White House Nursing Home	60	92.34	55.40
Driftwood Nursing Center	151	87.78	132.55
Greenbriar Nursing Center	60	84.40	50.64
Lakeview Nursing Center	105	90.69	95.22
Laneview Marbring Contest	103	50.05	73.22
Hinds County	1,577	91.51	1,443.97
Belhaven Senior Care	60	95.52	57.31
Chadwick Nursing & Rehab Center	102	93.66	95.53
Clinton Healthcare	121	93.77	113.46
Community Place	60	97.79	58.67
Comperes Nursing Home	60	93.29	55.98
Cottage Grove Nursing Home	120	77.00	92.40
Forest Hill Nursing Center	87	94.55	82.26
Hinds County Nursing & Rehab	119	73.00	86.87
Lakeland Nursing & Rehab	105	95.80	100.59
Magnolia Senior Care	60	91.82	55.09
Manhattan Nursing & Rehab Center	180	96.72	174.93
Mississippi State Veterans Home Jackso	n 150	92.11	138.16
Pleasant Hills Community Living Center		95.39	114.47
Trinity Mission Health & Rehab	145	93.10	135.10
Willow Creek Retirement Center	88	94.49	83.15
Holmes County	148	87.98	130.21
Holmes County LTC Center Durant	80	81.69	65.35
Lexington Manor Senior Care	68	95.38	64.86
Humphreys County		00 07	E 4 0 4
Humphreys County Nursing Center	60	90.07	54.04
Itawamba County	196	95.43	187.04
Courtyards	66	96.44	63.65
The Meadows of Fulton	130	94.92	123.39

Table V Continued

2009 Nursing Facility Licensed Beds, Occupancy Rates and Average Daily Census

Facility	Licensed Beds	Occupancy Rate	Average Daily Census
<u> 1 dollitoy</u>	Deab	nace	CCIIDAD
Jackson County	528	80.97	427.50
Ocean Springs Nursing Center	115	91.76	105.52
Plaza Community Living Center	120	90.68	108.81
River Chase Village	60	87.11	52.27
Singing River Rehab & Nursing	160	61.27	98.03
Sunplex Subacute Center	73	86.12	62.87
Jasper County			
Jasper County Nursing Home	110	99.04	108.94
Jefferson County	60	00.02	E4 E0
Jefferson County Nursing Home	60	90.83	54.50
Jeff Davis County			
Jefferson Davis Community Hospital	60	94.84	56.90
Jones County	438	83.46	365.54
Care Center of Laurel	130	74.98	97.48
ComfortCare Nursing Center	126	98.29	123.85
Jones County Rest Home	122	79.05	96.44
Laurelwood Community Living Center	60	79.62	47.77
Kemper County			
Mississippi Care Center of DeKalb	60	96.53	57.92
Lafayette County	330	91.52	302.01
Graceland Care Center of Oxford	180	90.48	162.81
Mississippi State Veterans Home Oxford		92.80	139.20
	100		100.00
Lamar County	180	77.27	139.09
Oxford Health & Rehab Center	120	70.20	84.24
Windham House	60	91.42	54.85
Lauderdale County	776	84.15	653.03
Bedford Care Center of Marion	76	25.50	22.65
Golden Living Center Meridian	120	95.81	114.97
Meridian Community Living Center	58	92.31	53.54
The Oaks Rehab Healthcare Center	82	94.16	77.21
Poplar Springs Nursing Center	130	94.44	122.77
Queen City Nursing Center	84	96.49	81.05
Reginald P. White Nursing Facility	226	80.02	180.84

Table V Continued

2009 Nursing Facility Licensed Beds, Occupancy Rates and Average Daily Census

	T	0	Average
Facility	Licensed Beds	Occupancy	Daily Census
racificy	beus	Rate	Census
Lawrence County			
Lawrence County Nursing Center	60	96.46	57.87
Leake County	143	95.87	137.09
Golden Living Center Carthage	99	94.69	93.74
Leake Memorial ECF	44	98.53	43.35
Lee County	487	96.85	471.73
Baldwyn Nursing Facility	107	93.95	100.53
Cedars Health Center	140	99.34	139.16
Golden Living Center Eason Blvd	120	94.78	113.73
Tupelo Nursing & Rehab Center	120	98.59	118.31
T C1	4.1.0	0.4 50	221 42
Leflore County	410	84.52	331.48
Crystal Health & Rehab of Greenwood	110	88.18	97.00
Golden Age Nursing Home	180	97.52	175.54
Riverview Nursing & Rehab Center	120	61.66	58.94
Lincoln County	320	91.24	291.97
Countrybrook Living Center	121	83.98	101.53
Golden Living Center Brook Manor	58	97.08	56.31
Haven Hall Healthcare Center	81	95.74	77.55
Silver Cross Home	60	94.30	56.58
DIIVEI CIOSS HOME	00	24.30	30.30
Lowndes County	380	89.16	338.81
Aurora Health & Rehab	120	82.26	98.72
Trinity Healthcare Center	60	94.67	56.80
Vineyard Court Nursing Center	60	88.37	53.02
Windsor Place Nursing & Rehab	140	93.05	130.27
g u 1101100		70.00	200727
Madison County	455	91.10	414.53
The Arbor	60	63.75	38.25
Highland Home	120	93.32	111.99
Madison County Nursing Home	95	99.50	94.52
The Nichols Center	60	94.44	56.67
St Catherine's Village Sienna Center	120	94.25	113.10
-			
Marion County	297	85.92	255.17
The Myrtles Nursing Center	98	91.69	89.86
Song Health & Rehab of Columbia	119	74.99	89.24
The Grove	80	95.09	76.07

Table V Continued

2009 Nursing Facility Licensed Beds, Occupancy Rates and Average Daily Census

Facility	Licensed Beds	Occupancy Rate	Average Daily Census
ractificy	Бець	Race	Census
Marshall County	180	95.45	171.82
Trinity Mission Health & Rehab	60	96.63	57.98
Trinity Mission Health & Rehab	120	94.87	113.84
•			
Monroe County	332	87.49	290.47
Care Center of Aberdeen	120	75.79	90.95
Golden Living Center Amory	152	92.48	140.58
River Place Nursing Center	60	98.23	58.94
Montgomorgy County			
Montgomery County Winona Manor Healthcare	120	91.79	110.15
WINONA MANOR HEARCINCARE	120	91.79	110.15
Neshoba County	328	94.93	311.36
Choctaw Residential Center	120	90.26	108.31
Hilltop Manor	60	94.46	56.68
Neshoba County Nursing Home	148	98.90	146.37
Newton County	180	90.54	162.98
Bedford Care Center of Newton	120	88.41	106.10
J. G. Alexander Nursing Center	60	94.81	56.88
Noxubee County			
Noxubee Country Nursing Home	60	96.79	58.07
Oktibbeha County	179	93.38	167.15
Starkville Manor	119	93.23	110.94
The Carrington Nursing Center	60	93.69	56.21
The Callington Nursing Center	80	93.09	56.21
Panola County	190	90.35	171.42
Golden Living Center Batesville	130	92.96	120.85
Sardis Community Nursing Home	60	84.69	50.57
1 3			
Pearl River County	246	83.04	204.28
Covenant Health & Rehab	120	87.73	105.28
Pearl River County Nursing Home	126	78.57	99.00
Perry County	_		_
Perry County Nursing Center	60	90.97	54.58
Pike County	315	93.42	294.27
Camellia Estate	313	84.58	25.38
McComb Extended Care	145	94.40	136.88
McComb Nursing & Rehab Center	140	94.40	132.01
recomb nursing a reliab celicer	140	24.42	102.01

Table V Continued

2009 Nursing Facility Licensed Beds, Occupancy Rates and Average Daily Census

	Licensed	Occupancy	Average Daily
<u>Facility</u>	Beds	Rate	Census
Pontotoc County	164	96.94	158.98
Graceland Care Center of Pontotoc	60	96.29	57.77
Pontotoc Nursing Home	44	99.47	43.77
Sunshine Health Care	60	95.73	57.44
Prentiss County	144	94.26	135.74
Longwood Community Living Center	64	94.76	60.65
The Landmark Nursing & Rehab	80	93.86	75.09
Quitman County			
Quitman County Nursing Home	60	96.18	57.71
Rankin County	981	90.43	810.43
Brandon Court	100	89.68	89.68
Brandon Nursing & Rehab Center	230	97.67	148.00
Briar Hill Rest Home	60	99.33	59.60
JNH Adams Inn	133	63.07	83.88
JNH Jaquith Inn	87	92.83	80.76
JNH Jefferson Inn	86	93.91	80.76
JNH Madison Inn	85	92.78	78.87
JNH Monroe Inn	88	96.81	85.19
Methodist Specialty Care Center	60	95.58	57.35
Wisteria Gardens	52	89.15	46.34
	1.10	00.45	106.40
Scott County	140	93.45	136.43
Lackey Convalescent Home	20	96.19	19.24
Mississippi Care Center of Morton	120	97.66	117.19
Sharkey County			
Heritage Manor Rolling Fork	54	91.93	49.64
Simpson County	180	94.40	169.93
Bedford Care Center of Mendenhall	60	93.18	55.91
Hillcrest Nursing Center	120	95.18	114.02
militarese narsing center	120	JJ.01	114.02
Smith County			
Rolling Acres Retirement Center	121	80.34	97.21
Stone County	208	51.88	107.91
Azalea Gardens Nursing Center	149	49.52	73.78
Stone County Nursing & Rehab Center	59	57.84	34.13
, 5	- -	·	

Table V Continued

2009 Nursing Facility Licensed Beds, Occupancy Rates and Average Daily Census

	Licensed		Average Daily
<u>Facility</u>	Beds	Rate	Census
Sunflower County	244	94.52	230.62
Liberty Health & Rehab of Indianola	75	82.92	62.19
Ruleville Nursing & Rehab Center	109	100.00	109.00
Walter B Crook Nursing Facility	60	99.05	59.43
Marcer B ereen narring ractive,		33.03	33.13
Tallahatchie County			
Tallahatchie General Hospital ECF	98	86.94	62.27
Tate			
Senatobia Convalescent Center	120	95.81	114.97
m' and a grant	0.4.0	01 00	000 00
Tippah County	240	91.83	220.39
Golden Living Center Ripley	140	94.59	132.42
Rest Haven Health & Rehab	60	82.79	49.68
Tippah County Nursing Home	40	95.73	38.29
Tishomingo County	178	94.64	168.39
Tishomingo Community Care Center	105	92.62	97.25
Tishomingo Community Living Center	73	97.45	71.14
Tishomingo community biving center	73	97.43	71.14
Tunica County			
Tunica Nursing Home	60	84.32	50.59
-			
Union County	180	90.26	162.48
Graceland Care Center of New Albany	120	87.06	104.47
Union County Health & Rehab	60	96.68	58.01
Walthall County	137	94.04	128.84
Billdora Senior Care	77	90.91	70.00
Golden Living Center Tylertown	60	98.06	58.84
	2.00	0.4.00	200 55
Warren County	380	84.88	322.55
Covenant Health & Rehab of Vicksburg	120	90.35	108.42
Heritage House Nursing Center	60	92.08	55.25
Shady Lawn Health & Rehab	100	75.10	75.10
Vicksburg Convalescent Home	100	83.78	83.78
Washington County	356	88.44	314.84
-	60		314.84
Arnold Avenue Nursing Home		65.27	
Autumn Leaves Nursing Home	60	81.16	48.70
Legacy Manor Nursing & Rehab	60	98.09	58.85
Mississippi Care Center of Greenville	116	97.31	112.87
Washington Care Center	60	92.10	55.26

Table V Continued

2009 Nursing Facility Licensed Beds, Occupancy Rates and Average Daily Census

			Average
	Licensed		Daily
<u>Facility</u>	Beds	Rate	Census
Wayne County Pine View Health Care Center	90	94.84	85.35
Webster County County Golden Living Center Eupora Webster Health Services	155 119 36	88.33 88.76 86.89	136.90 105.62 31.28
Wilkinson County Wilkinson County Senior Care	105	95.18	99.94
Winston County Louisville Healthcare Winston County Nursing Home	180 60 120	87.71 92.52 85.30	55.51
Yalobusha County Yalobusha General Hospital & Nursing Ho	ome 120	94.90	113.88
Yazoo County Martha Coker Greenhouse Homes Oasis Health & Rehab of Yazoo	240 60 180	87.43 90.91 88.69	209.84 50.19 159.65

Table VI

Nursing Facility Bed Count by County and Type of Accommodation as of December 31, 2009

Lee

Table VI Continued

Nursing Facility Bed Count by County and Type of Accommodation as of December 31, 2009

Total			
Licensed	Beds	Set	Uр

	Licensed	Beds Set Up			
County	Beds	and Staffed	Private	Semi-Private	Ward
Leflore	410	410	74	336	0
Lincoln	320	318	22	296	0
Lowndes	380	380	50	306	24
Madison	455	455	181	274	0
Marion	297	297	51	228	18
Marshall	180	180	10	170	0
Monroe	332	332	13	310	9
Montgomery	120	120	40	80	0
Neshoba	328	328	132	196	0
Newton	180	177	11	166	0
Noxubee	60	60	4	56	0
Oktibbeha	179	179	9	170	0
Panola	190	190	49	102	39
Pearl River	246	246	52	194	0
Perry	60	60	8	52	0
Pike	315	315	49	266	0
Pontotoc	164	164	46	118	0
Prentiss	144	144	3	138	3
Quitman	60	60	2	58	0
Rankin	981	920	204	394	322
Scott	140	140	13	124	3
Sharkey	54	54	4	50	0
Simpson	180	180	6	174	0
Smith	121	121	7	114	0
Stone	208	184	12	172	0
Sunflower	244	244	68	176	0
Tallahatchie	98	98	94	4	0
Tate	120	120	6	114	0
Tippah	240	240	38	202	0
Tishomingo	178	178	91	78	9
Tunica	60	60	2	58	0
Union	180	180	6	170	4
Walthall	137	137	7	130	0
Warren	380	367	37	288	42
Washington	356	356	94	250	12
Wayne	90	90	4	86	0
Webster	155	154	44	110	0
Wilkinson	105	105	9	96	0
Winston	180	180	62	118	0
Yalobusha	120	120	42	78	0
Yazoo	240	240	68	148	24

Table VII

Nursing Facility Bed Count and Percentage Distribution by Type of Accommodation as of December 31,2009

	Total	Percent
Licensed Bed Capacity	19,156	100.0
Total Beds Set Up	18,954	99.0
Private	3,120	16.5
Semi-private	14,906	78.6
Ward	928	4.9

Table VIII

Nursing Facilities by Bed Size as of December 31, 2009

	Total	Percent
Total	202	100.00
< 60	16	7.92
60 to 119	114	56.44
120 to 179	63	31.19
180 to 239	8	3.96
>= 240	1	0.50

Table IX

Nursing Facilities by Bed Size and Country as of December 31, 2009

_	Under 60	60 to 119	120 to 179	180 to 239 2	40 & UP	Total
Total	16	114	63	8	1	202
Adams	1	2	0	0	0	3
Alcorn	1	1	1	0	0	3
Amite	0	1	0	0	0	1
Attala	0	0	2	0	0	2
Benton	0	1	0	0	0	1
Bolivar	1	3	1	0	0	5
Calhoun	1	0	1	0	0	2
Carroll	0	1	0	0	0	1
Chickasaw	0	2	0	0	0	2
Choctaw	0	1	0	0	0	1
Claiborne	0	1	0	0	0	1
Clarke	0	0	1	0	0	1
Clay	0	1	1	0	0	2
Coahoma	0	2	0	0	0	2
Copiah	0	1	1	0	0	2
Covington	0	1	1	0	0	2
DeSoto	0	1	2	0	0	3
Forrest	1	2	1	1	0	5
Franklin	0	1	0	0	0	1
George	0	1	0	0	0	1
Greene	0	2	0	0	0	2
Grenada	0	0	2	0	0	2
Hancock	0	1	1	0	0	2
Harrison	0	3	1	1	1	6
Hinds	0	9	5	1	0	15
Holmes	0	2	0	0	0	2
Humphreys	0	1	0	0	0	1
Itawamba	0	1	1	0	0	2
Jackson	0	3	2	0	0	5
		1	0			1
Jasper	0			0	0	
Jefferson Jeff Davis	0	1	0	0	0	1 1
		1	0	0	0	
Jones	0	1	3	0	0	4
Kemper	0	1	0	0	0	1
Lafayette	0	0	1	1	0	2
Lamar	0	1	1	0	0	2
Lauderdale		3	2	1	0	7
Lawrence	0	1	0	0	0	1
Leake -	1	1	0	0	0	2
Lee	0	1	3	0	0	4
Leflore	0	1	1	1	0	3
Lincoln	1	2	1	0	0	4
Lowndes	0	2	2	0	0	4

Table IX Continued

Nursing Facilities by Bed Size and Country as of December 31, 2009

	Under 60	60 to 119	120 to 179	180 to 239	240 & UP	Total
						_
Madison	0	3	2	0	0	5
Marion	0	3	0	0	0	3
Marshall	0	1	1	0	0	2
Monroe	0	1	2	0	0	3
Montgomery	0	0	1	0	0	1
Neshoba	0	1	2	0	0	3
Newton	0	1	1	0	0	2
Noxubee	0	1	0	0	0	1
Oktibbeha	0	2	0	0	0	2
Panola	0	1	1	0	0	2
Pearl River		0	2	0	0	2
Perry	0	1	0	0	0	1
Pike	1	0	2	0	0	3
Pontotoc	1	2	0	0	0	3
Prentiss	0	2	0	0	0	2
Quitman	0	1	0	0	0	1
Rankin	1	7	1	1	0	10
Scott	1	0	1	0	0	2
Sharkey	1	0	0	0	0	1
Simpson	0	1	1	0	0	2
Smith	0	0	1	0	0	1
Stone	1	0	1	0	0	2
Sunflower	0	3	0	0	0	3
Tallahatchi	Le 0	1	0	0	0	1
Tate	0	0	1	0	0	1
Tippah	1	1	1	0	0	3
Tishomingo	0	2	0	0	0	2
Tunica	0	1	0	0	0	1
Union	0	1	1	0	0	2
Walthall	0	2	0	0	0	2
Warren	0	3	1	0	0	4
Washington	0	5	0	0	0	5
Wayne	0	1	0	0	0	1
Webster	1	1	0	0	0	2
Wilkinson	0	1	0	0	0	1
Winston	0	1	1	0	0	2
Yalobusha	0	0	1	0	0	1
Yazoo	0	1	0	1	0	2
= == = = = =	Ŭ	_	•	_	•	_

Table X

Patients Served During 2009
in Nursing Facilities by Age Group and Sex

<u>Age</u>	Total	Percent
Total	35,459	100.0
<18	4	0.0
18-44	547	1.5
45-64	4,570	12.9
65-74	6,735	19.0
75-84	12,008	33.9
>=85	11,595	32.7
Sex	35,459	100.0
Male	12,129	34.2
Female	23,330	65.8

Table XI

Number of Nursing Facility Patients by Sex in 2009

	Total	Male	<u>Female</u>
Total Patients December 31,2008	16,970	5,327	11,643
New Admissions 2009	18,489	6,802	11,687
Live Discharges	14,493	5,271	9,222
Deaths	3,888	1,401	2,487
Total Patients December 31, 2009	17,078	5,457	11,621

Table XII

Ambulation Status of Patients in Nursing Facilities as of December 31, 2009 and Total Days of Patient Care

	Total	Percent
Total Patients	17,078	100.0
Ambulant Patients	7,133	41.8
Non-Ambulant Patients	9,945	58.2
Total Patient Days	6,204,423	

Table XIII
2009 Nursing Home Admissions

	Total	Percent
Total	18,489	100.0
Hospital	15,633	84.6
Another Nursing Home	1,015	5.5
Own or Relative's Home	1,581	8.6
Other	260	1.4

Table XIV
2009 Nursing Home Admissions by Fee Source

	Total	Percent
Total	18,489	100.0
Medicare	13,483	72.9
Medicaid	2,772	15.0
Patients and/or Relatives	1,022	5.5
VA Sponsored	179	1.0
Welfare Only	14	0.0
Welfare and Other Sources	9	0.0
All Other Sources	1,010	5.5

Table XV

Destination of Patients Discharged from Nursing Homes During 2009

-	Total	Percent
Total	18,381	100.0
Deaths	3,888	21.2
Live Discharges	14,493	78.8
Returned to Own or Relatives Home	6,635	45.8
Transferred to Hospital	6,357	43.9
Transferred to Another Nursing Home	1,165	8.0
All Others	336	2.3

Table XVI Selected Skilled Nursing Facility Data

		Total	Total
	Patient Days	Admissions	Patients Served
Total	6,204,423	18,489	35,459
Adams	84,075	292	520
Alcorn	86,791	486	724
Amite	28,841	66	144
Attala	89,360	204	459
Benton	18,623	33	88
Bolivar	114,818	266	569
Calhoun	52,267	66	204
Carroll	20,920	35	92
Chickasaw	46,864	51	178
Choctaw	20,493	32	89
Claiborne	25,473	48	122
Clarke	43,443	52	172
Clay	52,984	124	272
Coaĥoma	52 , 995	145	286
Copiah	53,804	143	300
Covington	73,222	105	306
DeSoto	110,148	567	867
Forrest	161,589	422	868
Franklin	21,445	20	80
George	19,490	62	118
Greene	34,194	79	171
Grenada	76,130	181	382
Hancock	65,613	303	470
Harrison	226,095	1,343	1,963
Hinds	526,711	1,843	3,275
Holmes	47,526	78	214
Humphreys	19,725	31	86
Itawamba	68,272	344	531
Jackson	156,040	856	1,280
Jasper	39,764	22	131
Jefferson	19,893	35	86
Jeff Davis	20,769	39	97
Jones	133,423	354	723
Kemper	21,141	34	91
Lafayette	110,230	317	608
Lamar	50,769	344	478
Lauderdale	238,353	553	1,199
Lawrence	21,124	46	103
Leake	50,040	91	229
Lee	172,151	448	909
Leflore	126,485	267	604
Lincoln	106,569	336	634
Lowndes	123,665	317	673

Table XVI Continued

Selected Skilled Nursing Facility Data

		Total	Total
	Patient Days	Admissions	Patients Served
Madison	151,303	534	965
Marion	93,137	243	503
Marshall	62,713	317	487
Monroe	106,019	261	545
Montgomery	40,206	115	228
Neshoba	113,645	159	480
Newton	59,488	81	251
Noxubee	21,197	28	87
Oktibbeha	61,011	259	427
Panola	62,659	221	400
Pearl River	74,562	265	474
Perry	19,923	37	94
Pike	107,405	521	798
Pontotoc	58,027	98	260
Prentiss	49,544	136	271
Quitman	21,063	25	84
Rankin	323,790	866	1,764
Scott	49,795	67	202
Sharkey	18,119	15	66
Simpson	62,022	107	276
Smith	35,481	48	139
Stone	39,385	163	275
Sunflower	84,176	237	455
Tallahatchie	22,728	28	92
Tate	41,964	97	211
Tippah	80,444	238	449
Tishomingo	61,462	158	324
Tunica	18,465	37	90
Union	59,303	180	345
Walthall	47,026	77	199
Warren	117,729	477	802
Washington	114,917	297	607
Wayne	31,154	49	135
Webster	49,970	133	278
Wilkinson	36,479	49	151
Winston	57,625	124	283
Yalobusha	41,567	65	175
Yazoo	76,593	197	392

Table XVII

ICF/MR Bed Count, Patient Census, Patients Served, and New Admissions as of December 31, 2009

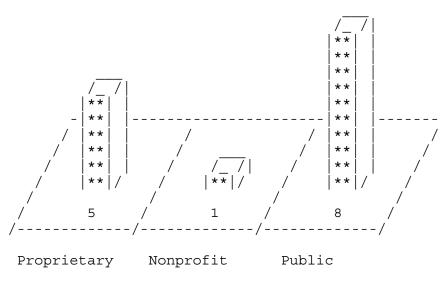
	2007	2008	2009
Counties with ICF/MRs on December 31	9	9	9
ICF/MRs on December 31:	14	14	14
Bed Count on December 31:	2,765	2,765	2,745
Patients on December 31:	2,643	2,622	2,643
Patients Served During the Year:	2,892	2,926	2,901
New Admissions During the Year:	270	283	279
Live Discharges During the Year:	203	252	213
Deaths During the Year:	46	52	45
Patient Days During the Year:	952,586	955,073	965,087

— Appendix B has data for 1961-2006

Table XVIII

ICF/MR Ownership and Percentage Distribution
by Number of Homes and Licensed Beds as of December 31, 2009

	Number	Percent	Number	Percent
m-+-1	1.4	100 00	2.745	100.00
Total	14	100.00	2,745	100.00
Proprietary	5	35.71	669	24.37
Nonprofit	1	7.14	20	0.73
Public	8	57.14	2,056	74.90



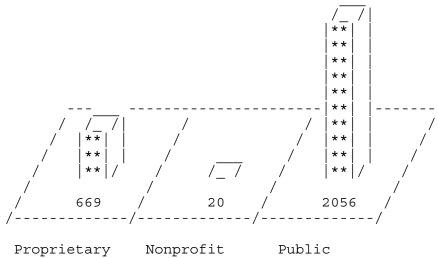


Table XIX $ICF/MR \ \ Employees \ \ and \ \ Percentage \ \ Distribution$ By Title and Whether Full-Time or Part-Time as of December 31, 2009

	Tot	tal	Full-Time		Part-Time	
Employees by Type	Number	Percent	Number	Percent	Number	Percent
Total	4,839	100.0	4,635	100.0	204	100.0
Administrator	97	2.0	97	2.1	0	0.0
Clerical	143	3.0	137	3.0	6	2.9
R.N.	116	2.4	108	2.3	8	3.9
L.P.N.	283	5.8	273	5.9	10	4.9
Aide, Orderly	2,665	55.1	2,574	55.5	91	44.6
Maid, Housekeeper	101	2.1	90	1.9	11	5.4
Laundry Worker	69	1.4	39	0.8	30	14.7
Dietitian (ADA)	33	0.7	26	0.6	7	3.4
Food Service Supervisor	19	0.4	19	0.4	0	0.0
Cook, Other Food Worker	156	3.2	145	3.1	11	5.4
Physical Therapist	13	0.3	4	0.1	9	4.4
Pharmacist	15	0.3	7	0.2	8	3.9
Other	1,129	23.3	1,116	24.1	13	6.4

Table XX

Licensed Bed Capacity and Beds Set Up and Staffed for ICF/MRs as of December 31, 2009

Facility	County	Licensed Beds	Beds Set Up and Staffed
Total		2,745	2,679
Canton Manor	Madison	132	132
Clover Circle ICF/MR	Jones	197	197
Delta Manor ICF/MR	Coahoma	132	132
Hillside ICF/MR	Jones	138	138
Hudspeth Regional Center	Rankin	415	413
Lincoln Residential Center	Lincoln	140	140
Millcreek ICF/MR	Simpson	125	125
Paul D Cotton ICF/MR	Jones	94	80
Pecan Grove ICF/MR	Jones	283	241
Rollings Hills Center	Oktibbeha	140	140
Son Valley	Madison	20	20
South Mississippi Regional Center	Harrison	240	240
W L Jaquith ICF/MR	Simpson	198	198
Woodlane ICF/MR	Lafayette	491	483

Table XXI
2009 ICF/MRs Licensed Beds, Occupancy Rates and Average Daily Census

Facility	Licensed Beds	Occupancy Rate	Daily Census	
Total	2,745	96.32	2,644.07	
Coahoma County Delta Manor ICF/MR	132	99.93	131.91	
Harrison County South Mississippi Regional Center	240	98.93	237.43	
Jones County Clover Circle ICF/MR Hillside ICF/MR Paul D Cotton ICF/MR Pecan Grove ICF/MR	712 197 138 94 283	89.37 97.09 98.10 77.74 83.61	636.34 191.27 135.37 73.08 236.62	
Lafayette County Woodlane ICF/MR	491	98.81	485.16	
Lincoln County Lincoln Residential Center	140	100.00	140.00	
Madison County Canton Manor Son Valley	152 132 20	99.72 99.81 99.12	151.57 131.75 19.82	
Oktibbeha County Rollings Hills Center	140	99.74	139.64	
Rankin County Hudspeth Regional Center	415	96.90	402.14	
Simpson County Millcreek ICF/MR W L Jaquith ICF/MR	323 125 198	99.03 99.65 98.65	319.88 124.56 195.32	

Table XXII

ICF/MR Bed Count by County and Type of Accommodation as of December 31, 2009

Total Licensed Beds Set Up County Beds And Staffed <u> Private Semi-Private</u> Total 2,745 2,679 1,706 Coahoma Harrison Jones Lafayette Lincoln Madison Oktibbeha Rankin Simpson

Table XXIII

ICF/MR Bed Count and Percentage Distribution
by Type of Accommodation as of December 31, 2009

	Total	Percent
Licensed Bed Capacity	2,745	100.0
Total Beds Set Up	2,679	97.6
Private	80	3.0
Semi-Private	1,706	63.7
Ward	893	33.3

Table XXIV

ICF/MRs by Bed Size and County as of December 31, 2009

	Total	Percent
Total	14	100.0
<60	1	7.1
60 to 119	1	7.1
120 to 179	6	42.9
180 to 239	2	14.3
240 & Up	4	28.6

 $$\operatorname{\textsc{Table}}\xspace$ ICF/MRs by Bed Size and County as of December 31, 2009

-	Under 60	60 to 119	120 to 179	180 to 239	240 & UP	Total
Total	1	1	6	2	4	14
Coahoma	0	0	1	0	0	1
Harrison	0	0	0	0	1	1
Jones	0	1	1	1	1	4
Lafayette	0	0	0	0	1	1
Lincoln	0	0	1	0	0	1
Madison	1	0	1	0	0	2
Oktibbeha	0	0	1	0	0	1
Rankin	0	0	0	0	1	1
Simpson	0	0	1	1	0	2

 $\begin{tabular}{ll} Table XXVI \\ \hline ICF/MR Patients Served During 2009 by Age Group and Sex \\ \hline \end{tabular}$

Age	Total	<u>Percent</u>
Total	2,901	100.0
<18	269	9.3
18-44	1,324	45.6
45-64	1,044	36.0
65-74	205	7.1
75-84	49	1.7
>=85	10	0.3
Sex	2,901	100.0
Male	1,718	59.2
Female	1,183	40.8

Table XXVII

Number of ICF/MR Patients by Sex in 2009

	Total	Male	<u>Female</u>
Total Patients December 31, 2008	2,622	1,515	1,107
New Admissions	279	203	76
Live Discharges	213	149	64
Deaths	45	31	14
Total Patients December 31, 2009	2,643	1,538	1,105

Table XXVIII

Ambulation Status of ICF/MR Patients
as of December 31, 2009 and Total Days of Patient Care

	Total	Percent
Total Patients	2,643	100.0
Ambulant Patients	2,099	79.4
Non-Ambulant Patients	544	20.6
Total Patient Days	965,087	

Table XXIX
2009 ICF/MR Admissions

Total	Percent
279	100.0
20	7.2
38	13.6
176	63.1
45	16.1
	279 20 38 176

Table XXX
2009 ICF/MR Admissions by Fee Source

	Total	Percent
Total	279	100.0
Medicare	0	0.0
Medicaid	276	98.9
Patients and/or Relatives	0	0.0
VA Sponsored	0	0.0
Welfare Only	0	0.0
Welfare and Other Sources	0	0.0
All Other Sources	3	1.1

Table XXXI

Destination of ICF/MR Patients Discharged During 2009

	Total	Percent
Total	258	100.0
Deaths	45	17.4
Live Discharges	213	82.6
Returned to Own or Relatives Home	110	51.6
Transferred to Hospital	10	4.7
Transferred to Another Nursing Home	55	25.8
All Others	38	17.8

Table XXXII
2009 Selected ICF/MR Data by County

	Patient Days	Total Admissions	Total <u>Patients Served</u>
Total	965,087	279	2,901
Coahoma Harrison Jones Lafayette Lincoln Madison	48,146	11	141
	86,663	29	243
	232,267	40	679
	177,083	66	553
	51,100	14	154
	55,324	12	164
Oktibbeha	50,967	11	151
Rankin	146,781	34	434
Simpson	116,756	62	382

Table XXXIII

Psychiatric Residential Treatment Facility Bed Count, Patient Census, Patients Served, and New Admissions as of December 31, 2009

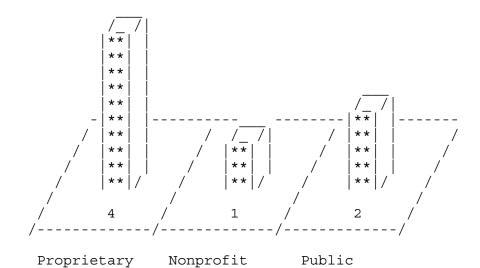
	2007	2008	2009
Counties with Facilities on December 31	7	7	7
Facilities on December 31:	7	7	7
Bed Count on December 31:	330	330	346
Patients on December 31:	300	303	346
Patients Served During the Year:	965	981	974
New Admissions During the Year:	671	681	671
Live Discharges During the Year:	667	678	653
Deaths During the Year:	0	0	0
Patient Days During the Year:	109,251	109,893	111,940

Appendix B has data for 1994-2006

Table XXXIV

Psychiatric Residential Treatment Facility Ownership and Percentage Distribution by Number of Facilities and Licensed Beds as of December 31, 2009

	Fac	Facilities		ed Beds
	Number	Percent	Number	<u>Percent</u>
Total	7	100.00	346	100.00
Proprietary Nonprofit	4	57.14 14.29	198 60	57.23 17.34
Public	2	28.57	88	25.43



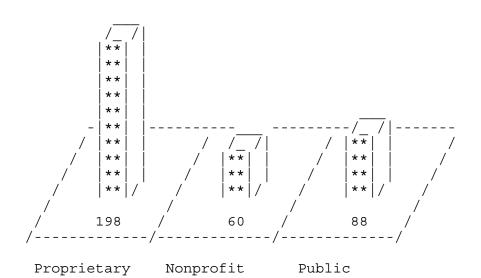


Table XXXV

Psychiatric Residential Treatment Facility Employees and Percentage Distribution By Title and Whether Full-Time or Part-Time as of December 31, 2009

	Tot	cal	Full-	Full-Time		-Time
Employees by Type	Number	Percent	Number	Percent	Number	Percent
Total	874	100.0	735	100.0	139	100.0
IOCAI	0/4	100.0	733	100.0	139	100.0
Administrator	11	1.3	11	1.5	0	0.0
Clerical	48	5.5	47	6.4	1	0.7
R.N.	53	6.1	40	5.4	13	9.4
L.P.N.	41	4.7	33	4.5	8	5.8
Aide, Orderly	450	51.5	370	50.3	80	57.6
Maid, Housekeeper	31	3.5	26	3.5	5	3.6
Laundry Worker	3	0.3	1	0.1	2	1.4
Dietitian (ADA)	5	0.6	0	0.0	5	3.6
Food Service Supervisor	4	0.5	3	0.4	1	0.7
Cook, Other Food Worker	27	3.1	22	3.0	5	3.6
Physical Therapist	7	0.8	4	0.5	3	2.2
Pharmacist	6	0.7	2	0.3	4	2.9
Other	188	21.5	176	23.9	12	8.6

Table XXXVI

Licensed Bed Capacity and Beds Set Up and Staffed for Psychiatric Residential Treatment Facilities as of December 31, 2009

Facility	Lic County	ensed Beds	Beds Set Up and Staffed
Total		346	346
Cares Center Diamond Grove Center Millcreek Psy Res Treatment Facility Millcreek of Pontotoc Parkwood Behavioral Health System Specialized Treatment Facility The Crossings	Hinds Winston Simpson Pontotoc DeSoto Harrison Lauderdale	60 30 57 51 40 48 60	60 30 57 51 40 48 60

Table XXXVII

2009 Psychiatric Residential Treatment Facility Licensed Beds, Occupancy Rates and Average Daily Census

Facility	Licensed Beds	Occupancy Rate	ADC
Total	346	88.64	306.69
DeSoto County Parkwood Behavioral Health System	40	94.93	37.97
Harrison County Specialized Treatment Facility	48	63.64	30.56
Hinds County Cares Center	60	94.79	44.00
Lauderdale County The Crossings	60	100.00	60.00
Pontotoc County Millcreek of Pontotoc	51	97.06	49.50
Simpson County Millcreek Psy Res Treatment Facility	57	99.04	56.45
Winston County Diamond Grove Center	30	94.03	28.21

Table XXXVIII

Psychiatric Residential Treatment Facility Bed Count by County and Type of Accommodation as of December 31, 2009

County	Total Licensed Beds	Beds Set Up and Staffed	Semi-Private	Private	Ward
Total	346	346	57	156	133
DeSoto	40	40	0	0	40
Harrison	48	48	36	12	0
Hinds	60	60	4	56	0
Lauderdale	60	60	0	6	54
Pontotoc	51	51	15	0	36
Simpson	57	57	2	52	3
Winston	30	30	0	30	0

Table XXXIX

Psychiatric Residential Treatment Facility Bed Count by County and Percentage Distribution by Type of Accommodation as of December 31, 2009

	Total	Percent
Licensed Bed Capacity	346	100.0
Total Beds Set Up and Staffed	346	100.0
Private	57	16.5
Semi-Private	156	45.1
Ward	133	38.4

Table XL

Patients Served During 2009
in Psychiatric Residential Treatment Facilities
by Age Group and Sex

<u>Age</u>	Total	Percent
Total	974	100.0
<18	923	94.8
18-44	51	5.2
45-64	0	0.0
65-74	0	0.0
75-84	0	0.0
>=85	0	0.0
Sex	974	100.0
Male	644	66.1
Female	330	33.9
·	•	

Table XLI

Number of Psychiatric Residential Treatment Facility
Patients by Sex in 2009

	Total	Male	<u>Female</u>
Total Patients December 31, 2008	303	206	97
New Admissions 2009	671	438	233
Live Discharges 2009	653	439	214
Deaths	0	0	0
Total Patients December 31, 2009	321	205	116

Table XLII

Ambulation Status of Patients in Psychiatric Treatment Facilities as of December 31, 2009 and Total days of Patient Care

	Total	Percent
Total Patients	321	100.0
Ambulant Patients	321	100.0
Non Ambulant Patients	0	0.0
Total Patient Days	111,940	

Table XLIII
2009 Psychiatric Residential Treatment Facility Admissions

	Total	Percent
Total	671	100.0
Hospital	337	50.2
Another Nursing Home	0	0.0
Own or Relative's Home	284	42.3
Other	50	7.5

Table XLIII

2009 Psychiatric Residential Treatment Facility
Admissions by Fee Source

	Total	Percent
Total	671	100.0
Medicare	0	0.0
Medicaid	657	97.9
Patients and/or Relatives	13	1.9
VA Sponsored	0	0.0
Welfare Only	0	0.0
Welfare and Other Sources	0	0.0
All Other Sources	1	0.2

Table XLV

Destination of Patients Discharged
from Psychiatric Residential Treatment Facilities During 2009

	Total	Percent
Total	653	100.0
Deaths	0	0.0
Live Discharges	653	100.0
Returned to Own or Relatives Home	462	70.8
Transferred to Hospital	67	10.3
Transferred to Another Nursing Home	40	6.1
All Others	84	12.9

Table XLVI
Selected 2009 Psychiatric Residential Treatment Facility Data

	Total	Total	
	Patient Days	Admissions	Patients Served
Total	111,940	671	974
10041	111,310	071	3,1
DeSoto	13,860	72	112
Harrison	11,150	86	111
Hinds	16,060	121	164
Lauderdale	21,901	102	162
Pontotoc	18,067	108	159
Simpson	20,606	129	186
Winston	10,296	53	80

Table XLVII

Personal Care Home Bed Count, Patient Census, Patients Served, and New Admissions as of December 31, 2009

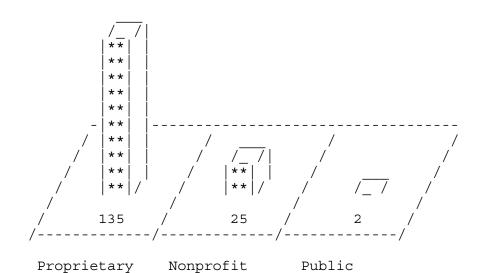
	2007	2008	2009
Counties with Personal Care Homes on December 31	. 58	60	60
Nursing Facilities on December 31:	162	165	162
Bed Count on December 31:	4,824	5,090	5,078
Patients on December 31:	3,738	3,724	3,812
Patients Served During the Year:	5,478	5,590	5,608
New Admissions During the Year:	1,869	1,910	2,015
Live Discharges During the Year:	1,365	1,391	1,372
Deaths During the Year:	375	475	424
Patient Days During the Year: 1,2	62,449	1,269,066	1,274,982

Appendix B has data for 1961-2006

Table XLVIII

Personal Care Home Ownership and Percentage Distribution
by Number of Nursing Homes and Licensed Beds as of December 31, 2009

	Personal		Lice	ensed
	Care Homes	Percent	Beds	Percent
Total	162	100.00	5,078	100.00
Proprietary	135	83.33	4,291	84.50
Nonprofit	25	15.43	727	14.32
Public	2	1.23	60	1.18



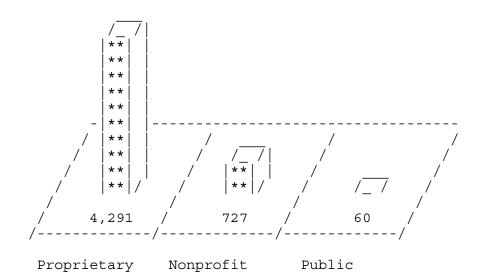


Table XLIX

Personal Care Home Employees and Percentage Distribution

By Title and Whether Full-Time or Part-Time as of December 31, 2009

	Tot	tal	Full	-Time	Part	-Time
Employees by Type	Number	Percent	Number	Percent	Number	Percent
Total	4,054	100.0	2,939	100.0	1,115	100.0
Administrator	169	4.2	160	5.4	9	0.8
Clerical	151	3.7	116	3.9	35	3.1
R.N.	127	3.1	75	2.6	52	4.7
L.P.N.	497	12.3	328	11.2	169	15.2
Aide, Orderly	1,785	44.0	1,356	46.1	429	38.5
Maid, Housekeeper	255	6.3	205	7.0	50	4.5
Laundry Worker	82	2.0	61	2.1	21	1.9
Dietitian (ADA)	57	1.4	6	0.2	51	4.6
Food Service Supervisor	90	2.2	70	2.4	20	1.8
Cook, Other Food Worker	535	13.2	351	11.9	184	16.5
Physical Therapist	23	0.6	5	0.2	18	1.6
Pharmacist	18	0.4	2	0.1	16	1.4
Other	265	6.5	204	6.9	61	5.5
						_

Table L

Licensed Bed Capacity and Beds Set Up and Staffed for Personal Care Homes as of December 31, 2009

	I	icensed	-
Personal Care Home	County	Beds	and Staffed
Total		5,078	4,421
Alden Pointe	Lamar	45	34
Aldersgate Personal Care	Lauderdale	58	53
Alexander Milne Home for Women	Jones	56	44
Alpha Omega Personal Care	Hinds	13	13
Alternative Personal Care Home	Jackson	12	12
Arnolds Personal Care Home	Adams	14	9
The Arrington	Lowndes	70	52
Aston Court Retirement Community	Pike	50	19
Atwood Personal Care Home # 1	Attala	9	9
Atwood Personal Care Home Philadelphia	Neshoba	32	32
Atwood Personal Care Home #2	Attala	31	31
Avonlea Assisted Living & Retirement Community	Lee	72	65
Azalea Gardens	Lafayette	90	90
Bar-Sel Personal Care Home	Marion	11	9
Bee Hive Homes of Forest	Scott	12	12
Bee Hive Homes of Louisville	Winston	16	15
Bee Hive Homes of Philadelphia	Neshoba	12	12
Bee Hives Homes of Newton	Newton	12	12
Belmont Gardens	Warren	32	17
Belmont Place Personal Care Home	Warren	11	6
Brandon Court	Rankin	5	5
Briar Hill Rest Home	Rankin	2	2
Brooklyn Hall Personal Care Home	Choctaw	14	14
Brookwood Villa	Wayne	24	19
Bruce Community Living Center	Calhoun	20	20
Bryants Residental Care Facility	Simpson	21	21
Camellia Estate	Pike	48	48
Cantrells Personal Care Home	Oktibbeha	15	15
Carrington House	Tishomingo	25	16
Central Mississippi Personal Care Home	Hinds	13	13
Chapman Oaks	Harrison	15	13
Christophers Personal Care Home	Marshall	46	46
Church Street Personal Care Home of Ecru	Pontotoc	40	40
Cleveland Personal Care Home Residential Living	Bolivar	95	85
Collegeview Personal Care Home	Lowndes	6	6
ComfortCare Assisted Living	Jones	12	12
Community Development Assisted Living	Perry	12	12
Community Welfare & Health Center	Hinds	14	14
Cottonwood Manor	Jones	24	24
Country Comfort	Forrest	16	15
Country Cottage	Alcorn	29	27
Country Wood Plantation	Itawamba	46	29

Table L Continued

Licensed Bed Capacity and Beds Set Up and Staffed for Personal Care Homes as of December 31, 2009

	L	icensed	Beds Set Up
Personal Care Home	County	Beds	and Staffed
G	T . C	10	1.0
County Meadow Personal Care Home	Leflore	12	12
Covington Ridge	Covington	36	29
Daniel Assisted Living	Itawamba	27	27
Dogwood Plantation of New Albany	Union	24	20
Dogwood of Corinth	Alcorn	40	20
Dogwood of Fulton	Itawamba 	32	22
Dunbar Village Courtyard	Hancock	10	10
Eldercare Personal Care Home	Hinds	11	11
Elderly Care Center	Noxubee	15	14
Emeritus at Forrest Park	Forrest	90	87
Emeritus at Pine Meadow	Forrest	56	56
Emeritus at Trace Pointe	Hinds	108	98
Erie Street Personal Care Home	Hinds	11	11
Fairfield of Batesville	Panola	54	51
Fern Brooke Personal Care Home	Chickasaw	15	14
Fisher Care	Lauderdale	8	7
Flowers Glen	Coahoma	36	24
Friends Personal Care	Perry	10	10
Garden Suite Assisted Living	Monroe	22	19
The Gardens	Jackson	52	48
Genas Four Seasons Personal Care Home	Hinds	8	8
Genesis Personal Care	Hinds	17	17
Golden Living Center Ripley	Tippah	10	7
Golden Meadow	Clarke	15	9
Graceland of Grenada	Grenada	38	35
Greenbriar Nursing Center	Harrison	6	6
The Grove	Marion	8	8
Hartford Place	Forrest	20	19
Haven Hall Healthcare Center	Lincoln	15	15
Heritage House Assisted Living	Warren	41	41
Heritage House of Castlewoods	Rankin	110	91
Heritage Manor Personal Care Home	Lawrence	12	12
Hermitage Gardens of Oxford	Lafayette	64	41
Hermitage Gardens of Southaven	DeSoto	65	59
Homeplace of Columbus	Lowndes	62	62
Indywood	Sunflower	29	20
Indywood Estate Personal Care Home	Bolivar	38	38
Indywood Glen Personal Care Home	Leflore	62	56
Izoras Personal Care Home	Hinds	12	11
J.R.S. & J Adult Care Center	Winston	16	16
LaDora Acres	Simpson	12	10
	-		
Lakeside Village Residential	Winston	15	11
Lakeview Nursing Center	Harrison	10	7
The Landmark Community	Prentiss	40	40

Table L Continued

Licensed Bed Capacity and Beds Set Up and Staffed for Personal Care Homes as of December 31, 2009

Personal Care Home	County	Licensed Beds	-
reisonal care nome	Country	Бець	and Starred
Lemoyne Place Assisted Living	Harrison	34	34
Life Pointe Village Assisted Living	DeSoto	78	101
Love & Gracious Center Service	Hinds	11	11
Loyalton of Biloxi	Harrison	105	92
Magnolia Gardens Assisted Living	Jones	44	44
Magnolia Gardens of Greenville	Washingtor		38
Magnolia Home	Lauderdale		14
Magnolia House	Adams	46	41
Magnolia Manor	Scott	15	15
Magnolia Manor at Tupelo	Lee	122	85
Magnolia Place	Lamar	18	13
Magnolia Place of New Albany	Union	40	32
McAllisters Personal Care Home	Hinds	12	12
McCoy Personal Care Home	Lauderdale		15
Miss Bernice's House	Holmes	16	16
Mitchell Center	Lee	60	47
Monroe County Rest Home	Monroe	12	12
Montgomery Gardens	Oktibbeha	36	28
Myles Retreat Home for Golden	Hinds	43	43
New Country Living Personal Care Home	Pearl Rive		14
North Grove Assisted Living	Hinds	34	34
Northview Villa Personal Care	Jones	54	33
Oaktree Plantation	Monroe	51	48
Oakwood Manor	Noxubee	10	7
Old Ladies Home	Madison	20	20
Olive Grove Terrace	DeSoto	50	34
The Oliver House	Copiah	12	12
The Orchard Personal Care Home	Madison	61	56
Our Place Personal Care Home	Pearl Rive		10
Parkers Personal Care Home	Hinds	16	16
	Rankin	71	71
Peach Tree Village	Itawamba	7 ± 14	
Phillips Personal Care Home Pine View Health Care Center			14
	Wayne	3	0
Pope Personal Care Home	Hinds	5	5
Pressicare	Monroe	10	10
Provision Living at Hattiesburg	Lamar	100	75
Ridgeland Point Assisted Living	Madison	100	85
Riggs Manor Retirement Community	Hinds	56	42
Riverbirch Residence	Lee	30	30
Rosewood Residence	Lee	75	62
Ruleville Nursing & Rehab Center	Sunflower	11	11
Samaritan Garden Personal Care Home	Lee	32	30
Scott Del Cottage	Prentiss	15	17
Seasons	Madison	10	0

Table L Continued

Licensed Bed Capacity and Beds Set Up and Staffed for Personal Care Homes as of December 31, 2009

D 1 0 11			Beds Set Up
Personal Care Home	County	Beds	and Staffed
Shady Oaks of Carriere	Pearl River	11	10
Shepherd House	Harrison	9	8
Shirley's Personal Care Home	Sunflower	12	12
Silverleaf Manor	Lauderdale	110	94
Smith Manor	George	14	14
Southern Living Specialty Care	Wayne	25	17
Southern Magnolia Estates	Tishomingo	37	36
Southern Magnolia Estates II	Tishomingo	18	17
Southern Magnolia Estates II B	Tishomingo	37	31
Southern Pines Personal Care Home	Pearl River	20	20
Sparrow Hills	George	10	12
St Catherine's Village Campbell Cove	Madison	36	36
St Catherine's Village Marion Hall	Madison	60	60
St Davids Personal Care Home	Hinds	8	8
Stone County Nursing & Rehab Center	Stone	1	1
Summerland Manor	Jasper	48	24
Sunshine Inn	Union	20	20
Timeless Grace Assisted Living	Pearl River	15	13
Trinity Place Personal Care	Lowndes	62	51
Vickers Personal Care Home	Oktibbeha	18	18
Vickers Personal Care Home	Webster	13	13
Vickie's House of Hope	Hinds	5	5
Villa South Assisted Living	Rankin	50	19
Waverly Care Home	Clay	21	21
Wellington Place of Greenville	Washington	55	52
Wesley Meadows Retirement Community	DeSoto	35	26
Willard F Bond Home	Madison	40	30
Windham House of Hattiesburg	Lamar	12	12
Wisteria Gardens	Rankin	6	6
Wisteria Manor Personal Care Home	Clarke	15	9
Woodland Court Personal Care	Newton	24	24
Woodland Village Nursing Center	Hancock	2	2

Table LI

2009 Personal Care Home Licensed Beds, Occupancy Rates and Average Daily Census

Personal Care Home	Licensed Beds	Occupancy Rate	ADC
Total	5,078	73.31*	3,621.97
Adams County Arnolds Personal Care Home Magnolia House	60 14 46	88.00 65.13 94.96	52.80 9.12 43.68
Alcorn County Country Cottage Dogwood of Corinth	69 29 40	73.64 89.66 62.03	50.81 26.00 24.81
Attala County Atwood Personal Care Home #1 Atwood Personal Care Home #2	40 9 31	89.44 N/A 89.44	27.97 N/A 27.97
Bolivar County Cleveland Personal Care Home Residential Indywood Estate Personal Care Home	133 Living 95 38	80.86 79.40 84.52	107.55 75.43 32.12
Calhoun County Bruce Community Living Center	20	96.92	33.92
Chickasaw County Fern Brooke Personal Care Home	15	55.68	10.05
Choctaw County Brooklyn Hall Personal Care Home	14	79.06	11.07
Clarke County Golden Meadow Wisteria Manor Personal Care Home	30 15 15	38.64 60.00 18.55	11.78 9.00 2.78
Clay County Waverly Care Home	21	57.91	12.16
Coahoma County Flowers Glen	36	74.27	26.74
Copiah County The Oliver House	12	6.02	50.19
Covington County Covington Ridge	36	78.57	28.28

Occupancy rate based on 4,765 beds.

Table LI Continued

2009 Personal Care Home Licensed Beds, Occupancy Rates and Average Daily Census

Personal Care Home	Licensed Beds	Occupancy Rate	ADC
DeSoto County	228	52.64	126.71
Hermitage Gardens of Southaven	65	82.74	53.78
Life Pointe Village Assisted Living	78	20.75	16.41
Olive Grove Terrace	50	62.24	31.12
Wesley Meadows Retirement Community	35	72.57	25.40
Forrest County	182	76.68	139.55
Country Comfort	16	89.38	14.30
Emeritus at Forrest Park	90	72.28	65.05
Emeritus at Pine Meadow	56	87.23	48.85
Hartford Place	20	56.77	11.35
narciola fracc	20	30.77	11.55
George County	24	100.00	11.08
Smith Manor	14	N/A	N/A
Sparrow Hills	10	100.00	11.08
Grenada County			
Graceland of Grenada	38	85.00	32.30
0140014114 01 01011444			32,33
Hancock County	12	70.00	7.00
Dunbar Village Courtyard	10	70.00	7.00
Woodland Village Nursing Center	2	N/A	N/A
Harrison County	179	60.34	108.02
Chapman Oaks	15	61.74	9.26
Greenbriar Nursing Center	6	34.43	2.07
_	10		5.35
Lakeview Nursing Center	10	53.51	5.35
Lemoyne Place Assisted Living	34	N/A	N/A
Loyalton of Biloxi	105	86.99	91.34
Shepherd House	9	N/A	N/A
Hinds County	397	75.40	248.54
Alpha Omega Personal Care	13	100.00	13.00
-	13	96.84	12.59
Central Mississippi Personal Care Home		76.22	
Community Welfare & Health Center	14		
Eldercare Personal Care Home	11	•	N/A
Emeritus at Trace Pointe	108		
Erie Street Personal Care Home	11	N/A	N/A
Genas Four Seasons Personal Care Home	8	N/A	N/A
Genesis Personal Care	17	N/A	N/A
Izoras Personal Care Home	12	36.19	4.34
Love & Gracious Center Service	11	N/A	N/A
McAllisters Personal Care Home	12	83.33	10.00

Table LI Continued

2009 Personal Care Home Licensed Beds, Occupancy Rates and Average Daily Census

Personal Care Home Beds Rate ADC Myles Retreat Home for Golden Age 43 11.60 4.99 North Grove Assisted Living 34 63.35 21.54 Parkers Personal Care Home 16 100.00 16.00 Pope Personal Care Home 5 80.00 4.00 Riggs Manor Retirement Community 56 78.50 43.96 St Davids Personal Care Home 8 93.15 7.45 Vickie's House of Hope 5 N/A N/A Holmes County 119 56.30 67.00 Country Wood Plantation 46 64.53 29.68 Daniel Assisted Living 27 31.87 8.61 Dogwood of Fulton 32 78.53 25.13 Phillips Personal Care Home 14 25.54 3.58 Jackson County 64 88.84 56.86 Jasper County 48 48.94 23.49 Jones County 190 70.42 133.81 Alexander Milne Home for Women <th></th> <th>Licensed</th> <th>Occupancy</th> <th></th>		Licensed	Occupancy	
North Grove Assisted Living Parkers Personal Care Home 16 100.00 16.00 Pope Personal Care Home 5 80.00 4.00 Riggs Manor Retirement Community 56 78.50 43.96 St Davids Personal Care Home 8 93.15 7.45 Vickie's House of Hope 5 N/A N/A Holmes County 16 92.46 14.79 Itawamba County 119 56.30 67.00 Country Wood Plantation 46 64.53 29.68 Daniel Assisted Living 27 31.87 8.61 Degwood of Fulton 32 78.53 25.13 Dackson County 64 88.84 56.86 Alternative Personal Care Home 12 91.90 11.03 The Gardens 52 88.14 45.83 Jasper County 48 48.94 23.49 Jones County 190 70.42 133.81 Alexander Milne Home for Women 56 78.57 44.00 ComfortCare Assisted L	Personal Care Home	Beds	Rate	ADC
North Grove Assisted Living Parkers Personal Care Home 16 100.00 16.00 Pope Personal Care Home 5 80.00 4.00 Riggs Manor Retirement Community 56 78.50 43.96 St Davids Personal Care Home 8 93.15 7.45 Vickie's House of Hope 5 N/A N/A Holmes County 16 92.46 14.79 Itawamba County 119 56.30 67.00 Country Wood Plantation 46 64.53 29.68 Daniel Assisted Living 27 31.87 8.61 Degwood of Fulton 32 78.53 25.13 Dackson County 64 88.84 56.86 Alternative Personal Care Home 12 91.90 11.03 The Gardens 52 88.14 45.83 Jasper County 48 48.94 23.49 Jones County 190 70.42 133.81 Alexander Milne Home for Women 56 78.57 44.00 ComfortCare Assisted L				
Parkers Personal Care Home 16 100.00 16.00 Pope Personal Care Home 5 80.00 4.00 Riggs Manor Retirement Community 56 78.50 43.96 St Davids Personal Care Home 8 93.15 7.45 Vickie's House of Hope 5 N/A N/A Holmes County 16 92.46 14.79 Hawamba County 119 56.30 67.00 Country Wood Plantation 46 64.53 29.68 Daniel Assisted Living 27 31.87 8.61 Dogwood of Fulton 32 78.53 25.13 Phillips Personal Care Home 14 25.54 3.58 Jackson County 64 88.84 56.86 Alternative Personal Care Home 12 91.90 11.03 The Gardens 48 48.94 23.49 Jasper County 9 70.42 133.81 Alternative Personal Care Home 19 70.42 133.81 Jasper County 19		43	11.60	4.99
Pope Personal Care Home	North Grove Assisted Living	34	63.35	21.54
Riggs Manor Retirement Community 56 78.50 43.96 St Davids Personal Care Home 8 93.15 7.45 Vickie's House of Hope 5 N/A N/A Holmes County 16 92.46 14.79 Itawamba County 119 56.30 67.00 Country Wood Plantation 46 64.53 29.68 Daniel Assisted Living 27 31.87 8.61 Dogwood of Fulton 32 78.53 25.13 Phillips Personal Care Home 14 25.54 3.58 Jackson County 64 88.84 56.86 Alternative Personal Care Home 12 91.90 11.03 The Gardens 52 88.14 45.83 Jasper County 48 48.94 23.49 Jones County 190 70.42 133.81 Alexander Milne Home for Women 56 78.57 44.00 ComfortCare Assisted Living 12 23.15 2.78 Cottonwood Manor 24 91.67 22.00 Magnolia Gardens Assisted Living 44		16	100.00	16.00
St Davids Personal Care Home 8 93.15 7.45 Vickie's House of Hope 5 N/A N/A Holmes County 16 92.46 14.79 Itawamba County 119 56.30 67.00 Country Wood Plantation 46 64.53 29.68 Daniel Assisted Living 27 31.87 8.61 Dogwood of Fulton 32 78.53 25.13 Phillips Personal Care Home 14 25.54 3.58 Jackson County 64 88.84 56.86 Alternative Personal Care Home 12 91.90 11.03 The Gardens 52 88.14 45.83 Jasper County 34 48.94 23.49 Jones County 190 70.42 133.81 Alexander Milne Home for Women 56 78.57 44.00 ComfortCare Assisted Living 12 23.15 2.78 Cottonwood Manor 24 91.63 27.88 Lafayette County 154 83.52 128.63 Azalea Gardens 90 72.07 64.86 Hermitage Gardens of Oxford 64 99.64 63.77 Lamar County 175 63.74 111.55 <td>Pope Personal Care Home</td> <td>5</td> <td>80.00</td> <td>4.00</td>	Pope Personal Care Home	5	80.00	4.00
Vickie's House of Hope 5 N/A N/A Holmes County 16 92.46 14.79 Itawamba County 119 56.30 67.00 Country Wood Plantation 46 64.53 29.68 Daniel Assisted Living 27 31.87 8.61 Dogwood of Fulton 32 78.53 25.13 Phillips Personal Care Home 14 25.54 3.58 Jackson County 64 88.84 56.86 Alternative Personal Care Home 12 91.90 11.03 The Gardens 52 88.14 45.83 Jasper County 38.14 45.83 Jasper County 48 48.94 23.49 Jones County 190 70.42 133.81 Alexander Milne Home for Women 56 78.57 44.00 ComfortCare Assisted Living 12 23.15 2.78 Northview Villa Personal Care 54 51.63 27.88 Lafayette County 154 83.52 128.		56	78.50	43.96
Holmes County Mississippi Bernice's House 16 92.46 14.79 Itawamba County Country Wood Plantation Assisted Living Dogwood of Fulton Phillips Personal Care Home Jackson County Attendary Alternative Personal Care Home Assisted Living Alexander Milne Home for Women Assisted Living Assis	St Davids Personal Care Home	8	93.15	7.45
Mississippi Bernice's House 16 92.46 14.79 Itawamba County 119 56.30 67.00 Country Wood Plantation 46 64.53 29.68 Daniel Assisted Living 27 31.87 8.61 Dogwood of Fulton 32 78.53 25.13 Phillips Personal Care Home 14 25.54 3.58 Jackson County 64 88.84 56.86 Alternative Personal Care Home 12 91.90 11.03 The Gardens 52 88.14 45.83 Jasper County 3 48 48.94 23.49 Jones County 190 70.42 133.81 49 Jones County 190 70.42 133.81 40<	Vickie's House of Hope	5	N/A	N/A
Itawamba County 119 56.30 67.00 Country Wood Plantation 46 64.53 29.68 Daniel Assisted Living 27 31.87 8.61 Dogwood of Fulton 32 78.53 25.13 Phillips Personal Care Home 14 25.54 3.58 Jackson County 64 88.84 56.86 Alternative Personal Care Home 12 91.90 11.03 The Gardens 52 88.14 45.83 Jasper County 48 48.94 23.49 Jones County 190 70.42 133.81 Alexander Milne Home for Women 56 78.57 44.00 ComfortCare Assisted Living 12 23.15 2.78 Cottonwood Manor 24 91.67 22.00 Magnolia Gardens Assisted Living 44 84.43 37.15 Northview Villa Personal Care 54 51.63 27.88 Lafayette County 154 83.52 128.63 Azalea Gardens 90 72.07 64.86 Hermitage Gardens of Oxford 64	Holmes County			
Country Wood Plantation 46 64.53 29.68 Daniel Assisted Living 27 31.87 8.61 Dogwood of Fulton 32 78.53 25.13 Phillips Personal Care Home 14 25.54 3.58 Jackson County 64 88.84 56.86 Alternative Personal Care Home 12 91.90 11.03 The Gardens 52 88.14 45.83 Jasper County 3 48 48.94 23.49 Jones County 190 70.42 133.81 Alexander Milne Home for Women 56 78.57 44.00 ComfortCare Assisted Living 12 23.15 2.78 Cottonwood Manor 24 91.67 22.00 Magnolia Gardens Assisted Living 44 84.43 37.15 Northview Villa Personal Care 54 51.63 27.88 Lafayette County 154 83.52 128.63 Azalea Gardens 90 72.07 64.86 Hermitage Gardens of Oxford 64 99.64 63.77 Lamar County	Mississippi Bernice's House	16	92.46	14.79
Country Wood Plantation 46 64.53 29.68 Daniel Assisted Living 27 31.87 8.61 Dogwood of Fulton 32 78.53 25.13 Phillips Personal Care Home 14 25.54 3.58 Jackson County 64 88.84 56.86 Alternative Personal Care Home 12 91.90 11.03 The Gardens 52 88.14 45.83 Jasper County 3 48 48.94 23.49 Jones County 190 70.42 133.81 Alexander Milne Home for Women 56 78.57 44.00 ComfortCare Assisted Living 12 23.15 2.78 Cottonwood Manor 24 91.67 22.00 Magnolia Gardens Assisted Living 44 84.43 37.15 Northview Villa Personal Care 54 51.63 27.88 Lafayette County 154 83.52 128.63 Azalea Gardens 90 72.07 64.86 Hermitage Gardens of Oxford 64 99.64 63.77 Lamar County	Itawamba County	119	56.30	67.00
Daniel Assisted Living 27 31.87 8.61 Dogwood of Fulton 32 78.53 25.13 Phillips Personal Care Home 14 25.54 3.58 Jackson County 64 88.84 56.86 Alternative Personal Care Home 12 91.90 11.03 The Gardens 52 88.14 45.83 Jasper County 30 70.42 133.81 Summerland Manor 48 48.94 23.49 Jones County 190 70.42 133.81 Alexander Milne Home for Women 56 78.57 44.00 ComfortCare Assisted Living 12 23.15 2.78 Cottonwood Manor 24 91.67 22.00 Magnolia Gardens Assisted Living 44 84.43 37.15 Northview Villa Personal Care 54 51.63 27.88 Lafayette County 154 83.52 128.63 Azalea Gardens 90 72.07 64.86 Hermitage Gardens of Oxford 64 99.64 63.77 Lamar County 175 <t< td=""><td></td><td>46</td><td>64.53</td><td>29.68</td></t<>		46	64.53	29.68
Phillips Personal Care Home 14 25.54 3.58 Jackson County 64 88.84 56.86 Alternative Personal Care Home 12 91.90 11.03 The Gardens 52 88.14 45.83 Jasper County 3 48 48.94 23.49 Jones County 190 70.42 133.81 Alexander Milne Home for Women 56 78.57 44.00 ComfortCare Assisted Living 12 23.15 2.78 Cottonwood Manor 24 91.67 22.00 Magnolia Gardens Assisted Living 44 84.43 37.15 Northview Villa Personal Care 54 51.63 27.88 Lafayette County 154 83.52 128.63 Azalea Gardens 90 72.07 64.86 Hermitage Gardens of Oxford 64 99.64 63.77 Lamar County 175 63.74 111.55 Alden Pointe 45 79.82 35.92 Magnolia Place 18 70.72 12.73 Provision Living at Hattiesburg		27	31.87	8.61
Phillips Personal Care Home 14 25.54 3.58 Jackson County 64 88.84 56.86 Alternative Personal Care Home 12 91.90 11.03 The Gardens 52 88.14 45.83 Jasper County 3 48 48.94 23.49 Jones County 190 70.42 133.81 Alexander Milne Home for Women 56 78.57 44.00 ComfortCare Assisted Living 12 23.15 2.78 Cottonwood Manor 24 91.67 22.00 Magnolia Gardens Assisted Living 44 84.43 37.15 Northview Villa Personal Care 54 51.63 27.88 Lafayette County 154 83.52 128.63 Azalea Gardens 90 72.07 64.86 Hermitage Gardens of Oxford 64 99.64 63.77 Lamar County 175 63.74 111.55 Alden Pointe 45 79.82 35.92 Magnolia Place 18 70.72 12.73 Provision Living at Hattiesburg	Dogwood of Fulton	32	78.53	25.13
Alternative Personal Care Home 12 91.90 11.03 The Gardens 52 88.14 45.83 Jasper County Summerland Manor 48 48.94 23.49 Jones County 190 70.42 133.81 Alexander Milne Home for Women 56 78.57 44.00 ComfortCare Assisted Living 12 23.15 2.78 Cottonwood Manor 24 91.67 22.00 Magnolia Gardens Assisted Living 44 84.43 37.15 Northview Villa Personal Care 54 51.63 27.88 Lafayette County 154 83.52 128.63 Azalea Gardens 90 72.07 64.86 Hermitage Gardens of Oxford 64 99.64 63.77 Lamar County 175 63.74 111.55 Alden Pointe 45 79.82 35.92 Magnolia Place 18 70.72 12.73 Provision Living at Hattiesburg 100 52.08	-	14	25.54	3.58
Alternative Personal Care Home 12 91.90 11.03 The Gardens 52 88.14 45.83 Jasper County Summerland Manor 48 48.94 23.49 Jones County 190 70.42 133.81 Alexander Milne Home for Women 56 78.57 44.00 ComfortCare Assisted Living 12 23.15 2.78 Cottonwood Manor 24 91.67 22.00 Magnolia Gardens Assisted Living 44 84.43 37.15 Northview Villa Personal Care 54 51.63 27.88 Lafayette County 154 83.52 128.63 Azalea Gardens 90 72.07 64.86 Hermitage Gardens of Oxford 64 99.64 63.77 Lamar County 175 63.74 111.55 Alden Pointe 45 79.82 35.92 Magnolia Place 18 70.72 12.73 Provision Living at Hattiesburg 100 52.08	Jackson County	64	88.84	56.86
Jasper County Summerland Manor 48 48.94 23.49 Jones County 190 70.42 133.81 Alexander Milne Home for Women 56 78.57 44.00 ComfortCare Assisted Living 12 23.15 2.78 Cottonwood Manor 24 91.67 22.00 Magnolia Gardens Assisted Living 44 84.43 37.15 Northview Villa Personal Care 54 51.63 27.88 Lafayette County 154 83.52 128.63 Azalea Gardens 90 72.07 64.86 Hermitage Gardens of Oxford 64 99.64 63.77 Lamar County 175 63.74 111.55 Alden Pointe 45 79.82 35.92 Magnolia Place 18 70.72 12.73 Provision Living at Hattiesburg 100 52.08 52.08		12	91.90	11.03
Summerland Manor 48 48.94 23.49 Jones County 190 70.42 133.81 Alexander Milne Home for Women 56 78.57 44.00 ComfortCare Assisted Living 12 23.15 2.78 Cottonwood Manor 24 91.67 22.00 Magnolia Gardens Assisted Living 44 84.43 37.15 Northview Villa Personal Care 54 51.63 27.88 Lafayette County 154 83.52 128.63 Azalea Gardens 90 72.07 64.86 Hermitage Gardens of Oxford 64 99.64 63.77 Lamar County 175 63.74 111.55 Alden Pointe 45 79.82 35.92 Magnolia Place 18 70.72 12.73 Provision Living at Hattiesburg 100 52.08 52.08	The Gardens	52	88.14	45.83
Summerland Manor 48 48.94 23.49 Jones County 190 70.42 133.81 Alexander Milne Home for Women 56 78.57 44.00 ComfortCare Assisted Living 12 23.15 2.78 Cottonwood Manor 24 91.67 22.00 Magnolia Gardens Assisted Living 44 84.43 37.15 Northview Villa Personal Care 54 51.63 27.88 Lafayette County 154 83.52 128.63 Azalea Gardens 90 72.07 64.86 Hermitage Gardens of Oxford 64 99.64 63.77 Lamar County 175 63.74 111.55 Alden Pointe 45 79.82 35.92 Magnolia Place 18 70.72 12.73 Provision Living at Hattiesburg 100 52.08 52.08	Jasper County			
Alexander Milne Home for Women 56 78.57 44.00 ComfortCare Assisted Living 12 23.15 2.78 Cottonwood Manor 24 91.67 22.00 Magnolia Gardens Assisted Living 44 84.43 37.15 Northview Villa Personal Care 54 51.63 27.88 Lafayette County 154 83.52 128.63 Azalea Gardens 90 72.07 64.86 Hermitage Gardens of Oxford 64 99.64 63.77 Lamar County 175 63.74 111.55 Alden Pointe 45 79.82 35.92 Magnolia Place 18 70.72 12.73 Provision Living at Hattiesburg 100 52.08 52.08		48	48.94	23.49
ComfortCare Assisted Living 12 23.15 2.78 Cottonwood Manor 24 91.67 22.00 Magnolia Gardens Assisted Living 44 84.43 37.15 Northview Villa Personal Care 54 51.63 27.88 Lafayette County 154 83.52 128.63 Azalea Gardens 90 72.07 64.86 Hermitage Gardens of Oxford 64 99.64 63.77 Lamar County 175 63.74 111.55 Alden Pointe 45 79.82 35.92 Magnolia Place 18 70.72 12.73 Provision Living at Hattiesburg 100 52.08 52.08	Jones County	190	70.42	133.81
Cottonwood Manor 24 91.67 22.00 Magnolia Gardens Assisted Living 44 84.43 37.15 Northview Villa Personal Care 54 51.63 27.88 Lafayette County 154 83.52 128.63 Azalea Gardens 90 72.07 64.86 Hermitage Gardens of Oxford 64 99.64 63.77 Lamar County 175 63.74 111.55 Alden Pointe 45 79.82 35.92 Magnolia Place 18 70.72 12.73 Provision Living at Hattiesburg 100 52.08 52.08	Alexander Milne Home for Women	56	78.57	44.00
Magnolia Gardens Assisted Living 44 84.43 37.15 Northview Villa Personal Care 54 51.63 27.88 Lafayette County 154 83.52 128.63 Azalea Gardens 90 72.07 64.86 Hermitage Gardens of Oxford 64 99.64 63.77 Lamar County 175 63.74 111.55 Alden Pointe 45 79.82 35.92 Magnolia Place 18 70.72 12.73 Provision Living at Hattiesburg 100 52.08 52.08	ComfortCare Assisted Living	12	23.15	2.78
Northview Villa Personal Care 54 51.63 27.88 Lafayette County 154 83.52 128.63 Azalea Gardens 90 72.07 64.86 Hermitage Gardens of Oxford 64 99.64 63.77 Lamar County 175 63.74 111.55 Alden Pointe 45 79.82 35.92 Magnolia Place 18 70.72 12.73 Provision Living at Hattiesburg 100 52.08 52.08	Cottonwood Manor	24	91.67	22.00
Lafayette County Azalea Gardens Permitage Gardens of Oxford Lamar County Alden Pointe Magnolia Place Provision Living at Hattiesburg 154 83.52 128.63 90 72.07 64.86 99.64 63.77 175 63.74 111.55 11	Magnolia Gardens Assisted Living	44	84.43	37.15
Azalea Gardens 90 72.07 64.86 Hermitage Gardens of Oxford 64 99.64 63.77 Lamar County 175 63.74 111.55 Alden Pointe 45 79.82 35.92 Magnolia Place 18 70.72 12.73 Provision Living at Hattiesburg 100 52.08 52.08	Northview Villa Personal Care	54	51.63	27.88
Hermitage Gardens of Oxford 64 99.64 63.77 Lamar County 175 63.74 111.55 Alden Pointe 45 79.82 35.92 Magnolia Place 18 70.72 12.73 Provision Living at Hattiesburg 100 52.08 52.08	Lafayette County	154	83.52	128.63
Lamar County 175 63.74 111.55 Alden Pointe 45 79.82 35.92 Magnolia Place 18 70.72 12.73 Provision Living at Hattiesburg 100 52.08 52.08	Azalea Gardens	90	72.07	64.86
Alden Pointe 45 79.82 35.92 Magnolia Place 18 70.72 12.73 Provision Living at Hattiesburg 100 52.08 52.08	Hermitage Gardens of Oxford	64	99.64	63.77
Alden Pointe 45 79.82 35.92 Magnolia Place 18 70.72 12.73 Provision Living at Hattiesburg 100 52.08 52.08	Lamar County	175	63.74	111.55
Magnolia Place1870.7212.73Provision Living at Hattiesburg10052.0852.08	-		79.82	35.92
Provision Living at Hattiesburg 100 52.08 52.08	Magnolia Place	18		12.73
		100	52.08	52.08
		12	90.18	10.82

Table LI Continued

2009 Personal Care Home Licensed Beds, Occupancy Rates and Average Daily Census

Personal Care Home	Licensed Beds	Occupancy Rate	ADC
Lauderdale County	205	85.02	163.43
Aldersgate Personal Care	58	76.72	44.50
McCoy Personal Care Home	15	98.72	14.81
Magnolia Home	14	N/A	N/A
Fisher Care	8	24.18	1.93
Silverleaf Manor	110	92.90	102.19
Lawrence County			
Heritage Manor Personal Care Home	12	73.42	8.81
Lee County	391	75.80	296.35
Avonlea Assisted Living & Retirement	Community 72	86.78	62.48
Magnolia Manor at Tupelo	122	63.93	78.00
Mitchell Center	60	75.47	45.28
Riverbirch Residence	30	99.87	29.96
Rosewood Residence	75	81.83	61.38
Samaritan Garden Personal Care Home	32	60.17	19.25
Leflore County	74	91.31	67.57
County Meadow Personal Care Home	12	89.16	10.70
Indywood Glen Personal Care Home	62	91.73	56.87
Lincoln County			
Haven Hall Healthcare Center	15	22.48	3.37
Lowndes County	200	70.49	140.97
The Arrington	70	66.85	46.79
Collegview Personal Care Home	6	97.31	5.84
Homeplace of Columbus	62	67.21	41.67
Trinity Place Personal Care	62	75.28	46.67
Madison County	327	81.44	255.03
Old Ladies Home	20	100.00	20.00
The Orchard Personal Care Home	61	75.19	45.86
Ridgeland Point Assisted Living	100	73.59	73.59
St Catherine's Village Campbell Cove	36	94.75	34.11
St Catherine's Village Marion Hall	60	92.74	55,64
Seasons	10	N/A	N/A
Willard F Bond Home	40	64.58	25.83
Marion County	19	62.25	6.60
Bar-Sel Personal Care Home	11	62.25	6.60
The Grove	8	N/A	N/A

Table LI Continued

2009 Personal Care Home Licensed Beds, Occupancy Rates and Average Daily Census

Personal Care Home	Licensed Beds	Occupancy Rate	ADC
Marshall County Christopher's Personal Care Home	46	77.89	35.83
Monroe County	95	79.19	75.23
Garden Suite Assisted Living	22	76.39	16.81
Monroe County Rest Home	12	82.74	9.93
Oaktree Plantation	51	78.44	40.00
Pressicare	10	84.93	8.49
Neshoba County	44	29.11	17.81
Atwood Personal Care Home Philadelphia	32	23.64	7.57
Bee Hive Homes of Philadelphia	12	90.84	10.24
Newton County	36	94.65	34.08
Bee Hives Homes of Newton	12	85.30	10.24
Woodland Court Personal Care	24	99.33	23.84
Noxubee County	25	72.76	18.19
Elderly Care Center	15	85.00	12.75
Oakwood Manor	10	54.38	5.44
Oktibbeha County	69	75.40	38.45
Cantrells Personal Care Home	15	65.72	9.86
Montgomery Gardens	36	79.43	28.59
Vickers Personal Care Home	18	N/A	N/A
Panola County			
Fairfield of Batesville	54	89.18	48.16
Pearl River County	72	64.90	31.85
New Country Living Personal Care Home	14	55.87	7.82
Our Place Personal Care Home	12	70.87	8.50
Shady Oaks of Carriere	11	N/A	N/A
Southern Pines Personal Care Home	20	67,63	15,53
Timeless Grace Assisted Living	15	N/A	N/A
Perry County	22	94.18	20.72
Community Development Assisted Living	12	89.34	10.72
Friends Personal Care	10	100.00	10.00
Pike County	98	57.04	55.89
Aston Court Retirement Community	50	34.51	17.25
Camellia Estate	48	80.50	38.64

Table LI Continued

2009 Personal Care Home Licensed Beds, Occupancy Rates and Average Daily Census

Personal Care Home	Licensed Beds	Occupancy Rate	ADC
Pontotoc County Church Street Personal Care Home of Ecru	40	N/A	N/A
Prentiss County	55	57.77	23.11
Scott Del Cottage	15	N/A	N/A
The Landmark Community	40	57.77	23.11
Rankin County	244	73.06	176.70
Brandon Court	5	88.33	4.42
Briar Hill Rest Home	2	N/A	N/A
Heritage House of Castlewoods	110	88.82	97.71
Peach Tree Village	71	79.24	56.23
Villa South Assisted Living	50	25.01	12.51
Wisteria Gardens	6	97.21	5.83
Scott County	27	57.09	21.58
Bee Hive Homes of Forest	12	96.44	11.57
Magnolia Manor	15	66.76	10.01
Simpson County	33	90.66	29.92
Bryants Residental Care Facility	21	96.39	20.24
LaDora Acres	12	80.64	9.68
Stone County			
Stone County Nursing & Rehab Center	1	N/A	N/A
Sunflower County	52	65.18	26.07
Indywood	29	52.68	15.28
Ruleville Nursing & Rehab Center	11	98.13	10.79
Shirley's Personal Care Home	12	N/A	N/A
Tippah County			
Golden Living Center Ripley	10	53.86	53.86
Tishomingo County	117	85.75	100.32
Carrington House	25	54.60	13.65
Southern Magnolia Estates	37	97.33	36.01
Southern Magnolia Estates II	18	97.08	17.47
Southern Magnolia Estates II B	37	89.71	33.19
Union County	84	85.86	54.95
Dogwood Plantation of New Albany	24	80.08	19.22
Magnolia Place of New Albany	40	89.33	35.73
Sunshine Inn	20	N/A	N/A

Table LI Continued

2009 Personal Care Home Licensed Beds, Occupancy Rates and Average Daily Census

	Licensed	Occupancy	
Personal Care Home	Beds	Rate	ADC
Warren County	84	70.26	59.02
Belmont Gardens	32	54.08	
Belmont Place Personal Care Home	11		6.94
	41		
Heritage House Assisted Living	41	84.82	34.78
Washington County	103	62.16	64.03
Magnolia Gardens of Greenville	48	80.62	
5			
Wellington Place of Greenville	55	46.06	25.33
Wayne County	52	57.97	28.41
Brookwood Villa			
	24	55.74	
Pine View Health Care Center	3	N/A	N/A
Southern Living Specialty Care	25	61.11	15.03
Wahatan County			
Webster County		/-	/-
Vickers Personal Care Home	13	N/A	N/A
Winston County	47	70.21	33.01
Bee Hive Homes of Louisville			
	16	86.67	13.87
J.R.S. & J Adult Care Center	16	53.78	8.61
Lakeside Village Residential	15	70.19	10.53

Table LII

Personal Care Home Bed Count by County and Type of Accommodation as of December 31, 2009

County	Total Licensed Beds	Beds Set Up and Staffed	Private	Private	Semi- Ward
Total	5,078	4,421	3,168	981	272
Adams	60	50	48	2	0
Alcorn	69	47	41	6	0
Attala	40	40	32	8	0
Bolivar	133	123	123	0	0
Calhoun	20	20	14	6	0
Chickasaw	15	14	14	0	0
Choctaw	14	14	4	10	0
Clarke	30	18	16	2	0
Clay	21	21	13	8	0
Coahoma	36	24	21	3	0
Copiah	12	12	2	10	0
Covington	36	29	29	0	0
DeSoto	228	220	156	60	4
Forrest	182	177	105	72	0
George	24	26	18	8	0
Grenada	38	35	35	0	0
Hancock	12	12	10	2	0
Harrison	179	160	111	40	9
Hinds	397	372	135	140	97
Holmes	16	16	0	16	0
Itawamba	119	92	72	14	6
Jackson	64	60	42	12	6
Jasper	48	24	24	0	0
Jones	190	157	68	50	39
Lafayette	154	131	129	2	0
Lamar	175	134	106	28	0
Lauderdale	205	183	140	24	19
Lawrence	12	12	4	6	2
Lee	391	319	220	74	25
Leflore	74	68	66	2	0
Lincoln	15	15	1	14	0
Lowndes	200	171	149	22	0
Madison	327	287	245	42	0
Marion	19	17	3	14	0
Marshall	46	46	30	16	0
Monroe	95	89	71	18	0
Neshoba	44	44	44	0	0
Newton	36	36	18	18	0
Noxubee	25	21	15	6	0
Oktibbeha	69	61	61	0	0
Panola	54	51	49	2	0

Personal Care Home Bed Count by County and Type of Accommodation as of December 31, 2009

	Total				
	Licensed	Beds Set Up			Semi-
County	Beds	and Staffed	Private	Private	Ward
Pearl River	72	67	24	40	3
Perry	22	22	0	6	16
Pike	98	67	67	0	0
Pontotoc	40	40	18	22	0
Prentiss	55	57	57	0	0
Rankin	244	194	150	44	0
Scott	27	27	12	2	13
Simpson	33	31	10	0	21
Stone	1	1	1	0	0
Sunflower	52	43	21	10	12
Tippah	10	7	3	4	0
Tishomingo	117	100	92	8	0
Union	84	72	50	22	0
Warren	84	64	64	0	0
Washington	103	90	60	30	0
Wayne	52	36	22	14	0
Webster	13	13	5	8	0
Winston	47	42	28	14	0

Table LIII

Personal Care Home Bed Count and Percentage Distribution by Type of Accommodation as of December 31, 2009

	Total	Percent
Licensed Bed Capacity	5,078	100.0
Total Beds Set Up	4,421	87.2
Private	3,168	71.7
Semi-Private	981	22.2
Ward	272	6.2

Table LIV

Personal Care Homes by Bed Size as of December 31, 2009

	Total	Percent
Total	162	100.00
<15	57	35.19
15 to 29	38	23.46
30 to 44	25	15.43
45 to 59	19	11.73
>= 60	23	14.20

Table LV

Personal Care Homes by Bed Size and County as of December 31, 2009

	Under 15	15 to 29	30 to 44	45 to 59	60 & UP	Total
Total	57	38	25	19	23	162
Adams	1	0	0	1	0	2
Alcorn	0	1	1	0	0	2
Attala	1	0	1	0	0	2
Bolivar	0	0	1	0	1	2
Calhoun	0	1	0	0	0	1
Chickasaw	0	1	0	0	0	1
Choctaw	1	0	0	0	0	1
Clarke	0	2	0	0	0	2
Clay	0	1	0	0	0	1
Coahoma	0	0	1	0	0	1
Copiah	1	0	0	0	0	1
Covington	0	0	1	0	0	1
DeSoto	0	0	1	1	2	4
Forrest	0	2	0	1	1	4
George	2	0	0	0	0	2
Grenada	0	0	1	0	0	1
Hancock	2	0	0	0	0	2
Harrison	3	1	1	0	1	6
Hinds	12	2	2	1	1	18
Holmes	0	1	0	0	0	1
Itawamba	1	1	1	1	0	4
Jackson	1	0	0	1	0	2
Jasper	0	0	0	1	0	1
Jones	1	1	1	2	0	5
Lafayette	0	0	0	0	2	2
Lamar	1	1	0	1	1	4
Lauderdale	2	1	0	1	1	5
Lawrence	1	0	0	0	0	1
Lee	0	0	2	0	4	6
Leflore	1	0	0	0	1	2
Lincoln	0	1	0	0	0	1
Lowndes	1	0	0	0	3	4
Madison	1	1	2	0	3	7
Marion	2	0	0	0	0	2
Marshall	0	0	0	1	0	1
Monroe	2	1	0	1	0	4
Neshoba	1	0	1	0	0	2
Newton	1	1	0	0	0	2
Noxubee	1	1	0	0	0	2
Oktibbeha	0	2	1	0	0	3
Panola	0	0	0	1	0	1
Pearl Rive		2	0	0	0	5
Perry	2	0	0	0	0	2
ьетт	۷	U	U	U	U	4

Table LV Continued

Personal Care Homes by Bed Size and County as of December 31, 2009

	Under 15	15 to 29	30 to 44	45 to 59	60 & UP	Total
Pike	0	0	0	2	0	2
Pontotoc	0	0	1	0	0	1
Prentiss	0	1	1	0	0	2
Rankin	3	0	0	1	2	6
Scott	1	1	0	0	0	2
Simpson	1	1	0	0	0	2
Stone	1	0	0	0	0	1
Sunflower	2	1	0	0	0	3
Tippah	1	0	0	0	0	1
Tishomingo	0	2	2	0	0	4
Union	0	2	1	0	0	3
Warren	1	0	2	0	0	3
Washington	0	0	0	2	0	2
Wayne	1	2	0	0	0	3
Webster	1	0	0	0	0	1
Winston	0	3	0	0	0	3

Table LVI

Patients Served During 2009 in Personal Care Homes
by Age Group and Sex

<u>Age</u>	Total	Percent
Total	5,608	100.0
<18	0	0.0
18-44	126	2.2
45-64	414	7.4
65-74	494	8.8
75-84	1,779	31.7
>=85	2,795	49.8
Sex	5,608	100.0
Male	1,479	26.4
Female	4,129	73.6
75-84 >=85Sex Male	1,779 2,7955,608 1,479	31.7 49.8 100.0 26.4

Table LVII

Number of Personal Care Home Patients by Sex in 2009

	Total	Male	<u>Female</u>
Total Patients December 31, 2008	3,593	875	2,718
New Admissions 2009	2,015	604	1,411
Live Discharges 2009	1,372	395	977
Deaths	424	144	280
Total Patients December 31, 2009	3,812	940	2,872

Table LVIII

Ambulation Status of Patients in Personal Care Homes as of December 31, 2009 and total Days of Patient Care

	Total	Percent
Total Patients	3,810	100.0
Ambulant Patients	3,545	93.0
Non-Ambulant Patients	265	7.0
Total Patient Days	1,274,982	

Table LIX
2009 Personal Care Home Admissions

	Total	Percent
Total	2,015	100.0
Hospital	415	20.6
Another Nursing Home	314	15.6
Own or Relative's Home	1,128	56.0
Other	158	7.8

Table LX
2009 Personal Care Home Admissions by Fee Source

	Total	Percent
Total	2,015	100.0
Medicare	0	0.0
Medicaid	0	0.0
Patients and/or Relatives	1,936	96.1
VA Sponsored	8	0.4
Welfare Only	1	0.0
Welfare and Other Sources	42	2.1
All Other Sources	28	1.4

Table LXI

Destination of Patients Discharged from Personal Care Homes During 2009

	Total	Percent
Total	1,796	100.0
Deaths	424	23.6
Live Discharges	1,372	76.4
Returned to Own or Relatives Home	389	28.4
Transferred to Hospital	335	24.4
Transferred to Another Nursing Home	511	37.2
All Others	137	10.0

Table LXII
Selected Personal Care Home Data

	Patient Days	Total Admissions	Total Patients Served
Total	1,274,982	2,015	5,608
Adams	19,272	33	89
Alcorn	18,546	26	72 53
Attala	10,120	20	53 153
Bolivar	39,255	43	
Calhoun	5,182	7	23
Chickasaw	3,959	6	15
Choctaw	4,040	9	20
Clarke	4,231	6	17
Clay	4,439	11	20
Coahoma	9,759	8	36
Copiah	1,313	4	6
Covington	10,324	20	47
DeSoto	43,805	100	202
Forrest	50,937	73	223
George	4,041	16	33
Grenada	11,790	14	48
Hancock	2,555	5	11
Harrison	39,425	70	211
Hinds	91,918	134	426
Holmes	5,400	2	17
Itawamba	24,453	50	106
Jackson	20,754	36	91
Jasper	8,575	10	34
Jones	48,840	85	204
Lafayette	46,949	52	151
Lamar	40,714	80	166
Lauderdale	59,272	71	238
Lawrence	3,216	4	10
Lee	108,171	149	427
Leflore	24,664	25	90
Lincoln	1,231	5	11
Lowndes	51,456	100	241
Madison	94,227	184	445
Marion	2,419	1	8
Marshall	13,078	21	58
Monroe	27,459	18	105
Neshoba	4,675	14	24
Newton	12,437	14	48
Noxubee	6,639	8	27
Oktibbeha	14,035	33	89
Panola	17,577	17	68
Pearl River	10,896	26	64
Perry	7,563	7	44
1	,,505	•	

Table LXII
Selected Personal Care Home Data

		Total	Total
	Patient Days	Admissions	Patients Served
Pike	20,402	34	92
Pontotoc	0	18	51
Prentiss	8,435	28	59
Rankin	64,503	84	259
Scott	5,626	14	24
Simpson	10,920	9	39
Stone	0	0	0
Sunflower	9,516	28	65
Tippah	1,966	9	15
Tishomingo	36,620	33	132
Union	20,057	42	108
Warren	21,542	20	64
Washington	23,371	38	110
Wayne	10,368	22	56
Webster	0	8	15
Winston	12,045	11	48

Appendix A

2009 ANNUAL REPORT

NAME OF INSTITUTION:		
STREET ADDRESS:		
CITY:ZIPCOUNTYTELEPHONE FAX NO.	E NO	
NAME OF LICENSEE:	_	
NAME OF ADMINISTRATOR:		
Classification of License 12/31/09 SNFICF/MR Ownership of Facility 12/31/09PublicPublic Leased Medicare Certified Beds Medicaid Certified Beds	Non-profitProprietary	re
Bed count-number of beds installed or set up for patients (total number of beds should not exceed bed capacity sh		
Number of rooms with one bed on 12/31/09; No Number of rooms with 2 beds on 12/31/09; No Number of rooms with 3 beds on 12/31/09; No Number of rooms with 4 beds on 12/31/09; No Number of rooms with 5 or more beds on 12/31/09; Other accommodations (specify); Number OTAL NUMBER of beds installed or set up in all rooms	Number of bedser of beds	
Number of employees as of 12/31/09. Enter each emplowhich he or she functions. If a registered professional number functions as an administrator, enter on administrator an R.N. or L.P.N. A consultant should be counted as par CATEGORY FULL-TIME PART-TIME	or line and indicate whether	
ADMINISTRATOR(s) DIETITIAN (ADA) CLERICAL FOOD SERVICE SUPE R.N.'s COOKS & FOOD WORKE L.P.N.'s PHYSICAL THERAPIST AIDES & ORDERLIES PHARMACIST HOUSEKEEPERS & MAIDS OTHER WOR LAUNDRY WORKERS TOTAL EMPLO		
List as of 12/31/09 ALL R.N.'s by name, registration num L.P.N.'s by name, license number and shift worked. List nurse.	only those who function as a	
LIC. NO. FOR L.P.N. SHIFT WORKED	NAME	REG. NO. FOR R.N

SECTION A. NUMBER OF PATIENTS BY RACE AND SEX BLACK WHITE OTHER BLACK WHITE OTHER MALES MALES FEMALES FEMALES FEMALES	
MALES MALES MALES FEMALES FEMALES 1. Total Patients 12/31/08 3. Live discharges 2009 Total Patients 12/31/09	4.
Died 5. TOTAL patients 12/31/09	
SECTION B. SOURCE OF FEES AT TIME OF SECTION E. ADMISSION FOR PATIENTS ADMITTED IN 2009 TOTAL days of patient care rendered 1. Medicare By facility during 2009 2. Medicaid 3. Patients and/or relatives 4. VA sponsored SECTION F. AMBULATION STATUS OF PATIENTS IN HOME AS OF 12/31/09 6. Welfare and other sources 1. Ambulant 7. Other (specify) 2. Non-ambulant 8. TOTAL admissions in 2009 3. TOTAL patients 12/31/09	
SECTION C. PLACE FROM WHICH PATIENTS SECTION G. DISPOSITION OF LIVE WERE ADMITTED IN 2009. 1. Hospital 1. Returned to own or relative's home 2. Another nursing home 2. Transferred to a hospital 3. Own or relative's home 3. Transferred to another nursing home 4. Other (specify) 4. Other (specify) 5. TOTAL admissions in 2009 5. TOTAL live discharges in 2009	
SECTION D. NUMBER OF PATIENTS SERVED DURING 2009 BY AGE GROUP:	
1. Under 18 years 5. 75 - 84 years 2. 18 - 44 years 6. 85 years and older 3. 45 - 64 years 7. TOTAL patients served 4. 65 - 74 years during 2009	
Minimum Rate \$per month: maximum rate \$per month. Please attach current rate schedule. Remarks:	
I certify that the above information is correct to the best of my knowledge. Date, Signed	

INSTRUCTIONS FOR PREPARATION

OF

ANNUAL REPORT FOR INSTITUTION FOR THE AGED OR INFIRM

PAGE 1

The information to be entered on Page 1 is mostly self-explanatory with the possible exception of the section regarding "Number of employees as of December 31, 2009." Only those workers who are employees of the institution and are paid by the institution should be shown. A full-time employee is one who works approximately forty (40) hours per week in the institution. A consultant should be counted as part-time.

In reporting the number of employees for the distinct parts - report only those employees that staff the distinct part.

PAGE 2

SECTION A. Number of patients by race and sex.

- Line 1. Enter number of patients in the facility at midnight on date shown. Enter race and sex in appropriate column. The entries on Line 1 must correspond with Line 5 of the 2008 report.
- Line 2. Enter number of patients admitted during the year by race and sex. It is possible that a person might have been admitted more than one time during the year.
- Line 3. Enter live discharges by race and sex.
- Line 4. Enter number of patients by race and sex who died in the facility.
- Line 5. Enter the number of patients by race and sex who were in the facility at midnight on date shown. The figures shown on Line 5 must equal the total of Lines 3 and 4 subtracted from the total of Lines 1 and 2. These figures must check both horizontally and vertically.
- SECTION B. Source of fees at the time of admission for all patients admitted in 2009.

The source of fees for patients in 2009 will be the <u>admissions</u> in Section A, Line 2. Enter source of fees for payment at the time of admission. The total shown in Section B, Line 8, must be identical to the total shown in Section A, Line 2. Do not make any entry on Line 7 that will apply in Lines 1 through 6. Explain any entry on line 7 in "Remarks/Comments" section below.

SECTION C. Place from which patients were admitted in 2009.

Enter number of patients admitted from each of the places shown. Do not make any entry on Line 4 that will apply in Lines 1 through 3. Explain any entry on Line 4 in "Remarks/Comments" section below.

SECTION D. Number of patients served by age group during 2009

Show all patients served during the calendar year of 2009 in the appropriate age and sex group. This will be the same number of patients shown in Section A, Lines 1 and 2. Line 7 must equal the total of Lines 1 and 2 in Section A.

SECTION E. Total days of patient care rendered by facility during 2009.

Each day that a patient is in the facility is considered a patient day. Section E is the total of days for all patients served during the day.

SECTION F. Ambulation status of patients in the facility on December 31, 2009.

Note that Section F asks for ambulation status on one particular day, December 31, 2009. The total on Line 3 must be the same as the total on Line 5, Section A.

SECTION G. Disposition of live discharges in 2009.

Enter number of patients who were discharged from the facility to each of the places shown. Explain any entry on Line 4 in "Remarks/Comments" section below. The total shown on Line 5 must be the same as shown on Line 3 in Section A.

Please return the 2009 annual report form as the one page two sided document provided in your packet, and keep a copy for your files for reference in completing next year's report.

Appendix B

Table I

Nursing Homes, Bed Count, Patient Census, Patients Served,
And New Admissions by Type of Nursing Home and Year
All as of December 31, 1961-2006

Item and Type of Institution	1961	1962	1963	1964	1965
Counties with Institutions					
on December 31	36	36	39	39	39
Institutions on December 31:	96	97	102	99	93
Intensive Nursing Care	*	*	*	*	*
Skilled Nursing Care	*	*	*	*	*
Intermediate Nursing Care	*	*	*	*	*
intermediate Nursing Care					
Bed Count on December 31:	2,626	2,699	2,797#	2,811#	2,853
Intensive Nursing Care	*	*	*	*	*
Skilled Nursing Care	*	*	*	*	*
Intermediate Nursing Care	*	*	*	*	*
Patients on December 31:	1,958	2,107	2,221#	2,349	2,382
Intensive Nursing Care	*	*	*	*	*
Skilled Nursing Care	*	*	*	*	*
Intermediate Nursing Care	*	*	*	*	*
Patients Served during Year:	3,702	4,025	4,063#	4,259#	4,234
Intensive Nursing Care	*	*	*	*	*
Skilled Nursing Care	*	*	*	*	*
Intermediate Nursing Care	*	*	*	*	*
New Admissions During Year:	2,002	2,081	1,977#	2,084#	1,981
Intensive Nursing Care	*	*	*	*	*
Skilled Nursing Care	*	*	*	*	*
Intermediate Nursing Care	*	*	*	*	*

^{*} Institutions were not classified by type until 1966.

[#] Excludes beds or patients in one home for which no information was available.

Table I 1961-2006 Continued

Item and Type of Institution	1966	1967	1968	1969	1970
Counties with Institutions					
on December 31:	37	40	42	47	51
Institutions on December 31:	64	69	83	94	104
Intensive Nursing Care	2	2	2	3	2
Skilled Nursing Care	19	33	51	63	72
Intermediate Nursing Care	43	34	30	28	30
Bed Count on December 31:	2,838	3,230	4,314	5,334	6,126
Intensive Nursing Care	140	141	171	275	167
Skilled Nursing Care	957	1,848	3,008	3,954	4,736
Intermediate Nursing Care	1,741	1,241	1,135	1,105	1,223
Patients on December 31:	2,202	2,809	3,642	4,064	4,995
Intensive Nursing Care	47	98	115	160	91
Skilled Nursing Care	648	1,631	2,592	2,971	3,861
Intermediate Nursing Care	1,507	1,080	935	933	1,043
Patients Served during Year:	3,846	5,610	7,759	9,806	11,059
Intensive Nursing Care	90	302	527	590	450
Skilled Nursing Care	1,138	3,502	5,756	7,791	9,012
Intermediate Nursing Care	2,618	1,806	1,476	1,425	1,597
New Admissions During Year:	1,894	3,455	4,956	6,194	7,016
Intensive Nursing Care	67	249	429	475	379
Skilled Nursing Care	620	2,497	4,029	5,198	6,089
Intermediate Nursing Care	1,207	709	498	521	548

Table I 1961-2006 Continued

Item and Type of Institution	1971	1972	1973	1974	1975
Counties with Institutions					
on December 31:	52	53	54	60	61
Institutions on December 31:	109	112	114	126	130
Intensive Nursing Care	1	1	1	1	1
Skilled Nursing Care	73	79	84	99	102
Intermediate Nursing Care	35	32	29	26	27
Bed Count on December 31:	6,710	7,072	7,346	8,159	8,821
Intensive Nursing Care	63	64	64	64	41
Skilled Nursing Care	4,925	5,426	5,901	6,792	7,308
Intermediate Nursing Care	1,722	1,582	1,381		1,472
Patients on December 31:	5,859	5,866	6,980	7,737	8,384
Intensive Nursing Care	37	31	32	30	36
Skilled Nursing Care	4,263	4,953	5,667	6,502	6,968
Intermediate Nursing Care	1,559	1,444	1,281	1,205	1,380
Patients Served during Year:	11,775	11,460	12,382	13,572	14,130
Intensive Nursing Care	82	55	64	65	64
Skilled Nursing Care	9,348	9,222	10,441	11,728	12,032
Intermediate Nursing Care	2,345	2,183	1,877	1,779	2,034
New Admissions During Year:	6,898	5,667	5,923	6,345	6,559
Intensive Nursing Care	43	18		33	34
Skilled Nursing Care	6,020	4,868	5,260	5,751	5,600
Intermediate Nursing Care	835	781	630	561	925

Table I 1961-2006 Continued

Item and Type of Institution	1976	1977	1978	1979	1980
Counties with Institutions					
on December 31:	63	66	67	67	68
Institutions on December 31:	146	151	158	163&	165
Intensive Nursing Care	1	0	0	0	0
Skilled Nursing Care	110	116	126	130	128
Intermediate Nursing Care	35	35	32	32	37
Bed Count on December 31:	10,393	11,220	12,399	13,417	14,038
Bed Count on December 31:	10,393	11,220	12,399	13,41/	14,030
Intensive Nursing Care		0			
Skilled Nursing Care	8,046	8,763	9,946	10,920	11,032
Intermediate Nursing Care			2,453		
Patients on December 31:	9,740	10,600	11,760+	12,812	13,093*
Intensive Nursing Care	35	0	0	0	0
Skilled Nursing Care			9,531	10.474	10,631
Intermediate Nursing Care	2.040	2.243	2,229	2.338	2.462
	_,	_,	_,	_,	_,
Patients Served during Year:	15,941	17,161	18,881+	19,925	9,721*#
Intensive Nursing Care	E1	0	0	0	0
Skilled Nursing Care			15,728		
Intermediate Nursing Care					
incermediate Nursing Care	3,100	3,225	3,153	3,201	3,402
New Admissions During Year:	7,649	7,478	8,432+	8,148	7,185*#
Intensive Nursing Care		0			
Skilled Nursing Care	5,916	6,156	7,180	6,970	5,867
Intermediate Nursing Care	1,718	1,322	1,252	1,178	1,318

[&]amp; - Excludes patients in three facilities for which no information was available.

^{+ -} In the original 1979 report four facilities which closed during the year were inadvertently included.

^{* -} Excludes patients in two facilities for which no information was available.

^{# -} Includes patients from one facility which closed during the year.

Table I 1961-2006 Continued

Item and Type of Nursing Home	1981	1982	1983	1984
Counties with Nursing Homes				
on December 31:	72	72	72	72
Nursing Homes on December 31:	163	165	167	170
Skilled Nursing Care	32	32	32	35
Intermediate Nursing Care	29	27	28	31
Skilled/Intermediate	102	106	107	104
Bed Count on December 31:	13,455	13,793	14,091	14,171
Skilled Nursing Care	2,122	2,285	2,290	2,435
Intermediate Nursing Care	1,730	1,659	1,778	2,021
Skilled/Intermediate	9,603	9,849	10,023	9,715
Patients on December 31:	12,961	13,456	13,807	13,796
Skilled Nursing Care	1,998	2,236	2,227	2,356
Intermediate Nursing Care	1,636	1,586	1,640	1,906
Skilled/Intermediate	9,327	9,634	9,940	9,534
Patients Served During the Year:	19,753	19,866	19,813	20,904
Skilled Nursing Care	3,401	3,524	3,348	3,927
Intermediate Nursing Care	2,453	2,387	2,361	2,945
Skilled/Intermediate	13,899	13,955	14,104	14,032
New Admissions During the Year:	7,573	6,831	6,351	7,214
Skilled Nursing Care	1,408	1,315	1,111	1,700
Intermediate Nursing Care	904	853	857	1,099
Skilled/Intermediate	5,261	4,663	4,383	4,415

Table I 1961-2006 Continued

Item and Type of Nursing Home	1985	1986	1987	1988	1989
Counties with Nursing Homes					
on December 31:	71	72	72	73	74
Nursing Homes on December 31:	174	182	189	163	172
Skilled Nursing Care	37	47	65	35	38
Intermediate Nursing Care	36	44	47	21	21
Skilled/Intermediate	101	91	77	107	113
Ded Count on December 21	14 470	14 (1)	14 762	14 040	15 450
Bed Count on December 31:	14,472	14,613	14,763	14,949	15,450
Skilled Nursing Care	2,637	3,281	4,813	4,451	4,012
Intermediate Nursing Care	2,216	2,990	2,736	2,816	2,408
Skilled/Intermediate	9,619	8,342	7,214	7,682	9,030
, in the second	•	•	,	•	·
Patients on December 31:	14,047	14,128	14,303	14,524	14,867
Skilled Nursing Care	2,522	3,122	4,668	4,310	3,779
Intermediate Nursing Care	2,063	2,831	2,586	2,740	2,319
Skilled/Intermediate	9,462	8,175	7,049	7,474	8,769
Skilled/ incermediace	9,402	0,175	7,049	/ , 4/4	0,709
Patients Served During the Year:	21,142	21,680	21,695	21,684	22,220
Skilled Nursing Care	4,423	5,649	8,120	7,327	
Intermediate Nursing Care	3,089	4,295	3,638	3,842	3,162
Skilled/Intermediate	13,630	11,736	9,937	10,515	12,540
New Admissions During the Year:	7,324	7,683	7,614	7,475	7,696
New Admirabiona During the Tear.	7,324	7,003	7,014	7,475	7,000
Skilled Nursing Care	1,949	2,487	3,173	3,019	2,806
Intermediate Nursing Care	1,126	1,526	1,419	1,163	871
Skilled/Intermediate	4,249	3,670	3,022	3,293	4,019

Table I
1961-2006 Continued

Item and Type of Nursing Home	1990	1991	1992	1993
Counties with Nursing Homes on December 31:	74	77	77	78
Nursing Homes on December 31:	166	170	173	173
Bed Count on December 31:	15,322	15,768	16,051	16,251
Patients on December 31:	15,000	15,374	15,693	15,781
Patients Served During the Year	: 21,923	22,126	22,084	23,007
New Admissions During the Year:	7,344	7,121	6,713	7,361
Live Discharges During the Year	: 3,864	3,842	3,486	4,140
Deaths During the Year:	3,059	2,910	2,905	3,086
Patient Days During the Year:	5,397,817	5,512,559	5,682,504	5,703,676

Table I 1961-2006 Continued

Item and Type of Nursing Home	1994	1995	1996	1997
Counties with Nursing Homes on December 31:	79	79	79	79
Nursing Homes on December 31:	174	175	179	179
Bed Count on December 31:	16,371	16,531	17,208	17,335
Patients on December 31:	15,942	15,897	16,326	16,576
Patients Served During the Year	: 23,717	24,402	25,352	27,211
New Admissions During the Year:	8,008	8,545	9,423	10,957
Live Discharges During the Year	4,568	5,285	5,677	7,144
Deaths During the Year:	3,207	3,220	3,349	3,491
Patient Days During the Year:	5,728,105	5,763,387	5,870,540	5,967,856

*The Myrtles in Marion County did not submit a 1995 annual report.

Table I
1961-2006 Continued

Item and Type of Nursing Home	1998	1999	2000	2001		
Counties with Nursing Homes on December 31:	79	79	80	81		
Nursing Homes on December 31:	179*	181	189	193		
Bed Count on December 31:	17,376	17,631	18,161	18,566		
Patients on December 31:	16,508	16,588	16,504	16,720		
Patients Served During the Year:	27,798	28,003	28,384	29,131		
New Admissions During the Year:	11,280	11,460	11,798	12,632		
Live Discharges During the Year:	7,670	7,729	7,923	8,532		
Deaths During the Year:	3,620	3,686	3,957	3,879		
Patient Days During the Year: 5	5,991,645	6,026,899	6,033,737	6,039,511		
*Crawford Nursing Home in Hinds C	*Crawford Nursing Home in Hinds County is not included.					

Table I 1961-2006 Continued

Item and Type of Nursing Home	2002	2003	2004	2005
Counties with Nursing Homes on December 31:	81	81	81	81
Nursing Homes on December 31:	199	198	200	200
Bed Count on December 31:	18,896	18,961	19,099	18,888
Patients on December 31:	16,619	16,827	16,893	16,907
Patients Served During the Year:	29,465	29,803	30,247	32,023
New Admissions During the Year:	12,767	13,192	13,445	15,389
Live Discharges During the Year:	8,801	8,883	9,348	10,881
Deaths During the Year:	4,045	4,093	4,006	4,235

Patient Days During the Year: 6,039,599 6,121,195 6,169,105 6,025,420

Table I 1961-2006 Continued

Item and Type of Nursing Home	2006
Counties with Nursing Homes on December 31:	81
Nursing Homes on December 31:	199
Bed Count on December 31:	18,989
Patients on December 31:	17,035
Patients Served During the Year:	32,037
New Admissions During the Year:	15,181
Live Discharges During the Year:	11,053
Deaths During the Year:	3,949
Patient Days During the Year:	6,179,443

Table II

ICF/MR, Bed Count, Patient Census, Patients Served,
And New Admissions as of December 31, 1981-2006

Item and Type of Nursing Home

	1981	1982	1983	1984
Counties with ICF/MRs on December 31:	10	10	10	10
ICF/MRs on December 31:	13	14	14	14
Bed Count on December 31:	1,338	1,577	1,582	1,582
Patients on December 31:	1,294	1,518	1,553	1,556
Patients Served During the Year:	1,503	1,791	1,812	1,771
New Admissions During the Year:	511	497	289	218

Table II
1981-2006 Continued

	1985	1986	1987	1988
Counties with ICF/MRs on December 31:	9	9	9	9
ICF/MRs on December 31:	13	13	12	12
Bed Count on December 31:	1,565	1,572	1,622	1,622
Patients on December 31:	1,526	1,546	1,559	1,570
Patients Served During the Year:	1,759	1,824	1,832	1,820
New Admissions During the Year:	225	297	286	260

Table II
1981-2006 Continued

	1989	1990	1991	1992
Counties with ICF/MRs on December 31:	9	9	9	9
ICF/MR Facilities on December 31:	12	12	12	12
Bed Count on December 31:	1,622	1,876	1,856	1,856
Patients on December 31:	1,587	1,820	1,798	1,815
Patients Served During the Year:	1,850	2,110	2,025	1,977
New Admissions During the Year:	280	292	205	179
Live Discharges During the Year:		281	215	143
Deaths During the Year:		9	12	19
Patient Days During the Year:		655,672	644,383	656,806

Table II
1981-2006 Continued

	1993	1994	1995	1996
Counties with ICF/MRs on December 31:	9	9	9	9
ICF/MR Facilities on December 31:	12	12	12	12
Bed Count on December 31:	1,970	2,065	2,131	2,225
Patients on December 31:	1,931	2,020	2,109	2,190
Patients Served During the Year:	2,124	2,202	2,321	2,394
New Admissions During the Year:	309	271	301	285
Live Discharges During the Year:	176	164	186	174
Deaths During the Year:	19	18	26	30
Patient Days During the Year:	690,919	717,814	757,021	772,670

Table II
1981-2006 Continued

	1997	1998	1999	2000
Counties with ICF/MRs on December 31:	9	9	9	9
ICF/MR Facilities on December 31:	13	13	13	13
Bed Count on December 31:	2,409	2,480	2,538	2,611
Patients on December 31:	2,335	2,409	2,484	2,484
Patients Served During the Year:	2,775	2,665	2,740	2,881
New Admissions During the Year:	271	329	331	397
Live Discharges During the Year:	406	218	223	279
Deaths During the Year:	34	39	33	52
Patient Days During the Year:	834,604	862,708	893,381	925,759

1981-2006 Continued

Table II

	2001	2002	2003	2004
Counties with ICF/MRs				
on December 31:	9	9	9	9
ICF/MR Facilities on December 31:	13	13	13	13
Bed Count on December 31:	2,639	2,639	2,709	2,724
Patients on December 31:	2,581	2,584	2,651	2,652
Patients Served During the Year:	2,930	2,843	2,984	2,946
New Admissions During the Year:	380	262	400	295
Live Discharges During the Year:	307	213	286	246
Deaths During the Year:	42	46	47	48
Patient Days During the Year:	936,510	947,384	956,344	968,455

Table II

1981-2006 Continued

	2005	2006
Counties with ICF/MRs on December 31:	9	9
ICF/MR Facilities on December 31:	13	13
Bed Count on December 31:	2,724	2,745
Patients on December 31:	2,683	2,622
Patients Served During the Year:	2,983	2,938
New Admissions During the Year:	331	255
Live Discharges During the Year:	300	276
Deaths During the Year:	35	40
Patient Days During the Year:	976,771	964,428

Table III

Psychiatric Residential Treatment Facility Bed count, Patient Census,
Patients Served, and New Admissions as of December 31, 1994-2006

	1994	1995	1996	1997
Counties with Psy/Res Treatment Fac.				
on December 31:	2	4	4	5
Psy/Res Treatment Fac. on December 31:	2	4	4	5
Bed Count on December 31:	88	158	147	177
Patients on December 31:	107	111	98	135
Patients Served During the Year:	170	234	385	480
New Admissions During the Year:	73	147	274	382
Live Discharges During the Year:	63	123	287	345
Deaths During the Year:	0	0	0	0
Patient Days During the Year:	8,038	35,103	40,344	44,965

Table III
1994-2006 Continued

	1998	1999	2000	2001
Counties with Psy/Res Treatment Fac. on December 31:	5	4	5	4
Psy/Res Treatment Fac. on December 31	: 5	4	5	4
Bed Count on December 31:	196	166	203	174
Patients on December 31:	160	142	184	165
Patients Served During the Year:	758	476	575	546
New Admissions During the Year:	391	332	433	382
Live Discharges During the Year:	367	334	391	381
Deaths During the Year:	0	0	0	0
Patient Days During the Year:	58,569	51,160	61,928	60,549

Table III
1994-2006 Continued

	2002	2003	2004	2005
Garatian with Day (Day Brooks)				
Counties with Psy/Res Treatment Fac. on December 31:	5	6	7	7
Psy/Res Treatment Fac. on December 31:	: 5	6	7	7
Bed Count on December 31:	208	256	310	330
Patients on December 31:	195	221	247	276
Patients Served During the Year:	626	653	729	857
New Admissions During the Year:	448	475	534	611
Live Discharges During the Year:	431	432	482	532
Deaths During the Year:	0	0	0	0
Patient Days During the Year:	67,826	67,871	76,816	98,422

Table III
1994-2006 Continued

	2006
Counties with Psy/Res Treatment Fac. on December 31:	7
Psy/Res Treatment Fac. on December 31:	7
Bed Count on December 31:	330
Patients on December 31:	277
Patients Served During the Year:	921
New Admissions During the Year:	644
Live Discharges During the Year:	627
Deaths During the Year:	4
Patient Days During the Year: 1	.02,840

Table IV

Personal Care Homes, Bed Count, Patient Census, Patients Served,
And New Admissions as of December 31, 1966-2006

-	1966	1967	1968	1969
Counties with Personal Care Homes on December 31:	14	13	12	12
Institutions on December 31:	22	18	16	15
Bed Count on December 31:	324	277	223	207
Patients on December 31:	280	235	197	175
Patients Served during Year:	597	510	476	248
New Admissions During Year:	314	294	277	74
Live Discharges During Year:	92	51	44	65
Deaths During Year:	24	28	9	8
Inpatient Days During Year:	103,270	72,283	60,085	63,003

Table IV 1966-2006 Continued

	1970 1971		1972	1973
Counties with Personal Care Homes on December 31:	11	12	12	11
Institutions on December 31:	12	13	13	12
Bed Count on December 31:	165	266	272	252
Patients on December 31:	150	208	201	168
Patients Served during Year:	187	263	243	221
New Admissions During Year:	43	43	36	29
Live Discharges During Year:	35	42	31	42
Deaths During Year:	2	13	11	11
Inpatient Days During Year:	52,363	74,455	74,052	66,930

Table IV
1966-2006 Continued

	1974	1975	1976	1977
Counties with Institutions on December 31:	N/A	N/A	9	7
Institutions on December 31:	8	9	9	9
Bed Count on December 31:	167	189	187	199
Patients on December 31:	105	111	110	121
Patients Served During Year:	130	137	135	159
New Admissions During Year:	19	16	24	39
Live Discharges During Year:	19	21	21	35
Deaths During Year:	6	5	4	3
Inpatient Days During Year:	N/A	N/A	N/A	N/A

Table IV
1966-2006 Continued

	1978	1979	1980	1981
Counties with Institutions on December 31:	8	N/A	8	6
Institutions on December 31:	9	9	11	14
Bed Count on December 31:	161	155	177	193
Patients on December 31:	107	112	139	168
Patients Served During Year:	135	130	188	N/A
New Admissions During Year:	22	20	54	N/A
Live Discharges During Year:	27	11	40	N/A
Deaths During Year:	4	3	1	N/A
Inpatient Days During Year:	40,528	39,064	47,006	N/A

Table IV
1966-2006 Continued

	1982	1983	1984	1985
Counties with Personal Care Homes on December 31:	7	11	15	16
Personal Care Homes on December 31:	18	33	41	48
Bed Count on December 31:	293	509	617	782
Patients on December 31:	240	421	493	605
Patients Served During the Year:	294	586	720	936
New Admissions During the Year:	152	337	296	452
Live Discharges During the Year:	52	155	217	318
Deaths During the Year:	2	12	10	15
Inpatient Days During Year:	60,376	113,243	171,367	199,945

Table IV
1966-2006 Continued

	1986	1987	1988	1989
Counties with Personal Care Homes on December 31:	24	24	26	28
Personal Care Homes on December 31:	65	70	76	79
Bed Count on December 31:	1,064	1,206	1,339	1,476
Patients on December 31:	732	906	974	1,041
Patients Served During the Year:	1,173	1,415	1,510	1,610
New Admissions During the Year:	572	733	626	713
Live Discharges During the Year:	425	471	504	542
Deaths During the Year:	17	39	32	27
Patient Days During Year:	234,613	291,609	332,713	359,511

Table IV
1966-2006 Continued

	1990	1991	1992	1993	
Counties with Personal Care Homes on December 31:	33	36	37	40	
Personal Care Homes on December 31:	89	102	111	124	
Bed Count on December 31:	1,745	2,005	2,302	2,477	
Patients on December 31:	1,229	1,420	1,665	1,859	
Patients Served During the Year:	1,907	2,285	2,567	2,825	
New Admissions During the Year:	890	1,036	1,123	1,227	
Live Discharges During the Year:	636	795	824	873	
Deaths During the Year:	44	70	78	93	
Patient Days During the Year:	401,147	486,542	563,430	608,894	

Table IV
1966-2006 Continued

	1994	1995	1996	1997	
Counties with Personal Care Homes on December 31:	39	43	50	51	
Personal Care Homes on December 31:	128	140	153	159	
Bed Count on December 31:	2,490	2,710	2,856	3,392	
Patients on December 31:	1,798	1,976	1,821	2,242	
Patients Served During the Year:	2,910	3,090	2,950	3,439	
New Admissions During the Year:	1,273	1,353	1,229	1,544	
Live Discharges During the Year:	990	1,014	990	1,040	
Deaths During the Year:	122	100	139	158	
Patient Days During the Year:	592,642	657,255	620,742	643,081	

Table IV
1966-2006 Continued

	1998	1999	2000	2001
Counties with Personal Care Homes on December 31:	33	56	53	57
Personal Care Homes on December 31:	89	194	203	190
Bed Count on December 31:	1,745	4,710	5,013	4,826
Patients on December 31:	1,229	3,074	3,360	3,191
Patients Served During the Year:	1,907	4,569	5,028	5,174
New Admissions During the Year:	890	2,115	2,045	1,983
Live Discharges During the Year:	636	1,265	1,413	1,462
Deaths During the Year:	44	230	260	334
Patient Days During the Year:	401,147	713,486	789,382	917,944

Table IV
1966-2006 Continued

	2002	2003	2004	2005
Counties with Personal Care Homes on December 31:	56	56	56	57
Personal Care Homes on December 31:	194	180	173	175
Bed Count on December 31:	4,783	4,700	4,731	4,842
Patients on December 31:	3,552	3,473	3,582	3,761
Patients Served During the Year:	5,349	5,275	5,316	5,594
New Admissions During the Year:	1,976	1,879	1,990	2,172
Live Discharges During the Year:	1,423	1,388	1,346	1,369
Deaths During the Year:	374	378	388	464
Patient Days During the Year:	956,586	995,100	1,072,666	1,149,543

Table IV

1966-2006 Continued

	2006
Counties with Personal Care Homes on December 31:	57
Personal Care Homes on December 31	178
Bed Count on December 31:	5,054
Patients on December 31:	3,892
Patients Served During the Year:	5,791
New Admissions During the Year:	2,066
Live Discharges During the Year:	1,461
Deaths During the Year:	438
Patient Days During the Year:	1,239,690

Appendix C

Facility	1999	2009
Total	17,631	19,156
Adams County	274	259
Adams County Nursing Center	120	105
Crown Health & Rehab Natchez	58	58
Glenburney Nursing Home	96	96
Alcorn County	264	264
Cornerstone Health & Rehab	95	95
Mississippi Care Center of Alcorn County	125	125
Whitfield Nursing Home	44	44
Amite County		
Liberty Community Living Center		80
Attala County	270	270
Attala County Nursing Center	120	120
Mississippi State Veterans Home Kosciusko	150	150
Benton County		
Ashland Health & Rehab	60	60
Bolivar County	410	350
Bolivar Medical Center LTC	35	35
Cleveland Nursing & Rehab Center	120	120
Joy Health & Rehab Cleveland	75	75
Oak Grove Retirement Home	60	60
Shelby Nurisng & Rehab Center	120	60
Calhoun County	151	155
Bruce Community Living Center	31	35
Calhoun Health Services Nursing Home	120	120
Carroll County		
Vaiden Community Living Center		60
Chickasaw County	132	139
Floy Dyer Manor	66	66
Shearer Richardson Memorial Nursing Home	66	73
Choctaw County		
Choctaw County Nursing Center	68	73
Claiborne County		
Claiborne County Senior Care	75	77

Facility	1999	2009
Clarke County	133	
H.C. Watkins Memorial Hospital	13	
Lakeside Living Center	120	120
nakeside niving center	120	120
Clay County	180	180
Dugan Memorial Home	60	60
West Point Community Living Center	120	120
Coahoma County	206	178
Clarksdale Nursing Center	120	112
Greenbough Nursing Center	66	66
Northwest Mississippi Reg Medical Center ECF	20	
neremese mesersepp neg mesess concer to	_ •	
Copiah County		180
Copiah Living Center		60
Pine Crest Guest Home	120	120
Covington County	210	210
Covington County Nursing Center	60	60
Mississippi State Veterans Home Collins	150	150
mississippi seace vecerans nome collins	130	130
DeSoto County	240	320
DeSoto Healthcare Center	120	120
Golden Living of Southaven	120	140
Landmark of DeSoto		60
Forrest County	656	486
Bedford Alzheimers Care Center	030	20
Bedford Care Center of Hattiesburg	192	162
Bedford Care Center Monroe Hall	102	60
Bedford Care Center of Petal	60	60
Conva-Rest Northgate	220	00
Hattiesburg Convalescent Center	184	184
natticibulg convarescent center	104	104
Franklin County		
Meadville Convalescent Home	60	60
George County		
GlenOaks Nursing Center	60	60
Greene County	120	120
Greene Rural Health Center	60	60
Leakesville Rehab & Nursing Center	60	60

Grenada County 257 257 Grace Health & Rehab Grenada 137 137 Grenada Living Center 120 120 Hancock County 209 202 Dunbar Village 60 70 Hotel Reed Nursing Center 89 89 Woodland Village Nursing Center 69 132 Harrison County 811 796 Biloxi Community Living Center 240 240 The Boyington 120 180 Dixis White House Nursing Home 60 60 Driftwood Nursing Center 60 160 Greenbriar Nursing Center 60 105 Miramar Lodge Healthcare Facility 180 Hinds County 1,471 1,577 Belhaven Senior Care 60 60 Chadwick Nursing & Rehab Center 102 102 Clinton Health Care 121 121 Community Place 60 60 Comperes Nursing Home 60 60 Cottage Grove Nursing Home	Facility	1999	2009
Grace Health & Rehab Grenada 137 137 Grenada Living Center 120 120 Hancock County 209 202 Dunbar Village 60 70 Moodland Village Nursing Center 89 89 Woodland Village Nursing Center 69 132 Harrison County 811 796 Biloxi Community Living Center 240 240 The Boyington 120 180 Dixie White House Nursing Home 60 60 Dixie White House Nursing Home 60 60 Dixie White House Nursing Home 60 60 Greenbriar Nursing Center 60 60 Greenbriar Nursing Center 60 105 Miramar Lodge Healthcare Facility 180 105 Hinds County 1,471 1,577 Belhaven Senior Care 60 60 Chadwick Nursing & Rehab Center 102 102 Clinton Health Care 121 121 Community Place 60 60	Grenada County	257	257
Grenada Living Center 120 120 Hancock County 209 202 Dunbar Village 60 70 Hotel Reed Nursing Center 89 Woodland Village Nursing Center 69 132 Harrison County 811 796 Biloxi Community Living Center 240 240 The Boyington 120 180 Dixie White House Nursing Home 60 60 Driftwood Nursing Center 151 151 Greenbriar Nursing Center 60 105 Miramar Lodge Healthcare Facility 180 Hinds County 1,471 1,577 Belhaven Senior Care 60 60 Chadwick Nursing & Rehab Center 121 121 Community Place 60 60 Comperes Nursing Home 60 60 Cottage Grove Nursing Home 120 120 Forest Hill Nursing Center 79 87 Hinds County Nursing & Rehab Center 19 119 Lakeland Nursing & Rehab Center 120 120 Pleasant Hills Community Living Center 180 80 Humphreys County Humphreys County Humphreys County Humphreys County Nursing Center 60 60 Humphreys County Nursing Center 60 60 Litawamba County Nursing Center 60 60 Itawamba County Sursing Center 60 60 Itawamba County Sursin			
Hancock County			
Dunbar Village	Grenada Hiving Center	120	120
Hotel Reed Nursing Center 89 Woodland Village Nursing Center 69 132 Harrison County	Hancock County	209	202
Woodland Village Nursing Center 69 132 Harrison County 811 796 Biloxi Community Living Center 240 240 The Boyington 120 180 Dixie White House Nursing Home 60 60 Driftwood Nursing Center 151 151 Greenbriar Nursing Center 60 105 Lakeview Nursing Center 60 105 Miramar Lodge Healthcare Facility 180 Hinds County 1,471 1,577 Belhaven Senior Care 60 60 Chadwick Nursing & Rehab Center 102 102 Clinton Health Care 121 121 121 Community Place 60 60 60 Comperes Nursing Home 60 60 60 Cottage Grove Nursing Home 120 120 120 Forest Hill Nursing Eenter 79 87 Hinds County Nursing & Rehab Center 119 119 Lakeland Nursing & Rehab Center 180 180 Mississipp	Dunbar Village	60	70
Harrison County Biloxi Community Living Center 240 240 The Boyington 120 180 Dixie White House Nursing Home 60 60 60 Priftwood Nursing Center 60 Lakeview Nursing Center 60 Lakeview Nursing Center 60 Miramar Lodge Healthcare Facility 80 Hinds County Hinds County 60 Chadwick Nursing & Rehab Center 60 Chadwick Nursing & Rehab Center 60 Community Place 60 Comperes Nursing Home 60 Cottage Grove Nursing Home 60 Cottage Grove Nursing & Rehab Center 112 Lakeland Nursing & Rehab Center 119 Lakeland Nursing & Rehab Mississippi State Veterans Home Jackson Pleasant Hills Community Living Center Trinity Mission Health & Rehab Clinton Millow Creek Retirement Center 88 Holmes County Holmes County Humphreys County Humphreys County Humphreys County Humphreys County Lixeling Center 60 Forest Humphreys County Humphreys County Humphreys County Lixeling Center 60 Forest Humphreys County Humphreys C	Hotel Reed Nursing Center	89	
Biloxi Community Living Center 240 240 The Boyington 120 180 Dixie White House Nursing Home 60 60 Driftwood Nursing Center 151 151 Greenbriar Nursing Center 60 105 Lakeview Nursing Center 60 105 Miramar Lodge Healthcare Facility 180 Hinds County 1,471 1,577 Belhaven Senior Care 60 60 Chadwick Nursing & Rehab Center 102 102 Clinton Health Care 121 121 Community Place 60 60 Comperes Nursing Home 60 60 Cottage Grove Nursing Home 120 120 Forest Hill Nursing Center 79 87 Hinds County Nursing & Rehab Center 119 119 Lakeland Nursing & Rehab Center 119 119 Lakeland Nursing & Rehab Center 180 180 Magnolia Senior Care 60 60 Magnolia Senior Care 180 180	Woodland Village Nursing Center	69	132
Biloxi Community Living Center 240 240 The Boyington 120 180 Dixie White House Nursing Home 60 60 Driftwood Nursing Center 151 151 Greenbriar Nursing Center 60 105 Lakeview Nursing Center 60 105 Miramar Lodge Healthcare Facility 180 Hinds County 1,471 1,577 Belhaven Senior Care 60 60 Chadwick Nursing & Rehab Center 102 102 Clinton Health Care 121 121 Community Place 60 60 Comperes Nursing Home 60 60 Cottage Grove Nursing Home 120 120 Forest Hill Nursing Center 79 87 Hinds County Nursing & Rehab Center 119 119 Lakeland Nursing & Rehab Center 119 119 Lakeland Nursing & Rehab Center 180 180 Magnolia Senior Care 60 60 Magnolia Senior Care 180 180	Harrison County	811	796
The Boyington 120 180 Dixie White House Nursing Home 60 60 Driftwood Nursing Center 151 151 Greenbriar Nursing Center 60 105 Lakeview Nursing Center 60 105 Miramar Lodge Healthcare Facility 180 180 Hinds County 1,471 1,577 Belhaven Senior Care 60 60 Chadwick Nursing & Rehab Center 102 102 Clinton Health Care 121 121 Community Place 60 60 Comperes Nursing Home 60 60 Cottage Grove Nursing Home 120 120 Forest Hill Nursing Center 79 87 Hinds County Nursing & Rehab Center 119 119 Hakeland Nursing & Rehab Center 119 119 Manhattan Nursing & Rehab Center 180 180 Mississispipi State Veterans Home Jackson 150 150 Pleasant Hills Community Living Center 120 120 Trinity Mission Health & Rehab Clin	-		
Dixie White House Nursing Home 60 60 Driftwood Nursing Center 151 151 Greenbriar Nursing Center 60 105 Lakeview Nursing Center 60 105 Miramar Lodge Healthcare Facility 180 Hinds County 1,471 1,577 Belhaven Senior Care 60 60 Chadwick Nursing & Rehab Center 102 102 Clinton Health Care 121 121 121 Community Place 60 60 60 Comperes Nursing Home 60 60 60 Cottage Grove Nursing Home 120 120 120 Forest Hill Nursing Center 79 87 119 119 119 Hinds County Nursing & Rehab Center 119 119 119 119 119 119 120 105 105 105 105 105 105 105 105 105 105 105 105 105 105 105 105 105 105 <			
Driftwood Nursing Center	- -		
Greenbriar Nursing Center	_		
Lakeview Nursing Center 60 105 Miramar Lodge Healthcare Facility 180 Hinds County 1,471 1,577 Belhaven Senior Care 60 60 Chadwick Nursing & Rehab Center 102 102 Clinton Health Care 121 121 Community Place 60 60 Comperes Nursing Home 60 60 Cottage Grove Nursing Home 120 120 Forest Hill Nursing Center 79 87 Hinds County Nursing & Rehab Center 119 119 Lakeland Nursing & Rehab 105 105 Magnolia Senior Care 60 60 Manhattan Nursing & Rehab Center 180 180 Mississisippi State Veterans Home Jackson 150 150 Pleasant Hills Community Living Center 120 120 Trinity Mission Health & Rehab Clinton 135 145 Willow Creek Retirement Center 60 80 Holmes County 126 148 Holmes County Long Term Care Center 60 66 Lexington Manor Senior Care 60	_	131	
Miramar Lodge Healthcare Facility 1,471 1,577 Belhaven Senior Care 60 60 Chadwick Nursing & Rehab Center 102 102 Clinton Health Care 121 121 Community Place 60 60 Comperes Nursing Home 60 60 Cottage Grove Nursing Home 120 120 Forest Hill Nursing Center 79 87 Hinds County Nursing & Rehab Center 119 119 Lakeland Nursing & Rehab Center 105 105 Magnolia Senior Care 60 60 Manhattan Nursing & Rehab Center 180 180 Mississippi State Veterans Home Jackson 150 150 Pleasant Hills Community Living Center 120 120 Trinity Mission Health & Rehab Clinton 135 145 Willow Creek Retirement Center 8 8 Holmes County 126 148 Holmes County Long Term Care Center 60 66 Lexington Manor Senior Care 60 66 Humphreys County 190 60 Itawamba County		60	
Hinds County Belhaven Senior Care Chadwick Nursing & Rehab Center Clinton Health Care Clinton Health Care Community Place Comperes Nursing Home Cottage Grove Nursing Home Forest Hill Nursing Center Forest Hill Nursing & Rehab Center Forest Hill Nursing & Rehab Center Forest Hill Nursing & Rehab Forest Hill Nursing Rehab Forest Hill Nursing Home Forest Hill Nursing Ho			105
Belhaven Senior Care 60 60 Chadwick Nursing & Rehab Center 102 102 Clinton Health Care 121 121 Community Place 60 60 Comperes Nursing Home 60 60 Cottage Grove Nursing Home 120 120 Forest Hill Nursing Center 79 87 Hinds County Nursing & Rehab Center 119 119 Hinds County Nursing & Rehab Center 60 60 Magnolia Senior Care 60 60 Manhattan Nursing & Rehab Center 180 180 Mississippi State Veterans Home Jackson 150 150 Pleasant Hills Community Living Center 120 120 Trinity Mission Health & Rehab Clinton 135 145 Willow Creek Retirement Center 60 88 Holmes County 126 148 Holmes County Long Term Care Center 60 60 Lexington Manor Senior Care 60 60 Itawamba County 190 196 Courtyards 60 66	Miramar Lodge Healthcare Facility	180	
Chadwick Nursing & Rehab Center 102 102 Clinton Health Care 121 121 Community Place 60 60 Comperes Nursing Home 60 60 Cottage Grove Nursing Home 120 120 Forest Hill Nursing Center 79 87 Hinds County Nursing & Rehab Center 119 119 Lakeland Nursing & Rehab 105 105 Magnolia Senior Care 60 60 Manhattan Nursing & Rehab Center 180 180 Mississippi State Veterans Home Jackson 150 150 Pleasant Hills Community Living Center 120 120 Trinity Mission Health & Rehab Clinton 135 145 Willow Creek Retirement Center 88 Holmes County 126 148 Holmes County Long Term Care Center 60 80 Lexington Manor Senior Care 66 68 Humphreys County 190 60 Itawamba County 190 196 Courtyards 60 66	Hinds County	1,471	1,577
Clinton Health Care 121 121 Community Place 60 60 Comperes Nursing Home 60 60 Cottage Grove Nursing Home 120 120 Forest Hill Nursing Center 79 87 Hinds County Nursing & Rehab Center 119 119 Lakeland Nursing & Rehab 105 105 Magnolia Senior Care 60 60 Manhattan Nursing & Rehab Center 180 180 Mississippi State Veterans Home Jackson 150 150 Pleasant Hills Community Living Center 120 120 Trinity Mission Health & Rehab Clinton 135 145 Willow Creek Retirement Center 88 Holmes County 126 148 Holmes County Long Term Care Center 60 80 Lexington Manor Senior Care 66 68 Humphreys County 190 60 Itawamba County 190 196 Courtyards 60 66	Belhaven Senior Care	60	60
Community Place6060Comperes Nursing Home6060Cottage Grove Nursing Home120120Forest Hill Nursing Center7987Hinds County Nursing & Rehab Center119119Lakeland Nursing & Rehab105105Magnolia Senior Care6060Manhattan Nursing & Rehab Center180180Mississippi State Veterans Home Jackson150150Pleasant Hills Community Living Center120120Trinity Mission Health & Rehab Clinton135145Willow Creek Retirement Center88Holmes County126148Holmes County Long Term Care Center6080Lexington Manor Senior Care6668Humphreys County6060Itawamba County190196Courtyards6066	Chadwick Nursing & Rehab Center	102	102
Comperes Nursing Home6060Cottage Grove Nursing Home120120Forest Hill Nursing Center7987Hinds County Nursing & Rehab Center119119Lakeland Nursing & Rehab105105Magnolia Senior Care6060Manhattan Nursing & Rehab Center180180Mississippi State Veterans Home Jackson150150Pleasant Hills Community Living Center120120Trinity Mission Health & Rehab Clinton135145Willow Creek Retirement Center88Holmes County126148Holmes County Long Term Care Center6080Lexington Manor Senior Care6668Humphreys County Humphreys County Nursing Center6060Itawamba County190196Courtyards6066	Clinton Health Care	121	121
Cottage Grove Nursing Home 120 120 Forest Hill Nursing Center 79 87 Hinds County Nursing & Rehab Center 119 119 Lakeland Nursing & Rehab Center 105 Magnolia Senior Care 60 60 Manhattan Nursing & Rehab Center 180 180 Mississippi State Veterans Home Jackson 150 150 Pleasant Hills Community Living Center 120 120 Trinity Mission Health & Rehab Clinton 135 145 Willow Creek Retirement Center 88 Holmes County 126 148 Holmes County 126 148 Holmes County Care Center 60 80 Lexington Manor Senior Care 66 Humphreys County Humphreys County Humphreys County Nursing Center 60 60 Itawamba County 190 196 Courtyards 190 66	Community Place	60	60
Forest Hill Nursing Center 79 87 Hinds County Nursing & Rehab Center 119 119 Lakeland Nursing & Rehab 105 105 Magnolia Senior Care 60 60 Manhattan Nursing & Rehab Center 180 180 Mississippi State Veterans Home Jackson 150 150 Pleasant Hills Community Living Center 120 120 Trinity Mission Health & Rehab Clinton 135 145 Willow Creek Retirement Center 88 Holmes County 126 148 Holmes County Long Term Care Center 60 80 Lexington Manor Senior Care 66 68 Humphreys County Humphreys County Nursing Center 60 60 Itawamba County 190 196 Courtyards 60 66	Comperes Nursing Home	60	60
Hinds County Nursing & Rehab Center 119 119 Lakeland Nursing & Rehab 105 105 Magnolia Senior Care 60 60 Manhattan Nursing & Rehab Center 180 180 Mississippi State Veterans Home Jackson 150 150 Pleasant Hills Community Living Center 120 120 Trinity Mission Health & Rehab Clinton 135 145 Willow Creek Retirement Center 88 Holmes County 126 148 Holmes County Long Term Care Center 60 80 Lexington Manor Senior Care 666 68 Humphreys County Nursing Center 60 60 Itawamba County Nursing Center 60 60 Itawamba County 190 196 Courtyards 60 66	Cottage Grove Nursing Home	120	120
Hinds County Nursing & Rehab Center 119 119 Lakeland Nursing & Rehab 105 105 Magnolia Senior Care 60 60 Manhattan Nursing & Rehab Center 180 180 Mississippi State Veterans Home Jackson 150 150 Pleasant Hills Community Living Center 120 120 Trinity Mission Health & Rehab Clinton 135 145 Willow Creek Retirement Center 88 Holmes County 126 148 Holmes County Long Term Care Center 60 80 Lexington Manor Senior Care 666 68 Humphreys County Nursing Center 60 60 Itawamba County Nursing Center 60 60 Itawamba County 190 196 Courtyards 60 66	Forest Hill Nursing Center	79	87
Lakeland Nursing & Rehab Magnolia Senior Care Manhattan Nursing & Rehab Center Mississippi State Veterans Home Jackson Pleasant Hills Community Living Center Trinity Mission Health & Rehab Clinton Willow Creek Retirement Center Holmes County Holmes County Long Term Care Center Lexington Manor Senior Care Humphreys County Holmes County Humphreys County Humphreys County Holmes County Humphreys County Humphreys County Humphreys County Holmes Coun	Hinds County Nursing & Rehab Center	119	119
Magnolia Senior Care6060Manhattan Nursing & Rehab Center180180Mississippi State Veterans Home Jackson150150Pleasant Hills Community Living Center120120Trinity Mission Health & Rehab Clinton135145Willow Creek Retirement Center88Holmes County126148Holmes County Long Term Care Center6080Lexington Manor Senior Care6668Humphreys County6060Itawamba County190196Courtyards6066		105	105
Manhattan Nursing & Rehab Center180180Mississippi State Veterans Home Jackson150150Pleasant Hills Community Living Center120120Trinity Mission Health & Rehab Clinton135145Willow Creek Retirement Center88Holmes County126148Holmes County Long Term Care Center6080Lexington Manor Senior Care6668Humphreys County6060Itawamba County190196Courtyards6066		60	60
Mississippi State Veterans Home Jackson Pleasant Hills Community Living Center Trinity Mission Health & Rehab Clinton Willow Creek Retirement Center Holmes County Holmes County Long Term Care Center 60 Exington Manor Senior Care Humphreys County Humphreys County Humphreys County Humphreys County Courtyards 190 196 Courtyards		180	180
Pleasant Hills Community Living Center 120 120 Trinity Mission Health & Rehab Clinton 135 145 Willow Creek Retirement Center 88 Holmes County 126 148 Holmes County Long Term Care Center 60 80 Lexington Manor Senior Care 66 68 Humphreys County Humphreys County Nursing Center 60 60 Itawamba County 190 196 Courtyards 60 66	<u> </u>	150	150
Trinity Mission Health & Rehab Clinton 135 145 Willow Creek Retirement Center 88 Holmes County 126 148 Holmes County Long Term Care Center 60 80 Lexington Manor Senior Care 66 68 Humphreys County Humphreys County Nursing Center 60 60 Itawamba County 190 196 Courtyards 60 66		120	120
Willow Creek Retirement Center 88 Holmes County 126 148 Holmes County Long Term Care Center 60 80 Lexington Manor Senior Care 66 68 Humphreys County Humphreys County Nursing Center 60 60 Itawamba County 190 196 Courtyards 60 66			
Holmes County Long Term Care Center 60 80 Lexington Manor Senior Care 66 68 Humphreys County Humphreys County Nursing Center 60 60 Itawamba County 190 196 Courtyards 60 66			
Holmes County Long Term Care Center 60 80 Lexington Manor Senior Care 66 68 Humphreys County Humphreys County Nursing Center 60 60 Itawamba County 190 196 Courtyards 60 66	Holman County	126	140
Lexington Manor Senior Care 66 68 Humphreys County Humphreys County Nursing Center 60 60 Itawamba County 190 196 Courtyards 60 66			
Humphreys County Humphreys County Nursing Center 60 60 Itawamba County 190 196 Courtyards 60 66			
Humphreys County Nursing Center6060Itawamba County190196Courtyards6066	Lexington manor Senior Care	66	68
Itawamba County 190 196 Courtyards 60 66			
Courtyards 60 66	Humphreys County Nursing Center	60	60
Courtyards 60 66	Itawamba County	190	196
4	<u>-</u>		
The Meadows of Fulton 130 130	The Meadows of Fulton	130	130

Facility	1999	2009
Jackson County	451	528
Ocean Springs Nursing Center	105	115
Plaza Community Living Center	120	120
River Chase Village	120	60
Singing River Rehab & Nursing	160	160
Sunplex Subacute Center	66	73
Sumplex Subacute Center	00	73
Jasper County		
Jasper County Nursing Home	107	110
Jefferson County		
Jefferson County Nursing Home	55	60
certerson councy marking nome	33	0.0
Jeff Davis County		
Jefferson Davis Community Hospital	60	60
Jones County	372	438
Care Center of Laurel	130	130
ComfortCare Nursing Home	60	126
Jones County Rest Home	122	122
Laurelwood Community Living Center	60	60
Laurerwood Community Living Center	60	60
Kemper County	81	
Kemper Community Hospital	21	
Mississippi Care Center of DeKalb	60	60
and the first of t		
Lafayette County	330	330
Graceland Care Center of Oxford	180	180
Mississippi State Veterans Home Oxford	150	150
Lamar County		180
Oxford Health & Rehab Center	120	120
Windham House of Hattiesburg	120	60
Windham house of hactlesburg		60
Lauderdale County	821	776
Bedford Care Center of Marion	119	76
Golden Living Center Meridian	120	120
Meridian Community Living Center	58	58
The Oaks Rehab & Health Care	82	82
Poplar Springs Nursing Center	130	130
Queen City Nursing Center	84	84
Reginald P White Nursing Facility	228	226
*Didn't submit a report for 2008		
2		

Facility	1999	2009
Lawrence County		
Lawrence County Nursing Center	60	60
Leake County	143	143
Golden Living Center Carthage	99	99
Leake Memorial ECF	44	44
Lee County	477	487
Baldwyn Nursing Facility	97	107
Cedars Health Center	140	140
Goldenliving Center Eason	120	120
Tupelo Nursing & Rehab Center	120	120
Leflore County	410	410
Crystal Health & Rehab of Greenwood	110	110
Golden Age Nursing Home	180	180
Riverview Nursing & Rehab Center	120	120
Lincoln County	305	320
Countrybrook Living Center	121	121
Goldenliving Center Brook Manor	58	58
Haven Hall Healthcare Center	66	81
Silver Cross Home	60	60
Lowndes County	240	380
Aurora Australis Lodge	120	120
Trinity Healthcare Center	60	60
Vineyard Court Nursing Center	60	60
Windsor Place Nursing & Rehab		140
Madison County	240	455
The Arbor		60
Highland Home		120
Madison County Nursing Home	60	95
The Nichols Center	60	60
St Catherine's Village Siena Center	120	120
Marion County	274	297
The Grove	66	80
The Myrtles Nursing Center	89	98
Song Health & Rehab of Columbia	119	119
Marshall County		180
Trinity Mission Health & Rehab Great Oaks		60
Trinity Mission Health & Rehab Holly Springs	120	120

Facility	1999	2009
Monroe County	240	332
Care Center of Aberdeen	120	120
Goldenliving Center Amory	120	152
River Place Nursing Center	120	60
NIVOI IIAOO NAIDING CONCOI		3 3
Montgomery County		
Winona Manor	120	120
Neshoba County	298	328
Choctaw Residential Center	120	120
Hilltop Mississippi Healthcare	60	60
Neshoba County Nursing Home	118	148
Nauton County		100
Newton County Bedford Care Center of Newton	120	180
	120	120 60
J G Alexander Nursing Center		60
Noxubee County		
Noxubee County Nursing Home	60	60
Oktibbeha County		179
Carrington Nursing Center		60
Starkville Manor	119	119
Panola County	190	190
Goldenliving Center Batesville	130	130
Sardis Community Nursing Home	60	60
barars community warsing nome	0.0	00
Pearl River County	186	246
Covenant Health & Rehab Picayune	120	120
Pearl River County Nursing Home	66	126
Perry County Perry County Nursing Center	72	60
Perry County Nursing Center	73	60
Pike County	265	315
Camellia Estates		30
McComb Extended Care	145	145
McComb Nursing Rehab Center	120	140
Pontotoc County	164	164
Graceland Care Center of Pontotoc	60	60
Pontotoc Nursing Home	44	44
Sunshine Health Care	60	60

<u>Facility</u>	1999	2009
Prentiss County The Landmark Nursing & Rehab Longwood Community Living Center	64	144 80 64
Quitman County		
Quitman County Nursing Home	60	60
Rankin County Brandon Court	769	981 100
Brandon Nursing & Rehab Center	230	230
Briar Hill Rest Home Jaquith Nursing Home Adams Inn Jaquith Nursing Home Jaquith Inn Jaquith Nursing Home Jefferson Inn Jaquith Nursing Home Madison Inn	60 479	60 133 87 86 85
Jaquith Nursing Home Monroe Inn Methodist Specialty Care Center Wisteria Gardens		88 60 52
Scott County Lackey Convalescent Home	150 30	140 20
Mississippi Care Center of Morton	120	120
Sharkey County Heritage Manor Rolling Fork	60	54
Simpson County	180	180
Bedford Care Center of Mendenhall	60	60
Hillcrest Nursing Center	120	120
Smith County		
Rolling Acres Retirement Center	121	121
Stone County		208
Azalea Gardens Nursing Center Stone County Nursing & Rehab Center	149	149 59
Sunflower County	216	244
Liberty Health & Rehab of Indiana	75	75
Ruleville Nursing & Rehab Center Walter B Crook Nursing Facility	99 42	109 60
Tallahatchie County Tallahatchie General Hospital ECF	61	98

Facility	1999	2009
Tate County		
Senatobia Convalescent Center	120	120
Tippah County	220	240
Goldenliving Center Ripley	120	140
Rest Haven Nursing Home	60	60
Tippah County Nursing Home	40	40
Tishomingo County	186	178
Tishmingo Community Living Center	66	73
Tishomingo Manor	120	105
Tunica County		
Tunica Nursing Home	60	60
Union County		180
Graceland Care Center New Albany	120	120
Union County Health & Rehab		60
Walthall County	133	137
Billdora Senior Care	73	77
Goldenliving Center Tylertown	60	60
Warren County	411	380
Covenant Health & Rehab Vicksburg	120	120
Heritage House Nursing Center	60	60
River Region Skilled Nursing Facility	31 100	100
Shady Lawn Nursing Center Vicksburg Convalescent Home	100	100 100
Vicksburg Convarescent home	100	100
Washington County	356	356
Arnold Avenue Nursing Home	60	60
Autumn Leaves Nursing Home	60	60
Legacy Manor Nursing & Rehab	120	60
Mississippi Care Center of Greenville Washington Care Center	116	116 60
washington care center		60
Wayne County	0.1	
Pine View Health Care Center	81	90
Webster County	145	155
Goldenliving Center Eupora	109	119
Webster Health Services	36	36
Wilkinson County		
Wilkinson County Senior Care	105	105
Nursing Facility Beds by County 1999-2009		

<u>Facility</u>	1999	2009
Winston County	180	180
Louisville Healthcare	60	60
Winston County Nursing Home	120	120
Yalobusha County Yalobusha County Nursing Home	65	120
Yazoo County	221	240
Martha Coker Home	41	60
Oasis Health & Rehab of Yazoo City	180	180

ICF/MR Beds by County 1998-2009

<u>Facility</u>	1999	2009
Total	2,538	2,745
Coahoma County Delta Manor ICF/MR	132	132
Harrison County South Mississippi Regional Center	260	240
Jones County Clover Circle ICF/MR Hillside ICF/MR P D Cotten ICF/MR Pecan Grove ICF/MR	661 162 138 94 267	712 197 138 94 283
Lafayette County Woodlane ICF/MR	390	491
Lincoln County Lincoln Residential Center	140	140
Madison County Canton Manor Son Valley	132	152 132 20
Oktibbeha County Rolling Hills Development Center	132	140
Rankin County Hudspeth Regional Center	375	415
Simpson County Millcreek W L Jaquith ICF/MR	308 118 198	323 125 198

Psychiatric Residential Treatment Facility Beds by County 1999-2009

	1999	2009
Total	166	346
DeSoto County Parkwood Behavioral Health System	40	40
Harrison County BHC Sand Hill Hospital Specialized Treatment Facility		48
Hinds County Cares Center	30	60
Lauderdale County The Crossings		60
Pontotoc County Millcreek of Pontotoc		51
Simpson County Millcreek Psy Res Treatment Center	66	57
Winston County Diamond Grove Center	30	30

	1999	2009
Total	4,710	5,078
Adams County	80	60
Arnolds Personal Care Home	15	14
Magnolia House	53	46
Prosperity House	12	
Alcorn County	53	69
Country Cottage	29	29
Dogwood of Corinth	24	40
Attala County	31	40
Atwood Personal Care Home #1	7	9
Atwood Personal Care Home #2	24	31
Benton County		
Oak Hill Personal Care Home	39	
Bolivar County	23	133
Cleveland Personal Care Home Residential Living	_0	95
Cornerstone Personal Care Home	16	
Indywood Estate Personal Care Home		38
Lawson Personal Care Home	7	
Calhoun County		
Bruce Community Living Center	20	20
Chickasaw County		
Fern Brooke Personal Care Home	20	15
Choctaw County		
Brooklyn Hall Personal Care Home		14
Box Personal Care Home	7	
Clarke County	41	30
Golden Meadow	23	15
H.C. Watkins Memorial Hospital	5	
Magnolia Plantation Easy Living	13	
Wisteria Manor Personal Care Home		15
Clay County	28	
Fondren's Personal Care Home	7	
Waverly Care Home	21	21
Coahoma County		
Flowers Glen	26	36
2009 Personal Care Home Licensed Beds by		

	1999	2009
Cardah Caustu		
Copiah County The Oliver House		12
Covington County		
Covington Ridge	29	36
DeSoto County		228
Hermitage Gardens of Southaven		65
Life Pointe Village Assisted Living		78
Olive Grove Terrace		50
Wesley Meadows Retirement Community	30	35
Forrest County	273	182
The Arlington	72	
Country Comfort		16
Emeritus at Forrest Park		90
Emeritus at Pine Meadow		56
Evergreen Personal Care	18	
Hartford Place	20	20
Jamison Personal Care Home	10	
Loyalton of Hattiesburg	83	
Pine Meadow Personal Care Home	56	
T. L. C. Personal Care Home	14	
Franklin County		
The Plantation House	30	
George County	48	24
Willie Banks Center	10	
Ramsey Springs Village Personal Care Home	17	
Silvercrest Adult Care	9	
Smith Manor	12	14
Sparrow Hills		10
Grenada County	78	
Fairfield of Grenada	36	
Graceland of Grenada	36	38
Stanford House Personal Care	6	
Hancock County		12
Dunbar Village Courtyard		10
Woodland Village Nursing Center		2

	1999	2009
Harrison County	187	179
Chapman Oaks	20	15
Dorcester West Personal Care Home	23	
Greenbriar Nursing Center		6
Jackson's Personal Care Home	11	
Lakeview Nursing Center		10
Lemoyne Place Assisted Living		34
Loyalton of Biloxi	83	105
Seashore Personal Care	50	
Shepherd House		9
Hinds County	417	397
Alpha Omega Personal Care	13	13
Ammon's Personal Care Home	8	
Ann's Personal Care	18	
Autumn Light	23	
Campbell's Personal Care Home	6	
Central Mississippi Personal Care Home	13	13
Community Welfare & Health Center	14	14
Eldercare Personal Care Home	11	11
Emeritus at Trace Pointe		108
Erie Street Personal Care Home	5	11
F & K Personal Care Home	4	
Genas Four Seasons Personal Care Home	8	8
Genesis Personal Care	17	
Hope Personal Care Home	16	
Izoras Personal Care Home	12	12
Lou's Personal Care Home	6	
Love & Gracious Center Service		11
McAllisters Personal Care Home	11	12
Mom & Daughter Personal Care Home	13	
Moore Personal Care Home	6	
Myles Retreat Home for Golden Age		43
North Grove Assisted Living	34	34
Parkers Personal Care Home	16	16
Pope Personal Care Home	6	5
R&R Personal Care Home	10	
Ramsey's Personal Care Home	12	
Riggs Manor Retirement Community	32	56
St David's Personal Care Home	5	8
Strickland's Personal Care Home	6	
T's Personal Care Home	10	
Trace Pointe Assisted Living	88	
Vickie's House of Hope		5
Virgie Care Assisted Living Center	6	
Wells Personal Care Home	5	0.000

	1999	2009
Holmes County		
Mississippi Bernice's House		16
University Hospital Nursing Center	20	10
oniversity hospital naising center	20	
Itawamba County		119
Country Wood Plantation		46
Daniel Assisted Living		27
Dogwood of Fulton		32
Phillips Personal Care Home	14	14
Jackson County	249	64
Alternative Personal Care Home	12	12
Bay Towers Personal Care	57	
Dorcester Arms	34	
The Gardens	36	52
Gautier Personal Care Home	39	
Home Share of Ocean Springs	10	
Jackson County Personal Care Home	20	
Majestic Personal Care Home	20	
Restoration Adult Extended Care	11	
Settler's Point	10	
Jasper County		
Summerland Manor		48
Jones County	139	190
Alexander Milne Home for Women	_0,	56
ComfortCare Assisted Living		12
Cottonwood Manor	24	24
Magnolia Gardens Assisted Living		44
Northview Villa Personal Care	54	54
Pillars of Laurel	52	
Stat Manor	9	
Kemper County		
Kemper Community Personal Care	6	
Tafarratha Carratu		1
Lafayette County		154
Azalea Gardens Azalea Villas	2.4	90
	24	C 1
Hermitage Gardens of Oxford		64

Lamar County		1999	2009
Windham House of Hattiesburg 62 12 Lauderdale County 256 205 Aldersgate Personal Care 60 58 Benchmark Health Care 33 McCoy Personal Care Home 15 15 Magnolia Home 14 148 110 Magnolia Home 8 8 8 Silverleaf Manor 148 110 Lawrence County 8 262 391 Leake County 9 262 391 Avonlea Assisted Living & Retirement Community 72 Dogwood Plantation 24 24 Dogwood Plantation #2 24 Dogwood Plantation #3 17 Family Estate Personal Care Home 10 Magnolia Manor at Tupelo 122 Mitchell Center 60 60 Riverbirch Residence 75 Samaritan Garden Personal Care Home 10 Leflore County 20 32 Sanders Personal Care Home 10 Leflore County 62 Leflore County 74 County Meadow Personal Care Home 10 Leflore County 75 Leflore County 77 County Meadow Personal Care Home 10 Licholn County 85 Leflore County 85 Lincoln Retirement Center 75 New Dawn Retirement Center 75 New Dawn Retirement Center 76 New Dawn Retirement Center 77 Serenity Personal Care Home 9	Alden Pointe		45
Aldersgate Personal Care Benchmark Health Care Benchmark Health Care McCoy Personal Care Home 15 Magnolia Home Fisher Care Silverleaf Manor Lawrence County Heritage Manor Personal Care Leake County Madden Memories Lee County Madden Memories Lee County Avonlea Assisted Living & Retirement Community Dogwood Plantation Dogwood Plantation #2 Dogwood Plantation #3 Family Estate Personal Care Home Magnolia Manor at Tupelo Mitchell Center Rosewood Residence Rosewood Residence Samaritan Garden Personal Care Home Leflore County Leflore Coun		62	
Benchmark Health Care McCoy Personal Care Home 15 15 15 15 15 15 15 15 15 15 15 15 15	_	256	205
Magnolia Home 14 Fisher Care 8 Silverleaf Manor 148 110 Lawrence County Heritage Manor Personal Care 10 12 Leake County Madden Memories 39 Lee County 262 391 Avonlea Assisted Living & Retirement Community 72 Dogwood Plantation 24 Dogwood Plantation #2 24 Dogwood Plantation #3 17 Family Estate Personal Care Home 10 Magnolia Manor at Tupelo 122 Mitchell Center 60 60 60 Riverbirch Residence 75 Samaritan Garden Personal Care Home 20 32 Sanders Personal Care Home 10 Leflore County 27 County Meadow Personal Care Home 10 Leflore County 62 Lincoln County 52 Lincoln Residence 61 Lincoln County 63 Lincoln County 65 Lincoln Residence 61 New Dawn Retirement Center 77 Serenity Personal Care Home 9	3		58
Magnolia Home Fisher Care Silverleaf Manor Lawrence County Heritage Manor Personal Care Leake County Madden Memories Lee County Avonlea Assisted Living & Retirement Community Dogwood Plantation Dogwood Plantation #2 Dogwood Plantation #3 Family Estate Personal Care Home Magnolia Manor at Tupelo Magnolia Manor at Tupelo Riverbirch Residence Riverbirch Residence Samaritan Garden Personal Care Home Leflore County Lincoln County Haven Hall Healthcare Center New Dawn Retirement Center Serenity Personal Care Home 9			1 -
Fisher Care Silverleaf Manor Lawrence County Heritage Manor Personal Care Leake County Madden Memories Lee County Madden Memories Lee County Avonlea Assisted Living & Retirement Community Dogwood Plantation Dogwood Plantation #2 Dogwood Plantation #3 Family Estate Personal Care Home Magnolia Manor at Tupelo Mitchell Center Mitchell Center Samaritan Garden Personal Care Home 20 Riverbirch Residence 75 Samaritan Garden Personal Care Home 10 Leflore County Leflore County County Meadow Personal Care Home Indywood Glen Personal Care Home Lincoln County Haven Hall Healthcare Center New Dawn Retirement Center Serenity Personal Care Home 9	MCCoy Personal Care Home	15	15
Lawrence County Heritage Manor Personal Care 10 12 Leake County Madden Memories 39 Lee County 262 391 Avonlea Assisted Living & Retirement Community 72 Dogwood Plantation 24 Dogwood Plantation #2 24 Dogwood Plantation #3 17 Family Estate Personal Care Home 10 Magnolia Manor at Tupelo 122 Mitchell Center 60 60 Riverbirch Residence 22 30 Rosewood Residence 75 Samaritan Garden Personal Care Home 20 32 Sanders Personal Care Home 10 Leflore County 74 County Meadow Personal Care Home 10 Leflore County 52 Lincoln County 52 New Dawn Retirement Center 75 New Dawn Retirement Center 77 Serenity Personal Care Home 9			
Lawrence County Heritage Manor Personal Care Leake County Madden Memories 39 Lee County Avonlea Assisted Living & Retirement Community Dogwood Plantation Dogwood Plantation #2 Dogwood Plantation #3 Family Estate Personal Care Home Magnolia Manor at Tupelo Mitchell Center Michell Center Mosewood Residence Riverbirch Residence Riverbirch Residence Samaritan Garden Personal Care Home 10 Leflore County Leflore County County Meadow Personal Care Home Lindywood Glen Personal Care Home Lincoln County Lincoln County Family Estate Personal Care Home Family Est		148	
Heritage Manor Personal Care 10 12 Leake County 39 Lee County 262 391 Avonlea Assisted Living & Retirement Community 72 Dogwood Plantation 24 Dogwood Plantation #2 24 Dogwood Plantation #3 17 Family Estate Personal Care Home 10 Magnolia Manor at Tupelo 122 Mitchell Center 60 60 Riverbirch Residence 22 30 Rosewood Residence 75 Samaritan Garden Personal Care Home 20 32 Sanders Personal Care Home 10 Leflore County 74 County Meadow Personal Care Home 12 Indywood Glen Personal Care Home 62 Lincoln County 52 Haven Hall Healthcare Center 23 15 New Dawn Retirement Center 7 Serenity Personal Care Home 9	Silverical handr	110	110
Leake County Madden Memories 39 Lee County Avonlea Assisted Living & Retirement Community Dogwood Plantation 24 Dogwood Plantation #2 Dogwood Plantation #3 17 Family Estate Personal Care Home Magnolia Manor at Tupelo Mitchell Center 60 Riverbirch Residence 75 Samaritan Garden Personal Care Home 20 Sanders Personal Care Home 10 Leflore County County Meadow Personal Care Home 11 Indywood Glen Personal Care Home 22 Lincoln County Lincoln County Serenity Personal Care Home 9	Lawrence County		
Lee County Lee County Avonlea Assisted Living & Retirement Community Dogwood Plantation Dogwood Plantation #2 Dogwood Plantation #3 Family Estate Personal Care Home Magnolia Manor at Tupelo Mitchell Center Mitchell Center Mosewood Residence Riverbirch Residence Riverbirch Residence Samaritan Garden Personal Care Home Leflore County County Meadow Personal Care Home Lindywood Glen Personal Care Home Lincoln County Lincoln County Lincoln County Lincoln County Serenity Personal Care Home	Heritage Manor Personal Care	10	12
Lee County Lee County Avonlea Assisted Living & Retirement Community Dogwood Plantation Dogwood Plantation #2 Dogwood Plantation #3 Family Estate Personal Care Home Magnolia Manor at Tupelo Mitchell Center Mitchell Center Mosewood Residence Riverbirch Residence Riverbirch Residence Samaritan Garden Personal Care Home Leflore County County Meadow Personal Care Home Lindywood Glen Personal Care Home Lincoln County Lincoln County Lincoln County Lincoln County Serenity Personal Care Home	Leake County		
Lee County 262 391 Avonlea Assisted Living & Retirement Community 72 Dogwood Plantation 24 Dogwood Plantation #2 24 Dogwood Plantation #3 17 Family Estate Personal Care Home 10 Magnolia Manor at Tupelo 122 Mitchell Center 60 60 Riverbirch Residence 22 30 Rosewood Residence 75 Samaritan Garden Personal Care Home 20 32 Sanders Personal Care Home 10 Leflore County 74 County Meadow Personal Care Home 10 Lincoln County 52 Lincoln County 52 Lincoln County 52 Haven Hall Healthcare Center 23 New Dawn Retirement Center 7 Serenity Personal Care Home 9	<u>-</u>	39	
Avonlea Assisted Living & Retirement Community Dogwood Plantation 24 Dogwood Plantation #2 Dogwood Plantation #3 Family Estate Personal Care Home Magnolia Manor at Tupelo Mitchell Center Accounty Residence Leflore County County Meadow Personal Care Home Lincoln County Lincoln County Lincoln County Lincoln County New Dawn Retirement Center Serenity Personal Care Home 24 24 24 24 26 26 27 27 28 29 30 60 60 60 60 60 60 60 60 60			
Dogwood Plantation #2 Dogwood Plantation #2 Dogwood Plantation #3 Family Estate Personal Care Home Magnolia Manor at Tupelo Mitchell Center Mitchell Center Mosewood Residence Riverbirch Residence Rosewood Rosewood Rosewood Residence Rosewood R	Lee County	262	391
Dogwood Plantation #2 Dogwood Plantation #3 Family Estate Personal Care Home Magnolia Manor at Tupelo Mitchell Center Mitchell Center Mosewood Residence Riverbirch Residence Rosewood Rosewood Residence Rosewood Rosewood Residence Rosewood Rosewood Residence Rosewood Rosewood Rosewood Residence Rosewood Rosewood Residence Rosewood			72
Dogwood Plantation #3 17 Family Estate Personal Care Home 10 Magnolia Manor at Tupelo 122 Mitchell Center 60 60 Riverbirch Residence 22 30 Rosewood Residence 75 75 Samaritan Garden Personal Care Home 20 32 Sanders Personal Care Home 10 Leflore County 74 County Meadow Personal Care Home 12 Indywood Glen Personal Care Home 52 Lincoln County 52 Haven Hall Healthcare Center 23 15 New Dawn Retirement Center 7 Serenity Personal Care Home 9	=		
Family Estate Personal Care Home 10 Magnolia Manor at Tupelo 60 Mitchell Center 60 Riverbirch Residence 22 30 Rosewood Residence 75 Samaritan Garden Personal Care Home 20 Sanders Personal Care Home 10 Leflore County 74 County Meadow Personal Care Home 12 Indywood Glen Personal Care Home 52 Lincoln County 52 Haven Hall Healthcare Center 23 New Dawn Retirement Center 7 Serenity Personal Care Home 9	-		
Magnolia Manor at Tupelo Mitchell Center Riverbirch Residence Rosewood Residence Rosewood Residence Samaritan Garden Personal Care Home Sanders Personal Care Home Leflore County County Meadow Personal Care Home Lindywood Glen Personal Care Home Lincoln County Lincoln County Serenity Personal Care Home 12 15 15 16 17 18 18 19 19 10 10 10 10 10 10 10 10	<u> </u>		
Mitchell Center Riverbirch Residence Rosewood Rosewoo	-	10	100
Riverbirch Residence Rosewood Ros	-	60	
Rosewood Residence 75 75 Samaritan Garden Personal Care Home 20 32 Sanders Personal Care Home 10 Leflore County 74 County Meadow Personal Care Home 12 Indywood Glen Personal Care Home 52 Lincoln County 52 Haven Hall Healthcare Center 23 New Dawn Retirement Center 7 Serenity Personal Care Home 9			
Samaritan Garden Personal Care Home 20 32 Sanders Personal Care Home 10 Leflore County 74 County Meadow Personal Care Home 12 Indywood Glen Personal Care Home 62 Lincoln County 52 Haven Hall Healthcare Center 23 15 New Dawn Retirement Center 7 Serenity Personal Care Home 9			
Sanders Personal Care Home 10 Leflore County 74 County Meadow Personal Care Home 12 Indywood Glen Personal Care Home 62 Lincoln County 52 Haven Hall Healthcare Center 23 15 New Dawn Retirement Center 7 Serenity Personal Care Home 9			
County Meadow Personal Care Home 12 Indywood Glen Personal Care Home 62 Lincoln County 52 Haven Hall Healthcare Center 23 15 New Dawn Retirement Center 7 Serenity Personal Care Home 9			32
County Meadow Personal Care Home 12 Indywood Glen Personal Care Home 62 Lincoln County 52 Haven Hall Healthcare Center 23 15 New Dawn Retirement Center 7 Serenity Personal Care Home 9			
Indywood Glen Personal Care Home 62 Lincoln County 52 Haven Hall Healthcare Center 23 15 New Dawn Retirement Center 7 Serenity Personal Care Home 9	Leflore County		74
Lincoln County 52 Haven Hall Healthcare Center 23 15 New Dawn Retirement Center 7 Serenity Personal Care Home 9			12
Haven Hall Healthcare Center2315New Dawn Retirement Center7Serenity Personal Care Home9	Indywood Glen Personal Care Home		62
Haven Hall Healthcare Center2315New Dawn Retirement Center7Serenity Personal Care Home9	Lincoln County	52	
New Dawn Retirement Center7Serenity Personal Care Home9			15
Serenity Personal Care Home 9			
-			

	1999	2009
Lowndes County	207	200
The Arrington	42	70
Best Quality Care	18	
Cherubs Personal Care	10	
Colleguiew Personal Care Home	6	6
Dale Personal Care Home	53	ŭ
Golden Age Care Home	9	
Homeplace of Columbus	J	62
Lakewood Personal Care	7	02
		(2)
Trinity Place Personal Care	62	62
Madison County	419	327
Care & Love Personal Care	6	
Chateau Ridgeland Retirement	45	
Christian Care Assisted Living Center	31	
Old Ladies Home	20	20
The Orchard Personal Care Home	61	61
Ridgeland Point Assisted Living	160	100
St Catherine's Village Campbell Cove	36	36
St Catherine's Village Marion Hall	60	60
Seasons		10
Willard F Bond Home		40
WIII ald I Bolla Home		40
Marion County	83	19
Bar-Sel Personal Care Home	11	11
The Grove	10	8
Haven House	14	
The Myrtles Personal Care	11	
Sandy Hook Estate	14	
Star B Rest Personal Care Home	23	
Marshall County		
Christopher's Personal Care	20	46
Monroe County	75	95
Garden Suite Assisted Living	19	22
	19	22
Magnolia Plantation		1.0
Monroe County Rest Home	12	12
Oaktree Plantation	34	51
Pressicare		10
Neshoba County		44
Atwood Personal Care Home Philadelphia		32
Bee Hive Homes of Philadelphia		12
Neshoba County Nursing Home	2	
2009 Personal Care Home Licensed	-	9-2009
2009 rerbonar care nome breensed	Leas by country 199	J 200J

	1999	2009
Newton County	56	36
Bee Hives Homes of Newton		12
Magnolia Regional Personal Care	14	
Magnolia South Personal Care	18	
Woodland Court Personal Care	24	24
Noxubee County		25
Elderly Care Center	15	15
Oakwood Manor		10
Oktibbeha County	98	69
Cantrells Personal Care Home	15	15
Maben Personal Care Home	13	
Montgomery Gardens		36
O'Brian Personal Care Home	12	
O'Brian Personal Care Home East	22	
TLC Home #1	10	
TLC Homes #2	8	
Vickers Personal Care Home	18	18
Panola County		
Fairfield of Batesville	32	54
Pearl River County	114	72
Magnolia Personal Care Home	78	
New Country Living Personal Care Home	14	14
Our Place Personal Care Home	12	12
Shady Oaks of Carriere		11
Southern Pines Personal Care Home	10	20
Timeless Grace Assisted Living		15
Perry County		22
Community Development Assisted Living		12
Friends Personal Care		10
Pike County	124	98
Aston Court Retirement Community	35	50
Beverly Healthcare Southwest Personal Care	20	
Camellia Estate	69	48
Pontotoc County	64	
Church Street Personal Care Home of Ecru	14	40
Heritage House Personal Care	10	
Windham House, Main Unit	40	

	1999	2009
Prentiss County	63	55
The Landmark Community	40	40
Magnolia Bend Personal Care Home	23	
Scott Del Cottage		15
Rankin County	186	244
Brandon Court		5
Briar Hill Rest Home	4	2
Heritage House of Castlewoods	100	110
O'McDougle's Love & Care Home	11	
Peach Tree Village	71	71
Villa South Assisted Living		50
Wisteria Gardens		6
Scott County		27
Bee Hive Homes of Forest		12
Magnolia Manor		15
Simpson County	50	33
Bryants Residental Care Facility	21	21
The Castin Home	 15	
Chateau Ray	14	
LaDora Acres		12
Stone County Stone County Nursing & Rehab Center		1
G 5] G		F.0
Sunflower County	2.0	52
Indywood Pulowille Nurging & Rebab Center	28	29 11
Ruleville Nursing & Rehab Center Shirley's Personal Care Home		12
Silliley's Personal Care nome		12
Tippah County		1.0
Golden Living Center Ripley		10
Tishomingo County	80	117
Carrington House		25
Southern Magnolia Estates	34	37
Southern Magnolia Estates II		18
Southern Magnolia Estates II B		37
Tishomingo Living Center	46	
Union County	64	84
Dogwood Plantation of New Albany	01	24
Green Oak Manor	10	
2009 Personal Care Home Licensed		009

	1999	2009
Magnolia Place of New Albany	39	40
Rolling Hills Personal Care Home	15	2.0
Sunshine Inn		20
Walthall County		
Billdora Personal Care Home		4
Wannan Ganaka	F.0	0.4
Warren County	59	84
Belmont Gardens Belmont Place Personal Care Home	7	32
	11	11
Heritage House Assisted Living	41	41
Washington County	103	103
Magnolia Gardens of Greenville	48	48
Wellington Place of Greenville	55	55
Wayne County	81	52
Azalea Place	6	52
Brookwood Villa	20	24
Personal Care Retirement Home	11	21
Pine View Health Care Center	12	3
Southern Plantation Personal Care Home	8	· ·
Southern Living Specialty Care	6	25
Soulangiana Place	10	
Total Care	8	
Webster County	30	
Chestnut Log Personal Care Home	6	
Eupora Personal Care	11	
Vickers Personal Care Home	13	13
Winston County	16	47
Bee Hive Homes of Louisville		16
Community Care Inn	7	
J.R.S. & J Adult Care Center	,	16
Lakeside Village Residential		15
Serenity House	9	
1	-	

Appendix D

Licensed and Certified Long-Term Care Facilities

Adams County

Adams County Nursing Center 587 John R. Junkin Drive Natchez, Mississippi 39120 Phone: 601-446-8426

Fax: 601-446-8474

Adams Community Care Center, Licensee Vanessa Rice-Houck, Administrator

Non-profit

Medicaid/Medicare Capacity: 105

Crown Health & Rehab of Natchez
344 Arlington Avenue
Natchez, Mississippi 39120
Phone:601-443-2344
Fax: 601-443-9862
Crown Health & Rehab of Natchez,
Licensee
Linda T. Crain, Administrator

Proprietary Medicaid/Medicare

Capacity: 58

Glenburney Nursing Home 555 John R. Junkin Drive Natchez, Mississippi 39120 Phone: 601-442-4395 Fax:601-442-0321 Glenburney Healthcare, Licensee Amanda K. Floyd, Administrator Proprietary Medicaid/Medicare

Medicaid/Medicare Capacity: 96

Alcorn County

Cornerstone Health & Rehab of Corinth 302 Alcorn Drive
Corinth, Mississippi 38834
Phone: 662-286-2286
Fax: 662-286-2289
Cornerstone Health & Rehab of Corinth, Licensee
Robin C. Skelton, Administrator
Proprietary
Medicaid/Medicare
Capacity: 95

Mississippi Care Center of Alcorn County 3701 Joanne Drive Corinth, Mississippi 38834 Phone: 662-287-8071 Fax: 662-287-2564 Alcorn County Long Term Care, Licensee Teri L. Reynolds, Administrator Proprietary Medicaid/Medicare Capacity: 125

Whitfield Nursing Home
2101 East Proper Street
P.O. Drawer 1425
Corinth, Mississippi 38834
Phone: 662-286-3331
Fax: 662-286-0026
Ann J. Whitfield, Licensee
Sarah J. Whitfield, Administrator
Proprietary
Medicaid
Capacity: 44

Amite County

Liberty Community Living Center
323 Industrial Park Drive
P.O. Box 676
Liberty, Mississippi 39645
Phone: 601-657-1000
Fax: 601-657-1008
Community Living Center of Liberty,
Licensee
Sally T. McCoy, Administrator
Proprietary
Capacity: 80

Attala County

Attala County Nursing Center
326 Highway 12 West
Kosciusko, Mississippi 39090
Phone: 662-289-1200
Fax: 662-289-3070
Attala Community Care Center,
Licensee
Holly G. Cornett, Administrator
Proprietary
Medicaid/Medicare
Capacity: 120

Mississippi State Veteran's Home 310 Autumn Ridge Drive Kosciusko, Mississippi 39090 Phone: 662-289-7809 Fax: 662-289-7803 Andrian A. Grice, Licensee Sheryl Roebuck, Administrator Public Non-Profit Capacity: 150

Benton County

Ashland Health & Rehab
(Briar Crest Extended Care)
16056 Boundary Drive
P.O. Box 490
Ashland, Mississippi 38603
Phone: 662-224-6196
Fax: 662-224-6899
Ashland Health & Rehab, Licensee
Alieen Holt, Administrator
Proprietary
Medicaid/Medicare
Capacity: 60

Bolivar County

Bolivar Medical Center LTC Facility
901 East Sunflower Road
P.O. Box 1380
Cleveland, Mississippi 38732
Phone: 662-846-2520
Fax: 662-846-2521
Wes Sigler, Licensee
Patricia D. Rowe, Administrator
Proprietary
Medicaid
Capacity: 35

Cleveland Nursing and Rehab. Center 4036 Highway 8, East P.O. Box 1688 Cleveland, Mississippi 38732 Phone: 662-843-4014 Fax: 662-843-5401 Cleveland Nursing & Rehab Center, Licensee Kelly Mann, Administrator Proprietary Medicaid/Medicare Capacity: 120

Joy Health & Rehab of Cleveland
200 Martin L. King Jr. Drive
Cleveland, Mississippi 38732
Phone: 662-843-5347
Fax: 662-843-0751
Joy Health & Rehab of Cleveland,
Licensee
Wanda Matthews, Administrator
Public
Medicaid/Medicare
Capacity: 75

Oak Grove Retirement Home
209 Oak Circle
P.O. Box 198
Duncan, Mississippi 38740
Phone: 662-395-2576
Fax: 662-395-2568
Charles E. Smith, Licensee & Administrator
Proprietary
Medicaid
Capacity: 60

Shelby Nursing and Rehab Center 1108 Church Street

Shelby, Mississippi 38774

Phone: 662-398-5117 Fax: 662-398-7766

MS Shelby, LLC, Licensee

Rosal M. Burden, Administrator

Proprietary Medicaid Capacity: 60

Calhoun County

Bruce Community Living Center 176 Highway 9 South P.O. Box 1280 Bruce, Mississippi 38915 Phone: 662-412-5100 Fax: 662-412-5122 CLC of Bruce, Licensee Gerald Gary, Administrator Proprietary Medicaid Capacity 35

Calhoun Nursing Home
152 Burke Road
Calhoun City, Mississippi 38916
Phone: 662-628-6611
Fax: 662-628-6300
Calhoun County, Licensee
James Franklin, Administrator
Public
Medicaid
Capacity: 120

Carroll County

Vaiden Community Living Center 868 Mulberry Street Vaiden, Mississippi 39176 Phone: 662-464-7714 Fax: 662-464-7741 CLC of Vaiden, Licensee Evonda Henley, Administrator Medicare/Medicaid Capacity: 60

Chickasaw County

Floy Dyer Manor
1000 East Madison Street
Houston, Mississippi 38851
Phone: 662-456-1101
Fax: 662-456-1106
Robert M. Thornton, Jr. Licensee
Linda S. Boutwell, Administrator
Proprietary
Medicaid/Medicare
Capacity: 66

Shearer Richardson Memorial Nursing
Home
512 Rockwell Drive
P.O. Box 420
Okolona, Mississippi 38860
Phone: 662-447-3311
Fax: 662-447-3856
Brenda G. Wise, Licensee &
Administrator
Non-profit
Medicaid
Capacity: 73

Choctaw County

Choctaw County Nursing Home
311 West Cherry Street
P.O. Box 1039
Ackerman, Mississippi 39735
Phone: 662-285-3257
Fax: 662-285-2725
Jeffery A. Morse, Licensee
Marilyn Byrd, Acting Administrator
Proprietary
Medicaid
Capacity: 73

Claiborne County

Claiborne County Senior Care
2124 Old Highway 61 South
P.O. Box 1018
Port Gibson, Mississippi 39150
Phone: 601-437-8737
Fax: 601-437-8724
Claiborne County Nursing Center,
Licensee
Phyllis Bryan, Administrator
Proprietary
Medicaid/Medicare
Capacity: 77

Clarke County

Lakeside Living Center
191 Highway 511 East
P.O. Drawer 10
Quitman, Mississippi 39355
Phone: 601-776-2141
Fax: 601-776-5505
Pensacola Health Trust, Licensee
Tony Hamrick, Administrator
Proprietary
Medicaid/Medicare
Capacity: 120

Clay County

Dugan Memorial Home
804 East Main Street
P.O. Box 698
West Point, Mississippi 39773
Phone: 662-494-3640
Fax: 662-494-3641
Dugan Memorial Home, Licensee
Shelley Tuggle, Administrator
Non-profit
Medicaid/Medicare
Capacity: 60

West Point Community Living Center
1122 North Eshman Avenue
P.O. Box 817
West Point, Mississippi 39773
Phone: 662-494-6011
Fax: 662-494-6926
Community Living Center of West
Point, Licensee
Tammy Martin, Administrator
Proprietary
Medicaid/Medicare
Capacity: 120

Coahoma County

Clarksdale Nursing Center
1120 Ritchie Street
P.O. Box 1304
Clarksdale, Mississippi 38614
Phone: 662-627-2591
Fax: 662-624-6233
Caregivers, Licensee
JoEllen Hillman, Administrator
Proprietary
Medicaid/Medicare
Capacity: 112

Greenbough Nursing Center 340 DeSoto Avenue, Extended Clarksdale, Mississippi 38614 Phone: 662-627-3486 Fax: 662-627-5654 MS Greenbough, LLC, Licensee Amanda R. Kirk, Administrator Proprietary Medicaid/Medicare Capacity: 66

Copiah County

Copiah Living Center
806 West Georgetown Street
Crystal Springs, Mississippi 39059
Phone: 601-892-1880
Fax: 601-892-8739
Copiah CCC, Licensee
Janet C. Wilson, Administrator
Non-profit
Medicare/Medicaid
Capacity: 60

Pine Crest Guest Home 133 Pine Street

Hazlehurst, Mississippi 39083

Phone: 601-894-1411 Fax: 601-894-3282 Pinecrest, Licensee

Michael J. Ganucheau, Administrator

Proprietary

Medicaid/Medicare Capacity: 120

Covington County

Covington County Nursing Center 1207 South Fir Avenue

P.O. Box 1089

Collins, Mississippi 39428

Phone: 601-765-8262 Fax: 601-765-0080

Collins Community CC, Licensee Brenda J. Leone, Administrator

Non-Profit

Medicaid/Medicare

Capacity: 60

Mississippi State Veterans Home 3261 Highway 49 South

Collins, Mississippi 39261

Phone: 601-765-0403 Fax: 601-765-5045

Adrian A. Grice, Licensee Landa Oglesby, Administrator

Public Non-Profit Capacity: 150

DeSoto County

DeSoto HealthCare Center 7805 Southcrest Parkway

Southaven, Mississippi 38671

Phone: 662-349-7500 Fax: 662-349-2069

DeSoto Healthcare, Licensee

Donald K. Scipper, Administrator

Non-profit

Medicaid/Medicare Capacity: 120

GoldenLiving Center Southaven

1730 Dorchester Drive

Southaven, Mississippi 38671

Phone: 662-393-0050 Fax: 662-393-5179

GGNSC Southaven, LLC, Licensee Cyndi Dughetti, Administrator

Proprietary

Medicaid/Medicare

Capacity: 140

Landmark of DeSoto 3068 Nail Road West

Horn Lake, Mississippi 38637

Phone: 662-280-1219 Fax: 662-280-4575

DeSoto Community Care Center, Licensee

Alan Candy, Administrator

Proprietary

Miedicaid/Medicare

Capacity: 60

Forrest County

Bedford Alzheimer's Care Center

300 B Cahal Street

Hattiesburg, Mississippi 39401

Phone: 601-544-5300 Fax: 601-582-9337

Bedford Alzheimer's Care Center,

Licensee

Jack Bevon, Administrator

Proprietary Medicaid Capacity: 20

Bedford Care Center of Hattiesburg

#10 Medical Boulevard

Hattiesburg, Mississippi 39401

Phone: 601-264-3709 Fax: 601-264-1144

Bedford Care Center, Hattiesburg,

Licensee

Julia Edwards, Administrator

Proprietary

Medicaid/Medicare

Capacity: 162

Bedford Care Center - Monroe Hall

300 Cahal Street

Hattiesburg, Mississippi 39401

Phone: 601-582-9157 Fax: 601-582-2639

Bedford Care Center Monroe Hall,

Licensee

Robert M. Perry, Administrator

Proprietary

Medicaid/Medicare

Capacity: 60

30 beds in abeyance

Bedford Care Center of Petal 908 South George Street Petal, Mississippi 39465 Phone: 601-544-7441

Fax: 601-582-3217

Bedford Care Center Petal, Licensee

Elaine F. Brannan, Administrator

Proprietary

Medicaid/Medicare

Capacity: 60

Hattiesburg Health & Rehab.

(Hattiesburg Convalescent Center)

514 Bay Street

Hattiesburg, Mississippi 39401

Phone: 601-544-4230 Fax: 601-582-2480

Hattiesburg Convalescent Center,

Licensee

Cherry L. Jones, Administrator

Proprietary

Medicaid/Medicare

Capacity: 184

Franklin County

Meadville Convalescent Home

300 Highway 556

Meadville, Mississippi 39653

Phone: 601-384-5861 Fax: 601-384-5862

Meadville LLC, Licensee

Rebecca Rylee, Administrator

Proprietary

Medicaid/Medicare

Capacity: 60

George County

GlenOaks Nursing Center

55 Susanne Street

Lucedale, Mississippi 39452

Phone: 601-947-2783 Fax: 601-947-6182

Delco, Licensee

Teresa Crabtree, Administrator

Proprietary

Medicaid/Medicare

Capacity: 60

Greene County

Greene Rural Health Center

1017 Jackson Avenue

P.O. Box 819

Leakesville, Mississippi 39451

Phone: 601-394-2371 Fax: 601-394-5495

Lisa Crager, Administrator

Non-Profit

Medicaid/Medicare

Capacity: 60

Leakesville Rehab & Nursing Center (Brookwood Manor Nursing Center)

1300 Melody Lane

P.O. Box 640

Leakesville, Mississippi 39451

Phone: 601-394-2331 Fax: 601-394-2738

Corporate Management, Licensee

Roger Jordan, Administrator

Proprietary

Medicaid/Medicare

Capacity: 60

Grenada County

Grace Health & Rehab of Grenada

1966 Hill Drive

Grenada, Mississippi 38901

Phone: 662-226-2442
Fax: 662-226-9567

Grace Health & Rehab of Grenada,

Licensee

Stanley Northrip, Administrator

Proprietary

Medicaid/Medicare

Capacity: 137

Grenada Living Center 1950 Grandview Drive

Grenada, Mississippi 38901

Phone: 662-226-9554 Fax: 662-226-5537

Community Care Center of Grenada,

Licensee

Thomas Craig Hill, Administrator

Non-profit

Medicaid/Medicare Capacity: 120

Hancock County

Dunbar Village 725 Dunbar Avenue Bay St Louis, Mississippi 39520

Phone: 228-466-3099 Fax: 228-466-3997

Dunbar Village, Licensee David Miller, Administrator

Proprietary

Medicaid/Medicare

Capacity: 70

Increased from 60 beds 1/01/09

Woodland Village Nursing Center

5427 Gex Road

Diamondhead, Mississippi 39525

Phone: 228-255-4832 Fax: 228-255-4833

Woodland Village Nursing Center,

Licensee

James T Williams, Jr,, Administrator

Proprietary

Medicaid/Medicare Capacity: 132

Harrison County

Biloxi Community Living Center

2279 Atkinson Road

Biloxi, Mississippi 39531

Phone: 228-388-1805 Fax: 228-388-9617

Community Living Center Biloxi,

Licensee

Elizabeth Spreinger, Administrator

Proprietary

Medicaid/Medicare

Capacity: 240

The Boyington Health Care Facility

1530 Broad Avenue

Gulfport, Mississippi 39501

Phone: 228-864-6544
Fax: 228-868-8544

Pensacola Health Trust, Licensee

Dennis S. Forsythe, Jr.,

Administrator Proprietary Medicaid/Medicare

Medicaid/Medicare Capacity: 180

Dixie White House Nursing Home 538 Menge Avenue

Pass Christian, Mississippi 39571

Phone: 228-452-4344 Fax: 228-452-2264

Hud Dixie White House, Licensee Mary J. Miller, Administrator

Proprietary

Medicaid/Medicare

Capacity: 60

Driftwood Nursing Center

1500 Broad Avenue

Gulfport, Mississippi 39501

Phone: 228-868-1314 Fax: 228-863-8966

Strategic Healthcare, Licensee Alicia D. Johnson, Administrator

Proprietary

Medicaid/Medicare

Capacity: 151

Greenbriar Nursing Center

4347 West Gay Road

D'Iberville, Mississippi 39540

Phone: 228-392-8484 Fax: 228-392-6262

Greenbriar Nursing Center, Licensee

Shelia M. Bachtel, Administrator

Proprietary

Medicaid/Medicare

Lakeview Nursing Center 16411 Robinson Road

Gulfport, Mississippi 39503

Phone: 228-831-3001 Fax: 228-831-0408 Brian Cain, Licensee

Diane Carpenter, Administrator

Proprietary Medicaid/Medicare Capacity: 105

Hinds County

Belhaven Senior Care 1004 North Street Jackson, Mississippi 39202

Phone: 601-355-0763 Fax: 601-355-9775

Belhaven Senior Care, Licensee

Angelia M. Whittington, Administrator

Proprietary

Medicaid/Medicare Capacity: 60

Chadwick Nursing & Rehab Center

1900 Chadwick Drive

Jackson, Mississippi 39204

Phone: 601-372-0231 Fax: 601-372-0234

Chadwick Nursing & Rehab Center,

Licensee

Paula Hazel, Administrator

Proprietary

Medicaid/Medicare Capacity: 102

Clinton Healthcare

(Care Center of Clinton)

1251 Pinehaven Road

Clinton, Mississippi 39056

Phone: 601-924-2996 Fax: 601-924-6447

Clinton Healthcare, Licensee Kathryn Watkins, Administrator

Proprietary

Medicaid/Medicare Capacity: 121

Community Place 1129 Langley Avenue

Jackson, Mississippi 39204

Phone: 601-355-0617 Fax: 601-948-7506

Community Place, Licensee

Anne-Michelle Daniel, Administrator

Non-profit

Medicaid/Medicare Capacity: 60

Compere's Nursing Home

865 North Street

Jackson, Mississippi 39202

Phone: 601-948-6531 Fax: 601-948-6166

Compere's Nursing Home, Licensee Frances Griffin, Administrator

Proprietary Medicaid/Medicare

Capacity: 60

Cottage Grove Nursing Home

1116 Forest Avenue

Jackson, Mississippi 39206

Phone: 601-366-6461 Fax: 601-362-4041

Cottage Grove Nursing Home, Licensee

Jaudine Cleveland, Administrator

Proprietary Medicaid

Capacity: 120

Forrest Hill Nursing Center

927 Cooper Road

Jackson, Mississippi 39212

Phone: 601-372-0141 Fax: 601-372-0931

Forrest Hill Nursing Center, Licensee

Charlotte Daniel, Administrator

Proprietary

Medicaid/Medicare

Hinds County Nursing & Rehab Center

3454 Albermarle Road

Jackson, Mississippi 39213

Phone: 601-362-5394 Fax: 601-366-9276

Hinds Co. Nursing & Rehab Ctr, LLC,

Licensee

Eric McMillan, Administrator

Proprietary

Medicaid/Medicare Capacity: 119

Lakeland Nursing & Rehab Center

3680 Lakeland Lane

Jackson, Mississippi 39216

Phone: 601-982-5505 Fax: 601-362-1883

Lakeland Nursing & Rehab Center,

Licensee

Abby Little, Administrator

Proprietary

Medicaid/Medicare

Capacity: 105

Magnolia Senior Care 3701 Peter Quinn Drive

Jackson, Mississippi 39213

Phone: 601-366-1712 Fax: 601-366-1715

Magnolia Senior Care, Licensee

Nick Davis, Administrator

Proprietary

Medicaid/Medicare

Capacity: 60

Manhattan Nursing & Rehab Center

4540 Manhattan Road

Jackson, Mississippi 39206

Phone: 601-982-7421

Fax: 601-366-7121

Manhattan Nursing & Rehab Center,

Licensee

Bobbie Blackard, Administrator

Proprietary

Medicaid/Medicare

Capacity: 180

Mississippi State Veterans Home

4607 Lindbergh Drive

Jackson, Mississippi

Phone: 601-354-7205

Fax: 601-354-6060

Adrian A. Grice, Licensee Gerald Reed, Administrator

Public

Non-Profit

Capacity: 150

Pleasant Hills Community Living Center

1600 Raymond Road

Jackson, Mississippi 39204

Phone: 601-371-1700 Fax: 601-371-1006

Community Living Center of Jackson,

Licensee

Margaret Heggins, Administrator

Proprietary

Medicaid/Medicare

Capacity: 120

Trinity Mission Health & Rehab of Clinton

102 Woodchase Park Drive

Clinton, Mississippi 39056

Phone: 601-924-7043

Fax: 601-924-8633

Trinity Mission of Clinton, Licensee

Chad Blackard, Administrator

Proprietary

Medicaid/Medicare

Capacity: 145

Willow Creek Retirement Center

49 Willow Creek Lane

Byram, Mississippi 39272

Phone: 601-863-4201

Fax: 601-863-4202

WCRC, Licensee

Helene Youngblood, Administrator

Proprietary

Medicaid/Medicare

Holmes County

Holmes County LTC Center - Durant 15481 Bowling Green Road Durant, Mississippi 39063 Phone: 662-653-4106 Fax: 662-653-3940 James Keeton, MD, Licensee Jan Irby Maddux, Administrator Non-Profit Medicaid Capacity: 80

Lexington Manor Senior Center
56 Rockport Road
Lexington, Mississippi 39095
Phone: 662-834-3021
Fax: 662-834-4848
Lexington Manor Senior Ctr, LLC,
Licensee
Shelly Ledbetter, Administrator
Proprietary
Medicaid/Medicare
Capacity: 68

Humphreys County

Humphreys County Nursing Center 500 C.C.C. Road Belzoni, Mississippi 39038 Phone: 662-247-1821 Fax: 662-247-2078 Humphreys Community Care Center, Licensee Linda Yarborough, Administrator Non-Profit Medicaid/Medicare Capacity: 60

Itawamba County

Courtyards Community Living Center 907 East Walker Street P.O. Box 69
Fulton, Mississippi 38843
Phone: 662-862-6140
Fax: 662-862-6143
CLC of Fulton, Licensee David Seay, Administrator Proprietary
Medicaid/Medicare
Capacity: 66

The Meadows of Fulton
1905 South Adams Street
P.O. Drawer 127
Fulton, Mississippi 38847
Phone: 662-862-2165
Fax: 662-862-2167
Daniel Health Care, Licensee
James Holland, Administrator
Proprietary
Medicaid/Medicare
Capacity: 130

Jackson County

Ocean Springs Nursing Center
1199 Ocean Springs Road
Ocean Springs, Mississippi 39564
Phone: 228-875-9363
Fax: 228-872-4500
Pensacola Health Trust, Licensee
Robert McBeth, Administrator
Proprietary
Medicaid/Medicare
Capacity: 115

Plaza Community Living Center 4403 Hospital Road
Pascagoula, Mississippi 39581
Phone: 228-762-8960
Fax: 228-769-1810
CLC Pascagoula, LLC, Licensee Johnnie Walters, Administrator Proprietary
Medicaid/Medicare
Capacity: 120

River Chase Village 5090 Gautier Vancleave Road Gautier, Mississippi 39553 Phone: 228-522 6700 Fax: 228-522-3383 Sentry South, Licensee James N. Payne, Administrator Proprietary Medicaid/Medicare Capacity: 60 Singing River Rehab & Nursing Center

3401 Main Street

Moss Point, Mississippi 39563

Phone: 228-762-7451 Fax: 228-769-2264

Singing River Rehab & Nursing Ctr,

Licensee

William S. Trevvett, Administrator

Proprietary

Medicaid/Medicare Capacity: 160

Sunplex Subacute Center 6520 Sun Scope Drive

Ocean Springs, Mississippi 39564

Phone: 228-875-1177 Fax: 228-875-1149

CLC Ocean Springs, LLC, Licensee

Michael Banes, Administrator

Proprietary

Medicare/Medicaid

Capacity: 73

Jasper County

Jasper County Nursing Home 15 A South Sixth Street

Bay Springs, Mississippi 39422

Phone: 662-764-2101 Fax: 662-764-2930 James Knotts, Licensee

Marshall Kenneth Posey, Administrator

Public Medicaid

Capacity: 110

Jefferson County

Jefferson County Nursing Home

910 Main Street P.O. Box 1089

Fayette, Mississippi 39069

Phone: 601-786-3888 Fax: 601-786-9400

Dudley Guice, Sr., Licensee Montina Fletcher-Bolton,

oncina Fieccher-Boice

Administrator

Non-Profit

Medicaid/Medicare

Capacity: 60

Jefferson Davis County

Jefferson Davis Community Hospital

1320 Winfield Street

P.O. Drawer 1288

Prentiss, Mississippi 39474

Phone: 601-792-1172 Fax: 601-792-1171

Jeff Davis Comm Hospital, Licensee

Joyce Fikes, Administrator

Non-Profit

Medicaid/Medicare

Capacity: 60

Jones County

Care Center of Laurel

935 West Drive

Laurel, Mississippi 39440

Phone: 601-649-8006

Fax: 601-426-6366
Laurel Healthcare, LLC, Licensee

Karen Royals, Administrator

Raien Royals, Admini

Proprietary

Medicaid/Medicare

Capacity: 130

Comfort Care Nursing Center

1100 West Drive

Laurel, Mississippi 39440

Phone: 601-422-0022 Fax: 601-428-7138

South Central Regional Medical

Center, Licensee

Heather Gilbert, Administrator

Public

Medicaid/Medicare

Capacity: 126

Jones County Rest Home

683 County Home Road

Ellisville, Mississippi 39437

Phone: 601-477-3334

Fax: 601-477-2172

South Central Regional Medical Center,

Licensee

Sylvia Staples, Administrator

Proprietary

Medicaid/Medicare

Laurelwood Community Living Center

1036 West Drive

Laurel, Mississippi 39440

Phone: 601-425-3191 Fax: 601-428-1164

CLC of Laurel, LLC, Licensee Rene' B. Read, Administrator

Proprietary

Medicaid/Medicare

Capacity: 60

Kemper County

Mississippi Care Center of DeKalb 220 Willow Avenue

P.O. Box 577

DeKalb, Mississippi 39328

Phone: 601-743-5888 Fax: 601-743-4506

Kemper County Long Term Care,

Licensee

Ruby Bolen, Administrator

Proprietary

Medicaid/Medicare

Capacity: 60

Lafayette County

Graceland Care Center of Oxford

1301 Belk Blvd.

Oxford, Mississippi 38655

Phone: 662-234-7821 Fax: 662-234-0294

Lafayette Long Term Care, Licensee John B. (Ley) Falkner, Administrator

Proprietary

Medicaid/Medicare Capacity: 180

Mississippi State Veterans Home

120 Veterans Drive

Oxford, Mississippi 38655

Phone: 662-236-7641 Fax: 662-236-7863

Adrian A. Grice, Licensee

Amanda S. May, Administrator

Public

Non-Profit

Capacity: 150

Lamar County

Oxford Health & Rehab Center

6428 Highway 11 South

Lumberton, Mississippi 39455

Phone: 601-794-8566 Fax: 601-794-8859

Hyperion Foundation, Licensee

L. J. Daniels, III, Administrator

Non-Profit

Medicaid/Medicare

Capacity: 120

Windham House of Hattiesburg

37 Hillcrest Drive

Hattiesburg, Mississippi 39402

Phone: 601-264-0058 Fax: 601-264-7329

Windham House of Hattiesburg,

Licensee

Misty D Ardoin, Administrator

Non-Profit Capacity: 60

Lauderdale County

Bedford Care of Marion

(Guardian Angel Healthcare)

6434 -A Dale Drive

P.O. Box 307

Marion, Mississippi 39342

Phone: 601-294-3515

Fax: 601-693-3198

Bedford Care of Meridian, Licensee

Linda Davis Rogers, Administrator

Proprietary

Medicaid/Medicare

Capacity: 76

Decreased from 128 4/01/09

Golden Living Center Meridian

(Beverly LivingCenter Meridian)

4728 Highway 39 North

Meridian, Mississippi 39301

Phone: 601-482-8151 Fax: 601-483-6333

Golden Living Center, Licensee

Janet Wise, Administrator

Proprietary

Medicaid/Medicare

Meridian Community Living Center 517 33rd Street

Meridian, Mississippi 39305

Phone: 601-483-3916 Fax: 601-484-6770

CLC of Meridian, Licensee Jim Myrick, Administrator

Proprietary

Medicaid/Medicare
Capacity: 58

Poplar Springs Nursing Center 6615 Poplar Springs Drive Meridian, Mississippi 39305

Phone: 601-483-5256 Fax: 601-483-7081

Poplar Springs Nursing Center, LLC,

Licensee

Kristy Certain, Administrator

Proprietary

Medicare/Medicaid Capacity: 130

Queen City Nursing Center 1201 28th Avenue Meridian, Mississippi 39301

Phone: 601-483-1467 Fax: 601-483-1483

Queen City Nursing Center, Licensee

Barbara Howard, Administrator

Proprietary

Medicaid/Medicare Capacity: 84

The Oaks Rehabilitation & Healthcare

Center

3716 Highway 39 North

Meridian, Mississippi 39301

Phone: 601-482-7164 Fax: 601-482-5305

Riley Healthcare, Licensee Sherry Davis, Administrator

Proprietary

Medicaid/Medicare

Capacity: 82

Reginald P. White Nursing Facility 1451 & 1455 North Lakeland Drive P.O. Box 4128, West Station Meridian, Mississippi 39307 Phone: 601-581-8450 Fax: 601-581-8459 Edwin C. LeGrand, Licensee Wanda Kennedy, Administrator Public Medicaid Capacity: 226

Lawrence County

Lawrence County Nursing Center
700 Jefferson Street
P.O. Box 398
Monticello, Mississippi 39654
Phone: 601-587-2593
Fax: 601-587-5354
Monticello Community Care Center,
Licensee
Lisa Haskins, Administrator
Proprietary
Medicaid/Medicare
Capacity: 60

Leake County

Golden Living Center Carthage
(Beverly Living Center Carthage)
1101 East Franklin Street
Carthage, Mississippi 39051
Phone: 601-267-4551
Fax: 601-267-7242
Golden Living Center Carthage,
Licensee
Dana Johnson, Administrator
Proprietary
Medicaid/Medicare
Capacity 99

Leake Memorial ECF
310 Ellis Street
Carthage, Mississippi 39051
Phone: 601-267-1355
Fax: 601-267-1358
Billy Boyd, Licensee
Robert Faulkner, Administrator
Non-Profit
Medicaid
Capacity: 44

Lee County

Cedars Health Center 2800 West Main Street Tupelo, Mississippi 38801

Phone: 662-844-1441 Fax: 662-841-8769

Mississippi Methodist Senior Services

of Tupelo, Licensee

Greg Warnick, Administrator

Non-profit

Medicaid/Medicare Capacity: 140

Golden Living Center Eason Blvd. 2273 South Eason Boulevard Tupelo, Mississippi 38804

Phone: 662-842-2461 Fax: 662-841-2884

Golden Living Center Eason Blvd,

Licensee

Kathy Kendrick, Administrator

Proprietary

Medicaid/Medicare Capacity: 120

North Mississippi Medical Center Baldwyn Nursing Facility 739 4th Street South

Baldwyn, Mississippi 38824 Phone: 662-365-4091

Fax: 662-365-4142 NMMC, Licensee

Rhonda Saunders, Administrator

Non-Profit

Medicaid/Medicare

Capacity: 107

Tupelo Nursing & Rehab Center

1901 Briar Ridge Road

Tupelo, Mississippi 38804

Phone: 601-844-0675 Fax: 662-842-6838

Tupelo Nursing & Rehab Center,

Licensee

Lisa C. Hosford, Administrator

Proprietary

Medicaid/Medicare
Capacity: 120

Leflore County

Crystal Health & Rehab of Greenwood

902 St John Pittman Drive Greenwood, Mississippi 38930

Phone: 662-453-9173 Fax: 662-455-4933

Crystal Health & Rehab of Greenwood,

LLC, Licensee

Chris Poole, Administrator

Proprietary

Medicaid/Medicare

Capacity: 110

Golden Age Nursing Home

2901 Highway 82 East

Greenwood, Mississippi 38930

Phone: 662-453-6323 Fax: 662-455-9686

Golden Age Nursing Home, Licensee

Thomas E. Hill, Administrator

Non-profit

Medicaid/Medicare

Capacity: 180

Riverview Nursing & Rehab Center 1600 West Claiborne Avenue Extended

Greenwood, Mississippi 38930

Phone: 662-453-8140 Fax: 662-455-3973

Magnolia Healthcare, Inc., Licensee Marjorie H. Guthrie, Administrator

Non-Profit

Medicaid/Medicare

Capacity: 120

Lincoln County

CountryBrook Living Center

525 Brookman Drive

Brookhaven, Mississippi 39601

Phone: 601-833-2330

Fax: 601-835-2358

SSC Brookhaven Operating Co, Licensee

Cindy Neese, Administrator

Proprietary

Medicaid/Medicare

GoldenLiving Center Brook Manor 501 Brookman Drive Brookhaven, Mississippi 39601 Phone: 601-833-2881 Fax: 601-833-2360 GGNSC Brookhaven, LLC, Licensee Stephanie Burton, Administrator Proprietary Medicaid/Medicare Capacity: 58

Haven Hall Healthcare Center
101 Mill Street
Brookhaven, Mississippi 39601
Phone: 601-833-5608
Fax: 601-833-5285
Magnolia Health Care, Licensee
Ora Hooker, Administrator
Non-Profit
Medicaid/Medicare
Capacity: 81

Silver Cross Home
503 Silver Cross Drive
Brookhaven, Mississippi 39601
Phone: 601-833-2361
Fax: 601-833-3115
Silver Cross Home, Licensee
Gussie W. Ashley, Administrator
Non-profit
Medicaid/Medicare
Capacity: 60

Lowndes County

Aurora Health & Rehab
310 Emerald Drive
Columbus, Mississippi 39702
Phone: 662-327-8021
Fax: 662-327-8925
Aurora Australis, Licensee
Aileen Holt, Administrator
Proprietary
Medicaid/Medicare
Capacity: 120

Trinity Healthcare Center
230 Airline Road
Columbus, Mississippi 39702
Phone: 662-327-9404
Fax: 662-328-1445
Methodist Senior Services of Golden
Triangle, Licensee
Jon Strewalt, Administrator
Non-Profit
Medicaid/Medicare
Capacity: 60

Vineyard Court Nursing Center
2002 5th Street North
Columbus, Mississippi 39705
Phone: 662-328-1133
Fax: 662-328-0774
VCNC, Licensee
Kimberlye Gordon Brown, Administrator
Proprietary
Medicaid/Medicare
Capacity: 60

Windsor Place Nursing and Rehab Center 81 Windsor Blvd. Columbus, Mississippi 39702 Phone: 662-241-5518 Fax: 662-241-5590 Windsor Place Nursing & Rehab, Licensee Mark S. Clay, Administrator Proprietary Medicaid/Medicare Capacity: 140

Madison County

The Arbor Skilled Nursing Facility 600 South Pear Orchard Road Ridgeland, Mississippi 39157 Phone: 601-856-2205 Fax: 601-856-7801 W. Thad McLaurin, Licensee Diane W. Bates, Administrator Proprietary Capacity: 60 Non-participating

Highland Home 638 Highland Colony Parkway Ridgeland, Mississippi 39157

Phone: 601-853-0415 Fax: 601-853-0515

Madison Community Care Center,

Licensee

Jena W Johnson, Administrator

Proprietary

Medicare/Medicaid Capacity: 120

Madison County Nursing Home 1421 A East Peace Street P.O. Box 488

Canton, Mississippi 39046

Phone: 662-855-5760 Fax: 662-855-5871

Madison County Nursing Home, Licensee

Daniel Logan, Administrator

Public Medicaid Capacity: 95

The Nichols Center 1308 Highway 51 North P.O. Drawer 720

Madison, Mississippi 39110

Phone: 601-853-4343 Fax: 601-853-9691

The Nicholas Center, Licensee Joseph Cokely, Administrator

Proprietary

Medicaid/Medicare

Capacity: 60

St. Catherine's Village-Siena Center

200 Dominican Drive

Madison, Mississippi 39110

Phone: 601-856-0100 Fax: 601-856-0109

Sister Dorothea Sondgeroth, Licensee

Cherie Polk, Administrator

Non-Profit

Non-Participating Capacity: 120

Marion County

The Grove Nursing Home 11 Pecan Drive Columbia, Mississippi 39429

Phone: 601-736-4747
Fax: 601-736-4073

J.R.S.M. Enterprises, Licensee Jack Bradshaw, Administrator

Proprietary Medicaid Capacity: 80

The Myrtles Nursing Center 1018 Alberta Avenue Columbia, Mississippi 39429

COTUMBIA, MISSISSIPPI 3942

Phone: 601-731-1745 Fax: 601-736-3886

The Myrtles Nursing Ctr, LLC, Licensee

Gail Whittington, Administrator

Proprietary Medicaid/Medicare Capacity: 98

Song Health & Rehab of Columbia

1506 North Main Street

Columbia, Mississippi 39429

Phone: 601-736-9557 Fax: 601-736-7523

Song Health & Rehab of Columbia,

Licensee

John McDaniel, Administrator

Proprietary Medicaid/Medicare Capacity: 119

Marshall County

Trinity Mission Health & Rehab of

Great Oaks

111 Chase Street

Byhalia, Mississippi 38611

Phone: 662-838-3670 Fax: 662-838-3740

Trinity Mission Health & Rehab of

Great Oaks, Licensee

Mary L. Peebles, Administrator

Proprietary

Medicaid/Medicare

Trinity Mission Health & Rehab of
Holly Springs
1315 Highway 4 East
Holly Springs, Mississippi 38635
Phone: 662-252-1141
Fax: 662-252-4836
Trinity Mission Health & Rehab,
Licensee
Darwin Martin, Administrator
Proprietary
Medicaid/Medicare
Capacity: 120

Monroe County

505 Jackson Street
P.O. Box 211
Aberdeen, Mississippi 39730
Phone: 662-369-6431
Fax: 662-369-6473
Care Center of Aberdeen, Ltd,
Licensee
Ricky Foster, Administrator
Proprietary
Medicaid/Medicare
Capacity: 120

Care Center of Aberdeen

Golden Living Center - Amory
1215 Earl Frye Drive
Amory, Mississippi 38821
Phone: 662-256-9344
Fax: 662-256-9991
GGNSC Amory, LLC, Licensee
Donna K. Ballard, Administrator
Public
Medicaid/Medicare
Capacity: 152

River Place Nursing Center
1126 Earl Frye Blvd.
Amory, Mississippi 38821
Phone: 662-257-9919
Fax: 662-257-9530
River Place Nursing Center, Licensee
Sherry Law, Administrator
Proprietary
Capacity: 60

Montgomery County

Winona Manor Nursing Home
627 Middleton Road
Winona, Mississippi 38967
Phone: 662-283-1260
Fax: 662-283-4704
Winona Manor Healthcare, Licensee
Mena Dethu, Administrator
Proprietary
Medicaid/Medicare
Capacity: 120

Neshoba County

Choctaw Residential Center
135 Hospital Circle
Philadelphia, Mississippi 39350
Phone: 601-656-2582
Fax: 601-656-0670
Mississippi Band of Choctaw Indians,
Licensee
Linda Nichols, Administrator
Proprietary
Medicaid
Capacity: 120

Hilltop Manor Nursing Home
101 Kirkland Street
Union, Mississippi 39365
Phone: 601-774-8233
Fax: 601-774-5177
Hilltop MS Healthcare Properties,
Licensee
Dewanda S. Page, Administrator
Proprietary
Medicaid/Medicare
Capacity: 60

Neshoba County Nursing Home 1001 Holland Avenue P.O. Box 648 Philadelphia, Mississippi 39350 Phone: 601-663-1200 Fax: 601-663-1497 Marvin Page, Licensee Robert W. Cole, Administrator Public Medicaid/Medicare Capacity: 148

Newton County

J. G. Alexander Nursing Center
25112 Highway 15
Union, Mississippi 39365
Phone: 601-774-5065
Fax: 601-774-5535
J. G. Alexander Nursing Center,
Licensee
Stephen Pace, Administrator
Non-profit
Medicaid/Medicare
Capacity: 60

Bedford Care Center of Newton 1009 South Main Street Newton, Mississippi 39345 Phone: 601-683-6601 Fax: 601-683-3081 Bedford Care Center of Newton, Licensee Tamella Busby, Administrator Proprietary Medicaid/Medicare Capacity: 120

Noxubee County

Noxubee County Nursing Home 606 North Jefferson Street P.O. Box 480 Macon, Mississippi 39341 Phone: 662-726-2097 Fax: 6620726-9588 James Gillespie, Licensee Danny H. McKay, Administrator Public Medicaid Capacity: 60

Oktibbeha County

The Carrington Nursing Center 307 Reed Road P.O. Box 908 Starkville, Mississippi 39759 Phone: 662-323-2202 Fax: 662-323-2414 Carrington LLC, Licensee Deborah G. White, Administrator Proprietary Medicaid/Medicare Capacity: 60

Starkville Manor Nursing Home
1001 Hospital Road
P.O. Box 1466
Starkville, Mississippi 39760
Phone: 662-323-6360
Fax: 662-323-4413
Starkville Manor Healthcare, Licensee
Lacey Vowell, Administrator
Proprietary
Medicaid/Medicare
Capacity: 119

Panola County

GoldenLiving Center - Batesville 154 Woodland Road Batesville, Mississippi 38606 Phone: 662-563-5636 Fax: 662-563-5815 Golden Ventures BHC, Licensee Charles Small, Administrator Proprietary Medicaid/Medicare Capacity: 130

Sardis Community Nursing Home
613 East Lee Street
Sardis, Mississippi 38666
Phone: 662-487-2720
Fax: 662-487-0040
Sardis Community Nursing Home, LLC,
Licensee
Brenda D. Riley, Administrator
Non-profit
Medicaid/Medicare
Capacity: 60

Pearl River County

Covenant Health & Rehab of Picayune

1620 Read Road

Picayune, Mississippi 39466

Phone: 601-798-1811 Fax: 601-798-2362

Covenant Health & Rehab of Picayune,

LP, Licensee

Keri H. Ladner, Administrator

Proprietary

Medicaid/Medicare

Capacity: 120

Pearl River County Nursing Home

305 West Moody Street

P.O. Box 392

Poplarville, Mississippi 39470

Phone: 601-795-4543 Fax: 601-795-4238

Harry S. Garrett, Licensee

Dorothy C. Bilbo, Administrator

Public Medicaid

Capacity: 126

Perry County

Perry County Nursing Center

206 Bay Avenue P.O. Box 1620

Richton, Mississippi 39476

Phone: 601-788-2490 Fax: 601-788-2499

Perry Community Care Center, Licensee

April Eppstein Powell, Administrator

Non-Profit

Medicaid/Medicare

Capacity: 60

Pike County

Camellia Estates

1714 White Street

McComb, Mississippi 39648

Phone: 601-250-0066

Fax: 601-250-0640

Pike Community Care Center, Licensee

Alvin L Johnson, Administrator

Non-Profit Capacity: 30 McComb Extended Care & Nursing Home

501 South Locust Street McComb, Mississippi 39648

Phone: 601-684-8111 Fax: 601-684-2881

McComb Extended Care, Licensee Kathy D. Hazelip, Administrator

Proprietary Medicaid/Medicare

Capacity: 145

McComb Nursing & Rehab Center

415 Marion Avenue

McComb, Mississippi, 39648

Phone: 601-684-8700 Fax: 601-249-2982

McComb Nursing & Rehab Center, LLC,

Licensee

Sandra Hall, Administrator

Proprietary

Medicaid/Medicare

Capacity: 140

Pontotoc County

Graceland Care Center of Pontotoc

278 Eight Street West

P.O. Box 547

Pontotoc, Mississippi

Phone: 662-489-6411 Fax: 662-489-8498

Pontotoc LTC, Licensee

Donna K. Stephens, Administrator

Proprietary

Medicaid/Medicare

Capacity: 60

Pontotoc Nursing Home

176 South Main Street

P.O. Box 790

Pontotoc, Mississippi 38863

Phone: 662-488-7640

Fax: 662-488-7675

Gerald Wages, Licensee

Fred B. Hood, Administrator

Non-Profit

Medicaid/Medicare

Sunshine Rest Home 1677 Highway 9 North

Pontotoc, Mississippi 38863

Phone: 662-489-1189 Fax: 662-489-6634

Sunshine Health Care, Licensee Michael Cunningham, Administrator

Proprietary

Medicaid/Medicare
Capacity: 60

Prentiss County

The Landmark Nursing & Rehab Center

100 Lauren Drive

Booneville, Mississippi 38829

Phone: 662-720-0972 Fax: 662-720-0977

Travis Childers, Licensee Barbara Hester, Administrator

Proprietary Capacity: 80

Longwood Community Living Center

200 Long Street P.O. Box 326

Booneville, Mississippi 38829

Phone: 662-728-6234 Fax: 662-728-6944

CLC of Booneville, Licensee Teresa W. Davis, Administrator

Proprietary

Medicaid/Medicare

Capacity: 64

Quitman County

Quitman County Nursing Home

350 Getwell Drive

Marks, Mississippi 38646

Phone: 662-326-3690 Fax: 662-326-2717

Quitman County Nursing Home, Licensee

Ronald Warrington, Administrator

Proprietary Medicaid

Capacity: 60

Rankin County

Brandon Court Nursing Home

100 Burhman Road

Brandon, Mississippi 39042

Phone: 601-664-2259 Fax: 601-664-2270

Rankin Community Care Center, Licensee

Anita Harrison, Administrator

Non-Profit

Medicaid/Medicare

Capacity: 100

Brandon Nursing & Rehab Center

355 Crossgates Boulevard

Brandon, Mississippi 39042

Phone: 601-825-3192

Fax: 601-825-6398

Brandon Nursing & Rehab Center,

Licensee

Tony Wehunt, Administrator

Proprietary

Medicaid/Medicare

Capacity: 230

Briar Hill Rest Home

1201 Gunter Road

Florence, Mississippi 39073

Phone: 601-939-6371 Fax: 601-939-6228

Briar Hill Rest Home, Licensee

Lisha Woodard, Administrator

Proprietary

Medicaid/Medicare

Capacity: 60

Jaquith Nursing Home - Adams Inn

3550 Highway 468 West

P.O. Box 207

Building 31 & 48

Whitfield, Mississippi 39193

Phone: 601-351-8246

Fax: 601-351-8243

James G. Chastain, Licensee

Malcolm Pinion, Administrator

Public

Medicaid

Jaquith Nursing Home -Jaquith Inn 3550 Highway 468 West P.O. Box 207 Building 78 & 69 Whitfield, Mississippi 39193 Phone: 601-351-8220 Fax: 601-351-8243 James G. Chastain, Licensee Steve McDonald, Administrator Non-Profit Medicaid Capacity: 87

Jaquith Nursing Home - Jefferson Inn 3550 Highway 468 West P.O. Box 207 Building 29 & 33 Whitfield, Mississippi 39193 Phone: 601-351-8275 Fax: 601-351-8243 James G. Chastain, Licensee Lee Varner, Administrator Non-Profit Medicaid Capacity: 86

Jaquith Nursing Home - Madison Inn 3550 Highway 468 West P.O. Box 207 Building 28 & 34 Whitfield, Mississippi 39193 Phone: 601-351-8151 Fax: 601-351-8243 James G. Chastain, Licensee John Keith Grubbs, Administrator Non-Profit Medicaid Capacity: 85

Jaquith Nursing Home - Monroe Inn 3550 Highway 468 West P.O. Box 207
Building 40 & 41
Whitfield, Mississippi 39193
Phone: 601-351-8103
Fax: 601-351-8135
James G. Chastain, Licensee
Jim Dedeaux, Administrator
Non-Profit
Medicaid
Capacity: 88

Methodist Specialty Care Center
One Layfair Drive, Suite 500
Flowood, Mississippi 39232
Phone: 601-420-7760
Fax: 601-420-7770
Miss. Methodist Hospital Rehab Center,
Licensee
Jan Robertson, Administrator
Non-Profit
Medicaid
Capacity: 60

Wisteria Gardens
5420 Highway 80 East
Pearl, Mississippi 39208
Phone: 601-988-6800
Fax: 601-988-6801
Wisteria Gardens, LLC, Licensee
William David Hill, Administrator
Proprietary
Non-participating
Capacity: 52

Scott County

S. E. Lackey Convalescent Home 266 First Avenue Forest, Mississippi 39074 Phone: 601-469-3951 Fax: 601-469-3681 Joseph S. McNulty, III, Licensee Donna G. Riser, Administrator Non-Profit Non-Participating Capacity: 20

Mississippi Care Center of Morton 96 Old Highway 80 East Morton, Mississippi 39117 Phone: 601-732-6361 Fax: 601-732-2220 Scott County Long Term Care, Licensee Betty J. McCurdy, Administrator Proprietary Medicaid/Medicare Capacity: 120

Sharkey County

Heritage Manor of Rolling Fork
431 West Race Street
P.O. Box 279
Rolling Fork, Mississippi 39159
Phone: 662-873-6218
Fax: 662-873-6041
Rolling Fork Health Care, Licensee
Eva H. Pickle, Administrator
Non-profit
Medicaid/Medicare
Capacity: 54

Simpson County

Bedford Care Center of Mendenhall 925 West Mangum Avenue Mendenhall, Mississippi 39114 Phone: 601-847-1311 Fax: 601-847-0857 Bedford Care Center of Mendenhall, LLC, Licensee Carolyn Davis, Administrator Proprietary Medicaid/Medicare Capacity: 60

Hillcrest Nursing Center
1401 First Avenue, N.E.
Magee, Mississippi 39111
Phone: 601-849-0384
Fax: 601-849-9327
Hillcrest Nursing Center, Licensee
Ray Jones, Administrator
Proprietary
Medicaid/Medicare
Capacity: 120

Smith County

Rolling Acres Retirement Center
309 Magnolia Drive
P.O. Box 128
Raleigh, Mississippi 39153
Phone: 601-782-4244
Fax: 601-782-9616
Rolling Acres Retirement Center,
Licensee
Cleta Mullins, Administrator
Proprietary
Medicaid
Capacity: 121

Stone County

Azalea Gardens Nursing Center 530 Hall Street Wiggins, Mississippi 39577 Phone: 601-928-5281 Fax: 601-928-9090 H.C. Cain, Licensee Betty Hinton, Administrator Proprietary Medicaid/Medicare Capacity: 149

Stone County Nursing & Rehab Center
1436 East Central Avenue
Wiggins, Mississippi 39577
Phone: 601-928-1889
Fax: 601-928-2335
Stone County Nursing & Rehab Center,
Licensee
Beth Gruzinskas, Administrator
Proprietary
Medicaid/Medicare
Capacity: 59

Sunflower County

Liberty Health & Rehab of Indianola 401 Highway 82 West Indianola, Mississippi 38751 Phone: 662-887-2682 Fax: 662-887-3817 Liberty Health & Rehab, Licensee Kenneth Smith, Administrator Proprietary Medicaid/Medicare

Capacity: 75

Ruleville Nursing & Rehab Center

800 Stansel Drive

P.O. Box 368

Ruleville, Mississippi 38771

Phone: 662-756-4361 Fax: 662-756-2788

Ruleville Nursing & Rehab Center,

Licensee

Tina Alexander, Administrator

Proprietary

Medicaid/Medicare

Capacity: 109

Walter B. Crook Nursing Facility

840 North Oak Avenue

P.O. Box 369

Ruleville, Mississippi 38771

Phone: 662-756-2711 Fax: 662-756-4114 H.T. Miller, Licensee

Bonnie Hatten Thornton, Administrator

Public

Medicaid/Medicare

Capacity: 60

Tallahatchie County

Tallahatchie General Hospital

Extended Care Facility

201 South Market Street

P.O. Box 230

Charleston, Mississippi 38921

Phone: 662-647-5535 Fax: 662-647-3677

Tallahatchie General Hospital,

Licensee

Bobby J. Brunson, Jr., Administrator

Public Medicaid Capacity: 98

Increased from 68 beds 12/01/09

Tate County

Senatobia Convalescent Center

402 Getwell Drive

Senatobia, Mississippi 38668

Phone: 662-562-5664 Fax: 662-562-0054 SCC, Inc., Licensee

Thomas Hand, Administrator

Proprietary

Medicaid/Medicare Capacity: 120

Tippah County

GoldenLiving Center - Ripley

101 Cunningham Street

Ripley, Mississippi 38663

Phone: 662-837-3011

Fax: 662-837-0230

GLC - Ripley, Licensee

Slymece L. Bennett, Administrator

Proprietary

Medicaid/Medicare

Capacity: 140

Rest Haven Nursing Home

103 Cunningham Drive

Ripley, Mississippi 38663

Phone: 662-837-3062

Fax: 662-837-1395

Rest Haven Health & Rehab, Licensee

Aileen Holt, Administrator

Proprietary

Medicaid/Medicare

Capacity: 60

Tippah County Nursing Home

1005 City Avenue North

P.O. Box 499

Ripley, Mississippi 38663

Phone: 662-837-9221

Fax: 662-837-2110

Dr. Norris Howell, Licensee Mike Bass, Administrator

MIKE Bass, Administra

Non-Profit

Medicaid/Medicare

Tishomingo County

Tishomingo Community Care Center
230 Khaki Street
Iuka, Mississippi 38852
Phone: 662-423-9112
Fax: 662-423-9121
Tishomingo Community Care Center,
Licensee
Debra C. Estes, Administrator
Non-Profit
Medicaid/Medicare
Capacity: 105

Tishomingo Community Living Center 1410 West Quitman Street P.O. Box 562
Iuka, Mississippi 38852
Phone: 662-423-3422
Fax: 662-423-5259
CLC of Iuka, Licensee
Pamela Bates, Administrator
Proprietary
Medicaid/Medicare
Capacity: 73

Tunica County

Tunica Nursing Home
1024 Highway 61 South
Tunica, Mississippi 38676
Phone: 662-363-3164
Fax: 662-363-4191
Tunica Nursing Home, Licensee
Barbara Lenard, Administrator
Proprietary
Medicaid
Capacity: 60

Union County

Graceland Care Center of New Albany 118 South Glenfield Road New Albany, Mississippi 38652 Phone 662-534-9506 Fax: 662-534-2407 Union LTC, Licensee Karen L. Clayton, Administrator Proprietary Medicaid/Medicare Capacity: 120 Union County Health & Rehab
1111 Bratton Road
New Albany, Mississippi 38652
Phone: 662-539-0502
Fax: 662-539-0602
Union County Health & Rehab Ctr,
 Inc., Licensee
Carolyn Wilson, Adminstrator
Proprietary
Medicare/Medicaid
Capacity: 60

Walthall County

Billdora Senior Care
314 Enoch Street
Tylertown, Mississippi 39667
Phone: 601-876-2173
Fax: 601-876-6776
Billdora Senior Care, Licensee
Jay Massey, Administrator
Proprietary
Medicaid/Medicare
Capacity: 77

Golden Living Center - Tylertown 200 Medical Circle
P.O. Box 112
Tylertown, Mississippi 39667
Phone: 601-876-2107
Fax: 601-876-5990
GGNSC Tylertown, Licensee
Gayle Bullock, Administrator
Proprietary
Medicaid/Medicare
Capacity: 60

Warren County

Covenant Health & Rehab of Vicksburg 2850 Porters Chapel Road Vicksburg, Mississippi 39180 Phone: 601-638-9211 Fax: 601-636-4986 Covenant Health & Rehab of Vicksburg, Licensee Greg Garvin, Administrator Proprietary Medicaid/Medicare Capacity: 120

Heritage House Nursing Center

3103 Wisconsin Avenue

P.O. Box 820485

Vicksburg, Mississippi 39180

Phone: 601-638-1514 Fax: 601-638-8738

Community Care Center of Vicksburg,

Licensee

Melissa Channel, Administrator

Proprietary

Medicaid/Medicare

Capacity: 60

Shady Lawn Nursing Home 60 Shady Lawn Place

Vicksburg, Mississippi 39180

Phone: 601-636-1448 Fax: 601-636-8811

Shady Lawn Nursing Center, Licensee

Lisha Woodard, Administrator

Proprietary

Medicaid/Medicare
Capacity: 100

Vicksburg Convalescent Home

1708 Cherry Street

Vicksburg, Mississippi 39180

Phone: 601-638-3632 Fax: 601-638-3998

Vicksburg Convalescent Home, Licensee

Amy U. Brown, Administrator

Proprietary

Medicaid/Medicare Capacity: 100

Washington County

Arnold Avenue Nursing Home

402 Arnold Avenue

Greenville, Mississippi 38701

Phone: 662-332-0318 Fax: 662-335-7892

Magnolia Healthcare, Licensee

Diane Kelly, Administrator

Non-Profit

Medicaid/Medicare

Capacity: 60

Autumn Leaves Nursing Home 570 North Solomon Street Greenville, Mississippi 38701

Phone: 662-335-5863 Fax: 662-335-5874

Magnolia Healthcare, Inc, Licensee Earnestine Griffin, Administrator

Non-profit

Medicaid/Medicare

Capacity: 60

Legacy Manor Nursing & Rehab Center 1935 North Theobald Street Extended

Greenville, Mississippi 38703

Phone: 662-334-4501 Fax: 662-335-4989

American Legacy Property, Licensee

Mack Gorton, Jr, Administrator

Proprietary

Medicaid/Medicare

Capacity: 60

Mississippi Care Center of Greenville

1221 East Union Street

Greenville, Mississippi 38703

Phone: 662-335-5811 Fax: 662-332-2551

Washington County LTC, Inc., Licensee

Tessa Cooper, Administrator

Proprietary

Medicaid/Medicare

Capacity: 116

Washington Care Center 1920 Lisa Drive Ext.

Greenville, Mississippi 38703

Phone: 662-335-2897 Fax: 662-335-2130

Mid Delta Properties, Licensee

Myra Joy Lehman, Administrator

Proprietary Capacity: 60

Wayne County

Pine View Health Care Center 1304 Walnut Street Waynesboro, Mississippi 39367 Phone: 601-735-9025 Fax: 601-735-0813 HUD Pineview, Licensee Joan B. Stanford, Administrator Proprietary Medicaid/Medicare Capacity: 90

Webster County

Golden Living Center - Eupora 156 E Walnut Avenue Eupora, Mississippi 39744 Phone: 662-258-8293 Fax: 662-258-2345 GGNSC Eupora, Licensee Gerald Gary, Administrator Proprietary Medicaid/Medicare Capacity: 119

Webster Health Services 70 Medical Plaza Eupora, Mississippi 39744 Phone: 662-258-6221 Fax: 662-258-9291 John Heer, Licensee Bob Jones, Administrator Non-Profit Medicaid

Capacity: 36

Wilkinson County

Wilkinson County Nursing Center 166 South Lafayette Street P.O. Box 310 Centreville, Mississippi 39631 Phone: 601-645-5253 Fax: 601-645-6389 Winston County Nursing Center, LLC, Licensee Beverly Donaldson, Administrator Proprietary Medicaid/Medicare Capacity: 105

Winston County

Louisville Healthcare 543 East Main Street P.O. Box 542 Louisville, Mississippi 39339 Phone: 662-773-8047 Fax: 662-773-2530 Louisville Healthcare, LLC, Licensee T'Mara S. Bigger, Administrator Proprietary Medicaid/Medicare Capacity: 60

Winston County Nursing Home 562 East Main Street Louisville, Mississippi 39339 Phone: 662-773-6211 Fax: 662-773-6223 Allen Watts, Licensee W. Dale Saulters, Administrator Non-profit Medicaid/Medicare Capacity: 120

Yalobusha County

Yalobusha County Nursing Home 630 South Main Street P.O. Box 728 Water Valley, Mississippi 38965 Phone: 662-473-1411 Fax: 662-473-4922 Linda Ingram, Licensee Terry Varner, Administrator Public Medicaid Capacity: 120

Yazoo County

Martha Coker Greenhouse Homes
(Martha Coker Convalescent Home)
2041 Grand Avenue
Yazoo City, Mississippi 39194
Phone: 662-746-4621
Fax: 662-746-5709
Martha Coker Home, Licensee
Julie M. Hoffman, Administrator
Non-Profit
Non-Participating
Capacity: 60

Increased from 41 beds 4/03/09
Oasis Health & Rehab of Yazoo City

925 Calhoun Avenue Yazoo City, Mississippi 39194

Phone: 662-746-7770 Fax: 662-746-4185

Oasis Health & Rehab of Yazoo City,

Licensee

Andrew S. Overholser, Administrator

Proprietary Medicaid/Medicare

Licensed ICF/MRs

Coahoma County

Delta Manor ICF/MR
701 Highway 322 West
Clarksdale, Mississippi 38614
Phone: 662-627-2212
Fax: 662-627-1727
Thomas D. Scott, Licensee
Linda M. Brady, Administrator
Proprietary
Medicaid

Harrison County

Capacity: 132

South Mississippi Regional Center 1170 West Railroad Street Long Beach, Mississippi 39560 Phone: 228-868-2923 Fax: 228-865-9364 Edwin G. LeGrand, III, Licensee Dorothy R. McEwen, Administrator Public Medicaid Capacity: 240 Decreased from 260

Jones County

Clover Circle ICF/MR
Ellisville State School
1101 Highway 11 South
Ellisville, Mississippi 39437
Phone: 601-477-9384, Ext. 294
Fax: 601-477-5694
Edwin G. LeGrand, III, Licensee
Mark Martionlich, Administrator
Public
Medicaid
Capacity: 197

Paul D. Cotton ICF/MR
Ellisville State School
1101 Highway 11 South
Ellisville, Mississippi 39437
Phone: 601-477-9384
Fax: 601-477-5694
Edwin G. LeGrand, III, Licensee
Rhonda Hicks, PhD, Administrator
Public
Medicaid
Capacity: 94

Hillside ICF/MR
Ellisville State School
1101 Highway 11 South
Ellisville, Mississippi 39437
Phone: 601-477-9384
Fax: 601-477-5694
Edwin C. LeGrand, III, Licensee
Eric Caples, Administrator
Public
Medicaid
Capacity: 138

Pecan Grove ICF/MR
Ellisville State School
1101 Highway 11 South
Ellisville, Mississippi 39437
Phone: 601-477-9384
Fax: 601-477-5694
Edwin C. LeGrand, III, Licensee
Amy Furr, Administrator
Public
Medicaid
Capacity: 283

Lafayette County

Woodlane ICF/MR
North Mississippi Regional Center
967 Regional Center Drive
Oxford, Mississippi 38655
Phone: 662-234-1476
Fax: 662-234-1699
Edwin C. LeGrand, III, Licensee
Sandy A Rogers, Ph.D.,
Administrator
Public
Medicaid
Capacity: 491

Lincoln County

Lincoln Residential Center 524 Brookman Drive Brookhaven, Mississippi 39601

Phone: 601-835-1884
Fax: 601-833-0430
Thomas Scott, Licensee
Charlyn Stafford Beeson,
Administrator

Administrate Proprietary Medicaid

Capacity: 140

Madison County

Canton Manor 1145 East Tisdale Avenue Canton, Mississippi 39046

Phone: 662-859-6712 Fax: 662-859-2355

Thomas D. Scott, Licensee Albertha Miller, Administrator

Proprietary Medicaid

Capacity: 132

Son Valley 461 Goodloe Road

Canton, Mississippi 39049

Phone: 601-859-2100 Fax: 601-859-2105

Baptist Homes, Licensee

William F. McCormack, Administrator

Non-Profit Medicaid Capacity: 20

Oktibbeha County

Rolling Hills Development Center 200 Womack Road

Starkville, Mississippi 39759

Phone: 662-323-9183 Fax: 662-323-1089

Thomas D. Scott, Licensee Chuck Prestwood, Administrator

Proprietary

Capacity: 140

Medicaid

Rankin County

Hudspeth Regional Center Highway 475 South

P.O. Box 127-B

Whitfield, Mississippi 39193

Phone: 601-664-6000 Fax: 601-664-6304

Edwin C. LeGrand, III, Licensee

John P. Lipscomb, Ph.D., Administrator

Public Medicaid Capacity: 415

Simpson County

Millcreek, ICF/MR

900 First Avenue, Northeast Magee, Mississippi 39111

Phone: 601-849-4221 Fax: 601-849-5646

Kevin P. Sheehan, Licensee

Margaret F. Stept, Administrator

Proprietary Medicaid

Capacity: 125

W. L. Jaquith ICF/MR

Boswell Regional Center

1049 Highway 149 P.O. Box 128

Magee, Mississippi 39111

Phone: 601-867-5000 Fax: 601-867-5280

Edwin C. LeGrand, III, Licensee Cindy Womack, Administrator

Public Medicaid

Licensed Psychiatric Residential Facilities

DeSoto County

Parkwood Behavioral Health System
8135 Goodman Road
Olive Branch, Mississippi 38654
Phone: 662-895-4900
Fax: 662-895-4403
Parkwood Behavioral Health System,
Licensee
Kurt A. Issacson, Administrator
Proprietary

Capacity: 40

Medicaid

Harrison County

Specialized Treatment Facility 14426 James Bond Road Gulfport, Mississippi 39503 Phone: 228-328-6000 Fax: 228-328-6035 Anastasia G. Miller, Licensee & Administrator Public

Capacity: 48

Hinds County

Cares Center
402 Wesley Avenue
Jackson, Mississippi 39202
Phone: 601-352-7784
Fax: 601-355-3703
Carol Biedenharn, Licensee
Shea Hutchins, Administrator
Non-profit
Capacity: 60

Lauderdale County

The Crossings
5000 Highway 39 North
Meridian, Mississippi 39301
Phone: 601-483-5452
Fax: 601-581-9944
PSI Crossings, LLC, Licensee
Stacy Rae Andreacchio, Administrator
Proprietary
Capaciaty: 60

Pontotoc County

Millcreek of Pontotoc 1814 Highway 15 North P.O. Box 619 Pontotoc, Mississippi 38863 Phone: 662-488-8878 Fax: 662-488-8767 Kevin Sheehan, Licensee Shane Robbins, Administrator Proprietary Medicaid Capacity: 51

Simpson County

Millcreek Psychiatric Residential
Treatment Facility
900 First Avenue, Northeast
P.O. Box 1160
Magee, Mississippi 39111
Phone: 601-849-4221
Fax: 601-849-5646
Kevin P. Sheehan, Licensee
Margaret F. Stept, Administrator
Proprietary
Medicaid
Capacity: 57

Winston County

Diamond Grove Center

2311 Highway 15 South
P.O. Box 848
Louisville, Mississippi 39339
Phone: 601-779-0119
Fax: 601-779-0126
Diamond Grove Center, Licensee
Patrick R. Swoopes, Administrator
Proprietary
Capacity: 30

Licensed Personal Care Homes

Adams County

Arnold's Personal Care Home
722 North Rankin Street
Natchez, Mississippi 39120
Phone: 601-442-7519
Fax: 601-442-6715
Rebecca N. Foreman, Licensee &
Administrator
Proprietary
Capacity: 14

Magnolia House
311 Highland Boulevard
Natchez, Mississippi 39120
Phone: 601-446-5097
Fax: 601-442-5930
Sentry Care, Licensee
Lisa Welsh, Administrator
Proprietary
Capacity: 46

Alcorn County

Country Cottage Assisted Living 3002 North Polk Street Corinth, Mississippi 38834 Phone: 662-287-7811 Wade C. White, Licensee April Davis, Administrator Proprietary Capacity: 29

Dogwood of Corinth
1101 Levee Road
Corinth, Mississippi 38834
Phone: 662-286-7021
Fax: 662-286-7074
DuJuana Frazier Thompson, Licensee
Tamara L. Hartnell, Administrator
Proprietary
Capacity: 40

Attala County

Atwood Personal Care Home #1
406 North Jackson Street
Kosciusko, Mississippi 39090
Phone: 662-289-2790
Fax: 662-289-3334
Atwood Personal Care Home, Inc,
Licensee
Mark P Atwood, Administrator
Proprietary
Capacity: 9

Atwood Personal Care Home #2
328 Goodman Street
Kosciusko, Mississippi 39090
Phone: 662-289-2547
Fax: 662-289-3334
Atwood Personal Care Home, Inc,
Licensee
Mark P. Atwood, Administrator
Proprietary
Capacity: 31

Benton County

Cedarbrook Personal Care Home 1150 Gray Academy Road P.O. Box 116 Ashland, Mississippi 38603 Phone: 662-224-3323 Fax: 662-224-9174 Cedarbrook, Licensee Proprietary Capacity: 24

Bolivar County

Cleveland Personal Care Home 800 Third Street Cleveland, Mississippi 38732 Phone: 662-846-6160 Fax: 662-846-6164 Cleveland Personal Care Home Residential Living, Licensee Kim Lester, Administrator Proprietary Capacity: 95 Assisted Living Indywood Estate Personal Care Home

218 Ronaldman Road

Cleveland, Mississippi 38732

Phone: 662-843-7885 Fax: 662-843-7985

Indywood Estate, Licensee

Shirley Edmondson, Administrator

Proprietary Capacity: 38

Lawson Personal Care Home

407 Old Highway 61

Shaw, Mississippi 38773

Phone: 662-754-3278 Fax: 662-754-3807

Helen F. Lawson, Licensee &

Administrator

Proprietary Capacity: 13

Calhoun County

Bruce Community Living Center

176 Highway 9 North

P.O. Box 1280

Bruce, Mississippi 38915

Phone: 662-412-5100

Fax: 662-412-5122

CLC of Bruce, Licensee

Gerald Gary, Administrator

Public Leased Capacity: 20

Assisted Living

Chickasaw County

FernBrooke Personal Care Home

127 Country Road 31

Houston, Mississippi 38851

Phone: 662-456-9400

Fax: 662-628-4018

FernBrook Healthcare, LLC, Licensee

Joann Cunningham, Administrator

Proprietary

Capacity: 18

Increased from 24 beds 4/01/09

Choctaw County

Brooklyn Hall Personal Care Home

23283 Highway 15 South

Mathiston, Mississippi 39752

Phone: 662-263-8001 Fax: 662-263-8002

Lynn McClelland, Licensee &

Administrator Proprietary

Capacity: 14

capacity. II

Clarke County

Golden Meadow Specialty Care

4043 Country Road 110

Shubuta, Mississippi 39360

Phone: 601-735-4806

Fax: 601-776-5247

Stan Trigg, Licensee & Administrator

Proprietary

Capacity: 15

Wisteria Manor Personal Care Home

421 CR 280

Shubuta, Mississippi 39360

Phone: 601-776-0426

Fax: 601-776-5711

Rosemary H. Gipson, Administrator

Non-profit

Capacity: 15

Licensed 1/06/09

Clay County

Waverly Care Home

315 West Broad Street

P.O. Box 797

West Point, Mississippi 39773

Phone: 662-494-0074

Fax: 662-494-7189

Robin B. Foster, Licensee &

Administrator

Proprietary

Coahoma County

Flowers Glen Personal Care 1251 Lee Drive Clarksdale, Mississippi 38614

Phone: 662-627-2222 Fax: 662-627-1703

United Methodist Senior Services,

Licensee

Mary M. Chrestman, Administrator

Non-profit Capacity: 36

Copiah County

The Oliver House 2008 Highway 51 South Crystal Springs, Mississippi 39601 Phone: 601-643-0095

Fax: 601-823-6652

Patricia Jenkins, Licensee &

Administrator

Proprietary Capacity: 12

Re-opened 5/27/09

Covington County

Covington Ridge Retirement Personal Care Home

100 Covington Ridge Place #30 Collins, Mississippi 39428

Phone: 601-765-1100 Fax: 601-765-6133

Kevin Cooksey, Licensee Melinda Lott, Administrator

Proprietary Capacity: 36

DeSoto County

Hermitage Gardens of Southaven 108 Clarington Drive

Southaven, Mississippi 38671

Phone: 662-349-9043 Fax: 662-349-7053

Five Star Quality Care, Licensee

Laura Hicks, Administrator

Proprietary Capacity: 65

Assisted Living/Alzehimer's

Life Point Village Assisted Living

2782 Starlanding Road East Southaven, Mississippi 38672

Phone: 662-429-7672 Fax: 662-429-1647

LPV Southaven, Licensee Rebecca Kellick, Licensee

Proprietary Capacity: 78

Olive Grove Terrace 9684 Goodman Road

Olive Branch, Mississippi 38654

Phone: 662-895-7609 Fax: 662-895-3501

Marsha Tucker, Administrator

Capacity: 50

Wesley Meadows Retirement Community

1325 McIngvale Road

P.O. Box 487

Hernando, Mississippi 38632

Phone: 662-429-2070 Fax: 662-429-2496

Wesley Meadows Retirement Community,

Licensee

Marian Norwood, Administrator

Non-Profit Capacity: 35 Assisted Living

Increased from 30 beds to 35

Forrest County

Country Comfort Personal Care Home

330 Pop Runnels Road Petal, Mississippi 39465

Phone: 601-545-7603 Fax: 601-544-0136

Jo Ann Rushing, Licensee &

Administrator Proprietary

Emeritus at Forest Park
(Loyalton of Hattiesburg)

103 Fox Chase Drive
Hattiesbsurg, Mississippi 39402
Phone: 601-271-2177
Fax: 601-271-2411
Emeritus at Forest Park, Licensee
Stephen Hall, Administrator

Proprietary Capacity: 90 Assisted Living

Emeritus at Pine Meadow (Pine Meadow Alzheimer Special Care Center)

107 Fox Chase Drive Hattiesburg, Mississippi 39402

Phone: 601-271-8480 Fax: 601-271-2510

Emeritus at Pine Meadow, Licensee

Stephen Hall, Administrator

Proprietary
Capacity: 56
Assisted Living/ Alzheimer's

Hartford Place Personal Care 705 Hall Avenue Hattiesburg, Mississippi 39401 Phone: 601-545-8333 Fax: 601-545-8399 Jack C. Cooley, II, Licensee Lisa Cooley, Administrator

Proprietary Capacity: 20

George County

Smith Manor 15255 Highway 613 Lucedale, Mississippi 39452

Phone: 601-947-7796

Amy Bounds, Licensee & Administrator

Proprietary Capacity: 14 Sparrow Hills 4285 Beaver Dam Road Lucedale, Mississippi 39452

Phone: 601-947-6586 Fax: 601-766-9106

Nancy Hilburn, RN, Administrator

Proprietary Capacity: 10

Grenada County

Graceland of Grenada
1855 Hill Drive
Grenada, Mississippi 38901
Phone: 662-226-8556
Fax: 662-229-0556
Providence of PCC of Grenada, Licensee
Debbie Mitchell, Administrator
Proprietary
Capacity: 38

Hancock County

Dunbar Village Courtyard
725 Dunbar Avenue
Bay St Louis, Mississippi 39520
Phone: 228-466-3099
Fax: 228-466-3997
Dunbar Village Courtyard, Licensee
David Miller, Administrator
Proprietary
Capacity: 10

Woodland Village Nursing Center
Personal Care Home
5427 Gex Road
Diamondhead, Mississippi 39525
Phone: 228-255-4832
Fax: 228-255-4833
Woodland Village Nursing Center,
Licensee
James T. Williams, Administrator
Proprietary
Capacity: 2

Harrison County

Chapman Oaks
210 Roberts Street
Long Beach, Mississippi 39560
Phone: 228-868-7199
Fax: 228-868-9769
Chapman Oaks, Licensee
Brenda Chapman, Administrator
Proprietary
Capacity: 15

Greenbriar Personal Care
4387 West Gay Road
D'Iberville, Mississippi 39540
Phone: 228-392-8484
Fax: 228-392-6262
H. Conner Cain, Licensee
Shelia Bachtel, Administrator
Proprietary

Lakeview Nursing Center 16411 Robinson Road Gulfport, Mississippi 39503 Phone: 228-831-3001 Fax: 228-831-0408 Brian Cain, Licensee

Diane Carpenter, Administrator

Proprietary Capacity: 10

Capacity: 34

Capacity: 6

Lemoyne Place Assisted Living 14306 Lemoyne Blvd Biloxi, Mississippi 39532 Phone: 228-396-1998 Fax: 228-396-2907 Seniors on the Go, Licensee Melinda Smith, Administrator Proprietary

Loyalton of Biloxi
2120 Enterprise Drive
Biloxi, Mississippi 39531
Phone: 228-388-0946
Fax: 228-388-8951
Daniel R. Baty, Licensee
Gary Barton, Interim Administrator
Proprietary
Capacity: 105
Assisted Living

Shepherd House 9405 Tucker Road Biloxi, Mississippi 39532 Phone: 228-818-5294 Janice Johnson, Licensee & Administrator Proprietary Capacity: 9

Hinds County

Alpha & Omega Personal Care Home 131 South Prentiss Street Jackson, Mississippi 39203 Phone: 601-354-0783 Arthur Brown, Licensee April McAllister Beaspm, Administrator Non-Profit Capacity: 13

Autumn Light
1458 Moncure Marble Road
Terry, Mississippi 39170
Phone: 601-878-9684
Autumn Light Care Home, Licensee
Jerome Talbert, Administrator
Non-Profit
Capacity: 23

Central Mississippi Personal Care Home 915 Hunt Street
P.O. Box 3301
Jackson, Mississippi 39203
Phone: 601-355-8076
Fax: 601-969-9794
Robert E. Ward, Licensee
Alisa Q. Brown, Administrator
Proprietary
Capacity: 13

Community Welfare & Health Center
1208 Wiggins Street
Jackson, Mississippi 39203
Phone: 601-352-4721
Jimmy C. Robinson, Licensee
Daisy Shannon, Administrator
Non-Profit
Capacity: 14

Eldercare Personal Care Home 232 Moss Avenue Jackson, Mississippi 39209 Phone: 601-969-2273 Donyale Robbins, Licensee &

Administrator Non-Profit

Non-Profit Capacity: 11

Emeritus at Trace Point
(Trace Point Assisted Living)
501 East Northside Drive
Clinton, Mississippi 39056
Phone: 601-926-1224
Fax: 601-926-2070

Trace Point Assisted Living, Licensee Gregory Ward, Administrator

Proprietary Capacity: 88

Capacity: 11

Erie Street Personal Care Home 606 Erie Street Jackson, Mississippi 39203 Phone: 601-354-9186 Teresa Warner, Licensee & Administrator Non-Profit

Gena's Four Season's Personal Care
Home & Assisted Living
103 Jackson Street
Edwards, Mississippi 39066
Phone: 601-852-9300
Fax: 601-852-9303
Diane Wheaton, Licensee &

Administrator Capacity: 8

Genesis Personal Care
(Hope Personal Care Home)
2227 Old Vicksburg Road
Clinton, Mississippi 39056
Phone: 601-925-1348
Fax: 601-924-2212
Zebbie Williams, Licensee &
Administrator
Proprietary
Capacity: 17
Decreased from 18 beds

Izora's Personal Care Home 430 Earle Street Jackson, Mississippi 39203

Phone: 601-940-9453

Eula Warner, Licensee & Administrator

Non-Profit Capacity: 12

Love & Gracious Personal Care Home 1625 Westhaven Blvd. Jackson, Mississippi 39209 Phone: 601-487-8875

Phone: 601-487-8875 Fax: 601-926-1240

Dora Hair-Jones, Licensee

Kenya R. McMullin, Administrator

Proprietary Capacity: 11

Increased from 5 beds

McAllister's Personal Care Home 425 Earle Street Jackson, Mississippi 39203 Phone: 601-352-4271 Arthur Brown, Licensee April McAllister-Beason, Administrator Non-Profit

Non-Profit
Capacity: 12

Increased from 11 beds

Myles Retreat Home for the Golden Age 5911 Holmes Circle
Jackson, Mississippi 39213
Phone: 601-956-4185
Fax: 601-956-4314
Myles Retreat Home for the Golden Age,
Licensee
Bennie M. Johnson, Administrator
Proprietary
Capacity: 43

North Grove Personal Care Home 641 Flag Chapel Road Jackson, Mississippi 39209 Phone: 601-922-2008 Fax: 601-922-2718 North Grove Assisted Living, Licensee Audrey B. Wiley, Administrator Non-Profit Capacity: 34

Capacity: 34
Assisted Living

Parker's Personal Care Home 532 Earle Street Jackson, Mississippi 39203 Phone: 601-355-2030 Ruby T. Parker, Licensee & Administrator Non-Profit Capacity: 16

Pope Personal Care Home
4314 Sunset Drive
Jackson, Mississippi 39213
Phone: 601-982-4012
Chetossa Ann Pope, Licensee &
Administrator
Proprietary
Capacity: 5

Riggs Manor Retirement Community 2300 Seven Springs Road Raymond, Mississippi 39154 Phone: 601-857-5011 Fax: 601-855-8455 Stephen McAlilly, Licensee Kay Higginbotham, Administrator Non-Profit Capacity: 56 Assisted Living

St. David's Personal Care Home 714 Rose Street Jackson, Mississippi 39203 Phone: 601-559-5225 Joyce Morgan, Licensee & Administrator Non-Profit Capacity: 8

T S Personal Care Home 3651 Mosley Avenue Jackson, Mississippi 39206 Phone: 601-366-6484 T S Personal Care Home, Licensee Mary E. Tillman, Administrator Non-profit Capacity: 10 Vicker's House of Hope 3822 Eddy Street Jackson, Mississippi 39212 Phone: 601-966-0134 Vicki Ward, Administrator & Licensee Non-profit Capacity: 5 Licensed 3/02/09

Holmes County

Miss Bernice's House
50 Patton Place
Lexington, Mississippi 39095
Phone: 662-834-3344
Fax: 662-834-3314
Zelpha M. Whatley, Licensee &
Administrator
Non-Profit
Capacity: 16

Itawamba County

Countrywood Plantation Assisted Living 145 Watson Drive Mantachie, Mississippi 38855 Phone: 662-282-7808 Fax: 662-282-7738 Jimmy Young, Licensee Rachael Leathers, Administrator Proprietary Capacity: 46

Daniel Assisted Living 804 South Adams Street Fulton, Mississippi 38843 Phone: 662-862-2465 Fax: 662-862-9525 James C. Holland, Licensee Stacy Seay, Administrator Proprietary Capacity: 27

Dogwood of Fulton
201 West Pierce Town Road
Fulton, Mississippi 38843
Phone: 662-862-6120
Jack Bobo, Licensee
Sharon Gesaway, Administrator
Proprietary
Capacity: 32

Phillips Personal Care Home 1207 Sandlin Road

Fulton, Mississippi 38843

Phone: 662-862-2665

Dwight Phillips, Licensee

Proprietary Capacity: 14

Jackson County

Alternative Personal Care Home 6816 Washington Avenue Ocean Springs, Mississippi 39564 Phone: 228-872-7022 Melissa E. Webster, Licensee & Administrator Proprietary Capacity: 12

The Gardens
1260 Ocean Springs Road
Ocean Springs, Mississippi 39564
Phone: 228-818-0650
Fax: 228-818-4856
Steven Carter, Licensee
Erin Hollis, Administrator
Proprietary
Capacity: 52

Jasper County

Summerland Manor
12 Summerland Road
Bay Springs, Mississippi 39422
Phone: 601-794-2130
Fax: 601-764-3121
James Knotts, Licensee
Kenneth Posey, Administrator
Public
Capacity: 48

Jones County

Capacity: 12

ComfortCare Assisted Living Facility 1100 West Drive Laurel, Mississippi 39440 Phone: 601-422-0022 Fax: 601-428-7138 South Central Regional Med Ctr, Licensee Heather Gilbert, Administrator Public

Cottonwood Manor
3147 Old Amy Road
Laurel, Mississippi 39443
Phone: 601-425-0095
Fax: 601-425-9902
Paulette Butler, Licensee
Patrick Fields, Administrator
Proprietary
Capacity: 21

Magnolia Gardens Assisted Living of Laurel 945 West Drive Laurel, Mississippi 39440 Phone: 601-518-0597 Fax: 601-428-4685 Deborah Darlene Steverson, Licensee & Administrator Proprietary Capacity: 44

Alexander Milne Home for Women 616 East 19th Street Laurel, Mississippi 39440 Phone: 601-399-0700 Fax: 601-399-0603 Alexander Milne Home for Women, Licensee Frank D. Lamier, Administrator Non-Profit Capacity: 56 Northview Villa Personal Care 625 Northview Drive

Laurel, Mississippi 39440

Phone: 601-426-3782 Fax: 601-426-2644

R. G. Hancock, Licensee & Administrator

Proprietary Capacity: 54

Lafayette County

Azalea Gardens Assisted Living Center

100 Azalea Drive

Oxford, Mississippi 38655

Phone: 662-234-9600 Fax: 662-234-9670

Oxford Senior Living, Licensee Sandra Enfinger, Administrator

Proprietary Capacity: 90

Hermitage Gardens of Oxford 1488 Belk Blvd.

Oxford, Mississippi 38655

Phone: 662-234-8244 Fax: 662-236-3043

Five Star Quality Care-MS, LLC,

Licensee

Barbara McLaurin, Administrator

Proprietary Capacity: 64

Assisted Living/Alzheimer's

Lamar County

Alden Pointe Assisted Living 2 Courtland Drive

Hattiesburg, Mississippi 39402

Phone: 601-296-9711 Fax; 601-296-9152

David Schonberg, Licensee

Kathy McPhail, Administrator

Proprietary Capacity: 45 Magnolia Place 4901 Highway 589

Sumrall, Mississippi 39482

Phone: 601-758-0600 Fax: 601-765-6133

Kevin Cooksey, Licensee Melinda Lott, Administrator

Proprietary Capacity: 18

Provision Living at Hattiesburg

217 Methodist Blvd

Hattiesburg, Mississippi 39402

Phone: 601-329-2030 Fax: 601-268-6979

Provision Living at Hattiesburg,

Licensee

Debbie Adamson, Administrator

Proprietary Capacity: 100

Windham House of Hattiesburg

37 Hillcrest Drive

Hattiesburg, Mississippi 39402

Phone: 601-264-0058 Fax: 601-264-7329

Lamar Community Care Center, Licensee

Misty D. Linder, Administrator

Proprietary Capacity: 12

Decreased from 13 beds

Assisted Living

Lauderdale County

Aldersqate Personal Care Home 6600 Poplar Springs Drive Meridian, Mississippi 39305

Phone: 601-485-9484 Fax: 601-485-9638

Aldersgate Personal Care, Licensee Lawona Broadfoot, Administrator

Non-Profit Capacity: 58

Fisher Care
5035 Fisher Road
Meridian, Mississippi 39305
Phone: 601-693-9619
Fisher Care, LLC, Licensee
Dwayne Fisher, Administrator
Proprietary
Capacity: 8
Licensed 7/17/09

Magnolia Home 1900 24th Avenue Meridian, Mississippi 39305 Shelia D. Powe, Licensee & Administrator Public Capacity: 14 Licensed 11/04/09

McCoy Personal Care Home 919 35th Avenue Meridian, Mississippi 39301 Phone: 601-693-4104 Mary Cleo McCoy, Licensee & Administrator Non-Profit Capacity: 15

Silverleaf Manor
4555 35th Avenue
Meridian, Mississippi 39305
Phone: 601-483-4566
Fax: 601-483-1447
Daniel Baty, Licensee
Dee Dee Crane, Administrator
Proprietary
Capacity: 110
Assisted Living

Lawrence County

Heritage Manor Personal Care Home 2051 Ferguson Mill Road Silver Creek, Mississippi 39663 Phone: 601-886-7830 Fax: 601-886-9990 Carrol Ann Hudspeth, Licensee & Administrator Proprietary Capacity: 12

Lee County

Avonlea Assisted Living & Retirement Community
2429 Lawndale Drive
Tupelo, Mississippi 38801
Phone: 662-840-6163
Fax: 662-840-5147
PVHA/Sims-Avonlea, LLC, Licensee
Jima Alexander, Administrator
Proprietary
Capacity: 72

Magnolia Manor at Tupelo
1514 CR 41
Tupelo, Mississippi 38801
Phone: 662-842-6776
Fax - 662-842-6512
Jack Bobo, Licensee
Debra Hayes, Administrator
Proprietary
Capacity: 122

Mitchell Center Personal Care Home 2800 West Main Street Tupelo, Mississippi 38801 Phone: 662-844-1441 Fax: 662-841-9516 Methodist Senior Services of Tupelo, Licensee Kim Leatherwood, Administrator Non-Profit Capacity: 60

Riverbirch Residence
2554 Main Street
P.O. Box 159
Plantersville, Mississippi 38862
Phone: 662-844-3451
Fax: 662-844-3450
Riverbirch Residence, Licensee
Robert J. Lemmons, Administrator
Properitary
Capacity: 30
Assisted Living

Rosewood Personal Care Home 2441 McCullough Blvd.

Belden, Mississippi 38826

Phone: 662-844-5856 Fax: 662-844-5323

Marilyn B. Hicks, Licensee &

Administrator

Proprietary Capacity: 75 Assisted Living

Samaritan Garden Personal Care Home

2603 South Gloster Street Tupelo, Mississippi 38801

Phone: 662-566-9974 Fax: 662-566-9921

George R. Pulliam, Licensee

Lisa L. Satterwhite, Administrator

Proprietary Capacity: 32 Assisted Living

Leflore County

Country Meadow Personal Care Home 4100 CR 164

Greenwood, Mississippi 38930

Phone: 662-453-4533 Fax: 662-453-4534

Danny F. Edwards, Licensee &

Administrator Capacity: 12

Indywood Glen Personal Care

1416 Erie Street

Greenwood, Mississippi 38930

Phone: 662-455-3878 Fax: 662-455-6171

Indywood Glen, Licensee

Sharon Harvey, Administrator

Proprietary Capacity: 62

Lincoln Couny

Haven Hall Healthcare Center

101 Mills Street

Brookhaven, Mississippi 39601

Phone: 601-833-5608 Fax: 601-833-5285

Magnolia Healthcare, Licensee

Ora Hooker, Administrator

Non-profit Capacity: 15

New Dawn Retirement Center 3987 Silverton Trial SE

Ruth, Mississippi 39662

Phone: 662-823-4020 Fax: 601-823-4031

Elaine Davis, Licensee & Administrator

Proprietary Capacity: 8

Shady Oaks Home for the Elderly 617 North Whitworth Avenue

Brookhaven, Mississippi 39601

Phone: 601-835-1366 Fax: 601-823-6652

Patricia Jenkins, Licensee &

Administrator Proprietary Capacity: 13

Lowndes County

The Arrington

234 Windsor Blvd.

Columbus, Mississippi 39702

Phone: 662-241-0001 Fax: 662-241-0091

Arrington LLC, Licensee

Ken Phillips, Administrator

Proprietary

Capacity: 70

Collegeview Personal Care Home

1323 College Street

Columbus, Mississippi 39701

Phone: 662-327-9463

Fax: 662-327-1419

Carolyn P. Reed, Licensee &

Administrator

Proprietary

Homeplace of Columbus 2082 Yorkville Road East Columbus, Mississippi 39702

Phone: 662-329-2772 Fax: 662-329-2889

Denny Nooner, Jr., Licensee Yvone Fortner, Administrator

Proprietary Capacity: 62

Trinity Place Personal Care Center 250 Airline Road

Columbus, Mississippi 39702

Phone: 662-327-6795 Fax: 662-327-3039

Methodist Senior Services of Golden

Triangle, Licensee

Stanley C. Maynard, Administrator

Non-Profit Capacity: 62

Madison County

Old Ladies Home 7521 Old Canton Road Madison, Mississippi 39110 Phone: 601-856-1085 Fax: 601-856-1270 Jane Roper, Licensee

J. Anne Thompson, Administrator

Non-Profit Capacity: 20

The Orchard Personal Care Home 600 South Pear Orchard Road Ridgeland, Mississippi 39157

Phone: 601-856-2205 Fax: 601-856-8905

W. Thad McLaurin, Licensee Sandra Garvin, Administrator

Proprietary Capacity: 61

Ridgeland Point Assisted Living

410 Orchard Park

Ridgeland, Mississippi 39157

Phone: 601-957-0727 Fax: 601-957-0756 Daniel Baty, Licensee

Wendy Moran, Administrator

Properietary Capacity: 100 St. Catherine's Village/Campbell Cove

200 Dominican Drive

Madison, Mississippi 39110

Phone: 601-856-0160 Fax: 601-856-0109

Sister Mary Dorothea Sondgeroth,

Licensee

Melva Butler, Administrator

Non-Profit Capacity: 36

Assisted Living/Alzehimer

St. Catherine's Village/Marian Hall

200 Dominican Drive

Madison, Mississippi 39110

Phone: 601-856-0100 Fax: 601-856-0109

Sister Mary Dorothea Sondgeroth,

Licensee

Zackery Nail, Administrator

Non-profit Capacity: 60 Assisted Living

Seasons Assisted Living 1421-A East Peace Street

P.O. Box 488

Canton, Mississippi 39046

Phone: 601-855-5760 Fax: 601-855-5781

Madison County Nursing Home Board of

Trustees, Licensee

Daniel Logan, Administrator

Non-profit Capacity: 10

Willard F. Bond Home

7521 Old Canton Road

Madison, Mississippi 39110 Phone: 601-856-8041

Fax: 601-856-1270

William Cook, Sr, MD, Licensee Lucille Nichols, Administrator

Non-profit Capacity: 40

Marion County

Bar-Sel Personal Care Home 608 Branton Avenue Columbia, Mississippi 39429

Phone: 601-736-7355

Margaret Jo Selman, Licensee & Administrator

Non-Profit Capacity: 11

The Grove Personal Care Home 11 Pecan Drive Columbia, Mississippi 39429 Phone: 601-736-4747

Fax: 601-736-4073 JRSM Enterprises, Licensee

Jack Bradshaw, Administrator

Capacity: 8

Marshall County

Christopher's Personal Care Home 885 Highway 178 East Holly Springs, Mississippi 38635 Phone: 662-551-1122 Fax: 662-551-1635 Gail M. Houck, Licensee & Administrator Proprietary Capacity: 46 Assisted Living/Alzheimer's

Monroe County

Garden Suites Assisted Living 400 South Chestnut Street P.O. Box 747 Aberdeen, Mississippi 39730 Phone: 662-319-2085

Fax: 662-319-2096

Steven M Fontaine, Licensee Steve C. Jackson, Administrator

Non-Profit Capacity: 22 Monroe County Rest Home 50051 County Home Road Aberdeen, Mississippi 39730 Phone: 662-369-4485 Angela Shackelford, Licensee & Administrator

Proprietary Capacity: 12

Oak Tree Plantation
60139 Cotton Gin Port Road
Amory, Mississippi 38821
Phone: 662-256-8406
Fax: 662-256-8883
Fred C. Heckant, Licensee &
Administrator
Proprietary
Capacity: 51
Assisted Living

Pressicare
20434 Old Houston Road
Aberdeen, Mississippi 39730
Phone: 662-369-0070
Fax: 662-369-1727
China Danette Johnson, Licensee & Administrator
Proprietary
Capacity: 10

Neshoba County

Atwood Personal Care Home 101 Pilot Street Philadelphia, Mississippi 39350 Mark Atwood, Licensee & Administrator Phone: 601-656-7394 Fax: 601-656-7396 Capacity 32 Licensed 10/01/09

Bee Hive Homes of Philadelphia 708 Columbus Avenue Philadelphia, Mississippi 39350 Phone: 601-656-0220 John M. Mayfield, Licensee Jana Mayatt, Administrator Public Capacity: 12

Newton County

Bee Hive Homes of Newton 601 South Main Street Newton, Mississippi 39345 Phone: 601-683-0000 John M. Mayfield, Licensee Tammy Massey, Administrator Proprietary Capacity: 12 Decreased from 13 beds

Woodland Court Personal Care 260 Northside Drive
Newton, Mississippi 39345
Phone: 601-683-2330
Fax: 601-683-3043
Woodland Court, Licensee
Jimmie Rawson, Administrator
Proprietary
Capacity: 24

Noxubee County

Capacity: 15

Elderly Care Center
496 Magnolia Drive
Macon, Mississippi 39341
Phone: 662-726-2630
Fax: 662-726-2229
Carol Pruitt, Licensee & Administrator
Proprietary

Oakwood Manor 355 North Pine Street P.O. Box 325 Brooksville, Mississippi 39739 Phone: 662-738-4866 Fax: 662-738-4966

Harvey D. Nickel, Administrator

Joe D. Johnson, Licensee

Non-Profit Capacity: 10

Oktibbeha County

Cantrell's Personal Care Home 1279 Highway 12 West Starkville, Mississippi 39759 Phone: 662-323-5948 Vicki Cantrell Rushing, Licensee & Administrator Proprietary Capacity: 15

Montgomery Gardens Senior Living 1351 Old Highway 12 West Starkville, Mississippi 39759 Phone: 662-323-4663 Fax: 662-323-5001 Montgomery Gardens Senior Living, Licensee Michelle Leigh Fulgham, Administrator Proprietary Capacity: 36

Vickers Personal Care Home
114 North Montgomery Street
Starkville, Mississippi 39759
Phone: 662-323-4617
Fax: 662-323-7483
Dawn Vickers, RN, Licensee &
Administrator
Proprietary
Capacity: 18

Panola County

Fairfield of Batesville
640 Keating Road
P.O. Box 1632
Batesville, Mississippi 38606
Phone: 662-563-2345
Fax: 662-563-5678
Providence Assisted Living, Licensee
Pat R. Gunter, Administrator
Proprietary
Capacity: 54
Assisted Living

Pearl River County

New Country Living Personal Care Home 258 George Ford Road

Carriere, Mississippi 39426

Phone: 601-798-5673 Fax: 601-749-9018

Marion Carolyn Fletcher, Licensee &

Administrator Proprietary Capacity: 14

Our Place Personal Care Home 27 Alsobrooks Road Picayune, Mississippi 39466

Phone: 601-799-3303

Patricia A. Carnes, Licensee &

Administrator Proprietary

Capacity: 12

Shady Oaks of Carriere 83 White Chapel Road Carriere, Mississippi 39426

Phone: 601-798-0207

Frank Duncan, Licensee & Administrator

Proprietary Capacity: 11

Southern Pines Personal Care Home

340 Sycamore Road

Carriere, Mississippi 39426

Phone: 601-798-9969 Fax: 601-798-2259

Betty Fletcher, Licensee &

Administrator Proprietary

Capacity: 20

Timeless Grace Assisted Living

424 Jake Smith Road

Carriere, Mississippi 39426

Phone: 601-799-1600

Timeless Grace Assisted Living,

Licensee

Pam Booda, Administrator

Proprietary Capacity: 15 Licensed 8/13/09

Perry County

Community Development Assisted Living

109 Elm Avenue

Richton, Mississippi 39476

Phone: 601-788-6704 Fax: 601-788-6719

Community Residential Home, Licensee

Oma Hibbler, Admistrator

Proprietary Capacity: 12

Friend's Personal Care Home

367 Corinth Church Road

Petal, Mississippi 39465

Phone: 601-545-9545
Fax: 601-545-7877

Robert Lee Friend, Licensee &

Administrator

Non-Profit
Capacity: 12

Increased from 10 beds 4/01/10

Pike County

Aston Court Retirement Community

222 Aston Avenue

McComb, Mississippi 39648

Phone: 601-249-0023 Fax: 601-249-3106

Aston Court Retirement Community,

Licensee

Staci Ann Lock Hamilton, Administrator

Proprietary Capacity: 50

Camellia Estates Assisted Living

1714 White Street

McComb, Mississippi 39648

Phone: 601-250-0066 Fax: 601-250-0640

Pike Community Care Center, Licensee

Alvin L. Johnson, Administrator

Proprietary Capacity: 48

Pontotoc County

Church Street Personal Care Home of Ecru

36 Elm Lane P.O. Box 249

Ecru, Mississippi 38841

Phone 662-489-6462 Fax: 662-489-6491

Patsy Walker, Licensee & Administrator

Proprietary Capacity: 40

Prentiss County

The Landmark Community Personal Care

701 West Church Street

Booneville, Mississippi 38829

Phone: 662-728-3575 Fax: 662-728-3539

Travis W. Childers, Licensee Barbara Hester, Administrator

Proprietary Capacity: 40

Scott-Del Cottage

1101 West Chambers Drive

Booneville, Mississippi 38829

Phone: 662-720-9593 Fax: 662-720-9594 Rita Jones, Licensee

Julia Contreas, Administrator

Proprietary Capacity: 15 Licensed 2/27/09

Rankin County

Brandon Court Personal Care Home 100 Burnham Road

Brandon, Mississippi 39042

Phone: 601-664-2259 Fax: 601-664-2270

Rankin Community Care Center, Licensee

Anita Harrison, Administrator

Non-Profit Capacity: 6 Assisted Living Briar Hill Rest Home 1201 Gunter Road

Florence, Mississippi

Phone: 601-939-6371 Fax: 601-939-6228

Briar Hill Rest Home, Licensee Joseph Cokely, Administrator

Proprietary Capacity: 2

Heritage House of Castlewoods

140 Castlewoods Blvd.

Brandon, Mississippi 39047

Phone: 601-919-1208 Fax: 601-919-1174

L. Rodney Chamblee, Licensee Michael Lalo, Administrator

Proprietary Capacity: 110

Assisted Living/Alzheimers

O'McDougle's Love & Care Home

319 North Avenue

P.O. Box 644

Pelahatachie, Mississippi 39145

Phone: 601-854-7925 Fax: 601-362-2207

Charlene M. Brown, Licensee &

Administrator Proprietary

Capacity: 11

Peach Tree Village Assisted Living

6100 Old Brandon Road

Brandon, Mississippi 39042

Phone: 601-933-1100 Fax: 601-933-1113 SentryCare, Licensee

Mary Kim Smith, Administrator

Proprietary Capacity: 71

Villa South Assisted Living

271 College Street

Florence, Mississippi 39073

Phone: 601-845-1888 Fax: 601-845-2448

Villa South Assisted Living, Licensee Carolyn S. Katterjohn, Administrator

Proprietary Capacity: 50 Wisteria Gardens 5420 Highway 80 E

Pearl, Mississippi 39208

Phone: 601-988-6800 Fax: 601-988-6801

Wisteria Gardens, LLC, Licensee William David Hill, Administrator

Proprietary Capacity: 6

Scott County

Bee Hive Home of Forest 410 Townsend Road Forest, Mississippi 39074

Phone: 601-469-9476

John M. Mayfield, Licensee Janet Culpepper, Administrator

Public

Capacity: 12

Magnolia Manor

410 East First Street Forest, Mississippi 39074

Phone: 601-469-4389 Fax: 601-732-8037

Magnolia Manor, Licensee

Paulette Butler, Administrator

Proprietary Capacity: 15 Re-opened 8/13/09

Simpson County

Bryant's Residential Care Facility

1310 Highway 541 South P.O. Box 972

P.O. BOX 9/2

Magee, Mississippi 39111

Phone: 601-849-6160 Fax: 601-849-4733

Yvonne Bryant, Licensee &

Administrator

Proprietary

Capacity: 21

La Dora Acres Assisted Living/
Residential Care Home
1116 Frances Avenue
Magee, Mississippi 39111
Phone: 601-849-1920
Fax: 601-849-1950
C. Faith Kennedy, Licensee &
Administrator
Proprietary

Stone County

Capacity: 12

Stone County Nursing & Rehab Center 1436 East Central Avenue Wiggins, Mississippi 39577 Phone: 601-928-1889 Fax: 601-928-2335 Stone County Nursing & Rehab Center, Licensee Beth Gruzinskas, Administrator Proprietary Capacity: 1

Sunflower County

Indywood
541 Dorsett Drive
Indianola, Mississippi 38751
Phone: 662-887-3005
Fax: 662-887-3057
Indywood, Licensee
Carolyn Walker, Administrator
Proprietary
Capacity: 29
Assisted Living

Ruleville Nursing & Rehab Center 800 Stansel Drive P.O. Box 368 Ruleville, Mississippi 38771 Phone: 662-756-4361 Fax: 662-756-2788 Ruleville Nursing & Rehab Center, Licensee Tina Alexander, Administrator Proprietary

Capacity: 11 Assisted Living Shirley's Personal Care Home 100 B.B. King Drive Indianola, Mississippi 38751 Phone: 662-887-3000 Fax: 662-884-5818

Shirley Monroe, Licensee & Administrator Proprietary

Capacity: 12

Tippah County

GoldenLiving Center - Ripley Personal 101 Cunningham Street Ripley, Mississippi 38863 Phone: 662-837-3011 Fax: 662-837-0230 GGNSC Ripley, LLC., Licensee Symece Bennett, Administrator Proprietary Capacity: 10

Tishomingo County

Assisted Living

Carrington House 1670 Whitehouse Road Iuka, Mississippi 38852 Phone: 662-423-3307 Fax: 662-423-3308 Beverly Ann Cummings, Licensee A. T. Marler, III, Administrator Proprietary Capacity: 25

Southern Magnolia Estates 1308 North Pearl Street Iuka, Mississippi 38852 Phone: 662-424-0023 Fax: 662-424-0199 Trev Clark, RN, Licensee & Administrator Proprietary Capacity: 37

Southern Magnolia Estates, II 1308 North Pearl Street Iuka, Mississippi 38852 Phone: 662-424-0023 Fax: 662-424-0199 Trev Clark, RN, Licensee & Administrator Proprietary Capacity: 18

Southern Magnolia Estates II Belmont Golden 267 Front Street/Highway 366 Golden, Mississippi 38847 Phone: 662-454-0544 Fax: 662-454-0576 Trev Clark, RN, Licensee Michael Jason Clark, Administrator Proprietary Capacity: 37

Union County

Dogwood Plantation of New Albany 250 Fairfield Drive New Albany, Mississippi 38652 Phone: 662-534-7331 James B. Shannon, IV, Licensee Michelle Walker, Administrator Proprietary Capacity: 24

Magnolia Place of New Albany 1515 Munsford Drive New Albany, Mississippi 38652 Phone: 662-534-0046 Fax: 662-534-0393 R. Bruce Cole, Licensee & Administrator Proprietary Capacity: 40

Sunshine Inn Assisted Living Home 1645 Highway 178 P.O. Box 378 Myrtle, Mississippi 38650 Phone: 662-988-3959 Fax: 662-988-3989 Vicki M. Smith, Licensee Lisa Taylor, Adminstrator Proprietary Capacity: 20

Warren County

Belmont Gardens Personal Care Home 3201 Wisconsin Avenue P.O. Box 820874 Vicksburg, Mississippi 39180 Phone: 601-636-8006 Fax: 601-636-0953 Private Home Care, Licensee Yolanda Davidson Segree, LPN, Administrator Proprietary Capacity: 32

Belmont Place Personal Care Home 1002 Belmont Street P.O. Box 820874 Vicksburg, Mississippi 39180 Phone: 601-636-3004 Fax: 601-629-6490 Private Home Care, Licensee Yolanda Davidson Segree, RN, Administrator Proprietary Capacity: 11

Heritage House Assisted Living Center 3101 Wisconsin Avenue P.O. Box 820485 Vicksburg, Mississippi 39180 Phone: 601-638-1514 Fax: 601-638-8738 First Warren Corporation, Licensee Robert Greer, Administrator Proprietary Capacity: 41

Washington County

Magnolia Gardens of Greenville 1644 South Colorado Street Greenville, Mississippi 38703 Phone: 662-335-9699 Fax: 662-335-9693 Magnolia Gardens of Greenville, Licensee Joe Ann Fava, Administrator Proprietary Capacity: 48 Wellington Place of Greenville 1880 Fairground Road Greenville, Mississippi 38703 Phone: 662-334-4646 Fax: 662-334-4691 BLC Wellington- Grenada, Licensee Mena Duthu, Administrator Proprietary Capacity: 55 Assisted Living/Alzheimers's

Wayne County

Brookwood Villa Personal Care Home 140 Busby Road Waynesboro, Mississippi 39367 Phone: 601-735-0264 Sherry Busby, Licensee & Administrator Proprietary Capacity: 24

Pine View Health Care Center 1304 Walnut Street Waynesboro, Mississippi 39367 Phone: 601-735-9025 Fax: 601-735-0813 Pensacola Health Trust, Licensee Joan B. Stanford, Administrator Proprietary Capacity: 3

Southern Living Specialty Care 511 Gray Drive Waynesboro, Mississippi 39367 Phone: 601-735-4806 Fax: 601-735-5180 Robert Stan Trigg, Licensee & Administrator Proprietary Capacity: 25 Decreased from 30

Webster County

Vicker's Personal Care Home
238 Spring Valley Road
Mathiston, Mississippi 39759
Phone: 662-263-4685
Fax: 662-323-7483
Rhea Dawn Vickers, RN, Licensee & Administrator
Proprietary
Capacity: 13

Winston County

Bee Hive Homes of Louisville 541 A East Main Street Louisville, Mississippi 39339 Phone: 662-773-0000 John Mayfield, Licensee Melba Reed, Adminstrator Proprietary Capacity: 16

J R S & J Senior Adult Care Center 803 West Main Street P.O. Box 1009 Louisville, Mississippi 39339 Phone: 662-773-8750 Fax: 662-773-8721 J R S & J Senior Adult Care Center, Licensee Lillian J. Clayborne, Administrator Proprietary Capacity: 15 Decreased from 16 beds 4/01/10 Assisted Living

Lakeside Village Residential Living 8862 Highway 15 South Louisville, Mississippi 39339 Mail: P.O. Box 401 Noxapater, Mississippi 39346

Phone: 662-724-2500 Fax: 662-724-2501 Kevin D. Weeks, Licensee

Twyla J. Weeks, Administrator

Proprietary Capacity: 15