## 2013

Report on Institutions for the Aged or Infirm

## Licensed by

Bureau of Health Facilities Licensure and Certification

October 2014

### 2013

# Annual Report on Institutions for the Aged or Infirm

## Licensed by

Mississippi State Department of Health P.O. Box 1700

Jackson, Mississippi 39216

Published October 2014

Health Facilities Licensure and Certification Marilynn Winborne, Director

### Table of Contents

Prefac	ce	I
Table	I:	Nursing Facility Bed Count, Patient Census, Patients Served, and New Admissions as of December 31, 20131
Table	II:	Nursing Facility Ownership and Percentage Distribution by Number of Facilities and Licensed Beds as of December 31, 2013
Table	III:	Nursing Facility Employees and Percentage Distribution by Title and Whether Full-Time or Part-Time as of December 31, 20133
Table	IV:	Licensed Bed Capacity and Beds Set Up and Staffed for Nursing Facilities as of December 31, 20134
Table	۸:	2013 Nursing Facility Licensed Beds, Occupancy Rates and Average Daily Census9
Table	VI:	Nursing Facility Bed Count by County and Type of Accommodation as of December 31, 201318
Table	VII:	Nursing Facility Bed Count and Percentage Distribution by Type of Accommodation as of December 31, 201320
Table	VIII:	Nursing Facilities by Bed Size as of December 31, 201320
Table	IX:	Nursing Facilities by Bed Size and County as of December 31, 201321
Table	x:	Patients Served During 2013 in Nursing Facilities by Age Group and Sex
Table	XI:	Number of Nursing Facility Patients by Sex in 201324
Table	XII:	Ambulation Status of Patients in Nursing Facilities as of December 31, 2013 and Total Days of Patient Care
Table	XIII:	2013 Nursing Facility Admissions25
Table	xiv:	2013 Nursing Facility Admissions by Fee Source25
Table	xv:	Destination of Patients Discharged from Nursing Facilities During 201326
Table	xvı:	2013 Selected Nursing Facility Data by County27

Table	XVII:	ICF/MR Bed Count, Patient Census, Patients Served, and New Admissions as of December 31, 201329
Table	XVIII:	ICF/MR Ownership and Percentage Distribution by Number of Homes and Licensed Beds as of December 31, 201330
Table	XIX	ICF/MR Employees and Percentage Distribution by Title and Whether Full-Time or Part-Time as of December 31, 201331
Table	xx:	Licensed Bed Capacity and Beds Set Up and Staffed for ICF/MRs as of December 31, 201332
Table	xxi:	2013 ICF/MR Licensed Beds, Occupancy Rates and Average Daily Census
Table	xxII:	ICF/MR Bed Count by County and Type of Accommodation as of December 31, 201334
Table	xxIII:	ICF/MR Bed Count and Percentage Distribution by Type of Accommodation as of December 31, 201334
Table	xxiv:	ICF/MRs by Bed Size as of December 31, 201335
Table	xxv:	ICF/MRs by Bed Size and County as of December 31, 201335
Table	XXVI:	ICF/MR Patients Served During 2013 by Age Group and Sex
Table	xxvii:	Number of ICF/MR Patients by Sex in 201337
Table	XXVIII:	Ambulation Status of ICF/MR patients as of December 31, 2013 and Total Days of Patient Care
Table	xxix:	2013 ICF/MR Admissions
Table	xxx:	2013 ICF/MR Admissions by Fee Source38
Table	xxxi:	Destination of ICF/MR Patients Discharged During 2013
Table	xxxii:	2013 Selected ICF/MR Data by County39
Table	xxxiii:	Psychiatric Residential Treatment Facility Bed Count, Patient Census, Patients Served, and New Admissions as of December 31, 201340
Table	XXXIV:	Psychiatric Residential Treatment Facility Ownership and Percentage Distribution by Number of Facilities and Licensed Beds as of December 31, 2013

Table	xxxv:	Psychiatric Residential Treatment Facility Employees and Percentage Distribution by Title and Whether Full-Time or Part-Time as of December 31, 201342
Table	xxxvi:	Licensed Bed Capacity and Beds Set Up and Staffed for Psychiatric Residential Treatment Facilities as of December 31, 201343
Table	xxxvii:	2013 Psychiatric Residential Treatment Facilities Licensed Beds, Occupancy Rates and Average Daily Census43
Table	XXXVIII:	Psychiatric Residential Treatment Facility Bed Count by County and Type of Accommodation as of December 31, 201344
Table	xxxix:	Psychiatric Residential Treatment Facility Bed Count by County and Percentage Distribution by Type of Accommodation as of December 31, 201344
Table	XL:	Patients Served During 2013 in Psychiatric Residential Treatment Facilities by Age Group and Sex
Table	XLI:	Number of Psychiatric Residential Treatment Facility Patients by Sex in 201346
Table	XLII:	Ambulation Status of Patients in Psychiatric Residential Treatment Facilities as of December 31, 2013 and Total Days of Patient Care46
Table	XLIII:	2013 Psychiatric Residential Treatment Facility Admissions47
Table	XLIV:	2013 Psychiatric Residential Treatment Facility Admissions by Fee Source47
Table	XLV:	Destination of Patients Discharged from Psychiatric Residential Treatment Facilities During 201348
Table	XLVI:	Selected 2013 Psychiatric Residential Treatment Facility Data by County48
Table	XLVII:	Personal Care Home Bed Count, Patient Census, Patients Served, and New Admissions as of December 31, 201349
Table	XLVIII:	Personal Care Home Ownership and Percentage Distribution by Number of Homes and Licensed Beds as of December 31, 201350

Table XLIX:	Personal Care Home Employees and Percentage Distribution by Title and Whether Full-Time or Part-Time as of December 31, 201351
Table L:	Licensed Bed Capacity and Beds Set Up and Staffed for Personal Care Homes as of December 31, 2013
Table LI:	2013 Personal Care Home Licensed Beds, Occupancy Rates and Average Daily Census56
Table LII:	Personal Care Home Bed Count by County and Type of Accommodation as of December 31, 201363
Table LIII:	Personal Care Home Bed Count and Percentage Distribution by Type of Accommodation as of December 31, 2013
Table LIV:	Personal Care Homes by Bed Size as of December 31, 201365
Table LV:	Personal Care Homes by Bed Size and County as of December 31, 201366
Table LVI:	Patients Served During 2013 in Personal Care Homes by Age Group and Sex68
Table LVII:	Number of Personal Care Home Patients by Sex in 201369
Table LVIII:	Ambulation Status of Patients in Personal Care Homes as of December 31, 2013 and Total Days of Patient Care
Table LIX:	2013 Personal Care Home Admissions70
Table LX:	2013 Personal Care Home Admissions by Fee Source70
Table LXI:	Destination of Patients Discharged from Personal Care Homes During 201371
Table LXII:	2013 Selected Personal Care Home Data72
Appendix A:	Questionnaire and Instructions74
Appendix B: Appendix C:	Table I for Years 1961 - 2009
Appendix D:	Licensed and Certified Long-Term Care Facilities as of December 31, 2013121

#### Preface

#### Skilled Nursing Facilities

#### Overview

Two hundred five licensed skilled nursing facilities, 16 intermediate care facilities for the mentally retarded, 7 psychiatric residential treatment facilities and 177 licensed personal care homes responded to the 2013 survey. The data in this report is based upon the information supplied by these respondents.

Eighty-one counties are served by nursing homes. This coverage represents 98.8% of all 82 Mississippi counties leaving 1.2% or 1 county, Issaquena County, without nursing home facilities of some type.

Since 1981, personal care home data has been shown and discussed separately to give a clearer picture of institutions for the aged or infirm in Mississippi. Also, the classification was changed in 1981 making comparisons of data collected before and after difficult. Classifications changed again in 1989. Now institutions for aged or infirm include facilities licensed as nursing homes (e.g. skilled nursing facilities and nursing facilities), intermediate care facilities for the mentally retarded, personal care homes and psychiatric residential treatment facilities.

In order to more accurately reflect data for current and subsequent years, Table I for years 1961-2010 is a separate table found in Appendix B. There were 19,076 skilled nursing facility beds. This figure represents a decrease of 87 beds from the previous year.

The total patient census on December 31, 2013, was 16,675. This represents a statewide skilled nursing facility occupancy rate of 87.5%.

The total number of patients served during the year, 39,130, was an increase of 1,595 from 2012. New admissions to nursing homes increased by 1,749 patients.

#### Ownership

Table II shows that 151 or 73.7% of the nursing homes had proprietary ownership and accounted for 74.2% of all licensed nursing home beds. In contrast, nonprofit nursing homes accounted for 26 or 12.7% of all nursing homes and 11.2% of the licensed nursing home beds. The remaining 28 or 13.7% of nursing homes were publicly owned and leased with 14.6% of the licensed nursing home beds.

Employees

Table III shows that 22,015 people were employed in skilled nursing facilities in Mississippi in 2013. Full1time employees were 17,301 or 78.6% of this number while 4,714 or 21.4% were part-time employees. Nursing service employees including R.N.s, L.P.N.s, Aides, and Orderlies accounted for 14,657 or 66.6% of the total number of employees.

#### Beds

Table IV lists the 205 skilled nursing facilities in alphabetical order, showing that all but 154 of the 19,076 licensed nursing home beds are set up and staffed. County of location is also shown.

Table V shows a state skilled nursing facility occupancy rate of 87.5%, and an average daily census of 16,361.6 Occupancy rates are calculated on licensed beds, therefore occupancy rates calculated on beds set up and staffed would be higher.

Tables VI gives a breakdown by county of the number of licensed nursing home beds and the type of accommodation available by number of beds set up and staffed. The county having the most skilled nursing facility beds was Hinds, with 1,563 beds licensed and 1,561 set up and staffed for use.

Table VII shows that there were 19,076 licensed nursing care beds in Mississippi, a decrease of 87 beds over 2012. Semi-private rooms accounted for 14,734 or 77.2% of the beds set up and staffed; private rooms accounted for 3,314 or 17.4% and wards accounted for 874 or 4.6%.

Table VIII shows that 120 or 58.5% of all nursing care facilities had between 60 and 119 beds, 59 facilities or 28.8% had between 120-179 beds, 18 facilities or 8.8% had less than 60 beds, 8 or 3.9% had between 180 and 239, and no facility reported more than 240 beds.

Table IX shows the bed count groups by county.

#### Patient Characteristics

Table X shows that there were 39,130 patients served by the 205 nursing homes in Mississippi during 2013. There was an increase of 1,595 patients reported served in 2013 than 2012. There were 24,050 patients, age 75 years and older, accounting for 61.5% of all patients served. Females comprised 24,707 or 63.1% of the patients served during 2013.

Beginning and ending patient census by sex are shown in Table XI. On December 31, 2013 there were 16,675 patients in skilled nursing facilities.

Total patient days are shown in Table XII along with the ambulation status of nursing home patients. During 2013 nursing homes reported

6,013,262 patient days, a decrease from 6,170,964 patient days reported in 2012. Three facilities were unable to provide patiend days. Approximately 38.6% skilled nursing facility patients were ambulant.

#### New Admissions

Table XIII indicates that 22,426 new patients were admitted in 2013, for an average of 8 new admissions per facility. New admissions increased by 1,800. Admissions from hospitals accounted for 18,882 or 84.2%; admissions from own or relatives home accounted for 1,870 or 8.3%; admissions from another nursing home accounted for 1,310 or 5.8% and the remaining 364 or 1.6 were admitted from other places.

#### Source of Payments

Table XIV reveals the fee sources for the 22,426 new admissions in 2013. The combined 19,336 Medicare and Medicaid funded patients were 86.2% of all fee sources. One thousand twenty-two or 5%, of admissions were self-pay. VA sponsored admissions were 189 or 0.8% of fee sources. Fifteen Welfare and other admissions were reported. All other sources accounted for 7.9% or 1,764 admissions.

#### Discharges and Deaths

Table XV shows that live discharges accounted for 81.4% of patients discharged from nursing homes. The majority of these were to hospitals 39.6%, or homes 50.2%. Approximately 7.8% were transferred to another nursing facility, and the remaining 2.3% were discharged to other locations.

Table XVI displays total patient days, total admissions and total patients served by county for skilled nursing facilities.

Intermediate Care Facilities for the Mentally Retarded

There were 2,653 licensed ICF/MR beds in 2013.

The total patient census on December 31, 2013, was 2,481. This represents an ICF/MR occupancy rate of 95.1% and an average daily census of 2,479.5.

The total number of patients served during the year, 2,828 was a decrease of 55 from 2012.

#### Ownership

Table XVIII shows that 9 or 56.3% of the ICF/MRs were publicly owned and accounted for 72% of all licensed ICF/MR beds. Proprietary ownership accounted for 5 or 25.2% of the beds. The remaining 65 beds were nonprofit.

#### Employees

Employees at ICF/MRs are depicted in Table XIX. In 2013 4,761 people were employed at ICF/MR facilities. Approximately 97% of the employees are full-time. Nursing service employees, including R.N.s, L.P.N.s, Aides, and Orderlies, accounted for 3,124 or 66% of the total number of employees.

#### Beds

Table XX lists the 16 ICF/MR homes in alphabetical order, showing that all but 111 of the 2,653 licensed ICF/MR beds are set up and staffed. County of location is also shown.

Licensed beds, occupancy rates and average daily census are shown by county in Table XXI. Occupancy rates are calculated on licensed beds, therefore occupancy rates calculated on beds set up and staffed would be higher.

The state ICF/MR occupancy was 95.1% and the average daily census was 2,479.5.

Table XXII gives a breakdown by county of the number of licensed ICF/MR beds and the type of accommodation available by number of beds set up and staffed. The county having the most ICF/MR beds was Jones, with 632 beds licensed, followed by Lafayette County with 485 beds, Rankin County with 415, Simpson with 285 beds, Harrison with 240, Lincoln with 172, Madison with 152, Oktibbeha with 140, and Coahoma with 132 beds.

Table XXIII shows that there were 2,653 licensed ICF/MR beds in Mississippi. Semi-private rooms accounted for 1,688 or 66.4% of the beds set up and staffed; wards accounted for 680 or 26.8%; and private rooms accounted for 174 or 6.8%.

Table XXIV shows that 7 or 43.8% of all ICF/MR facilities had between 120 and 179 beds, 3 facilities had more than 240 beds, 1 or 6.3% had between 180 and 239, 2 had between 60-119 or 12.5% and 3 had fewer than 60 beds. A county listing of licensed beds by type is depicted in Table XXV.

#### Patient Characteristics

Table XXVI shows that there were 2,828 patients served by the 16 ICF/MRs in Mississippi during 2013, for an average of 176 patients served per facility. There was a slight decrease of patients reported served in 2013 than 2012. Approximately 48% of ICF/MR patients were under 45 years of age, 38.9% were aged 45 to 64, and 13% were aged 65 and older. Males made up 58.3% of the ICF/MR population. Beginning and ending patient census by sex are shown in Table XXVII. On December 31, 2012, there were 2,589 patients in ICF/MRs, and on December 31, 2013, there were 2,481 patients in ICF/MRs.

Total patient days by classification are shown in Table XXVIII along with the ambulation status of ICF/MR patients. During 2013 ICF/MRs reported 905,129 patient days, a decrease from 952,327 patient days reported in 2012. Approximately 77% ICF/MR patients were ambulant.

#### New Admissions

Table XXIX indicates that 239 new patients were admitted in 2013, for an average of 14.9 new admissions per facility. New admissions increased by 33. Admissions from home or relatives home accounted for 98 or 41% of all new admissions, 29 or 12.1% were admitted from hospitals, 81 or 33.9% were admitted from other nursing homes. The remaining 31 admissions, 13%, were admitted from other places.

#### Source of Payments

Table XXX reveals during 2013 that 198, or 82% of new admissions were Medicaid, 7% were Medicare, 9.2% were other sources and 1 was VA sponsored.

#### Discharges and Deaths

Live discharges increased from 269 in 2012 to 347 in 2013. Deaths increased slightly from 2012's statistics. Total number of live discharges and deaths are shown in Table XXXI. ICF/MR live discharges accounted for 85.9%. The majority of live discharges, 30.2%, were to homes, 5.4% were discharged to hospitals, 30.5% were transferred to another nursing home, and 33.9% were discharged to other places.

Table XXXII displays total patient days, total admissions and total patients served by county for ICF/MRs.

#### Psychiatric Residential Treatment Facilities

Total patient census on December 31, 2013 was 331. This represents a slight increase over 2012.

#### Ownership

Table XXXIV shows that 68.8% of the 346 beds were proprietary, 13.9% were public and 17.3% were nonprofit.

#### Employees

Employees at psychiatric residential treatment facilities are depicted in Table XXXV. In 2013 873 people were employed, of which 84.9% were full-time. Nursing service employees including R.N.s, L.P.N.s, Aides and Orderlies accounted for 579 or 66.3% of the total number of employees.

#### Beds

Table XXXVI shows that all 346 licensed beds are set up and staffed.

Licensed beds, occupancy rates and average daily census are shown by county in Table XXXVII. The state psychiatric residential treatment facility occupancy rate was 94% and average daily census was 325.3.

Table XXXVIII gives a breakdown by county of the number of licensed psychiatric residential treatment facility beds and the type of accommodation available by number of beds set up and staffed.

Table XXXIX shows that there were 346 licensed psychiatric residential treatment facility beds in Mississippi. Semi-private rooms accounted for 154 or 44.5% of the beds set up and staffed, wards accounted for 133 or 38.4%, and 17.1% of the beds were private.

Patient Characteristics

Table XL shows that there were 1,088 patients served by the 7 facilities. All but 28 patients were under 18.

Beginning and ending patient census by sex are shown in Table XLI. On December 31, 2012 there were 330 patients in psychiatric residential treatment facilities and on December 31, 2013 there were 331 patients.

Total patient days are shown in Table XLII along with ambulation status. There were 118,759 patient days reported in 2013 and all 331 patients were ambulant.

New Admissions

Of the 758 new patients admitted during 2013, 31.9% were admitted from home, 51.1% were admitted from hospitals, 13.1% were admitted from other places and 4% were admitted from another nursing home.

Source of Payments

Table XLIV reveals that 696, 91.8%, new admissions during 2013 were admitted under Medicaid. The remaining 8.2% were admitted by relatives and other sources.

Discharges and Deaths

Of the 757 discharges, 64.5% returned home, 18.8% transferred to other places, and 16.8% were discharged to hospitals. No deaths were reported in 2013.

Table XLVI displays total patient days, total admissions and total patients served by county.

Personal Care Homes

One hundred seventy seven personal care homes responded to the survey, which represents an increase of 5 over those responding in 2012. The following personal care homes opened during 2013.

Personal Care Home
Affordable Senior Care
The Cove at Seashore Highlands
Fondern Assisted Living
Harmony Court Assisted Living
Silas Personal Care Home
Sincere Home Care
Saltillo Assisted Living
Haven House
In Loving Arms
New Country Living
Southern Pines
Community Development Assisted Living
The Blake at Flowood
Buckman Enrichment Home

Three personal care homes changed names during the reporting period. Scott-Dell Cottage is now Booneville Assisted Living, Magnolia Residential Living is now River Birch Estate Assisted Living, and Oak Tree Plantation is now Oak Tree Manor Assisted Living

The following personal care homes changed licensed bed capacity during the reporting period.

	2012 Beds	2013 Beds
Atwood Personal Care Home	32	34
Bee Hive Homes of Carthage	15	16
Bee Hive Homes of Marion	15	16
Bee Hive Homes of Philadelphia	12	15
Booneville Assisted Living	34	36
Community Development Assisted Living	12	13
Community Development Assisted Living II	15	17
Country Comfort	16	15
Country Meadow Personal Care Home	12	8
Emeritus at Biloxi	89	105
House of Faith	9	15
Lemoyne Place Assisted Living	38	48
Lynnwood Senior Care	13	12
Oakmont Manor	10	18
Residence at Bay Cove	92	142
River Birch Estate Assisted Living	27	21
The Gardens	52	72

The following personal care homes closed or did not respond to the survey.

County Personal Care Home

Harrison Serenity Springs Personal Care Home Hinds Community Welfare and Health Center

Creation Elite Residential Home Paradise Cove Assisted Living

Pope Personal Care Home

Jackson Kare Med Assisted Living Lincoln New Dawn Retirement Center

Pearl River Southern Oaks Personal Care Home

Scott Bee Hive Homes of Forest

Stone Christain Fellowship Home Assisted Living

Table I

Nursing Facility Bed Count, Patient Census, Patients Served, and New Admissions as of December 31, 2013

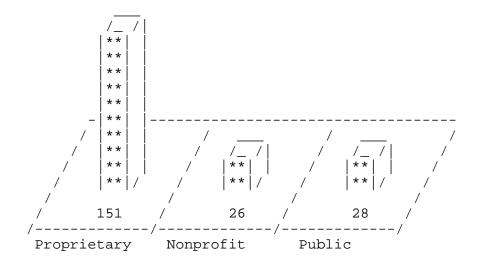
	2011	2012	2013
Counties with Nursing Facilities on Decemb	er 31 81	81	81
Nursing Facilities on December 31:	205	205	206
Bed Count on December 31:	19,221	19,163	19,076
Patients on December 31:	16,901	16,742	16,675
Patients Served During the Year:	36,591	37,535	39,130
New Admissions During the Year:	19,630	20,629	22,426
Live Discharges During the Year:	15,809	16,783	18,282
Deaths During the Year:	3,881	4,010	4,173
Patient Days During the Year:	6,186,326	6,170,964	6,013,262

Appendix B has data for 1961-2010

Table II

Nursing Facility Ownership and Percentage Distribution by Number of Nursing Homes and Licensed Beds as of December 31, 2013

	Nursing Facilities	Percent	Licensed Beds	Percent
Total	205	100.00	19,076	100.00
Proprietary Nonprofit Public	151 26 28	73.66 12.68 13.66	14,154 2,145 2,777	74.20 11.24 14.56



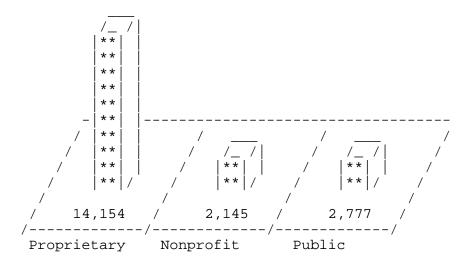


Table III

Nursing Facility Employees and Percentage Distribution
By Title and Whether Full-Time or Part-Time as of December 31, 2013

	Total		Full-Time		Part-Time	
Employees by Type	Number 1	Percent	Number 1	Percent	Number	Percent
Total	22,015	100.0	17,301	100.0	4,714	100.0
Administrator	262	1.2	242	1.4	20	0.4
Clerical	690	3.1	601	3.5	89	1.9
R.N.	2,043	9.3	1,405	8.1	638	13.5
L.P.N.	4,018	18.3	3,024	17.5	994	21.1
Aide, Orderly	8,596	39.0	7,142	41.3	1,454	30.8
Maid, Housekeeper	1,325	6.0	1,127	6.5	198	4.2
Laundry Worker	590	2.7	485	2.8	105	2.2
Dietitian (ADA)	175	0.8	30	0.2	145	3.1
Food Service Supervisor	227	1.0	212	1.2	15	0.3
Cook, Other Food Worker	1,953	8.9	1,578	9.1	375	8.0
Physical Therapist	247	1.1	113	0.7	134	2.8
Pharmacist	197	0.9	17	0.1	180	3.8
Other	1,692	7.7	1,325	7.7	367	7.8

Table IV

Licensed Bed Capacity and Beds Set Up and Staffed for Nursing Facilities as of December 31, 2013

Nursing Facility	I County	Licensed Beds	Beds Set Up and Staffed
Total		19,076	18,922
Adams County Nursing Center	Adams	100	100
Arbor Walk Healthcare Center	Washington	60	60
Arrington Living Center	Covington	60	60
Ashland Health & Rehab	Benton	60	60
Attala County Nursing Center	Attala	120	119
Aurora Health & Rehab	Lowndes	120	120
Azalea Gardens Nursing Center	Stone	103	103
Baldwyn Nursing Facility	Lee	107	107
Baptist Leake Extended Care Facility	Leake	44	44
Bedford Alzheimers Care Center	Forrest	20	20
Bedford Care Center Monroe Hall	Forrest	60	60
Bedford Care Center of Hattiesburg	Forrest	152	152
Bedford Care Center of Marion	Lauderdale	120	120
Bedford Care Center of Mendenhall	Simpson	60	60
Bedford Care Center of Newton	Newton	120	117
Bedford Care Center of Petal	Forrest	60	60
Belhaven Senior Care	Hinds	60	60
Billdora Senior Care	Walthall	77	77
Biloxi Community Living Center	Harrison	180	180
Bolivar Medical Center LTC	Bolivar	35	35
Boyington Health Care Facility	Harrison	180	180
Brandon Court	Rankin	100	100
Brandon Nursing & Rehab Center	Rankin	230	230
Briar Hill Rest Home	Rankin	60	60
Bruce Community Living Center	Calhoun	35	35
Calhoun Health Services Nursing Home	Calhoun	120	120
Camellia Estates	Pike	30	30
Care Center of Aberdeen	Monroe	120	109
Care Center of Laurel	Jones	120	120
Cedars Health Center	Lee	140	140
Chadwick Nursing & Rehab	Hinds	102	100
Choctaw Nursing Center	Choctaw	60	60
Choctaw Residential Center	Neshoba	120	120
Claiborne County Senior Care	Claiborne	77	77
Clarksdale Nursing Center	Coahoma	112	112
Cleveland Nursing & Rehab Center	Bolivar	120	120
Clinton Healthcare	Hinds	121	121
ComfortCare Nursing Center	Jones	126	126
Community Place	Hinds	60	60
Compere's Nursing Home	Hinds	60	60
Copiah Living Center	Copiah	60	60
Cornerstone Health & Rehab Corinth	Alcorn	95	95
Table IV Contin	ued		

## Licensed Bed Capacity and Beds Set Up and Staffed for Nursing Facilities as of December 31, 2013

	L	icensed	Beds Set Up
Nursing Facility	County	Beds	and Staffed
Cottage Grove Nursing Home	Hinds	120	120
Countrybrook Living Center	Lincoln	121	121
Courtyard Rehab & Healthcare	Pike	145	145
Courtyards Community Living Center	Itawamba	66	66
Covenant Health & Rehab of Picayune	Pearl River		120
Covenant Health & Rehab of Vicksburg	Warren	120	120
Covington County Nursing Center	Covington	60	60
Crown Health & Rehab of Natchez	Adams	58	58
Crystal Health & Rehab of Greenwood	Leflore	110	110
DeSoto Healthcare Center	DeSoto	120	120
Dixie White House Nursing Home	Harrison	60	60
Driftwood Nursing Center	Harrison	151	151
Dugan Memorial Home	Clay	60	60
Dunbar Village Terrace	Hancock	70	70
Floy Dyer Manor	Chickasaw	66	66
Forest Hill Nursing Center	Hinds	87	87
George Regional Health & Rehab Center	George	19	19
GlenOaks Nursing Center	George	60	60
Glenburney Healthcare & Rehab	Adams	96	96
	Leflore	180	180
Golden Age Nursing Home Golden Living Center Carthage	Leake	99	99
	Monroe	152	152
Golden Living Center Amory	Panola	132	130
Golden Living Center Batesville	Lincoln	58	58
Golden Living Center Brook Manor		120	120
Golden Living Center Eason	Lee Webster	119	119
Golden Living Center Eupora		120	120
Golden Living Center Meridian	Lauderdale	140	140
Golden Living Center Ripley	Tippah		
Golden Living Center Southaven	DeSoto	140	140
Golden Living Center Tylertown Grace Health & Rehab of Grenada	Walthall	60 127	60
Graceland Care Center	Grenada	137	137
	Pontotoc	60 120	60
Graceland Care Center of New Albany	Union	120	120
Graceland Care Center of Oxford	Lafayette	180	180
Greenbough Nursing Center	Coahoma	66	60
Greenbriar Nursing Center	Harrison	106	105
Greene Rural Health Center	Greene	60 110	60
Grenada Living Center	Grenada	110	110
Hattiesburg Health & Rehab	Forrest	184	184
Haven Hall Healthcare Center	Lincoln	81	81
Heritage House Nursing Center	Warren	60 54	60
Heritage Manor of Rolling Fork	Sharkey	54	54
Highland Home	Madison	120	120
Hillcrest Nursing Center Table IV Contin	Simpson	120	120

## Licensed Bed Capacity and Beds Set Up and Staffed for Nursing Facilities as of December 31, 2013

	Li	censed	Beds Set Up
Nursing Facility	County	Beds	and Staffed
IIillen Manau IIaaleh C Dahah	No alo olo o	60	60
Hilltop Manor Health & Rehab	Neshoba	60 105	60 105
Hinds County Nursing & Rehab Center	Hinds	105	105
Holmes County Long Term Care	Holmes	70	70
Humphreys County Nursing Center	Humphreys	60	60
J.G. Alexander Nursing Center	Newton	60	60
Jaquith Nursing Home Adams Inn	Rankin	133	106
Jaquith Nursing Home Jaquith Inn	Rankin	87	82
Jaquith Nursing Home Jefferson Inn	Rankin	86	84
Jaquith Nursing Home Madison Inn	Rankin	85	83
Jaquith Nursing Home Monroe Inn	Rankin	88	44
James T Champion Nursing Facility	Lauderdale	105	105
Jasper County Nursing Home	Jasper	110	110
Jefferson County Nursing Home	Jefferson	59	59
Jefferson Davis Community Hospital	Jeff Davis	60	60
Jones County Rest Home	Jones	122	122
Joy Health & Rehab of Cleveland	Bolivar	75	75
Lackey Convalescent Home	Scott	20	20
Lakeland Nursing & Rehab Center	Hinds	105	105
Lakeside Living Center	Clarke	120	120
Lakeview Nursing Center	Harrison	105	105
Lamar Healthcare & Rehab Center	Lamar	120	120
Landmark Nursing & Rehab Center	Prentiss	80	80
Landmark of DeSoto	DeSoto	60	60
Lauralwood Community Living Center	Jones	60	60
Lawrence County Nursing Center	Lawrence	60	60
Leakesville Rehab & Nursing Center	Greene	60	60
Legacy Manor Nursing & Rehab	Washington	60	60
Lexington Manor Senior Care	Holmes	68	68
Liberty Community Living Center	Amite	80	80
Liberty Health & Rehab of Indianola	Sunflower	75	75
Longwood Community Living Center	Prentiss	64	64
Louisville Healthcare	Winston	60	60
Mississippi Care Center of Alcorn County	Alcorn	125	125
Mississippi Care Center of Morton	Scott	120	120
Mississippi State Veterans Home Collins	Covington	150	150
Mississippi State Veterans Home Jackson	Hinds	150	150
Mississippi State Veterans Home Kosciusko	Attala	150	150
Mississippi State Veterans Home Oxford	Lafayette	150	150
Madison County Nursing Home	Madison	95	95
Magnolia Senior Care	Hinds	60	60
Manhannan Nursing & Rehab Center	Hinds	180	180
Martha Coker Green House Home	Yazoo	60	60
McComb Nursing & Rehab Center	Pike	140	140
Meadville Convalescent Home	Franklin	60	60
Table IV Conti		0.0	00

Table IV Continued

Licensed Bed Capacity and Beds Set Up and Staffed

for Nursing Facilities as of December 31, 2013

Nursing Facility	Lic County	ensed Beds	_
1.0122119 1.0011101		2000	0.1101 2 0 0.1 1 0 0.1
Meridian Community Living Center	Lauderdale	58	47
Methodist Specialty Care Center	Rankin	60	60
Mississippi Care Center of DeKalb	Kemper	60	60
Mississippi Care Center of Greenville	Washington	116	116
Neshoba County Nursing Home	Neshoba	160	160
Noxubee County Nursing Home	Noxubee	60	60
Oak Grove Retirement Home	Bolivar	60	60
Oasis Health & Rehab of Yazoo	Yazoo	180	180
Ocean Springs Nursing Center	Jackson	115	110
Pearl River County Nursing Home	Pearl River	126	126
Perry County Nursing Center	Perry	60	60
Pine Crest Guest Home	Copiah	120	115
Pine View Health Care Center	Wayne	90	90
Plaza Community Living Center	Jackson	120	120
Pleasant Hills Community Center	Hinds	120	120
Pontotoc Health Services	Pontotoc	44	44
	Lauderdale	91	91
Poplar springs Nursing Center			
Queen City Nursing Center	Lauderdale	84	80
Quitman County Nursing Home	Quitman	60	60
Reginald P White Nursing Facility	Lauderdale	105	105
Rest Haven Health & Rehab	Tippah	60	60
River Chase Village	Jackson	60	60
River Heights Healthcare Center	Washington	60	60
River Place Nursing Center	Monroe	60	60
Riverview Nursing & Rehab Center	Leflore	112	112
Rolling Acres Retirement Center	Smith	121	121
Ruleville Nursing & Rehab Center	Sunflower	109	109
Sardis Community Nursing Home	Panola	60	60
Senatobia Convalescent Center	Tate	120	120
Shady Lawn Health & Rehab	Warren	100	92
Shearer Richardson Memorial Nursing Home	Chickasaw	73	73
Shelby Nursing & Rehab Center	Bolivar	60	60
Silver Cross Health & Rehab	Lincoln	60	60
Singing River Rehab & Nursing	Jackson	160	160
Song Health & Rehab of Columbia	Marion	119	119
St Catherine's Village Siena Center	Madison	120	120
Starkville Manor Helthcare	Oktibbeha	119	119
Stone County Nursing & Rehab Center	Stone	59	59
Sunplex	Jackson	73	73
Sunshine Health Care	Pontotoc	60	60
Tallahatchie General Hospital ECF	Tallahatchie	98	98
The Arbor	Madison	60	60
The Carrington Nursing Center	Oktibbeha	60	60
The Grove	Marion	80	80
Table IV Contin	1164		

Licensed Bed Capacity and Beds Set Up and Staffed for Nursing Facilities as of December 31, 2013

	Lic	ensed	Beds Set Up
Nursing Facility	County	Beds	and Staffed
The Meadows	Itawamba	130	130
The Myrtles Nursing Center	Marion	98	98
The Nichols Center	Madison	60	60
The Oaks Rehab & Healthcare	Lauderdale	82	80
Tippah County Nursing Home	Tippah	40	40
Tishomingo Community Living Center	Tishomingo	73	73
Tishomingo Manor	Tishomingo	105	105
Trinity Healthcare Center	Lowndes	60	60
Trinity Mission Health & Rehab	Marshall	120	120
Trinity Mission Health & Rehab	Hinds	145	145
Trinity Mission Health & Rehab	Marshall	60	60
Tunica Nursing Home	Tunica	60	60
Tupelo Nursing & Rehab Center	Lee	120	120
Union County Health & Rehab Center	Union	60	60
Vaiden Community Living Center	Carroll	60	60
Vicksburg Convalescent Center	Warren	100	89
Vineyard Court Nursing Center	Lowndes	60	56
Walter B Crook Nursing Facility	Sunflower	60	60
Washington Care Center	Washington	60	60
Webster Health Services Nursing	Webster	35	35
West Point Community Living Center	Clay	100	100
Whitfield Nursing Home	Alcorn	44	44
Wilkinson County Senior Care	Wilkinson	105	105
Willow Creek Retirement Center	Hinds	88	88
Windham House of Hattiesburg	Lamar	60	60
Windsor Place Nursing & Rehab	Lowndes	140	140
Winona Manor Healthcare & Rehab	Montgomery	120	120
Winston County Nursing Home	Winston	120	120
Wisteria Gardens	Rankin	52	52
Woodland Village Nursing Center	Hancock	132	132
Yalobusha County Nursing Home	Yalobusha	122	122

Table V

2013 Nursing Facility Licensed Beds, Occupancy Rates and Average Daily Census

Facility	Licensed Beds	Occ Rate	ADC
Total	19,076	87.46*	16,361.61
Adams County Adams County Nursing Center Crown Health & Rehab of Natchez Glenburney Healthcare & Rehab	254	77.89	197.82
	100	72.44	72.44
	58	83.56	48.46
	96	80.12	76.92
Alcorn County	264	88.79	234.40
Cornerstone Health & Rehab Corinth	95	92.68	88.04
Mississippi Care Center of Alcorn County	125	93.28	116.60
Whitfield Nursing Home	44	67.62	29.76
Amite County Liberty Community Living Center	80	98.06	78.46
Attala County	270	86.26	231.52
Attala County Nursing Center	120	74.18	89.02
Mississippi State Veterans Home Kosciusko	150	95.00	142.50
Benton County Ashland Health & Rehab	60	92.82	55.68
Bolivar County Bolivar Medical Center LTC Cleveland Nursing & Rehab Center Joy Health & Rehab of Cleveland Oak Grove Retirement Home Shelby Nursing & Rehab Center	350	94.06	272.80
	35	94.06	32.92
	120	94.68	113.62
	75	92.36	69.28
	60	94.96	56.98
	60	N/A	N/A
Calhoun County	155	82.35	127.64
Bruce Community Living Center	35	92.52	32.38
Calhoun Health Services Nursing Home	120	79.38	95.26
Carroll County Vaiden Community Living Center	60	91.98	55.18
Chickasaw County	139	91.96	127.82
Floy Dyer Manor	66	95.74	63.18
Shearer Richardson Memorial Nursing Home	73	88.54	64.64
Choctaw County Choctaw Nursing Center	60	95.60	57.36

<sup>\*</sup>Based on 18,836 licensed beds.

2013 Nursing Facility Licensed Beds, Occupancy Rates and Average Daily Census

Facility	Licensed Beds	Occ Rate	ADC
Claiborne County Claiborne County Senior Care	77	66.62	51.30
Clarke County Lakeside Living Center	120	96.04	115.24
Clay County	160	72.46	115.94
Dugan Memorial Home	60	93.40	56.04
West Point Community Living Center	100	59.90	59.90
Coahoma County	178	83.34	148.34
Clarksdale Nursing Center	112	84.48	94.62
Greenbough Nursing Center	66	81.40	53.72
Copiah County	180	85.43	153.78
Copiah Living Center	60	93.66	56.20
Pine Crest Guest Home	120	81.32	97.58
Covington County	270	85.77	231.56
Arrington Living Center	60	92.82	55.68
Covington County Nursing Center	60	90.96	54.58
Mississippi State Veterans Home Collins	150	80.88	121.30
DeSoto County	320	92.36	295.54
DeSoto Healthcare Center	120	94.58	113.48
Landmark of DeSoto	60	91.10	54.66
Golden Living Center Southaven	140	91.00	127.40
Forrest County Bedford Alzheimers Care Center Bedford Care Center of Hattiesburg Bedford Care Center Monroe Hall Bedford Care Center of Petal Hattiesburg Health & Rehab	476	95.64	455.24
	20	97.64	19.52
	152	93.56	142.22
	60	97.04	58.22
	60	98.06	58.84
	184	95.90	176.44
Franklin County Meadville Convalescent Home	60	90.68	54.40
George County	79	88.30	69.76
George Regional Health & Rehab Center	19	86.86	16.50
GlenOaks Nursing Center	60	88.76	53.26

2013 Nursing Facility Licensed Beds, Occupancy Rates and Average Daily Census

Facility	Licensed Beds	Occ Rate	ADC
Greene County	120	91.57	109.90
Greene Rural Health Center	60	96.16	57.70
Leakesville Rehab & Nursing Center	60	86.98	52.20
Grenada County	247	81.72	201.86
Grace Health & Rehab of Grenada	137	78.26	107.20
Grenada Living Center	110	86.06	94.66
Hancock County	202	83.11	167.86
Dunbar Village Terrace	70	89.90	62.92
Woodland Village Nursing Center	132	79.50	104.94
Harrison County Biloxi Community Living Center Boyington Health Care Facility Dixie White House Nursing Home Driftwood Nursing Center Greenbriar Nursing Center Lakeview Nursing Center	782	82.14	642.32
	180	58.98	141.54
	180	81.88	147.38
	60	96.68	58.00
	151	80.42	121.44
	106	69.00	73.14
	105	96.02	100.82
Hinds County Belhaven Senior Care Chadwick Nursing & Rehab Clinton Healthcare Community Place Compere's Nursing Home Cottage Grove Nursing Home Forest Hill Nursing Center Hinds County Nursing & Rehab Center Lakeland Nursing & Rehab Center Magnolia Senior Care Manhannan Nursing & Rehab Center Mississippi State Veterans Home Jackson Pleasant Hills Community Center Trinity Mission Health & Rehab Willow Creek Retirement Center	1,563	91.16	1,424.88
	60	88.62	53.16
	102	93.56	95.42
	121	93.06	112.60
	60	89.76	53.86
	60	96.76	58.06
	120	80.74	96.88
	87	95.30	82.90
	105	78.16	82.08
	105	95.44	100.20
	60	92.68	55.62
	180	95.18	171.32
	150	93.80	140.70
	120	85.64	102.78
	145	94.24	136.64
	88	93.94	82.66
Holmes County	138	83.15	114.74
Holmes County Long Term Care	70	78.54	54.98
Lexington Manor Senior Care	68	87.88	59.76
Humphreys County Humphreys County Nursing Center	60	90.36	54.22

2013 Nursing Facility Licensed Beds, Occupancy Rates

### and Average Daily Census

Facility	Licensed Beds	Occ Rate	ADC
Itawamba County	196	86.91	170.34
Courtyards Community Living Center	66	79.96	52.76
The Meadows	130	90.44	117.58
Jackson County Ocean Springs Nursing Center Plaza Community Living Center River Chase Village Singing River Rehab & Nursing Sunplex	528	79.07	417.50
	115	87.40	100.52
	120	75.34	90.40
	60	89.18	53.52
	160	66.86	106.98
	73	90.50	66.08
Jasper County Jasper County Nursing Home	110	97.48	107.22
Jefferson County Jefferson County Nursing Home	59	82.54	48.70
Jeff Davis County Jefferson Davis Community Hospital	60	81.34	48.80
Jones County Care Center of Laurel ComfortCare Nursing Center Jones County Rest Home Lauralwood Community Living Center	428	92.71	341.16
	120	85.20	102.24
	126	97.84	123.28
	122	94.80	115.64
	60	N/A	N/A
Kemper County Mississippi Care Center of DeKalb	60	94.78	56.86
Lafayette County	330	84.65	166.48
Graceland Care Center of Oxford	180	76.04	136.86
Mississippi State Veterans Home Oxford	150	92.54	29.62
Lamar County	180	65.39	117.72
Lamar Healthcare & Rehab Center	120	51.68	62.02
Windham House of Hattiesburg	60	92.82	55.70
Lauderdale County Bedford Care Center of Marion James T Champion Nursing Facility Golden Living Center Meridian Meridian Community Living Center Poplar Springs Nursing Center Queen City Nursing Center	765	84.58	647.07
	120	88.96	106.76
	105	89.26	93.72
	120	86.70	104.04
	58	66.56	38.60
	91	83.86	76.32
	84	74.93	62.95

Table V Continued

2013 Nursing Facility Licensed Beds, Occupancy Rates and Average Daily Census

	Licensed	Occ	
Facility	Beds	Rate	ADC
Reginald P White Nursing Facility	105	82.34	86.46
The Oaks Rehab & Healthcare	82	95.38	78.22
THE Cars Reliad & Healthcare	02	95.30	70.22
Lawrence County			
Lawrence County Nursing Center	60	95.58	57.36
hawrence country narsing center	00	23.30	37.30
Leake County	143	98.72	141.18
Baptist Leake Extended Care Facility	44	99.40	43.74
Golden Living Center Carthage	99	98.42	97.44
dorach bring center daronage		70.12	,,,,,
Lee County	487	93.40	454.84
Baldwyn Nursing Facility	107	91.48	97.88
Cedars Health Center	140	95.26	133.36
Golden Living Center Eason	120		107.22
Tupelo Nursing & Rehab Center	120	96.98	116.38
Leflore County	402	75.81	304.76
Crystal Health & Rehab of Greenwood	110	89.00	97.90
Golden Age Nursing Home	180	81.86	147.34
Riverview Nursing & Rehab Center	112	53.14	59.52
J 1 1 1 1 1 1 1 1 1 1 1 1 1 1 1 1 1 1 1			
Lincoln County	320	83.24	266.36
Countrybrook Living Center	121	73.14	88.50
Golden Living Center Brook Manor	58	93.84	54.42
Haven Hall Healthcare Center	81	83.92	67.98
Silver Cross Health & Rehab	60	92.44	55.46
Lowndes County	380	87.73	333.37
Aurora Health & Rehab	120	80.54	96.64
Trinity Healthcare Center	60	96.56	57.94
Vineyard Court Nursing Center	60	86.53	49.79
Windsor Place Nursing & Rehab	140	92.14	129.00
Madison County	455	91.84	417.88
Highland Home	120	87.00	104.40
Madison County Nursing Home	95	98.90	93.96
St Catherine's Village Siena Center	120	94.34	113.22
The Arbor	60	87.66	52.60
The Nichols Center	60	89.48	53.70
Marion County	297	88.74	263.58
Song Health & Rehab of Columbia	119	84.62	100.70
The Grove	80	96.54	77.24
The Myrtles Nursing Center	98	87.38	85.64

2013 Nursing Facility Licensed Beds, Occupancy Rates and Average Daily Census

Facility	Licensed Beds	Occ Rate	ADC
Marshall County		96.85	174.34
Trinity Mission Health & Rehab of Great		100.00	60.00
Trinity Mission Health & Rehab of Holly		95.28	114.34
Monroe County	332	86.56	287.38
Care Center of Aberdeen	120	77.76	93.30
Golden Living Center Amory	152	90.60	137.70
River Place Nursing Center	60	93.96	56.38
Montgomery County Winona Manor Healthcare & Rehab	120	90.00	108.00
Neshoba County	340	96.19	327.06
Choctaw Residential Center	120	94.46	113.34
Hilltop Manor Health & Rehab	60	93.76	56.26
Neshoba County Nursing Home	160	98.40	157.46
Newton County	180	90.35	162.64
Bedford Care Center of Newton	120	87.20	104.64
J.G. Alexander Nursing Center	60	96.66	58.00
Noxubee County Noxubee County Nursing Home	60	96.80	58.08
Oktibbeha County	179	91.59	163.94
The Carrington Nursing Center	60	91.92	55.16
Starkville Manor Helthcare	119	91.42	108.78
Panola County	190	87.14	169.38
Golden Living Center Batesville	130	90.10	117.14
Sardis Community Nursing Home	60	87.06	52.24
Pearl River County	246	83.28	204.88
Covenant Health & Rehab of Picayune	120	91.20	109.44
Pearl River County Nursing Home	126	75.74	95.44
Perry County Perry County Nursing Center	60	85.54	51.32
Pike County	315	89.85	283.00
Camellia Estates	30	77.42	23.22
Courtyard Rehab & Healthcare	145	90.44	131.12
McComb Nursing & Rehab Center	140	91.90	128.66

2013 Nursing Facility Licensed Beds, Occupancy Rates and Average Daily Census

Licensed Occ

Facility	Beds	Rate	ADC
Pontotoc County Graceland Care Center Pontotoc Health Services Sunshine Health Care	164	95.81	157.14
	60	94.24	56.54
	44	99.38	43.74
	60	94.76	56.86
Prentiss County	144	88.42	127.32
Landmark Nursing & Rehab Center	80	91.48	73.18
Longwood Community Living Center  Quitman County  Quitman County Nursing Home	64	84.60 89.34	54.14 53.60
Rankin County	981	85.92	842.90
Brandon Court	100	95.44	95.44
Brandon Nursing & Rehab Center	230	93.50	215.06
Briar Hill Rest Home Jaquith Nursing Home Adams Inn Jaquith Nursing Home Jaquith Inn Jaquith Nursing Home Jefferson Inn	60	90.88	54.52
	133	59.68	79.38
	87	91.76	79.84
	86	88.98	76.52
Jaquith Nursing Home Madison Inn Jaquith Nursing Home Monroe Inn Methodist Specialty Care Center Wisteria Gardens	85	89.54	76.10
	88	68.68	60.44
	60	98.30	58.98
	52	89.66	46.62
Scott County	140	95.18	133.24
Lackey Convalescent Home	20	90.32	18.06
Mississippi Care Center of Morton	120	95.98	115.18
Sharkey County Heritage Manor of Rolling Fork	54	84.50	45.64
Simpson County	180	92.96	55.78
Bedford Care Center of Mendenhall	60	92.96	55.78
Hillcrest Nursing Center	120	N/A	N/A
Smith County Rolling Acres Retirement Center	121	70.38	85.16
Stone County	162	67.92	110.04
Azalea Gardens Nursing Center	103	71.28	73.42
Stone County Nursing & Rehab Center	59	62.06	36.62

## 2013 Nursing Facility Licensed Beds, Occupancy Rates and Average Daily Census

	Licensed	Occ	
Facility	Beds	Rate	ADC

Sunflower County Liberty Health & Rehab of Indianola Walter B Crook Nursing Facility Ruleville Nursing & Rehab Center	244 75 60 109	96.03 88.56 99.26 99.39	66.42 59.56
Tallahatchie County Tallahatchie General Hospital ECF	98	89.50	87.70
Tate County Senatobia Convalescent Center	120	94.08	112.88
Tippah County	240	84.87	203.68
Golden Living Center Ripley	140	80.72	113.00
Rest Haven Health & Rehab	60	88.10	52.86
Tippah County Nursing Home	40	94.56	37.82
Tishomingo County	178	87.59	
Tishomingo Community Living Center	73	90.94	
Tishomingo Manor	105	85.26	
Tunica County Tunica Nursing Home	60	40.37	54.22
Union County	180	83.86	150.94
Graceland Care Center of New Albany	120	78.32	93.98
Union County Health & Rehab Center	60	94.94	56.96
Walthall County	137	82.95	113.64
Billdora Senior Care	77	79.22	61.00
Golden Living Center Tylertown	60	87.74	52.64
Warren County	380	82.01	311.66
Covenant Health & Rehab of Vicksburg	120	72.76	87.32
Heritage House Nursing Center	60	93.62	56.18
Shady Lawn Health & Rehab	100	81.62	81.62
Vicksburg Convalescent Center	100	86.54	86.54
Washington County Arbor Walk Healthcare Center Legacy Manor Nursing & Rehab Mississippi Care Center of Greenville River Heights Healthcare Center Washington Care Center	356 60 60 116 60	87.24 89.05 90.28 89.34 79.72 85.88	

## 2013 Nursing Facility Licensed Beds, Occupancy Rates and Average Daily Census

	Licensed	Occ	
Facility	Beds	Rate	ADC

0.0	06.00	86.49
90	96.00	00.49
154		
33	JJ.49	34.02
105	81.16	85.22
180	92.88	167.20
120	92.88	111.46
122	97.62	119.08
240	02 22	221.58
180	91.66	165.00
	119 35 105 180 60 120 122 240 60	154 90.27 119 87.56 35 99.49 105 81.16 180 92.88 60 92.90 120 92.88 122 97.62 240 92.32 60 94.30

Table VI

Nursing Facility Bed Count by County and Type of Accommodation as of December 31, 2013

	То	tai	1
Lic	en	sec	ď

	Licensed					
County	Beds	Total	Private	Semi-Private	Ward	
Total	19,076	18,922	3,314	14,734	874	
Adams	254	254	24	222	8	
Alcorn	264	264	36	228	0	
Amite	80	80	16	64	0	
Attala	270	269	17	240	12	
Benton	60	60	4	56	0	
Bolivar	350	350	46	250	54	
Calhoun	155	155	31	124	0	
Carroll	60	60	16	44	0	
Chickasaw	139	139	75	64	0	
Choctaw	60	60	36	24	0	
Claiborne	77	77	3	74	0	
Clarke	120	120	6	114	0	
Clay	160	160	38	122	0	
Coahoma	178	172	6	166	0	
Copiah	180	175	25	150	0	
Covington	270	270	18	240	12	
DeSoto	320	320	42	278	0	
Forrest	476	476	64	406	6	
Franklin	60	60	12	48	0	
George	79	79	5	74	0	
Greene	120	120	42	78	0	
Grenada	247	247	12	184	51	
Hancock	202	202	38	164	0	
Harrison	782	781	91	684	6	
Hinds	1,563	1,561	178	1,234	149	
Holmes	138	138	18	120	0	
Humphreys	60	60	2	58	0	
Itawamba	196	196	22	174	0	
Jackson	528	523	81	418	24	
Jasper	110	110	58	46	6	
Jefferson	59	59	9	50	0	
Jeff Davis	60	60	28	32	0	
Jones	428	428	10	414	4	
Kemper	60	60	4	56	0	
Lafayette	330	330	28	290	12	
Lamar	180	180	50	130	0	
Lauderdale	765	748	140	600	8	
Lawrence	60	60	10	50	0	
Leake	143	143	43	100	0	
Lee	487	487	168	280	39	
Leflore	402	402	80	322	0	
		Table VI C				

## Nursing Facility Bed Count by County and Type of Accommodation as of December 31, 2013 $\,$

Total Licensed

	Licensed				
County	Beds	Total	Private	Semi-Private	Ward
Lincoln	320	320	22	298	0
Lowndes	380	376	55	300	21
Madison	455	455	179	276	0
Marion	297	297	53	226	18
Marshall	180	180	10	170	0
Monroe	332	321	22	290	9
Montgomery	120	120	38	82	0
Neshoba	340	340	142	198	0
Newton	180	177	11	166	0
Noxubee	60	60	4	56	0
Oktibbeha	179	179	9	170	0
Panola	190	190	49	102	39
Pearl River	246	246	54	192	0
Perry	60	60	8	52	0
Pike	315	315	49	266	0
Pontotoc	164	164	46	118	0
Prentiss	144	144	3	138	3
Quitman	60	60	2	58	0
Rankin	981	901	201	398	302
Scott	140	140	13	124	3
Sharkey	54	54	4	50	0
Simpson	180	180	8	172	0
Smith	121	121	7	114	0
Stone	162	162	10	152	0
Sunflower	244	244	68	176	0
Tallahatchie	98	98	94	4	0
Tate	120	120	6	114	0
Tippah	240	240	48	192	0
Tishomingo	178	178	91	78	9
Tunica	60	60	2	58	0
Union	180	180	6	170	4
Walthall	137	137	7	130	0
Warren	380	361	37	288	36
Washington	356	356	94	250	12
Wayne	90	90	2	88	0
Webster	154	154	44	110	0
Wilkinson	105	105	9	96	0
Winston	180	180	64	116	0
Yalobusha	122	122	44	78	0
Yazoo	240	240	67	146	27

Table VII

Nursing Facility Bed Count and Percentage Distribution by Type of Accommodation as of December 31, 2013

	Total	Percent
Licensed Bed Capacity	19,076	100.0
Total Beds Set Up	18,922	99.2
Private	3,314	17.5
Semi-Private	14,734	77.9
Ward	874	4.6

Table VIII

Nursing Facilities by Bed Size as of December 31, 2013

	Total	Percent
Total	205	100.00
<60	18	8.78
60 to 119	120	58.54
120 to 179	59	28.78
180 to 239	8	3.90

Table IX

Nursing Facilities by Bed Size and County as of December 31, 2013

_	Under 60	60 to 119	120 to 179	180 to 239	Total
Total	18	120	59	8	205
Adams	1	2	0	0	3
Alcorn	1	1	1	0	3
Amite	0	1	0	0	1
Attala	0	0	2	0	2
Benton	0	1	0	0	1
Bolivar	1	3	1	0	5
Calhoun	1	0	1	0	2
Carroll	0	1	0	0	1
Chickasaw	0	2	0	0	2
Choctaw	0	1	0	0	1
Claiborne	0	1	0	0	1
Clarke	0	0	1	0	1
Clay	0	2	0	0	2
Coahoma	0	2	0	0	2
Copiah	0	1	1	0	2
Covington	0	2	1	0	3
DeSoto	0	1	2	0	3
Forrest	1	2	1	1	5
Franklin	0	1	0	0	1
George	1	1	0	0	2
Greene	0	2	0	0	2
Grenada	0	1	1	0	2
Hancock	0	1	1	0	2
Harrison	0	3	1	2	6
Hinds	0	9	5	1	15
Holmes	0	2	0	0	2
Humphreys	0	1	0	0	1
Itawamba	0	1	1	0	2
Jackson	0	3	2	0	5
Jasper	0	1	0	0	1
Jefferson	1	0	0	0	1
Jeff Davis	0	1	0	0	1
Jones	0	1	3	0	4
Kemper	0	1	0	0	1
Lafayette	0	0	1	1	2
Lamar	0	1	1	0	2
Lauderdale	1	5	2	0	8
Lawrence	0	1	0	0	1
Leake	1	1	0	0	2
Lee	0	1	3	0	4
Leflore	0	2	0	1	3
Lincoln	1	2	1	0	4
Lowndes	0	2	2	0	4
_0	Ŭ		IX Continued	0	-

Nursing Facilities by Bed Size and County as of December 31, 2013

	Under 60	60 to 119	120 to 179	180 to 239	Total
Madison	0	3	2	0	5
Marion	0	3	0	0	3
Marshall	0	1	1	0	2
Monroe	0	1	2	0	3
Montgomery	0	0	1	0	1
Neshoba	0	1	2	0	3
Newton	0	1	1	0	2
Noxubee	0	1	0	0	1
Oktibbeha	0	2	0	0	2
Panola	0	1	1	0	2
Pearl River	0	0	2	0	2
Perry	0	1	0	0	1
Pike	1	0	2	0	3
Pontotoc	1	2	0	0	3
Prentiss	0	2	0	0	2
Quitman	0	1	0	0	1
Rankin	1	7	1	1	10
Scott	1	0	1	0	2
Sharkey	1	0	0	0	1
Simpson	0	1	1	0	2
Smith	0	0	1	0	1
Stone	1	1	0	0	2
Sunflower	0	3	0	0	3
Tallahatchie	0	1	0	0	1
Tate	0	0	1	0	1
Tippah	1	1	1	0	3
Tishomingo	0	2	0	0	2
Tunica	0	1	0	0	1
Union	0	1	1	0	2
Walthall	0	2	0	0	2
Warren	0	3	1	0	4
Washington	0	5	0	0	5
Wayne	0	1	0	0	1
Webster	1	1	0	0	2
Wilkinson	0	1	0	0	1
Winston	0	1	1	0	2
Yalobusha	0	0	1	0	1
Yazoo	0	1	0	1	2

Table X

Patients Served During 2013
in Nursing Facilities by Age Group and Sex

Age	Total	Percent
Total	39,130	100.0
<18	6	0.0
18-44	774	2.0
45-64	5,746	14.7
65-74	8,261	21.1
75-84	12,348	31.6
>=85	11,702	29.9
Sex	39,130	100.0
Male	14,423	36.9
Female	24,707	63.1

Table XI

Number of Nursing Facility Patients by Sex in 2013

	Total	Male	Female
Total Patients December 31, 2012	16,704	5,698	11,006
New Admissions 2012	22,426	8,725	13,701
Discharges	18,282	7,075	11,207
Deaths	4,173	1,598	2,575
Total Patients December 31, 2013	16,675	5,750	10,925

Table XII

Ambulation Status of Patients in Nursing Facilities as of December 31, 2013 and Total Days of Patient Care

	Total	Percent
Total	16,675	100.0
Ambulant	6,441	38.4
Non-Ambulant	10,264	61.6
Total Patient Days	6,013,262	

Table XIII
2013 Nursing Home Admissions

Total	Percent
22,426	100.0
18,882	84.2
1,310	5.8
1,870	8.3
364	1.6
	22,426 18,882 1,310 1,870

Table XIV
2013 Nursing Home Admissions by Fee Source

	Total	Percent
Total	22,426	100.0
Medicare	16,174	72.1
Medicaid	3,162	14.1
Patients and/or Relatives	1,122	5.0
VA Sponsored	189	0.8
Welfare Only	4	0.0
Welfare and Other Services	11	0.0
All Other Sources	1,764	7.9

Table XV

Destination of Patients Discharged from Nursing Homes During 2013

	Total	Percent
Total	22,455	100.0
Deaths	4,173	18.6
Live Discharges	18,282	81.4
Returned to Own or Relatives Home	9,186	50.2
Transferred to Hospital	7,243	39.6
Transferred to Another Nursing Home	1,428	7.8
All Others	425	2.3

Table XVI
2013 Selected Skilled Nursing Facility Data

		Total	Total
	Patient Days	Admissions	Patients Served
Total	6,013,262	22,426	39,130
Adams	72,209	338	544
Alcorn	85,556	563	793
Amite	28,635	72	149
Attala	85,009	196	435
Benton	19,881	53	107
Bolivar	99,568	315	629
Calhoun	46,591	79	209
Carroll	20,142	54	103
Chickasaw	46,657	76	204
Choctaw	20,938	21	80
Claiborne	18,725	45	108
Clarke	42,065	84	198
Clay	42,317	142	271
Coahoma	54,143	156	309
Copiah	56,128	162	304
Covington	84,524	194	450
DeSoto	107,875	885	1,169
Forrest	166,160	564	1,017
Franklin	19,857	60	107
George	25,461	134	202
Greene	40,108	101	211
Grenada	73,681	245	462
Hancock	61,274	381	554
Harrison	234,444	1,581	2,214
Hinds	520,084	2,042	3,477
Holmes	41,883	76	193
Humphreys	19,791	42	98
Itawamba	62,178	437	593
Jackson	152,383	952	1,352
Jasper	39,138	38	145
Jefferson	17,774	59	109
Jeff Davis	17,815	36	82
Jones	124,523	506	875
Kemper	20,756	34	94
Lafayette	101,966	312	584
Lamar	42,964	192	311
Lauderdale	236,180	642	1,299
Lawrence	20,933	42	98
Leake	51,528	76	217
Lee	166,018	658	1,054
Leflore	111,236	309	627
Lincoln	97,224	351	613
Lowndes	121,680	458	793
		VI Continued	

2013 Selected Skilled Nursing Facility Data

		Total	Total
	Patient Days	Admissions	Patients Served
11	150 501		1 100
Madison	152,521	686	1,100
Marion	96,203	287	541
Marshall	63,631	404	572
Monroe	104,894	315	600
Montgomery	39,421	139	252
Neshoba	119,376	333	667
Newton	59,360	87	253
Noxubee	21,200	21	79
Oktibbeha	59,838	290	451
Panola	61,817	317	488
Pearl River	74,779	328	543
Perry	18,732	93	141
Pike	103,301	572	864
Pontotoc	57,353	118	275
Prentiss	46,475	137	264
Quitman	19,566	22	79
Rankin	307,668	1,108	1,983
Scott	48,635	101	229
Sharkey	16,656	75	122
Simpson	20,360	102	268
Smith	31,083	37	128
Stone	40,161	140	255
Sunflower	85,525	214	444
Tallahatchie	32,011	50	144
Tate	41,203	178	292
Tippah	74,350	298	499
Tishomingo	56,905	193	346
Tunica	19,792	49	105
Union	55,098	187	344
Walthall	41,480	90	209
Warren	113,749	536	874
Washington	113,366	395	720
Wayne	31,537	41	125
Webster	50,740	183	320
Wilkinson	31,104	44	128
Winston	61,028	154	319
Yalobusha	43,467	59	178
Yazoo	80,875	280	486

Table XVII

ICF/MR Bed Count, Patient Census, Patients Served, and New Admissions as of December 31, 2013

	2011	2012	2013
Counties with ICF/MRs on December 31	9	9	9
ICF/MRs on December 31:	16	16	16
Bed Count on December 31:	2,832	2,816	2,653
Patients on December 31:	2,677	2,568	2,481
Patients Served During the Year:	2,900	2,883	2,828
New Admissions During the Year:	207	206	239
Live Discharges During the Year:	181	269	298
Deaths During the Year:	42	46	49
Patient Days During the Year:	982,478	952,327	905,129

Appendix B has data for 1981-2010

Table XVIII

ICF/MR Ownership and Percentage Distribution
by Number of Homes and Licensed Beds as of December 31, 2013

	IC	ICF/MR		ed Beds
	Number	Percent	Number	Percent
Total	16	100.00	2,653	100.00
Proprietary	5	31.25	669	25.22
Nonprofit	2	12.50	65	2.45
Public	9	56.25	1,919	72.33

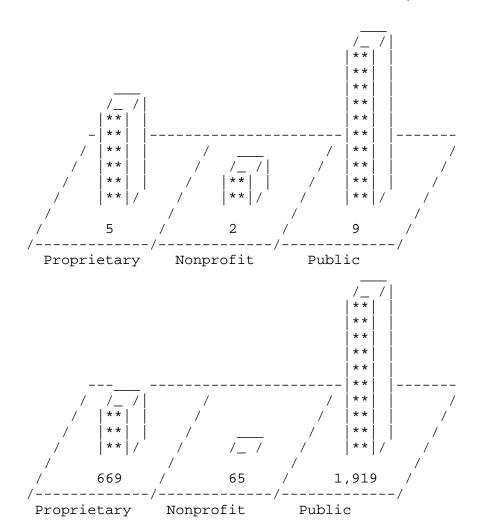


Table XIX  ${\tt ICF/MR\ Employees\ and\ Percentage\ Distribution}$  By Title and Whether Full-Time or Part-Time as of December 31, 2013

	То	tal	Full	l-Time	Part	-Time
Employees by Type	Number	Percent	Number	Percent	Number	Percent
Total	4,761	100.0	4,592	100.0	169	100.0
Administrator	106	2.2	104	2.3	2	1.2
Clerical	147	3.1	142	3.1	5	3.0
R.N.	118	2.5	108	2.4	10	5.9
L.P.N.	303	6.4	284	6.2	19	11.2
Aide, Orderly	2,703	56.8	2,633	57.3	70	41.4
Maid, Housekeeper	90	1.9	82	1.8	8	4.7
Laundry Worker	36	0.8	35	0.8	1	0.6
Dietitian (ADA)	28	0.6	14	0.3	14	8.3
Food Service Supervisor	20	0.4	20	0.4	0	0.0
Cook, Other Food Worker	173	3.6	161	3.5	12	7.1
Physical Therapist	11	0.2	4	0.1	7	4.1
Pharmacist	15	0.3	5	0.1	10	5.9
Other	1,011	21.2	1,000	21.8	11	6.5

Table XX

Licensed Bed Capacity and Beds Set Up and Staffed for ICF/MRs as of December 31, 2013

Facility	County	Licensed Beds	Beds Set Up and Staffed
ractificy	Courtey	Всав	and Starred
Total		2,653	2,542
Alexander Milne Home for Women	Jones	45	45
Canton Manor	Madison	132	132
Clover Circle ICF/MR	Jones	159	121
Delta Manor	Coahoma	132	132
Hillside ICF/MR	Jones	106	105
Hudspeth Regional Center	Rankin	415	406
Lincoln Residential Center	Lincoln	140	140
Millcreek ICF/MR	Simpson	125	125
Mississippi Adolescent Center	Lincoln	32	32
Paul D Cotten ICF/MR	Jones	94	94
Pecan Grove ICF/MR	Jones	228	204
Rolling Hills Developmental Center	Oktibbeha	140	140
Son Valley	Madison	20	20
South Mississippi Regional Center	Harrison	240	237
W L Jaquith ICF/MR	Simpson	160	152
Woodlane ICF/MR	Lafayette	485	457

Table XXI
2013 ICF/MR Licensed Beds, Occupancy Rates and Average Daily Census

Facility	Licensed Beds	Occ Rate	ADC
Total	2,653	95.08*	2,479.52
Coahoma County Delta Manor	132	99.96	131.94
Harrison County South Mississippi Regional Center	240	97.70	234.46
Jones County Alexander Milne Home for Women Clover Circle ICF/MR Hillside ICF/MR Paul D Cotten ICF/MR Pecan Grove ICF/MR	632 45 159 106 94 228	88.13 N/A 89.94 74.96 86.58 83.12	517.34 N/A 143.00 103.44 81.40 189.50
Lafayette County Woodlane ICF/MR	485	97.10	470.96
Lincoln County Lincoln Residential Center Mississippi Adolescent Center	172 140 32	98.79 100.00 92.54	169.62 140.00 29.62
Madison County Canton Manor Son Valley	152 132 20	99.87 99.98 99.16	151.82 131.98 19.84
Oktibbeha County Rolling Hills Developmental Court	140	99.94	139.92
Rankin County Hudspeth Regional Center	415	92.36	383.26
Simpson County Millcreek ICF/MR W L Jaquith ICF/MR	285 125 160	98.32 98.58 98.12	280.20 123.22 156.98

<sup>\*</sup>Occupancy rate based on 2,608 beds.

Table XXII

ICF/MR Bed Count by County and Type of Accommodation as of December 31, 2013

Total Licensed Beds Private Semi-Private County Total Ward Total 2,653 2,542 1,688 Coahoma Harrison Jones Lafayette Lincoln Madison Oktibbeha Rankin 

Table XXIII

ICF/MR Bed Count and Percentage Distribution
By Type of Accommodation as of December 31, 2013

	Total	Percent
Licensed Bed Capacity	2,653	100.0
Total Beds Set Up	2,542	95.8
Private	174	6.8
Semi-Private	1,688	66.4
Ward	680	26.8

Simpson

Table XXIV

ICF/MRs by Bed Size as of December 31, 2013

	Total	Percent
Total	16	100.00
<60	3	18.75
60 to 119	2	12.50
120 to 179	7	43.75
180 to 239	1	6.25
240 & Up	3	18.75

Table XXV ICF/MRs by Bed Size and County as of December 31, 2013

	Under 60	60 - 119	120 - 179	180 - 239	240 & Up	Total
Total	3	2	7	1	3	16
Coahoma	0	0	1	0	0	1
Harrison	0	0	0	0	1	1
Jones	1	2	1	1	0	5
Lafayette	0	0	0	0	1	1
Lincoln	1	0	1	0	0	2
Madison	1	0	1	0	0	2
Oktibbeha	0	0	1	0	0	1
Rankin	0	0	0	0	1	1
Simpson	0	0	2	0	0	2

Table XXVI

ICF/MR Patients Served During 2013 by Age Group and Sex

Age	Total	Percent
Total	2,828	100.0
<18	173	6.1
18-44	1,187	42.0
45-64	1,100	38.9
65-74	281	9.9
75-84	68	2.4
>=85	19	0.7
Sex	2,828	100.0
Male	1,648	58.3
Female	1,180	41.7
·	·	·

Table XXVII

Number of ICF/MR Patients by Sex in 2013

	Total	Male	Female
Total Patients December 31, 2012	2,589	1,504	1,085
New Admissions	239	144	95
Discharges	298	171	127
Deaths	49	28	21
Total Patients December 31, 2013	2,481	1,449	1,032

Table XXVIII

Ambulation Status of ICF/MR Patients as of December 31, 2013

	Total	Percent
Total Patients	2,481	100.0
Ambulant Patients	1,912	77.1
Non-Ambulant Patients	569	22.9
Total Patient Days	905,129	

Table XXIX
2013 ICF/MR Admissions

	Total	Percent
Total	239	100.0
Hospital	29	12.1
Another Nursing Home	81	33.9
Own or Relatives' Home	98	41.0
Other	31	13.0

Table XXX
2013 ICF/MR Admissions by Fee Source

	Total	Percent
Total	239	100.0
Medicare	18	7.5
Medicaid	198	82.8
Patients and/or Relatives	0	0.0
VA Sponsored	1	0.4
Welfare Only	0	0.0
Welfare and Other Sources	0	0.0
All Other Sources	22	9.2

Table XXXI

Destination of ICF/MR Patients Discharged During 2013

	Total	Percent
Total	347	100.0
Deaths	49	14.1
Live Discharges	298	85.9
Returned to Own or Relatives Home	90	30.2
Transferred to Hospital	16	5.4
Transferred to Another Nursing Home	91	30.5
All Others	101	33.9

Table XXXII
Selected ICF/MR Data

		Total	Total
	Patient Days	Admissions	Patients Served
Total	905,129	239	2,828
Coahoma	48,161	12	144
Harrison	85,578	2	240
Jones	188,828	84	677
Lafayette	171,904	15	498
Lincoln	62,013	26	197
Madison	55,410	18	170
Oktibbeha	51,069	10	150
Rankin	139,889	14	401
Simpson	102,277	58	351

Table XXXIII

Psychiatric Residential Treatment Facility Bed Count, Patient Census, Patients Served, and New Admissions as of December 31, 2013

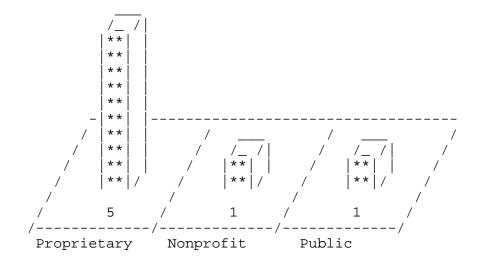
	2011	2012	2013
Counties with Facilities on December 31	7	7	7
Facilities on December 31:	7	7	7
Bed Count on December 31:	346	346	346
Patients on December 31:	336	330	331
Patients Served During the Year:	1,057	1,080	1,088
New Admissions During the Year:	724	744	758
Live Discharges During the Year:	721	750	757
Deaths During the Year:	0	0	0
Patient Days During the Year:	121,497	121,955	118,759

Appendix B has data for 1994-2010

Table XXXIV

Psychiatric Residential Treatment Facility Ownership and Percentage Distribution by Number of Facilities and Licensed Beds as of December 31, 2013

	Faci	Facilities		ed Beds
	Number	Percent	Number	Percent
Total	7	100.00	346	100.00
Proprietary Nonprofit Public	5 1 1	71.43 14.29 14.29	238 60 48	68.79 17.34 13.87



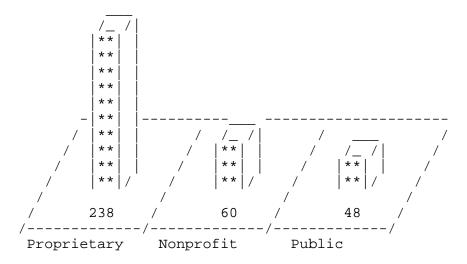


Table XXXV

Psychiatric Residential Treatment Facility Employees and Percentage Distribution By Title and Whether Full-Time or Part-Time as of December 31, 2013

	Tot	cal	Full	l-Time	Part	-Time
Employees by Type	Number	Percent	Number	Percent	Number	Percent
	0.77	100.0	E 41	100.0	120	100.0
Total	873	100.0	741	100.0	132	100.0
Administrator	16	1.8	16	2.2	0	0.0
Clerical	38	4.4	36	4.9	2	1.5
R.N.	62	7.1	51	6.9	11	8.3
L.P.N.	36	4.1	36	4.9	0	0.0
Aide, Orderly	481	55.1	394	53.2	87	65.9
Maid, Housekeeper	28	3.2	21	2.8	7	5.3
Laundry Worker	2	0.2	2	0.3	0	0.0
Dietitian (ADA)	5	0.6	0	0.0	5	3.8
Food Service Supervisor	5	0.6	4	0.5	1	0.8
Cook, Other Food Worker	25	2.9	21	2.8	4	3.0
Physical Therapist	1	0.1	0	0.0	1	0.8
Pharmacist	4	0.5	2	0.3	2	1.5
Other	170	19.5	158	21.3	12	9.1

Table XXXVI

Licensed Bed Capacity and Beds Set Up and Staffed for Psychiatric Residential Treatment Facilities as of December 31, 2013

Facility	County	Licensed Beds	Beds Set Up and Staffed
Total		346	346
CARES Center	Hinds	60	60
Diamond Grove Center	Winston	30	30
Millcreek Psy/Res Treatment Facility	Simpson	57	57
Millcreek of Pontotoc	Pontotoc	51	51
Parkwood Behavoral Health System	DeSoto	40	40
Specialized Treatment Facility	Harrison	48	48
The Crossings	Lauderdale	60	60

Table XXXVII

2013 Psy/Res Treatment Facility Licensed Beds, Occupancy Rates and Average Daily Census

Facility	Licensed Beds	Occ Rate	ADC
Total	346	94.04	325.27
DeSoto County Parkwood Behavoral Health System	40	72.92	29.17
Harrison County Specialized Treatment Facility	48	89.12	42.78
Hinds County CARES Center	60	97.78	58.66
Lauderdale County The Crossings	60	100.00	60.00
Pontotoc County Millcreek of Pontotoc	51	98.90	50.44
Simpson County Millcreek Psy/Res Treatment Facility	57	95.66	54.52
Winston County Diamond Grove Center	30	99.04	29.70

Table XXXVIII

Total

Lauderdale

Pontotoc

Simpson

Winston

Psychiatric Residential Treatment Facility Bed Count by County and Type of Accommodation as of December 31, 2013

Licensed County Beds Total Private Semi-Private Ward Total DeSoto Harrison Hinds 

Table XXXIX

Psychiatric Residential Treatment Facility Bed Count and Percentage Distribution

By Type of Accommodation as of December 31, 2013

	Total	Percent
Licensed Bed Capacity	346	100.0
Total Beds Set Up and Staffed	346	100.0
Private	59	17.1
Semi-Private	154	44.5
Ward	133	38.4

Table XL

Patients Served During 2013
in Psychiatric Residential Treatment Facilities
by Age Group and Sex

Age	Total	Percent
Total	1,088	100.0
<18	1,060	97.4
18-44	28	2.6
45-64	0	0.0
65-74	0	0.0
75-84	0	0.0
>=85	0	0.0
Sex	1,088	100.0
Male	720	66.2
Female	368	33.8

Table XLI

Number of Psychiatric Residential Treatment Facility
Patients by Sex in 2013

	Total	Male	Female
Total Patients December 31, 2012	330	225	105
New Admissions	758	495	263
Live Discharges	757	495	262
Died	0	0	0
Total Patients December 31, 2013	331	225	106

Table XLII

Ambulation Status of Patients in Psychiatric Residential
Treatment Facilities as of December 31, 2013
and Total Days of Patient Care

	Total	Percent
Total Patients	331	100.0
Ambulant Patients	331	100.0
Non-Ambulant Patients	0	0.0
Total Patient Days	118,759	

Table XLIII

2013 Residential Psychiatric Treatment Facility Home Admissions

	Total	Percent
Total	758	100.0
Hospital	387	51.1
Another Nursing Home	30	4.0
Own or Relatives Home	242	31.9
Other	99	13.1

Table XLIV

2013 Psychiatric Residential Treatment Facility
Admissions by Fee Source

	Total	Percent
Total	758	100.0
Medicare	0	0.0
Medicaid	696	91.8
Patients and/or Relatives	19	2.5
VA	0	0.0
Welfare	0	0.0
Welfare and Other	0	0.0
Other	43	5.7

Table XLV

Destination of Patients Discharged
from Psychiatric Residential Treatment Facilities During 2013

	Total	Percent
Total	757	100.0
Deaths	0	0.0
Live Discharges	757	100.0
Returned to Own or Relatives Home	488	64.5
Transferred to Hospital	127	16.8
Transferred to Another Nursing Home	0	0.0
All Others	142	18.8

Table XLVI
Selected 2013 Psychiatric Residential Treatment Facility Data

	Patient Days	Total Admissions	Total Patients Served
Total	118,759	758	1,088
DeSoto Harrison Hinds Lauderdale Pontotoc Simpson Winston	10,647 15,613 21,414 21,927 18,411 19,903 10,844	62 98 145 118 125 135 75	97 143 199 178 176 190

Table XLVII

Personal Care Home Bed Count, Patient Census, Patients Served, and New Admissions as of December 31, 2013

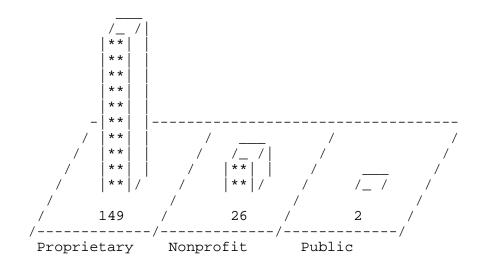
	2011	2012	2013
Counties with Personal Care Homes on December	er 31 61	59	60
Personal Care Homes on December 31:	173	172	177
Bed Count on December 31:	5,545	5,771	6,211
Patients on December 31:	4,240	4,349	4,628
Patients Served During the Year:	6,244	6,430	6,737
New Admissions During the Year:	2,220	2,274	2,352
Live Discharges During the Year:	1,533	1,558	1,538
Deaths During the Year:	471	523	571
Patient Days During the Year:	1,275,720	1,303,457	1,318,940

Appendix B has data for 1966-2010

Table XLVII

Personal Care Home Ownership and Percentage Distribution
by Number of Homes and Licensed Beds as of December 31, 2013

	Faci	lities	Licer	sed Beds
	Number	Percent	Number	Percent
Total	177	100.00	6,211	100.00
Proprietary Nonprofit Public	149 26 2	84.18 14.69 1.13	5,313 838 60	85.54 13.49 0.97



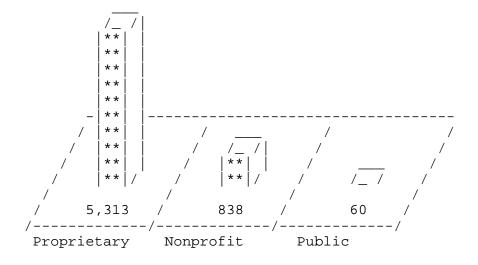


Table XLIX

Personal Care Home Employees and Percentage Distribution

By Title and Whether Full-Time or Part-Time as of December 31, 2013

	To	otal	Full	-Time	Part	-Time
Employees by Type	Number	Percent	Number	Percent	Number	Percent
Total	4,688	100.0	3,374	100.0	1,314	100.0
-1.	0.00	4 2	105	<b>5</b> 0	-	٥
Administrator	202	4.3	195	5.8	7	0.5
Clerical	149	3.2	118	3.5	31	2.4
R.N.	178	3.8	101	3.0	77	5.9
L.P.N.	619	13.2	419	12.4	200	15.2
Aide, Orderly	2,085	44.5	1,565	46.4	520	39.6
Maid, Housekeeper	297	6.3	224	6.6	73	5.6
Laundry Worker	81	1.7	69	2.0	12	0.9
Dietitian (ADA)	73	1.6	15	0.4	58	4.4
Food Service Supervisor	101	2.2	83	2.5	18	1.4
Cook, Other Food Worker	557	11.9	361	10.7	196	14.9
Physical Therapist	37	0.8	14	0.4	23	1.8
Pharmacist	14	0.3	2	0.1	12	0.9
Other	295	6.3	208	6.2	87	6.6

Table L

Licensed Bed Capacity and Beds Set Up and Staffed for Personal Care Homes as of December 31, 2013

	Li	censed	Beds Set Up
Facility	County	Beds	and Staffed
Total		6,211	5,197
Affordable Senior Care	DeSoto	14	14
Alden Pointe	Lamar	45	36
Aldersgate Personal Care	Lauderdale	58	49
Alpha Omega Personal Care Home	Hinds	13	13
Amelia's Garden	George	15	15
Aston Court Retirement Community	Pike	50	25
Atwood Personal Care Home	Neshoba	34	34
Atwood Personal Care Home #2	Attala	30	30
Autumn Light Personal Care Home	Hinds	23	23
Avonlea Assisted Living	Lee	72	54
Bee Hive Homes of Carthage	Leake	16	16
Bee Hive Homes of Louisville	Winston	16	16
Bee Hive Homes of Marion	Lauderdale	16	16
Bee Hive Homes of Newton	Newton	12	12
Bee Hive Homes of Philadelphia	Neshoba	15	15
Belmont Gardens Personal Care Home	Warren	32	16
Blueberry Hill Personal Care Home	Pearl River	9	9
Booneville Assisted Living	Prentiss	36	36
Brandon Court	Rankin	6	6
Briar Hill Rest Home Personal Care Home	Rankin	2	2
Brooklyn Hall Personal Care Home	Choctaw	14	13
Brookwood Villa Personal Care Home	Wayne	24	18
Bruce Community Living Center	Calhoun	20	20
Bryant's Residential Care Facility	Simpson	21	21
Buckman Enrichment Home	Tate	20	20
Camellia Estates	Pike	48	48
Carrington House	Tishomingo	25	18
Chapman Oaks	Harrison	15	14
Charleston Place	Itawamba	44	44
Chateau Jorja	Simpson	15	15
Christopher's Court	Simpson	15	15
Christopher's Personal Care Home	Marshall	46	43
Church Street Manor	Pontotoc	40	40
Cleveland Personal Care Community	Bolivar	85	85
Collegeview Personal Care Home	Lowndes	6	6
ComfortCare Assisted Living	Jones	12	12
Community Development Assisted Living	Perry	13	13
Community Development Assisted Living II	Perry	17	17
Community Development Assisted Living III	Perry	12	12
Cottonwood Manor	Jones	24	24
Country Comfort Personal Care Home	Forrest	15	12
Country Cottage Table I Continue	Alcorn	29	19
'l'ania i ('ontinua	201		

Table L Continued

# Licensed Bed Capacity and Beds Set Up and Staffed for Personal Care Homes as of December 31, 2013

	Lic	Beds Set Up	
Facility	County	Beds	and Staffed
Country Meadow Personal Care Home	Leflore	12	8
Countrywood Manor	Itawamba	46	35
Covington Ridge	Covington	36	29
Destiny Manor	Washington	11	11
Dogwood Plantation of New Albany	Union	24	20
Dogwood of Corinth	Alcorn	40	23
Dogwood of Fulton	Itawamba	36	27
Dunbar Village Courtyard	Hancock	10	10
Eldercare Personal Care Home	Hinds	11	11
Elderly Care Center	Noxubee	15	14
Emeritus at Biloxi	Harrison	105	91
Emeritus at Forrest Park	Forrest	83	83
Emeritus at Heritage House	Rankin	110	108
Emeritus at Oxford	Lafayette	90	87
Emeritus at Pine Meadow	Forrest	56	51
Emeritus at Ridgeland Pointe	Madison	100	90
Emeritus at Silverleaf Manor	Lauderdale	110	80
Emeritus at Trace Pointe	Hinds	108	108
Erie Street Personal Care Home	Hinds	11	11
Eva's Place	George	31	20
Extra Care	Jones	10	10
Fairfield of Batesville	Panola	54	49
Fern Brooke Personal Care Home	Chickasaw	18	14
Fisher Care	Lauderdale	8	8
Flowers Glen	Coahoma	36	12
Fondern Cove Assisted Living	Hinds	18	18
Friend's Personal Care Home	Perry	12	11
Garden Suites Assisted Living	Monroe	22	11
Genesis Personal Care Home	Hinds	19	19
Golden Meadow	Clarke	15	14
Graceland of Grenada	Grenada	63	55
Harmony Court Assisted Living	Hinds	105	105
Hartford Place	Forrest	20	19
Haven Hall Assisted Living	Lincoln	15	15
Haven House	Marion	14	14
Heritage House Assisted Living	Warren	41	41
Heritage Manor	Lawrence	10	10
Hermitage Gardens of Oxford	Lafayette	55	54
Hermitage Gardens of Southaven	DeSoto	65	59
House of Faith	Hinds	15	15
In Loving Arms	Pearl River	15	12
Indywood Estate Personal Care Home	Bolivar	38	34
Indywood Glen Personal Care Home	Leflore	62	56
Indywood Personal Care Home	Sunflower	29	23
Lakeside Village Residential	Winston	15	12

Table L Continued

### Licensed Bed Capacity and Beds Set Up and Staffed for Personal Care Homes as of December 31, 2013

	T.i	cancad	Beds Set Up
Facility	County	Beds	and Staffed
Lakeview Nursing Center Personal Care Home	Harrison	10	2
Lakeview Place	Simpson	15	15
Lawson Personal Care Home	Bolivar	13	6
Lemoyne Place Assisted Living	Harrison	48	44
Life Pointe	DeSoto	101	65
Love & Gracious Personal Care Home	Hinds	11	11
Lynnwood Senior Care	Jones	12	12
Magnolia Gardens Assisted Living of Ellisville	Jones	20	20
Magnolia Gardens Assisted Living of Laurel	Jones	56	56
Magnolia Gardens of Greenville	Washington	48	39
Magnolia Home	Lauderdale	14	14
Magnolia House	Adams	46	44
Magnolia Manor Assisted Living	Scott	15	15
Magnolia Manor at Tupelo	Lee	122	84
Magnolia Place	Lamar	18	14
Magnolia Place of New Albany	Union	40	34
McAllister's Personal Care Home	Hinds	11	11
McCoy Personal Care Home	Lauderdale	15	15
Miss Bernices Personal Care Home	Holmes Hinds	16 24	16 24
Mississippi Cares Residental Home Mitchell Center	Lee	60	51
Montgomery Gardens Senior Living	Oktibbeha	36	29
New Country Living Personal Care Home	Pearl River		14
New Horizon Residential Living	Lowndes	12	9
North Grove Assisted Living	Hinds	34	34
Northview Villa Personal Care	Jones	54	18
Oak Tree Manor Assisted Living	Monroe	51	50
Oakwood Manor	Noxubee	18	9
Old Ladies Home	Madison	20	20
Olive Grove Terrace	DeSoto	94	68
One Magnolia Place	Harrison	60	30
Our Place Personal Care Home	Pearl River	12	11
Paradise Personal Care Home	Claiborne	5	5
Parker's Personal Care Home	Hinds	16	16
Peach Tree Village	Rankin	71	71
Phillips Personal Care Home	Itawamba	14	14
Pressicare	Monroe	10	10
Providence PCC of Senatobia	Tate	70	62
Provision Living at Hattiesburg	Lamar	100	86
Residence at Bay Cove	Harrison	142	76
Restoration Assisted Living Center	Washington	15	15
Riggs Manor Retirement Community	Hinds	56	49
River Birch Estate Assisted Living	Newton	21	16
Riverbirch Residence	Lee	30	30
Rosewood Residence	Lee	75	53

Table L Continued

Licensed Bed Capacity and Beds Set Up and Staffed

### for Personal Care Homes as of December 31, 2013

Facility		Lic	ensed	Beds Set Up
Saltillo Assisted Living         Lee         32         29           Samaritan Garden Personal Care Home         Lee         32         29           Seashore Oaks Assisted Living         Harrison         42         42           Seasons         Madison         10         0           Settlers Pointe Personal Care Home         Jackson         10         9           Shanell's Assisted Living         Hinds         15         15           Shirlelys Personal Care Home         Sunflower         12         12           Shirlelys Personal Care Home         Sunflower         12         12           Silvercreek Retirement Community         DeSoto         118         93           Southern Magnolia Estates Personal Care         1		County	Beds	and Staffed
Samaritan Garden Personal Care Home         Lee         32         29           Seashore Oaks Assisted Living         Harrison         42         42           Seasons         Madison         10         9           Shanell's Assisted Living         Hinds         15         15           Shirlelys Personal Care Home         Sunflower         12         12           Silas Personal Care Home         Hinds         16         16           Silvercreek Retirement Community         DeSoto         118         93           Sincere Home         Hinds         14         14           Swith Manor         George         15         14           Southern Magnolia Estates Personal Care         Wayne         25         21           Southern Magnolia Estates Personal Care         Tishomingo         37         26           Southern Magnolia Estates Personal Care         Tishomingo         18         8           Southern Magnolia Estates Personal Care <td< td=""><td></td><td>Sunflower</td><td>11</td><td>11</td></td<>		Sunflower	11	11
Seashore Oaks Assisted Living         Harrison         42         42           Seasons         Madison         10         0           Settlers Pointe Personal Care Home         Jackson         10         9           Shanell's Assisted Living         Hinds         15         15           Shirlelys Personal Care Home         Sunflower         12         12           Silas Personal Care Home         Hinds         16         16           Silvercreek Retirement Community         DeSoto         118         93           Sincere Home Care         Hinds         14         14           Smith Manor         George         15         14           Southern Magnolia Estates Personal Care         Wayne         25         21           Southern Magnolia Estates Personal Care 2         Tishomingo         37         26           Southern Magnolia Estates Personal Care 3         Tishomingo         37         24           Southern Magnolia Estates Personal Care 2         Tishomingo         37         24           Southern Magnolia Estates Personal Care 2         Tishomingo         37         24           Southern Magnolia Estates Personal Care 2         Tishomingo         37         24           Southern Magnolia Estates Personal		Lee		46
Seasons         Madison         10         9           Shanell's Assisted Living         Hinds         15         15           Shirelys Personal Care Home         Sunflower         12         12           Silas Personal Care Home         Hinds         16         16           Silvercreek Retirement Community         DeSoto         118         93           Sincere Home Care         Hinds         14         14           Swithern Magnotia Estates Personal Care         Wayne         25         21           Southern Magnolia Estates Personal Care 1         Tishomingo         37         26           Southern Magnolia Estates Personal Care 2         Tishomingo         37         24           Southern Magnolia Estates Personal Care 3         Tishomingo         37         24           Southern Magnolia Estates Personal Care 3         Tishomingo         37         24           Southern Magnolia Estates Personal Care 2         Tishomingo         37         24           Southern Magnolia Estates Personal Care 3         Tishomingo         37         24           Southern Magnolia Estates Personal Care 4         2         George         26         18           St Catherine's Village Campbell         Madison         36         36	Samaritan Garden Personal Care Home	Lee	32	29
Settlers Pointe Personal Care Home   Jackson   10   9	Seashore Oaks Assisted Living	Harrison	42	42
Sharlelys Personal Care Home   Sunflower   12   12   12   12   12   12   12   1	Seasons	Madison	10	0
Shirlelys Personal Care Home         Sunflower         12         12           Silas Personal Care Home         Hinds         16         16           Silvercreek Retirement Community         DeSoto         118         93           Sincere Home Care         Hinds         14         14           Smith Manor         George         15         14           Southern Living Speciality Care         Wayne         25         21           Southern Magnolia Estates Personal Care 1         Tishomingo         37         26           Southern Magnolia Estates Personal Care 2         Tishomingo         37         24           Southern Magnolia Estates Personal Care 2         Tishomingo         37         24           Southern Magnolia Estates Personal Care 2         Tishomingo         37         24           Southern Magnolia Estates Personal Care 4         George         26         18           Stouthern Magnolia Estates Personal Care 4         George         26         18           Stouthern Magnolia Estates Personal Care 4         George         26         18           Stouthern Magnolia Estates Personal Care 4         Madison         36         36           Stouthern Magnolia Estates Personal Care 4         Madison         36         36	Settlers Pointe Personal Care Home	Jackson	10	
Silas Personal Care Home         Hinds         16         16           Silvercreek Retirement Community         DeSoto         118         93           Sincere Home Care         Hinds         14         14           Smith Manor         George         15         14           Southern Magnolia Estates Personal Care         Wayne         25         21           Southern Magnolia Estates Personal Care 2         Tishomingo         37         26           Southern Magnolia Estates Personal Care 3         Tishomingo         37         24           Southern Magnolia Estates Personal Care 3         Tishomingo         37         24           Southern Magnolia Estates Personal Care 2         Tishomingo         37         24           Southern Magnolia Estates Personal Care 2         Tishomingo         37         24           Southern Magnolia Estates Personal Care 2         Tishomingo         37         24           Southern Magnolia Estates Personal Care 4         8         8         8           Southern Magnolia Estates Personal Care 4         8         8         6         66         68           Stard Catherine's Village Marion Malis         Madison         60         60         60         60         60         60         60	Shanell's Assisted Living	Hinds	15	15
Silvercreek Retirement Community	Shirlelys Personal Care Home	Sunflower	12	12
Sincere Home Care         Hinds         14           Smith Manor         George         15         14           Southern Living Speciality Care         Wayne         25         21           Southern Magnolia Estates Personal Care 1         Tishomingo         37         26           Southern Magnolia Estates Personal Care 2         Tishomingo         37         26           Southern Magnolia Estates Personal Care 3         Tishomingo         37         24           Southern Magnolia Estates Personal Care 3         Tishomingo         37         24           Southern Magnolia Estates Personal Care 3         Tishomingo         37         24           Southern Magnolia Estates Personal Care 3         Tishomingo         37         24           Southern Magnolia Estates Personal Care 4         Tishomingo         37         26           Southern Magnolia Estates Personal Care Home         Pearl River         20         20           Southern Magnolia Estates Personal Care Home         Pearl River         20         20           Sparrade Home         Pearl River         20         20           Sparrade Malson         16         28         8           Stone County Nursing & Rehab Center         Stone         15         18	Silas Personal Care Home	Hinds	16	16
Smith Manor         George         15         14           Southern Living Speciality Care         Wayne         25         21           Southern Magnolia Estates Personal Care 1         Tishomingo         37         26           Southern Magnolia Estates Personal Care 2         Tishomingo         37         24           Southern Pines Personal Care Home         Pearl River         20         20           Sparrow Hills         George         26         18         36	Silvercreek Retirement Community	DeSoto	118	93
Southern Living Speciality Care Southern Magnolia Estates Personal Care 1 Southern Magnolia Estates Personal Care 2 Tishomingo 37 Z6 Southern Magnolia Estates Personal Care 2 Tishomingo 37 Z4 Southern Magnolia Estates Personal Care 3 Tishomingo 37 Z4 Southern Pines Personal Care Home Pearl River 20 Z0 Sparrow Hills George 26 I8 St Catherine's Village Campbell Madison 36 St Catherine's Village Marion Hall Madison 60 Madison 60 Madison 60 Madison 60 Madison 60 Madison 60 St David Personal Care Home Stone 0 1 Summerland Manor Jasper 48 I8 The Arrington The Blake at Flowood Rankin 60 Z1 The Blake at Township Madison 115 Madison 15 Madison 15 Madison 15 Madison 16 Madison 16 Madison 16 Madison 16 Madison 17 Madison 17 Madison 18 Marrington 19 Madison 19 Madison 11 Madison 19 Madison 11	Sincere Home Care	Hinds	14	14
Southern Magnolia Estates Personal Care 1 Southern Magnolia Estates Personal Care 2 Tishomingo 18 Southern Magnolia Estates Personal Care 2 Tishomingo 18 Southern Magnolia Estates Personal Care 3 Tishomingo 37 Z4 Southern Pines Personal Care Home Pearl River 20 Sparrow Hills St Catherine's Village Campbell Madison 36 St Catherine's Village Marion Hall Madison 60 St David Personal Care Home Hinds 8 Stone County Nursing & Rehab Center Stone 1 Stome 1 Summerland Manor Jasper 48 IR The Arrington Lowndes 70 The Blake at Flowood Rankin 60 The Blake at Township Madison 115 Phe Cove at Seashore Highlands Harrison 65 State Cardens Jackson 72 The Grove Marion 8 The Grove Marion 8 The Corchard Personal Care Home Madison 61 The Sunshine Inn Union 20 Sunders Grace Assisted Living Pearl River 15 Trinity Place Personal Care Home Oktibbeha 18 Vicker's Personal Care Home Webster 13 Villa South Assisted Living Rankin 50 Auxord Wester's Personal Care Home Washington 55 Willard F Bond Home Madison 40 Wasteria Gardens Rankin 60 Wasteria Gardens Rankin 60 Auxord Mashington 55 Willard F Bond Home Madison 40 Wisteria Gardens Rankin 66 Wisteria Manor Personal Care Home Madison 40 Wisteria Gardens Rankin 66 Wisteria Manor Personal Care Home Madison 40 Wisteria Gardens Rankin 66 Wisteria Manor Personal Care Home Madison 40 Wisteria Gardens Rankin 66 Wisteria Manor Personal Care Home Madison 40 Wisteria Moodland Court Personal Care Newton 41	Smith Manor	George	15	14
Southern Magnolia Estates Personal Care 2 Southern Magnolia Estates Personal Care 3 Southern Magnolia Estates Personal Care 3 Southern Pines Personal Care Home Sparrow Hills George Sparrow Hills St Catherine's Village Campbell St Catherine's Village Marion Hall Madison St David Personal Care Home Hinds St David Personal Care Home Madison The Blake at Flowood Rankin St David Personal Care Home Madison The Grove Marion St David Personal Care Home Madison Notibbeha Makin Madison Matison Matison Makin Madison Makin	Southern Living Speciality Care	Wayne	25	21
Southern Magnolia Estates Personal Care 3 Southern Pines Personal Care Home Sparrow Hills St Catherine's Village Campbell St Catherine's Village Marion Hall Madison St Catherine's Village Marion Hall Madison St David Personal Care Home Hinds Stone Stone County Nursing & Rehab Center Stone Ston	Southern Magnolia Estates Personal Care 1	Tishomingo	37	26
Southern Pines Personal Care Home Pearl River 20 20 Sparrow Hills George 26 18 St Catherine's Village Campbell Madison 36 36 St Catherine's Village Marion Hall Madison 60 60 St David Personal Care Home Hinds 8 Stone County Nursing & Rehab Center Stone 1 1 Summerland Manor Jasper 48 18 The Arrington Lowndes 70 53 The Blake at Flowood Rankin 60 21 The Blake at Township Madison 115 99 The Cove at Seashore Highlands Harrison 65 28 The Gardens Jackson 72 69 The Grove Marion 8 Stone Growth Madison 61 56 The Landmark Community Prentiss 40 40 The Sunshine Inn Union 20 20 Timeless Grace Assisted Living Pearl River 15 Trinity Place Personal Care Home Oktibbeha 18 18 Vicker's Personal Care Home Webster 13 10 Villa South Assisted Living Rankin 50 42 Waverly Care Home Wester 13 10 Wesley Meadows Retirement Community DeSoto 35 25 Willard F Bond Home Madison 40 30 Wisteria Gardens Rankin 6 6 Wesley Meadows Retirement Community DeSoto 35 25 Willard F Bond Home Madison 40 30 Wisteria Gardens Rankin 6 6 Wisteria Manor Personal Care Home Clarke 30 21 Woodland Court Personal Care Home Rankin 6 6 Wisteria Manor Personal Care Home Clarke 30 21 Woodland Court Personal Care Mome Clarke 30 21 Woodland Court Personal Care Mome Newton 41 29	Southern Magnolia Estates Personal Care 2	Tishomingo	18	8
Sparrow Hills         George         26         18           St Catherine's Village Campbell         Madison         36         36           St Catherine's Village Marion Hall         Madison         60         60           St David Personal Care Home         Hinds         8         8           Stone County Nursing & Rehab Center         Stone         1         1           Summerland Manor         Jasper         48         18           The Arrington         Lowndes         70         53           The Blake at Flowood         Rankin         60         21           The Blake at Township         Madison         115         99           The Cove at Seashore Highlands         Harrison         65         28           The Gardens         Jackson         72         69           The Grove         Marion         8         8           The Jackson         72         69         72         69           The Grove         Marion         8         8         8           The Jackson         72         69         72         69           The Grove         Marion         8         8           The Orchard Personal Care Home         Malion	Southern Magnolia Estates Personal Care 3	Tishomingo	37	24
St Catherine's Village Campbell Madison 36 36 St Catherine's Village Marion Hall Madison 60 60 St David Personal Care Home Hinds 8 8 Stone County Nursing & Rehab Center Stone 1 1 Summerland Manor Jasper 48 18 The Arrington Lowndes 70 53 The Blake at Flowood Rankin 60 21 The Blake at Township Madison 115 99 The Cove at Seashore Highlands Harrison 65 28 The Gardens Jackson 72 69 The Grove Marion 8 8 The Landmark Community Prentiss 40 40 The Sunshine Inn Union 20 20 Timeless Grace Assisted Living Pearl River 15 15 Trinity Place Personal Care Home Medison 61 56 Vicker's Personal Care Home Webster 13 10 Villa South Assisted Living Rankin 50 42 Waverly Care Home Clay 21 21 Wesley Meadows Retirement Community DeSoto 35 25 Willard F Bond Home Madison 40 30 Wisteria Gardens Rankin 6 6 Misteria Manor Personal Care Home Madison 40 30 Wisteria Gardens Rankin 6 6 Misteria Manor Personal Care Home Madison 40 30 Wisteria Gardens Rankin 6 6 Misteria Manor Personal Care Home Madison 40 30 Wisteria Gardens Rankin 6 6 Misteria Manor Personal Care Home Clarke 30 21 Woodland Court Personal Care Home Newton 41 29	Southern Pines Personal Care Home	Pearl River	20	20
St Catherine's Village Marion Hall St David Personal Care Home Hinds Stone County Nursing & Rehab Center Stone 1 Summerland Manor Jasper 48 18 The Arrington Lowndes The Blake at Flowood Rankin Harrison He Blake at Township Madison Harrison Fle Gardens He Gardens He Grove Marion He Landmark Community He Corchard Personal Care Home Madison Madison Madison Madison Madison Marion Marion Madison Marion M	Sparrow Hills	George	26	18
St David Personal Care Home Stone County Nursing & Rehab Center Stone Stone County Nursing & Rehab Center Stone St	St Catherine's Village Campbell	Madison	36	36
Stone County Nursing & Rehab Center  Stone  Jasper  A8  18  The Arrington  Lowndes  The Blake at Flowood  Rankin  Madison  115  99  The Cove at Seashore Highlands  Harrison  65  28  The Gardens  Jackson  The Grove  Marion  Madison  The Landmark Community  Prentiss  Madison  The Sunshine Inn  Union  Timeless Grace Assisted Living  Trinity Place Personal Care  Vicker's Personal Care Home  Villa South Assisted Living  Waverly Care Home  Wallington Place  Washington  Wesley Meadows Retirement Community  Wisteria Gardens  Wisteria Gardens  Wisteria Manor Personal Care Home  Clarke  Woodland Court Personal Care Home  Clarke  Clarke  Mowton  Clarke  Mowton  Lowndes  1 1 1 1 1 1 1 1 1 1 1 1 1 1 1 1 1 1	St Catherine's Village Marion Hall	Madison	60	60
Summerland Manor The Arrington Lowndes The Arrington Lowndes Township Lowndes The Blake at Flowood Rankin R	St David Personal Care Home	Hinds	8	8
The Arrington  The Blake at Flowood  The Blake at Township  The Cove at Seashore Highlands  The Gardens  The Grove  The Grove  The Grove  Marion  The Orchard Personal Care Home  Trinity Place Personal Care  Vicker's Personal Care Home  Villa South Assisted Living  Waverly Care Home  Walington  Villa South Assisted Living  Washington  Villa South Assisted Living	Stone County Nursing & Rehab Center	Stone	1	1
The Blake at Flowood The Blake at Township The Cove at Seashore Highlands The Gardens The Grove The Grove The Grove The Grove The Landmark Community The Orchard Personal Care Home The Sunshine Inn Trainity Place Personal Care Vicker's Personal Care Home Vicker's Personal Care Home Webster Waverly Care Home Wellington Place Wellington Place Wellington Place Wisteria Gardens Wisteria Gardens Wisteria Gardens Wisteria Gardens Wisteria Gardens Wiscerly Personal Care Home Wisteria Madison Madis	Summerland Manor	Jasper	48	18
The Blake at Township The Cove at Seashore Highlands The Gardens The Gardens The Grove The Grove The Grove The Landmark Community The Orchard Personal Care Home The Sunshine Inn Timeless Grace Assisted Living Trinity Place Personal Care Vicker's Personal Care Home Villa South Assisted Living Wallington Place Washington Wesley Meadows Retirement Community Wesley Meadows Retirement Community Wisteria Gardens Wisteria Gardens Wisteria Manor Personal Care Home Clarke Woodland Court Personal Care Home Clarke Clar	The Arrington	Lowndes	70	53
The Cove at Seashore Highlands The Gardens The Gardens The Grove The Grove The Landmark Community The Orchard Personal Care Home The Sunshine Inn Timeless Grace Assisted Living Trinity Place Personal Care Vicker's Personal Care Home Villa South Assisted Living Waverly Care Home Webster Wellington Place Wesley Meadows Retirement Community Welsteria Gardens Wisteria Gardens Wisteria Manor Personal Care Home Clarke Woodland Court Personal Care Washington Clarke South Welsteria Gardens Rankin Gester Geg Washington Geg Wellarke Geg Washington Ge	The Blake at Flowood	Rankin	60	21
The Gardens The Grove The Grove Marion R S S The Landmark Community Prentiss Madison M	The Blake at Township	Madison	115	99
The Grove The Landmark Community The Orchard Personal Care Home The Sunshine Inn Union Timeless Grace Assisted Living Trinity Place Personal Care Vicker's Personal Care Vicker's Personal Care Home Villa South Assisted Living Waverly Care Home Villa South Assisted Living Wellington Place Wesley Meadows Retirement Community Wesley Meadows Retirement Community Wisteria Gardens Wisteria Manor Personal Care Home Clarke Woodland Court Personal Care Mankin Clarke Cla	The Cove at Seashore Highlands	Harrison	65	28
The Landmark Community The Orchard Personal Care Home Madison The Sunshine Inn Union Timeless Grace Assisted Living Trinity Place Personal Care Vicker's Personal Care Vicker's Personal Care Home Villa South Assisted Living Waverly Care Home Webster Wellington Place Wellington Place Wesley Meadows Retirement Community Wisteria Gardens Wisteria Gardens Wisteria Manor Personal Care Home Clarke Woodland Court Personal Care Newton Madison Misteria Gardens Rankin G Clarke G Clarke Moodland Court Personal Care Newton Madison Misteria Gardens Rankin Mesteria Mesteria Care Newton Madison Misteria Mesteria Care Newton Madison Misteria Gardens Rankin Misteria Mesteria Mesteria Care Newton	The Gardens	Jackson	72	69
The Orchard Personal Care Home Madison 61 56 The Sunshine Inn Union 20 20 Timeless Grace Assisted Living Pearl River 15 15 Trinity Place Personal Care Lowndes 62 52 Vicker's Personal Care Home Oktibbeha 18 18 Vicker's Personal Care Home Webster 13 10 Villa South Assisted Living Rankin 50 42 Waverly Care Home Clay 21 21 Wellington Place Washington 55 31 Wesley Meadows Retirement Community DeSoto 35 25 Willard F Bond Home Madison 40 30 Wisteria Gardens Rankin 6 Wisteria Manor Personal Care Home Clarke 30 21 Woodland Court Personal Care	The Grove	Marion	8	8
The Sunshine Inn  Timeless Grace Assisted Living  Trinity Place Personal Care  Vicker's Personal Care Home  Vicker's Personal Care Home  Villa South Assisted Living  Waverly Care Home  Webster  Clay  Wellington Place  Wesley Meadows Retirement Community  Willard F Bond Home  Wisteria Gardens  Wisteria Manor Personal Care Home  Union  Pearl River  15  15  Lowndes  62  52  Vitibbeha  18  Vebster  13  10  Villa South Assisted Living  Rankin  50  42  Washington  55  31  Wesley Meadows Retirement Community  DeSoto  35  25  Willard F Bond Home  Madison  Wisteria Gardens  Rankin  6  6  Wisteria Manor Personal Care Home  Clarke  Newton  Newton  41  29	The Landmark Community	Prentiss	40	40
Timeless Grace Assisted Living Pearl River 15 15 Trinity Place Personal Care Lowndes 62 52 Vicker's Personal Care Home Oktibbeha 18 18 Vicker's Personal Care Home Webster 13 10 Villa South Assisted Living Rankin 50 42 Waverly Care Home Clay 21 21 Wellington Place Washington 55 31 Wesley Meadows Retirement Community DeSoto 35 25 Willard F Bond Home Madison 40 30 Wisteria Gardens Rankin 6 6 Wisteria Manor Personal Care Home Clarke 30 21 Woodland Court Personal Care	The Orchard Personal Care Home	Madison	61	56
Trinity Place Personal Care Vicker's Personal Care Home Vicker's Personal Care Home Villa South Assisted Living Waverly Care Home Wellington Place Wellington Place Wesley Meadows Retirement Community Wesley Meadows Retirement Community Willard F Bond Home Madison Wisteria Gardens Rankin 6 Wisteria Manor Personal Care Home Woodland Court Personal Care Newton  Lowndes 62 52 52 52 52 52 53 64 65 75 76 76 76 77 78 78 78 78 78 78 78 78 78 78 78 78	The Sunshine Inn	Union	20	20
Vicker's Personal Care HomeOktibbeha18Vicker's Personal Care HomeWebster13Villa South Assisted LivingRankin5042Waverly Care HomeClay2121Wellington PlaceWashington5531Wesley Meadows Retirement CommunityDeSoto3525Willard F Bond HomeMadison4030Wisteria GardensRankin66Wisteria Manor Personal Care HomeClarke3021Woodland Court Personal CareNewton4129	Timeless Grace Assisted Living	Pearl River	15	15
Vicker's Personal Care HomeWebster1310Villa South Assisted LivingRankin5042Waverly Care HomeClay2121Wellington PlaceWashington5531Wesley Meadows Retirement CommunityDeSoto3525Willard F Bond HomeMadison4030Wisteria GardensRankin66Wisteria Manor Personal Care HomeClarke3021Woodland Court Personal CareNewton4129	Trinity Place Personal Care	Lowndes	62	52
Villa South Assisted LivingRankin5042Waverly Care HomeClay2121Wellington PlaceWashington5531Wesley Meadows Retirement CommunityDeSoto3525Willard F Bond HomeMadison4030Wisteria GardensRankin66Wisteria Manor Personal Care HomeClarke3021Woodland Court Personal CareNewton4129	Vicker's Personal Care Home	Oktibbeha	18	18
Waverly Care Home Clay 21 21 Wellington Place Washington 55 31 Wesley Meadows Retirement Community DeSoto 35 25 Willard F Bond Home Madison 40 30 Wisteria Gardens Rankin 6 6 Wisteria Manor Personal Care Home Clarke 30 21 Woodland Court Personal Care Newton 41 29	Vicker's Personal Care Home	Webster	13	10
Wellington Place Washington 55 31 Wesley Meadows Retirement Community DeSoto 35 25 Willard F Bond Home Madison 40 30 Wisteria Gardens Rankin 6 6 Wisteria Manor Personal Care Home Clarke 30 21 Woodland Court Personal Care Newton 41 29	Villa South Assisted Living	Rankin	50	42
Wesley Meadows Retirement Community  Willard F Bond Home  Madison  Wisteria Gardens  Rankin  6  Wisteria Manor Personal Care Home  Woodland Court Personal Care  Newton  DeSoto  35  25  Madison  40  30  21  Newton  41  29	Waverly Care Home	Clay	21	21
Willard F Bond Home Madison 40 30 Wisteria Gardens Rankin 6 6 Wisteria Manor Personal Care Home Clarke 30 21 Woodland Court Personal Care Newton 41 29	Wellington Place	Washington	55	31
Wisteria Gardens Rankin 6 6 Wisteria Manor Personal Care Home Clarke 30 21 Woodland Court Personal Care Newton 41 29	Wesley Meadows Retirement Community	DeSoto	35	25
Wisteria Manor Personal Care HomeClarke3021Woodland Court Personal CareNewton4129	Willard F Bond Home	Madison	40	30
Wisteria Manor Personal Care HomeClarke3021Woodland Court Personal CareNewton4129				
Woodland Court Personal Care Newton 41 29			30	21
	Woodland Village Nursing Center	Hancock	2	2

Table LI

2013 Personal Care Home Licensed Beds, Occupancy Rates and Average Daily Census

Facility	Licensed Beds	Occ Rate	ADC
Total	6,211	74.46	3,546.36
Adams County Magnolia House	46	86.34	39.72
Alcorn County Country Cottage Dogwood of Corinth	69 29 40	64.60 70.52 60.32	44.56 20.44 24.12
Attala County Atwood Personal Care Home #2	30	N/A	N/A
Bolivar County Cleveland Personal Care Community Indywood Estate Personal Care Home Lawson Personal Care Home	136 85 38 13	85.62 81.80 86.16 46.16	116.44 77.70 32.74 6.00
Calhoun County Bruce Community Living Center	20	61.18	12.37
Chickasaw County Fern Brooke Personal Care Home	18	74.22	13.36
Choctaw County Brooklyn Hall Personal Care Home	14	86.92	12.16
Claiborne County Paradise Personal Care Home	5	N/A	N/A
Clarke County Wisteria Manor Personal Care Home Golden Meadow	45 30 15	53.02 46.20 66.67	23.86 13.86 10.00
Clay County Waverly Care Home	21	87.38	18.34
Coahoma County Flowers Glen	36	36.20	13.04
Covington County Covington Ridge	36	69.64	25.06

Table LI Continued

2013 Personal Care Home Licensed Beds, Occupancy Rates and Average Daily Census

Pacility	Engility.	Licensed	Occ	V DO
Affordable Senior Care Hermitage Gardens of Southaven Life Pointe 101 71.92 72.64 Olive Grove Terrace 94 42.72 40.16 Silvercreek Retirement Community 118 56.02 66.10 Wesley Meadows Retirement Community 125 25.26 Forrest County 174 82.69 96.76 Country Comfort Personal Care Home 15 80.26 12.04 Emeritus at Forrest Park 83 90.30 74.96 Emeritus at Pine Meadow 56 N/A Hartford Place 174-56=118  George County 87 71.52 51.52 Amelia's Garden 15 N/A Eva's Place 15 90.86 13.64 Sparrow Hills Smith Manor 15 90.86 13.64 Sparrow Hills Grenada County Graceland of Grenada 63 90.40 50.62 Hancock County Harrison County	FACILITY	Beas	Kale	ADC
Affordable Senior Care Hermitage Gardens of Southaven Life Pointe 101 71.92 72.64 Olive Grove Terrace 94 42.72 40.16 Silvercreek Retirement Community 118 56.02 66.10 Wesley Meadows Retirement Community 125 25.26 Forrest County 174 82.69 96.76 Country Comfort Personal Care Home 15 80.26 12.04 Emeritus at Forrest Park 83 90.30 74.96 Emeritus at Pine Meadow 56 N/A Hartford Place 174-56=118  George County 87 71.52 51.52 Amelia's Garden 15 N/A Eva's Place 15 90.86 13.64 Sparrow Hills Smith Manor 15 90.86 13.64 Sparrow Hills Grenada County Graceland of Grenada 63 90.40 50.62 Hancock County Harrison County	DeSoto County	427	60 60	250 28
Hermitage Gardens of Southaven				
Life Pointe Grove Terrace 94 42.72 40.16 Silvercreek Retirement Community 118 56.02 66.10 Wesley Meadows Retirement Community 35 72.14 25.26 Forrest County 174 82.69 96.76 Country Comfort Personal Care Home 15 80.26 12.04 Emeritus at Forrest Park 83 90.30 74.96 Emeritus at Forrest Park 85 9.76 174-56=118				
Olive Grove Terrace				
Silvercreek Retirement Community   118   56.02   66.10     Wesley Meadows Retirement Community   35   72.14   25.26     Forrest County   174   82.69   96.76     Country Comfort Personal Care Home   15   80.26   12.04     Emeritus at Forrest Park   83   90.30   74.96     Emeritus at Pine Meadow   56   N/A   N/A     Hartford Place   20   48.82   9.76     174-56=118				
Wesley Meadows Retirement Community         35         72.14         25.26           Forrest County         174         82.69         96.76           Country Comfort Personal Care Home         15         80.26         12.04           Emeritus at Forrest Park         83         90.30         74.96           Emeritus at Pine Meadow         56         N/A         N/A           Hartford Place         20         48.82         9.76           174-56=118         20         48.82         9.76           George County         87         71.52         51.52           Amelia's Garden         15         N/A         N/A           Eva's Place         31         58.36         18.10           Smith Manor         15         90.86         13.64           Sparrow Hills         26         76.04         19.78           Grenada County         30.86         90.40         50.62           Hancock County         12         51.56         5.16           Dunbar Village Courtyard         10         51.56         5.16           Woodland Village Nursing Center         2         N/A         N/A           Harrison County         487         66.96         191.88				
Forrest County Country Comfort Personal Care Home Emeritus at Forrest Park Emeritus at Pine Meadow Hartford Place 174 82.69 96.76  Emeritus at Pine Meadow Emeritus at Pine Meadow Hartford Place 174-56=118  George County Repair Search Repair				
Country Comfort Personal Care Home         15         80.26         12.04           Emeritus at Forrest Park         83         90.30         74.96           Emeritus at Pine Meadow         56         N/A         N/A           Hartford Place         20         48.82         9.76           174-56=118         20         48.82         9.76           George County         87         71.52         51.52           Amelia's Garden         15         N/A         N/A           Eva's Place         31         58.36         18.10           Smith Manor         15         90.86         13.64           Sparrow Hills         26         76.04         19.78           Grenada County         30         90.40         50.62           Hancock County         12         51.56         5.16           Dunbar Village Courtyard         10         51.56         5.16           Woodland Village Nursing Center         2         N/A         N/A           Harrison County         487         66.96         191.88           Chapman Oaks         15         60.50         9.08           Emeritus at Biloxi         10         19.00         105.00	wesley Meadows Retirement Community	35	72.14	25.26
Country Comfort Personal Care Home         15         80.26         12.04           Emeritus at Forrest Park         83         90.30         74.96           Emeritus at Pine Meadow         56         N/A         N/A           Hartford Place         20         48.82         9.76           174-56=118         20         48.82         9.76           George County         87         71.52         51.52           Amelia's Garden         15         N/A         N/A           Eva's Place         31         58.36         18.10           Smith Manor         15         90.86         13.64           Sparrow Hills         26         76.04         19.78           Grenada County         30         90.40         50.62           Hancock County         12         51.56         5.16           Dunbar Village Courtyard         10         51.56         5.16           Woodland Village Nursing Center         2         N/A         N/A           Harrison County         487         66.96         191.88           Chapman Oaks         15         60.50         9.08           Emeritus at Biloxi         10         19.00         105.00	Forrest County	174	82.69	96.76
Emeritus at Forrest Park         83         90.30         74.96           Emeritus at Pine Meadow         56         N/A         N/A           Hartford Place         20         48.82         9.76           174-56=118         20         48.82         9.76           George County         87         71.52         51.52           Amelia's Garden         15         N/A         N/A           Eva's Place         31         58.36         18.10           Smith Manor         15         90.86         13.64           Sparrow Hills         26         76.04         19.78           Grenada County         30         90.40         50.62           Hancock County         12         51.56         5.16           Punbar Village Courtyard         10         51.56         5.16           Woodland Village Nursing Center         2         N/A         N/A           Harrison County         487         66.96         191.88           Chapman Oaks         15         60.50         9.08           Emeritus at Biloxi         105         100.00         105.00           Lakeview Nursing Center Personal Care Home         10         19.90         1.98		15		
Emeritus at Pine Meadow       56       N/A       N/A         Hartford Place       20       48.82       9.76         174-56=118       20       48.82       9.76         George County       87       71.52       51.52         Amelia's Garden       15       N/A       N/A         Eva's Place       31       58.36       18.10         Smith Manor       15       90.86       13.64         Sparrow Hills       26       76.04       19.78         Grenada County       26       76.04       19.78         Grenada County       12       51.56       5.16         Dunbar Village Courtyard       10       51.56       5.16         Woodland Village Nursing Center       2       N/A       N/A         Harrison County       487       66.96       191.88         Chapman Oaks       15       60.50       9.08         Emeritus at Biloxi       105       100.00       105.00         Lakeview Nursing Center Personal Care Home       10       19.90       1.98         Lemoyne Place Assisted Living       48       86.84       41.68         One Magnolia Place       60       37.04       22.22				
Hartford Place 174-56=118  George County 87 71.52 51.52 Amelia's Garden 15 N/A N/A Eva's Place 31 58.36 18.10 Smith Manor 15 90.86 13.64 Sparrow Hills 26 76.04 19.78  Grenada County 30 90.40 50.62  Hancock County 61 12 51.56 5.16 Dunbar Village Courtyard 10 51.56 5.16 Woodland Village Nursing Center 2 N/A N/A N/A N/A N/A Scashore Daks assisted Living 48 86.84 41.68 One Magnolia Place 60 37.04 22.22 Residence at Bay Cove 142 N/A N/A Seashore Oaks Assisted Living 42 N/A N/A The Cove at Seashore Highlands 150 0.00 105.00 Hinds County 162 N/A N/A The Cove at Seashore Highlands 15 18.34 11.92 Hinds County 42 N/A N/A The Cove at Seashore Highlands 15 18.34 11.92 Hinds County 528 93.86 240.98 Alpha Omega Personal Care Home 13 100.00 13.00				
George County 87 71.52 51.52 Amelia's Garden 15 N/A N/A Eva's Place 31 58.36 18.10 Smith Manor 15 90.86 13.64 Sparrow Hills 26 76.04 19.78  Grenada County Graceland of Grenada 63 90.40 50.62  Hancock County 12 51.56 5.16 Dunbar Village Courtyard 10 51.56 5.16 Woodland Village Nursing Center 2 N/A N/A Harrison County 487 66.96 191.88 Chapman Oaks 15 60.50 9.08 Emeritus at Biloxi 105 100.00 105.00 Lakeview Nursing Center Personal Care Home 10 19.90 1.98 Lemoyne Place Assisted Living 48 86.84 41.68 One Magnolia Place 60 37.04 22.22 Residence at Bay Cove 142 N/A N/A Seashore Oaks Assisted Living 42 N/A N/A The Cove at Seashore Highlands 65 18.34 11.92  Hinds County 528 93.86 240.98 Alpha Omega Personal Care Home 13 100.00 13.00				
Amelia's Garden       15       N/A       N/A         Eva's Place       31       58.36       18.10         Smith Manor       15       90.86       13.64         Sparrow Hills       26       76.04       19.78         Grenada County       Grenada       63       90.40       50.62         Hancock County       12       51.56       5.16         Dunbar Village Courtyard       10       51.56       5.16         Woodland Village Nursing Center       2       N/A       N/A         Harrison County       487       66.96       191.88         Chapman Oaks       15       60.50       9.08         Emeritus at Biloxi       105       100.00       105.00         Lakeview Nursing Center Personal Care Home       10       19.90       1.98         Lemoyne Place Assisted Living       48       86.84       41.68         One Magnolia Place       60       37.04       22.22         Residence at Bay Cove       142       N/A       N/A         Seashore Oaks Assisted Living       42       N/A       N/A         The Cove at Seashore Highlands       65       18.34       11.92         Hinds County       528 </td <td></td> <td>20</td> <td>10.02</td> <td>3.70</td>		20	10.02	3.70
Amelia's Garden       15       N/A       N/A         Eva's Place       31       58.36       18.10         Smith Manor       15       90.86       13.64         Sparrow Hills       26       76.04       19.78         Grenada County       Grenada       63       90.40       50.62         Hancock County       12       51.56       5.16         Dunbar Village Courtyard       10       51.56       5.16         Woodland Village Nursing Center       2       N/A       N/A         Harrison County       487       66.96       191.88         Chapman Oaks       15       60.50       9.08         Emeritus at Biloxi       105       100.00       105.00         Lakeview Nursing Center Personal Care Home       10       19.90       1.98         Lemoyne Place Assisted Living       48       86.84       41.68         One Magnolia Place       60       37.04       22.22         Residence at Bay Cove       142       N/A       N/A         Seashore Oaks Assisted Living       42       N/A       N/A         The Cove at Seashore Highlands       65       18.34       11.92         Hinds County       528 </td <td>Consume Country</td> <td>0.7</td> <td>71 50</td> <td>F1 F0</td>	Consume Country	0.7	71 50	F1 F0
Eva's Place 31 58.36 18.10 Smith Manor 15 90.86 13.64 Sparrow Hills 26 76.04 19.78    Grenada County				
Smith Manor       15       90.86       13.64         Sparrow Hills       26       76.04       19.78         Grenada County       3       90.40       50.62         Hancock County       12       51.56       5.16         Dunbar Village Courtyard       10       51.56       5.16         Woodland Village Nursing Center       2       N/A       N/A         Harrison County       487       66.96       191.88         Chapman Oaks       15       60.50       9.08         Emeritus at Biloxi       105       100.00       105.00         Lakeview Nursing Center Personal Care Home       10       19.90       1.98         Lemoyne Place Assisted Living       48       86.84       41.68         One Magnolia Place       60       37.04       22.22         Residence at Bay Cove       142       N/A       N/A         Seashore Oaks Assisted Living       42       N/A       N/A         The Cove at Seashore Highlands       65       18.34       11.92         Hinds County       528       93.86       240.98         Alpha Omega Personal Care Home       13       100.00       13.00				
Sparrow Hills       26       76.04       19.78         Grenada County       3       90.40       50.62         Hancock County       12       51.56       5.16         Dunbar Village Courtyard       10       51.56       5.16         Woodland Village Nursing Center       2       N/A       N/A         Harrison County       487       66.96       191.88         Chapman Oaks       15       60.50       9.08         Emeritus at Biloxi       105       100.00       105.00         Lakeview Nursing Center Personal Care Home       10       19.90       1.98         Lemoyne Place Assisted Living       48       86.84       41.68         One Magnolia Place       60       37.04       22.22         Residence at Bay Cove       142       N/A       N/A         Seashore Oaks Assisted Living       42       N/A       N/A         The Cove at Seashore Highlands       65       18.34       11.92         Hinds County       528       93.86       240.98         Alpha Omega Personal Care Home       13       100.00       13.00				
Grenada County Graceland of Grenada  63 90.40 50.62  Hancock County 12 51.56 5.16 Dunbar Village Courtyard 10 51.56 5.16 Woodland Village Nursing Center 2 N/A N/A  Harrison County 487 66.96 191.88 Chapman Oaks 15 60.50 9.08 Emeritus at Biloxi 105 100.00 105.00 Lakeview Nursing Center Personal Care Home 10 19.90 1.98 Lemoyne Place Assisted Living 48 86.84 41.68 One Magnolia Place 60 37.04 22.22 Residence at Bay Cove 142 N/A N/A Seashore Oaks Assisted Living 42 N/A N/A The Cove at Seashore Highlands 65 18.34 11.92  Hinds County 528 93.86 240.98 Alpha Omega Personal Care Home 13 100.00 13.00				
Graceland of Grenada       63       90.40       50.62         Hancock County       12       51.56       5.16         Dunbar Village Courtyard       10       51.56       5.16         Woodland Village Nursing Center       2       N/A       N/A         Harrison County       487       66.96       191.88         Chapman Oaks       15       60.50       9.08         Emeritus at Biloxi       105       100.00       105.00         Lakeview Nursing Center Personal Care Home       10       19.90       1.98         Lemoyne Place Assisted Living       48       86.84       41.68         One Magnolia Place       60       37.04       22.22         Residence at Bay Cove       142       N/A       N/A         Seashore Oaks Assisted Living       42       N/A       N/A         The Cove at Seashore Highlands       65       18.34       11.92         Hinds County       528       93.86       240.98         Alpha Omega Personal Care Home       13       100.00       13.00	Sparrow Hills	26	76.04	19.78
Hancock County Dunbar Village Courtyard Woodland Village Nursing Center  Harrison County Harri				
Dunbar Village Courtyard       10       51.56       5.16         Woodland Village Nursing Center       2       N/A       N/A         Harrison County       487       66.96       191.88         Chapman Oaks       15       60.50       9.08         Emeritus at Biloxi       105       100.00       105.00         Lakeview Nursing Center Personal Care Home       10       19.90       1.98         Lemoyne Place Assisted Living       48       86.84       41.68         One Magnolia Place       60       37.04       22.22         Residence at Bay Cove       142       N/A       N/A         Seashore Oaks Assisted Living       42       N/A       N/A         The Cove at Seashore Highlands       65       18.34       11.92         Hinds County       528       93.86       240.98         Alpha Omega Personal Care Home       13       100.00       13.00	Graceland of Grenada	63	90.40	50.62
Dunbar Village Courtyard       10       51.56       5.16         Woodland Village Nursing Center       2       N/A       N/A         Harrison County       487       66.96       191.88         Chapman Oaks       15       60.50       9.08         Emeritus at Biloxi       105       100.00       105.00         Lakeview Nursing Center Personal Care Home       10       19.90       1.98         Lemoyne Place Assisted Living       48       86.84       41.68         One Magnolia Place       60       37.04       22.22         Residence at Bay Cove       142       N/A       N/A         Seashore Oaks Assisted Living       42       N/A       N/A         The Cove at Seashore Highlands       65       18.34       11.92         Hinds County       528       93.86       240.98         Alpha Omega Personal Care Home       13       100.00       13.00	Hancock County	12	51.56	5.16
Woodland Village Nursing Center       2       N/A       N/A         Harrison County       487       66.96       191.88         Chapman Oaks       15       60.50       9.08         Emeritus at Biloxi       105       100.00       105.00         Lakeview Nursing Center Personal Care Home       10       19.90       1.98         Lemoyne Place Assisted Living       48       86.84       41.68         One Magnolia Place       60       37.04       22.22         Residence at Bay Cove       142       N/A       N/A         Seashore Oaks Assisted Living       42       N/A       N/A         The Cove at Seashore Highlands       65       18.34       11.92         Hinds County       528       93.86       240.98         Alpha Omega Personal Care Home       13       100.00       13.00				
Harrison County Chapman Oaks Chapman Oaks Emeritus at Biloxi Lakeview Nursing Center Personal Care Home Lemoyne Place Assisted Living One Magnolia Place Residence at Bay Cove Residence at Bay Cove Residence Oaks Assisted Living The Cove at Seashore Highlands  528 93.86 240.98 Alpha Omega Personal Care Home 13 100.00 131.00				
Chapman Oaks       15       60.50       9.08         Emeritus at Biloxi       105       100.00       105.00         Lakeview Nursing Center Personal Care Home       10       19.90       1.98         Lemoyne Place Assisted Living       48       86.84       41.68         One Magnolia Place       60       37.04       22.22         Residence at Bay Cove       142       N/A       N/A         Seashore Oaks Assisted Living       42       N/A       N/A         The Cove at Seashore Highlands       65       18.34       11.92         Hinds County       528       93.86       240.98         Alpha Omega Personal Care Home       13       100.00       13.00	100012010	_	,	21, 22
Emeritus at Biloxi       105       100.00       105.00         Lakeview Nursing Center Personal Care Home       10       19.90       1.98         Lemoyne Place Assisted Living       48       86.84       41.68         One Magnolia Place       60       37.04       22.22         Residence at Bay Cove       142       N/A       N/A         Seashore Oaks Assisted Living       42       N/A       N/A         The Cove at Seashore Highlands       65       18.34       11.92         Hinds County       528       93.86       240.98         Alpha Omega Personal Care Home       13       100.00       13.00				191.88
Lakeview Nursing Center Personal Care Home 10 19.90 1.98 Lemoyne Place Assisted Living 48 86.84 41.68 One Magnolia Place 60 37.04 22.22 Residence at Bay Cove 142 N/A N/A Seashore Oaks Assisted Living 42 N/A N/A The Cove at Seashore Highlands 65 18.34 11.92 Hinds County 528 93.86 240.98 Alpha Omega Personal Care Home 13 100.00 13.00	<del>-</del>			
Lemoyne Place Assisted Living 48 86.84 41.68 One Magnolia Place 60 37.04 22.22 Residence at Bay Cove 142 N/A N/A Seashore Oaks Assisted Living 42 N/A N/A The Cove at Seashore Highlands 65 18.34 11.92 Hinds County 528 93.86 240.98 Alpha Omega Personal Care Home 13 100.00 13.00		105		105.00
One Magnolia Place Residence at Bay Cove Residence Oaks Assisted Living The Cove at Seashore Highlands  Finds County Alpha Omega Personal Care Home  100 37.04 22.22  142 N/A N/A  142 N/A N/A  1528 93.86 240.98  153 100.00 13.00	Lakeview Nursing Center Personal Care Home	_		1.98
Residence at Bay Cove 142 N/A N/A Seashore Oaks Assisted Living 42 N/A N/A The Cove at Seashore Highlands 65 18.34 11.92  Hinds County 528 93.86 240.98 Alpha Omega Personal Care Home 13 100.00 13.00	Lemoyne Place Assisted Living	48	86.84	41.68
Seashore Oaks Assisted Living 42 N/A N/A The Cove at Seashore Highlands 65 18.34 11.92  Hinds County 528 93.86 240.98 Alpha Omega Personal Care Home 13 100.00 13.00	One Magnolia Place	60	37.04	22.22
The Cove at Seashore Highlands       65       18.34       11.92         Hinds County       528       93.86       240.98         Alpha Omega Personal Care Home       13       100.00       13.00	Residence at Bay Cove	142	N/A	N/A
Hinds County 528 93.86 240.98 Alpha Omega Personal Care Home 13 100.00 13.00	Seashore Oaks Assisted Living	42	N/A	N/A
Alpha Omega Personal Care Home 13 100.00 13.00	The Cove at Seashore Highlands	65	18.34	11.92
Alpha Omega Personal Care Home 13 100.00 13.00	Hinds County	528	93.86	240.98
AULUIIII DIMIL PELSONAI CALE NOILE	Autumn Light Personal Care Home	23	78.26	18.00
Eldercare Personal Care Home 11 N/A N/A				
Emeritus at Trace Pointe 108 96.62 104.36				
Erie Street Personal Care Home 11 N/A N/A				

Table LI Continued

2013 Personal Care Home Licensed Beds, Occupancy Rates and Average Daily Census

Licensed Occ

Facility	Beds	Rate	ADC
Fondern Cove Assisted Living	18	N/A	N/A
Genesis Personal Care Home	19	N/A	N/A
Harmony Court Assisted Living	105	N/A	N/A
House of Faith	15	N/A	N/A
Love & Gracious Personal Care Home	11	N/A	N/A
McAllister's Personal Care Home	11	100.00	11.00
Mississippi Cares Residental Home	24	N/A	N/A
North Grove Assisted Living	34	81.86	27.84
Parker's Personal Care Home	16	100.00	16.00
Riggs Manor Retirement Community	56	90.68	50.78
St David Personal Care Home	8	N/A	N/A
Shanell's Assisted Living	15	N/A	N/A
Silas Personal Care Home	16	N/A	N/A
Sincere Home Care	14	N/A	N/A
bindere nome dare		14/11	14/11
Holmes County			
Miss Bernices Personal Care Home	16	87.50	14.00
Itawamba County	140	70.68	98.94
Charleston Place	44	82.20	36.16
Countrywood Manor	46	69.10	31.78
Dogwood of Fulton	36	79.66	28.68
Phillips Personal Care Home	14	16.56	2.32
Jackson County	82	82.54	59.42
Settlers Pointe Personal Care Home	10	N/A	N/A
The Gardens	72	82.54	59.42
Jasper County			
Summerland Manor	48	42.96	20.62
Jones County	188	63.73	105.78
ComfortCare Assisted Living	12	32.38	3.88
Cottonwood Manor	24	50.00	12.00
Extra Care	10	N/A	N/A
Lynnwood Senior Care	12	N/A	N/A
Magnolia Gardens Assisted Living of Ellisville	20	95.74	19.14
Magnolia Gardens Assisted Living of Laurel	56	94.96	53.18
Northview Villa Personal Care	54	32.58	17.58
Lafayette County	145	59.88	86.84
Emeritus at Oxford	90	52.22	47.00
Hermitage Gardens of Oxford	55	72.42	39.84

#### Table LI

## 2013 Personal Care Home Licensed Beds, Occupancy Rates and Average Daily Census

	Licensed	Occ	
Facility	Beds	Rate	ADC

Lamar County	163	81.58	132.96
Alden Pointe	45	81.58	36.72
Magnolia Place	18	63.82	11.48
Provision Living at Hattiesburg	100	84.76	84.76
Lauderdale County Aldersgate Personal Care Bee Hive Homes of Marion Emeritus at Silverleaf Manor Fisher Care McCoy Personal Care Home Magnolia Home	221 58 16 110 8 15 14	74.10 N/A 74.1 N/A N/A N/A	11.86 N/A 11.86 N/A N/A N/A
Lawrence County Heritage Manor	10	27.56	2.76
Leake County Bee Hive Homes of Carthage	16	99.66	15.94
Lee County Avonlea Assisted Living Magnolia Manor at Tupelo Mitchell Center Riverbirch Residence Rosewood Residence Saltillo Assisted Living Samaritan Garden Personal Care Home	454	76.22	243.18
	72	N/A	N/A
	122	70.28	85.76
	60	85.00	51.00
	30	100.00	30.00
	75	60.50	45.38
	63	N/A	N/A
	32	96.98	31.04
Leflore County	74	80.09	57.36
Country Meadow Personal Care Home	12	100.00	8.00
Indywood Glen Personal Care Home	62	79.62	49.36
Lincoln County Haven Hall Assisted Living	15	46.96	7.04
Lowndes County Collegeview Personal Care Home New Horizon Residential Living Trinity Place Personal Care The Arrington	150	80.16	120.24
	6	86.66	5.20
	12	36.74	4.40
	62	87.10	54.00
	70	80.92	56.64
Madison County Emeritus at Ridgeland Pointe Old Ladies Home Table LI Continued	442	78.88	340.76
	100	69.00	69.00
	20	81.16	16.24

Table LI Continued

# 2013 Personal Care Home Licensed Beds, Occupancy Rates and Average Daily Census

	Licensed	Occ	
Facility	Beds	Rate	ADC

St Catherine's Village Campbell	36	89.56	32.24
St Catherine's Village Marion Hall	60	87.96	52.78
Seasons	10	N/A	N/A
The Blake at Township	115	86.42	99.38
The Orchard Personal Care Home	61	76.68	46.78
Willard F Bond Home	40	60.82	24.34
Marion County	22	75.14	16.54
Haven House	14	97.66	13.68
The Grove	8	35.76	2.86
THE GLOVE	0	35.76	2.00
Marshall County			
Christopher's Personal Care Home	46	85.42	39.30
Monroe County	83	81.18	65.40
Garden Suites Assisted Living	22	100.00	11.00
Oak Tree Manor Assisted Living	51	87.82	44.78
Pressicare	10	96.28	9.62
		70120	,,,,
Neshoba County	49	66.92	10.04
Atwood Personal Care Home	34	N/A	N/A
Bee Hive Homes of Philadelphia	15	66.92	10.04
Newton County	74	70.59	37.42
Bee Hive Homes of Newton	12	76.34	9.16
River Birch Estate Assisted Living	21	N/A	N/A
Woodland Court Personal Care	41	68.90	28.26
woodidiid codit icibolidi caic	11	00.50	20.20
Noxubee County	33	53.84	17.76
Elderly Care Center	15	69.90	10.48
Oakwood Manor	18	40.46	7.28
Oktibbeha County	54	92.20	33.20
Montgomery Gardens Senior Living	36	92.20	33.20
Vicker's Personal Care Home	18	N/A	N/A
		,	
Panola County			
Fairfield of Batesville	54	87.32	47.16
Pearl River County	85	74.19	34.14
Blueberry Hill Personal Care Home	9	N/A	N/A
In Loving Arms	15	N/A	N/A
New Country Living Personal Care Home	14	78.34	10.96
Our Place Personal Care Home	12	85.60	10.28
	<del>-</del>		

Table LI Continued

# 2013 Personal Care Home Licensed Beds, Occupancy Rates and Average Daily Census

	Licensed	Occ	
Facility	Beds	Rate	ADC
Southern Pines Personal Care Home	20	64.46	12.90

Timeless Grace Assisted Living	15	N/A	N/A
Perry County Community Development Assisted Living Community Development Assisted Living II Community Development Assisted Living III Friend's Personal Care Home	54 13 17 12 12	63.28 51.51 85.36 24.66 83.34	34.18 6.70 14.52 2.96 10.00
Pike County Aston Court Retirement Community Camellia Estates	98 50 48	66.49 48.96 84.76	65.16 24.48 40.68
Pontotoc County Church Street Manor	40	94.28	37.72
Prentiss County The Landmark Community Booneville Assisted Living	76 40 36	62.98 62.98 N/A	25.18 25.18 N/A
Rankin County Brandon Court Briar Hill Rest Home Personal Care Home Emeritus at Heritage House Peach Tree Village The Blake at Flowood Villa South Assisted Living Wisteria Gardens	305 6 2 110 71 60 50 6	76.98 N/A N/A 92.72 56.94 N/A 69.90 84.30	182.44 N/A N/A 102.00 40.42 N/A 34.96 5.06
Scott County Magnolia Manor Assisted Living	15	73.34	11.00
Simpson County Bryant's Residential Care Facility Chateau Jorja Christopher's Court Lakeview Place	66 21 15 15	84.59 100.00 40.00 100.00 78.84	55.83 21.00 6.00 15.00 11.82
Stone County Stone County Nursing & Rehab Center	1	N/A	N/A

Table LI Continued

2013 Personal Care Home Licensed Beds, Occupancy Rates and Average Daily Census

	Licensed	Occ	
Facility	Beds	Rate	ADC
Sunflower County	52	86.21	35.34
Indywood Personal Care Home	29	84.50	24.50

Ruleville Nursing & Rehab	11	98.56	10.84
Shirlelys Personal Care Home	12	N/A	N/A
Tate County Buckman Enrichment Home Providence PCC of Senatobia	90 20 70	N/A N/A	N/A N/A
Tishomingo County	117	91.27	82.98
Carrington House	25	N/A	N/A
Southern Magnolia Estates Personal Care 1	37	100.00	37.00
Southern Magnolia Estates Personal Care 2	18	68.94	12.42
Southern Magnolia Estates Personal Care 3	37	90.70	33.56
Union County Dogwood Plantation of New Albany Magnolia Place of New Albany The Sunshine Inn	84	86.81	55.56
	24	75.42	18.10
	40	93.64	37.46
	20	N/A	N/A
Warren County	73	72.37	52.84
Belmont Gardens Personal Care Home	32	49.84	15.96
Heritage House Assisted Living	41	89.96	36.88
Washington County Destiny Manor Magnolia Gardens of Greenville Restoration Assisted Living Center Wellington Place	129	69.16	71.24
	11	N/A	N/A
	48	76.20	36.58
	15	N/A	N/A
	55	63.02	34.66
Wayne County	49	66.73	32.70
Brookwood Villa Personal Care Home	24	65.46	15.72
Southern Living Speciality Care	25	67.94	16.99
Webster County Vicker's Personal Care Home	13	N/A	N/A
Winston County	31	86.40	26.78
Bee Hive Homes of Louisville	16	94.22	15.08
Lakeside Village Residential	15	78.04	11.70

Table LII

Personal Care Home Bed Count by County and Type of Accommodation as of December 31, 2013

County	Total Licensed Beds	Beds Set Up and Staffed	Private	Semi-Private	Ward
Total	6,211	5,197	3,747	1,142	308
Adams	46	44	44	0	0
Alcorn	69	42	32	10	0
Attala	30	30	30	0	0
Bolivar	136	125	117	2	6
Calhoun	20	20	14	6	0
Chickasaw	18	14	14	0	0
Choctaw	14	13	5	8	0
Claiborne	5	5	5	0	0
Clarke	45	35	31	4	0
Clay	21	21	17	4	0
Coahoma	36	12	12	0	0
Covington	36	29	29	0	0
DeSoto	427	324	236	88	0
Forrest	174	165	115	50	0
George	87	67	50	14	3
Grenada	63	55	55	0	0
Hancock	12	12	10	2	0
Harrison	487	327	250	62	15
Hinds	528	521	263	144	114
Holmes	16	16	0	16	0
Itawamba	140	120	94	20	6
Jackson	82	78	63	12	3
Jasper -	48	18	18	0	0
Jones	188	152	60	88	4
Lafayette	145	141	139	2	0
Lamar	163	136	118	18	0
Lauderdale	221	182	144	16	22
Lawrence	10	10	4	6	0
Leake	16	16	14	2	0
Lee	454	347	264	76	7
Leflore	74	64	62	2	0
Lincoln	15	15	1	14	0
Lowndes	150	120	118	2	0
Madison	442	391	329	62	0
Marion	22	22	0	16	6
Marshall	46	43	27	16	0
Monroe	83	71	49 45	22	0
Neshoba	49	49	45	4	0
Newton	74	57 22	29	28	0
Noxubee	33	23	21	2	0
Oktibbeha	54	47	47	0	0
		Table LII Cont:	ınuea		

## Personal Care Home Bed Count by County and Type of Accommodation as of December 31, 2013

Total Licensed Beds Set Up County Beds and Staffed Private Semi-Private Ward Panola Pearl River Perry Pike Pontotoc Prentiss Rankin Scott Simpson Stone Sunflower Tate Tishomingo Union Warren Washington Wayne Webster Winston

Table LIII

Personal Care Home Bed Count and Percentage Distribution by Type of Accommodation as of December 31, 2013

	Total	Percent
Licensed Bed Capacity	6,211	100.0
Total Beds Set Up	5,197	83.7
Private	3,747	72.1
Semi-Private	1,142	22.0
Ward	308	5.9

	Total	Percent
Total	177	100.00
<15	44	24.86
15 to 29	54	30.51
30 to 44	27	15.25
45 to 59	19	10.73
>=60	33	18.64

Table LV

Personal Care Homes by Bed Size and County as of December 31, 2013

	Under 15	15 to 29	30 to 44	45 to 59	60 & Up	Total
Total	44	54	27	19	33	177
Adams	0	0	0	1	0	1
Alcorn	0	1	1	0	0	2
Attala	0	0	1	0	0	1
Bolivar	1	0	1	0	1	3
Calhoun	0	1	0	0	0	1
Chickasaw	0	1	0	0	0	1
Choctaw	1	0	0	0	0	1
Claiborne	1	0	0	0	0	1
Clarke	0	1	1	0	0	2
Clay	0	1	0	0	0	1
Coahoma	0	0	1	0	0	1
Covington	0	0	1	0	0	1
DeSoto	1	0	1	0	4	6
Forrest	0	2	0	1	1	4
George	0	3	1	0	0	4
Grenada	0	0	0	0	1	1
Hancock	2	0	0	0	0	2
Harrison	1	1	1	1	4	8
Hinds	7	8	1	1	2	19
Holmes	0	1	0	0	0	1
Itawamba	1	0	2	1	0	4
Jackson	1	0	0	0	1	2
Jasper	0	0	0	1	0	1
Jones	3	2	0	2	0	7
Lafayette	0	0	0	1	1	2
Lamar	0	1	0	1	1	3
Lauderdale	2	2	0	1	1	6
Lawrence	1	0	0	0	0	1
Leake	0	1	0	0	0	1
Lee	0	0	2	0	5	7
Leflore	1	0	0	0	1	2
Lincoln	0	1	0	0	0	1
Lowndes	2	0	0	0	2	4
Madison	1	1	2	0	4	8
Marion	2	0	0	0	0	2
Marshall	0	0	0	1	0	1
Monroe	1	1	0	1	0	3
Neshoba	0	1	1	0	0	2
Newton	1	1	1	0	0	3
Noxubee	0	2	0	0	0	2
Oktibbeha	0	1	1	0	0	2
Panola	0	0	0	1	0	1
Pearl River	3	3	0	0	0	6
		7	Table LV			

Personal Care Homes by Bed Size and County as of December 31, 2013

	Under 15	15 to 29	30 to 44	45 to 59	qU & 06	Total
Perry	3	1	0	0	0	4
Pike	0	0	0	2	0	2
Pontotoc	0	0	1	0	0	1
Prentiss	0	0	2	0	0	2
Rankin	3	0	0	1	3	7
Scott	0	1	0	0	0	1
Simpson	0	4	0	0	0	4
Stone	1	0	0	0	0	1
Sunflower	2	1	0	0	0	3
Tate	0	1	0	0	1	2
Tishomingo	0	2	2	0	0	4
Union	0	2	1	0	0	3
Warren	0	0	2	0	0	2
Washington	1	1	0	2	0	4
Wayne	0	2	0	0	0	2
Webster	1	0	0	0	0	1
Winston	0	2	0	0	0	2

Table LVI

Patients Served During 2013 in Personal Care Homes
by Age Group and Sex

Age	Total	Percent
Total	6,737	100.0
<18	4	0.1
18-44	171	2.5
45-64	645	9.6
65-74	703	10.4
75-84	1,880	27.9
>=85	3,334	49.5
Sex	6,737	100.0
Male	1,963	29.1
Female	4,774	70.9

Table LVII

Number of Personal Care Home Patients by Sex in 2013

	Total	Male	Female
Total Patients December 31, 2012	4,385	1,197	3,188
New Admissions	2,352	766	1,586
Live Discharges	1,538	496	1,042
Deaths	571	170	401
Total Patients December 31, 2013	4,628	1,297	3,331

Table LVIII

Ambulation Status of Patients in Personal Care Homes as of December 31, 2013 and Total Days of Patient Care

-	Total	Percent
Total	4,628	100.0
Ambulant Patients	4,322	93.4
Non-Ambulant Patients	306	6.6
Total Patient Days	1,318,940	

Table LIX
2013 Personal Care Home Admissions

	Total	Percent
Total	2,352	100.0
Hospital	357	15.2
Another Nursing Home	403	17.1
Own or Relatives Home	1,279	54.4
Other	313	13.3

Table LX
2013 Personal Care Home Admissions by Fee Sources

	Total	Percent
Total	2,352	100.0
Medicare	0	0.0
Medicaid	0	0.0
Patients and/or Relatives	1,950	82.9
VA Sponsored	28	1.2
Welfare Only	2	0.0
Welfare and Other Sources	0	0.0
All Other Sources	372	15.8

Table LXI

Destination of Patients Discharged from Personal Care Homes During 2013

	Total	Percent
Total	2,109	100.0
Deaths	571	27.1
Live Discharges	1,538	72.9
Returned to Own or Relatives Home	346	22.5
Transferred to Hospital	312	20.3
Transferred to Another Nursing Home	676	44.0
All Others	204	13.3

Table LXII
Selected Personal Care Home Facility Data

Total         1,318,940         2,352         6,737           Adams         14,496         14         59           Alcorn         16,270         22         72           Attala         0         17         42           Bolivar         42,504         39         164           Calhoun         4,515         4         17           Chickasaw         4,876         3         17           Choctoaw         4,442         2         14           Claiborne         0         1         6           Clarke         8,709         11         35           Clay         6,697         7         25           Coahoma         4,756         3         22           Covington         9,150         14         40           DeSoto         91,346         176         434           Forrest         35,316         94         216           George         18,796         36         97           Grenada         18,477         27         83           Harrison         74,055         221         413           Holmes         5,110         5         19		Patient Days	Total Admissions	Total Patients Served
Alcorn 16,270 22 72 Attala 0 17 42 Bolivar 42,504 39 164 Calhoun 4,515 4 17 Chickasaw 4,876 3 17 Choctaw 4,442 2 14 Claiborne 0 1 6 Clarke 8,709 11 35 Clay 6,697 7 25 Coahoma 4,756 3 22 Covington 9,150 14 40 DeSoto 91,346 176 434 Forrest 35,316 94 216 George 18,796 36 97 Gerenada 18,477 27 83 Hancock 1,882 4 9 Harrison 74,055 221 413 Hinds 89,413 190 535 Holmes 5,110 5 19 Itawamba 36,115 41 141 Jackson 21,691 38 93 Jasper 7,525 8 30 Jasper 7,525 8 30 Jones 38,616 63 188 Lafayette 31,692 73 183 Lamar 48,534 52 175 Lauderdale 4,328 99 264 Lawrence 1,006 0 7 Leake 5,820 1 17 Lee 88,755 134 499 Leflore 21,633 23 76 Lincoln 2,571 3 9 Lowndes 43,890 54 179 Marshall 14,342 18 58 Monroe 24,592 37 108 Neshoba 3,664 29 67 Newton 13,656 32 71 Noxubee 6,485 10 28 Oktibbeha 12,115 22 65 Panola 17,210 16 666 Pearl River 12,457 33 81	Total	1,318,940	2,352	6,737
Attala 0 17 42 Bolivar 42,504 39 164 Calhoun 4,515 4 17 Chickasaw 4,876 3 17 Choctaw 4,442 2 14 Claiborne 0 1 6 Clarke 8,709 11 35 Clay 6,697 7 25 Coahoma 4,756 3 22 Covington 9,150 14 40 DeSoto 91,346 176 434 Forrest 35,316 94 216 George 18,796 36 97 Grenada 18,477 27 83 Hancock 1,882 4 9 Harrison 74,055 221 413 Hinds 89,413 190 535 Holmes 5,110 5 19 Itawamba 36,115 41 141 Jackson 21,691 38 93 Jasper 7,525 8 30 Jones 38,616 63 188 Lafayette 31,692 73 183 Lamar 48,534 52 175 Lauderdale 4,328 99 264 Lawrence 1,006 0 7 Leake 5,820 1 17 Lee 88,755 134 499 Leflore 21,633 23 76 Lincoln 2,571 3 9 Lowndes 43,890 54 179 Marshall 14,342 18 58 Monroe 24,592 37 108 Neshoba 3,664 29 67 Newton 13,656 32 71 Noxubee 6,485 10 28 Oktibbeha 12,115 22 65 Panola 17,720 16 66 Pearl River	Adams			
Bolivar         42,504         39         164           Calhoun         4,515         4         17           Chickasaw         4,876         3         17           Choctaw         4,442         2         14           Claiborne         0         1         6           Clarke         8,709         11         35           Clay         6,697         7         25           Coahoma         4,756         3         22           Covington         9,150         14         40           DeSoto         91,346         176         434           Forrest         35,316         94         216           George         18,796         36         97           Grenada         18,477         27         83           Harrison         74,055         221         413           Harrison         74,055         221         413           Hinds         89,413         190         535           Holmes         5,110         5         19           Itawamba         36,115         41         141           Jackson         21,691         38         93	Alcorn	16,270	22	
Calhoun       4,515       4       17         Chickasaw       4,876       3       17         Choctaw       4,442       2       14         Claiborne       0       1       6         Clarke       8,709       11       35         Clay       6,697       7       25         Coahoma       4,756       3       22         Covington       9,150       14       40         DeSoto       91,346       176       434         Forrest       35,316       94       216         George       18,796       36       97         Grenada       18,796       36       97         Grenada       18,477       27       83         Harrison       74,055       221       413         Hinds       89,413       190       535         Holmes       5,110       5       19         Itawamba       36,115       41       141         Jackson       21,691       38       93         Jasper       7,525       8       30         Jones       38,616       63       188         Lafayette       31,692 </td <td>Attala</td> <td></td> <td>17</td> <td>42</td>	Attala		17	42
Chickasaw 4,876 3 17 Choctaw 4,442 2 14 Choctaw 4,442 2 14 Claiborne 0 1 6 Clarke 8,709 11 35 Clay 6,697 7 25 Coahoma 4,756 3 22 Covington 9,150 14 40 DeSoto 91,346 176 434 Forrest 35,316 94 216 George 18,796 36 97 Grenada 18,477 27 83 Hancock 1,882 4 9 Harrison 74,055 221 413 Hinds 89,413 190 535 Holmes 5,110 5 19 Itawamba 36,115 41 141 Jackson 21,691 38 93 Jasper 7,525 8 30 Jones 38,616 63 188 Lafayette 31,692 73 183 Lamar 48,534 52 175 Lauderdale 4,328 99 264 Lawrence 1,006 0 7 Leake 5,820 1 17 Leake 5,820 1 17 Leake 15,820 1 17 Leake 14,328 99 264 Lawrence 21,633 23 76 Lincoln 2,571 3 9 Leflore 21,633 23 76 Lincoln 2,571 3 9 Madison 124,374 208 559 Marion 6,034 5 17 Marshall 14,342 18 58 Monroe 24,592 37 108 Neshoba 3,664 29 67 Newton 13,656 32 71 Noxubee 6,485 10 28 Oktibbeha 12,115 22 65 Panola 17,210 16 66 Pearl River 12,457 33 81			39	164
Choctaw         4,442         2         14           Claiborne         0         1         6           Clarke         8,709         11         35           Clay         6,697         7         25           Coahoma         4,756         3         22           Covington         9,150         14         40           DeSoto         91,346         176         434           Forrest         35,316         94         216           George         18,796         36         97           Grenada         18,477         27         83           Hancock         1,882         4         9           Harrison         74,055         221         413           Hinds         89,413         190         535           Holmes         5,110         5         19           Itawamba         36,115         41         141           Jackson         21,691         38         93           Jasper         7,525         8         30           Jones         38,616         63         188           Lafayette         31,692         73         183				
Claiborne Clarke 8,709 11 35 Clay 6,697 7 25 Coahoma 4,756 3 22 Covington 9,150 14 40 DeSoto 91,346 176 434 Forrest 35,316 94 216 George 18,796 36 Grenada 18,477 27 83 Hancock 1,882 4 9 Harrison 74,055 221 413 Hinds 89,413 190 535 Holmes 5,110 5 19 Itawamba 36,115 41 Jackson 21,691 38 93 Jasper 7,525 8 30 Jasper 7,525 8 30 Jones 38,616 63 188 Lafayette 31,692 73 183 Lamar 48,534 52 175 Lauderdale 4,328 99 264 Lawrence 1,006 0 7 Leake 5,820 1 17 Lee 88,755 134 499 Leflore 1,006 0 7 Leake 5,820 1 17 Lee 88,755 134 499 Leflore 1,006 1 1,7 Lee 88,755 134 499 Leflore 1,006 1,7 Leake 5,820 1 1,7 Lee 88,755 134 499 Leflore 1,006 1,7 Leake 5,820 1 1,7 Leake 1,006 0 7 Leake 5,820 1 1,7 Leake 6,034 4 99 Ceft Leake 5,820 1 1,7 Leake 6,034 4 99 Ceft Leake 6,034 7 Lowndes 13,656 32 71 Noxubee 6,485 10 28 Oktibbeha 12,115 22 65 Panola Pearl River 12,457 33 81				17
Clarke       8,709       11       35         Clay       6,697       7       25         Coahoma       4,756       3       22         Covington       9,150       14       40         DeSoto       91,346       176       434         Forrest       35,316       94       216         George       18,796       36       97         Grenada       18,477       27       83         Hancock       1,882       4       9         Harrison       74,055       221       413         Hinds       89,413       190       535         Holmes       5,110       5       19         Itawamba       36,115       41       141         Jackson       21,691       38       93         Jasper       7,525       8       30         Jones       38,616       63       188         Lafayette       31,692       73       183         Lamar       48,534       52       175         Lawrence       1,006       0       7         Leake       5,820       1       17         Lee       88,755		4,442		
Clay       6,697       7       25         Coahoma       4,756       3       22         Covington       9,150       14       40         DeSoto       91,346       176       434         Forrest       35,316       94       216         George       18,796       36       97         Grenada       18,477       27       83         Hancock       1,882       4       9         Harrison       74,055       221       413         Hinds       89,413       190       535         Holmes       5,110       5       19         Itawamba       36,115       41       141         Jackson       21,691       38       93         Jasper       7,525       8       30         Jones       38,616       63       188         Lafayette       31,692       73       183         Lamar       48,534       52       175         Lauderdale       4,328       99       264         Lawrence       1,006       0       7         Lee       88,755       134       499         Leflore       2				
Coahoma         4,756         3         22           Covington         9,150         14         40           DeSoto         91,346         176         434           Forrest         35,316         94         216           George         18,796         36         97           Grenada         18,477         27         83           Hancock         1,882         4         9           Harrison         74,055         221         413           Hinds         89,413         190         535           Holmes         5,110         5         19           Itawamba         36,115         41         141           Jackson         21,691         38         93           Jasper         7,525         8         30           Jones         38,616         63         188           Lafayette         31,692         73         183           Lamar         48,534         52         175           Lauderdale         4,328         99         264           Lawrence         1,006         0         7           Lee         88,755         134         499 </td <td></td> <td></td> <td></td> <td></td>				
Covington         9,150         14         40           DeSoto         91,346         176         434           Forrest         35,316         94         216           George         18,796         36         97           Grenada         18,477         27         83           Hancock         1,882         4         9           Harrison         74,055         221         413           Hinds         89,413         190         535           Holmes         5,110         5         19           Itawamba         36,115         41         141           Jackson         21,691         38         93           Jasper         7,525         8         30           Jones         38,616         63         188           Lafayette         31,692         73         183           Lamar         48,534         52         175           Lauderdale         4,328         99         264           Lawrence         1,006         0         7           Lee         88,755         134         499           Leflore         21,633         23         76	<del>-</del>			
DeSoto         91,346         176         434           Forrest         35,316         94         216           George         18,796         36         97           Grenada         18,477         27         83           Hancock         1,882         4         9           Harrison         74,055         221         413           Hinds         89,413         190         535           Holmes         5,110         5         19           Itawamba         36,115         41         141           Jackson         21,691         38         93           Jasper         7,525         8         30           Jones         38,616         63         188           Lafayette         31,692         73         183           Lamar         48,534         52         175           Lauderdale         4,328         99         264           Lawrence         1,006         0         7           Leake         5,820         1         17           Lee         88,755         134         499           Leflore         21,633         23         76				
Forrest 35,316 94 216 George 18,796 36 97 Grenada 18,477 27 83 Hancock 1,882 4 9 Harrison 74,055 221 413 Hinds 89,413 190 535 Holmes 5,110 5 19 Itawamba 36,115 41 141 Jackson 21,691 38 93 Jasper 7,525 8 30 Jones 38,616 63 188 Lafayette 31,692 73 183 Lamar 48,534 52 175 Lauderdale 4,328 99 264 Lawrence 1,006 0 7 Leake 5,820 1 17 Lee 88,755 134 499 Leflore 21,633 23 76 Lincoln 2,571 3 9 Lowndes 43,890 54 179 Madison 124,374 208 559 Marion 6,034 5 17 Marshall 14,342 18 Monroe 24,592 37 108 Neshoba 3,664 29 67 Newton 13,656 32 71 Noxubee 6,485 10 28 Oktibbeha 12,115 22 65 Panola 17,210 16 66 Pearl River 12,457 33 81	Covington			
George         18,796         36         97           Grenada         18,477         27         83           Hancock         1,882         4         9           Harrison         74,055         221         413           Hinds         89,413         190         535           Holmes         5,110         5         19           Itawamba         36,115         41         141           Jackson         21,691         38         93           Jasper         7,525         8         30           Jones         38,616         63         188           Lafayette         31,692         73         183           Lamar         48,534         52         175           Lauderdale         4,328         99         264           Lawrence         1,006         0         7           Leake         5,820         1         17           Lee         88,755         134         499           Leflore         21,633         23         76           Lincoln         2,571         3         9           Lowndes         43,890         54         179				
Grenada       18,477       27       83         Hancock       1,882       4       9         Harrison       74,055       221       413         Hinds       89,413       190       535         Holmes       5,110       5       19         Itawamba       36,115       41       141         Jackson       21,691       38       93         Jasper       7,525       8       30         Jones       38,616       63       188         Lafayette       31,692       73       183         Lamar       48,534       52       175         Lauderdale       4,328       99       264         Lawrence       1,006       0       7         Lee       88,755       134       499         Leflore       21,633       23       76         Lincoln       2,571       3       9         Lowndes       43,890       54       179         Madison       124,374       208       559         Marion       6,034       5       17         Marshall       14,342       18       58         Monroe <t< td=""><td>Forrest</td><td></td><td></td><td></td></t<>	Forrest			
Hancock       1,882       4       9         Harrison       74,055       221       413         Hinds       89,413       190       535         Holmes       5,110       5       19         Itawamba       36,115       41       141         Jackson       21,691       38       93         Jasper       7,525       8       30         Jones       38,616       63       188         Lafayette       31,692       73       183         Lamar       48,534       52       175         Lauderdale       4,328       99       264         Lawrence       1,006       0       7         Leake       5,820       1       17         Lee       88,755       134       499         Leflore       21,633       23       76         Lincoln       2,571       3       9         Lowndes       43,890       54       179         Madison       124,374       208       559         Marion       6,034       5       17         Marshall       14,342       18       58         Monroe       24	_			
Harrison 74,055 221 413 Hinds 89,413 190 535 Holmes 5,110 5 19 Itawamba 36,115 41 141 Jackson 21,691 38 93 Jasper 7,525 8 30 Jones 38,616 63 188 Lafayette 31,692 73 183 Lamar 48,534 52 175 Lauderdale 4,328 99 264 Lawrence 1,006 0 7 Leake 5,820 1 177 Lee 88,755 134 499 Leflore 21,633 23 76 Lincoln 2,571 3 9 Lowndes 43,890 54 179 Madison 124,374 208 559 Marion 6,034 5 17 Marshall 14,342 18 58 Monroe 24,592 37 108 Neshoba 3,664 29 67 Newton 13,656 32 71 Noxubee 6,485 10 28 Oktibbeha 12,115 22 65 Panola 17,210 16 66 Pearl River 12,457 33 81				
Hinds 89,413 190 535 Holmes 5,110 5 19 Itawamba 36,115 41 141 Jackson 21,691 38 93 Jasper 7,525 8 30 Jones 38,616 63 188 Lafayette 31,692 73 183 Lamar 48,534 52 175 Lauderdale 4,328 99 264 Lawrence 1,006 0 7 Leake 5,820 1 177 Lee 88,755 134 499 Leflore 21,633 23 76 Lincoln 2,571 3 9 Lowndes 43,890 54 179 Madison 124,374 208 559 Marion 6,034 5 17 Marshall 14,342 18 58 Monroe 24,592 37 108 Neshoba 3,664 29 67 Newton 13,656 32 71 Noxubee 6,485 10 28 Oktibbeha 12,115 22 65 Panola 17,210 16 66 Pearl River 12,457 33 81				
Holmes 5,110 5 19 Itawamba 36,115 41 141 Jackson 21,691 38 93 Jasper 7,525 8 30 Jones 38,616 63 188 Lafayette 31,692 73 183 Lamar 48,534 52 175 Lauderdale 4,328 99 264 Lawrence 1,006 0 7 Leake 5,820 1 177 Lee 88,755 134 499 Leflore 21,633 23 76 Lincoln 2,571 3 9 Lowndes 43,890 54 179 Madison 124,374 208 559 Marion 6,034 5 17 Marshall 14,342 18 58 Monroe 24,592 37 108 Neshoba 3,664 29 67 Newton 13,656 32 71 Noxubee 6,485 10 28 Oktibbeha 12,115 22 65 Panola 17,210 16 66 Pearl River 12,457 33 81				
Itawamba       36,115       41       141         Jackson       21,691       38       93         Jasper       7,525       8       30         Jones       38,616       63       188         Lafayette       31,692       73       183         Lamar       48,534       52       175         Lauderdale       4,328       99       264         Lawrence       1,006       0       7         Leake       5,820       1       17         Lee       88,755       134       499         Leflore       21,633       23       76         Lincoln       2,571       3       9         Lowndes       43,890       54       179         Madison       124,374       208       559         Marion       6,034       5       17         Marshall       14,342       18       58         Monroe       24,592       37       108         Neshoba       3,664       29       67         Newton       13,656       32       71         Noxubee       6,485       10       28         Oktibbeha <td< td=""><td></td><td></td><td></td><td></td></td<>				
Jackson       21,691       38       93         Jasper       7,525       8       30         Jones       38,616       63       188         Lafayette       31,692       73       183         Lamar       48,534       52       175         Lauderdale       4,328       99       264         Lawrence       1,006       0       7         Leake       5,820       1       17         Lee       88,755       134       499         Leflore       21,633       23       76         Lincoln       2,571       3       9         Lowndes       43,890       54       179         Madison       124,374       208       559         Marion       6,034       5       17         Marshall       14,342       18       58         Monroe       24,592       37       108         Neshoba       3,664       29       67         Newton       13,656       32       71         Noxubee       6,485       10       28         Oktibbeha       12,115       22       65         Panola       17				
Jasper       7,525       8       30         Jones       38,616       63       188         Lafayette       31,692       73       183         Lamar       48,534       52       175         Lauderdale       4,328       99       264         Lawrence       1,006       0       7         Leake       5,820       1       17         Lee       88,755       134       499         Leflore       21,633       23       76         Lincoln       2,571       3       9         Lowndes       43,890       54       179         Madison       124,374       208       559         Marion       6,034       5       17         Marshall       14,342       18       58         Monroe       24,592       37       108         Neshoba       3,664       29       67         Newton       13,656       32       71         Noxubee       6,485       10       28         Oktibbeha       12,115       22       65         Panola       17,210       16       66         Pearl River <t< td=""><td></td><td></td><td></td><td></td></t<>				
Jones       38,616       63       188         Lafayette       31,692       73       183         Lamar       48,534       52       175         Lauderdale       4,328       99       264         Lawrence       1,006       0       7         Leake       5,820       1       17         Lee       88,755       134       499         Leflore       21,633       23       76         Lincoln       2,571       3       9         Lowndes       43,890       54       179         Madison       124,374       208       559         Marion       6,034       5       17         Marshall       14,342       18       58         Monroe       24,592       37       108         Neshoba       3,664       29       67         Newton       13,656       32       71         Noxubee       6,485       10       28         Oktibbeha       12,115       22       65         Panola       17,210       16       66         Pearl River       12,457       33       81				
Lafayette 31,692 73 183 Lamar 48,534 52 175 Lauderdale 4,328 99 264 Lawrence 1,006 0 7 Leake 5,820 1 177 Lee 88,755 134 499 Leflore 21,633 23 76 Lincoln 2,571 3 9 Lowndes 43,890 54 179 Madison 124,374 208 559 Marion 6,034 5 17 Marshall 14,342 18 58 Monroe 24,592 37 108 Neshoba 3,664 29 67 Newton 13,656 32 71 Noxubee 6,485 10 28 Oktibbeha 12,115 22 65 Panola 17,210 16 66 Pearl River 12,457 33 81	_			
Lamar       48,534       52       175         Lauderdale       4,328       99       264         Lawrence       1,006       0       7         Leake       5,820       1       17         Lee       88,755       134       499         Leflore       21,633       23       76         Lincoln       2,571       3       9         Lowndes       43,890       54       179         Madison       124,374       208       559         Marion       6,034       5       17         Marshall       14,342       18       58         Monroe       24,592       37       108         Neshoba       3,664       29       67         Newton       13,656       32       71         Noxubee       6,485       10       28         Oktibbeha       12,115       22       65         Panola       17,210       16       66         Pearl River       12,457       33       81				
Lauderdale       4,328       99       264         Lawrence       1,006       0       7         Leake       5,820       1       17         Lee       88,755       134       499         Leflore       21,633       23       76         Lincoln       2,571       3       9         Lowndes       43,890       54       179         Madison       124,374       208       559         Marion       6,034       5       17         Marshall       14,342       18       58         Monroe       24,592       37       108         Neshoba       3,664       29       67         Newton       13,656       32       71         Noxubee       6,485       10       28         Oktibbeha       12,115       22       65         Panola       17,210       16       66         Pearl River       12,457       33       81	_			
Lawrence       1,006       0       7         Leake       5,820       1       17         Lee       88,755       134       499         Leflore       21,633       23       76         Lincoln       2,571       3       9         Lowndes       43,890       54       179         Madison       124,374       208       559         Marion       6,034       5       17         Marshall       14,342       18       58         Monroe       24,592       37       108         Neshoba       3,664       29       67         Newton       13,656       32       71         Noxubee       6,485       10       28         Oktibbeha       12,115       22       65         Panola       17,210       16       66         Pearl River       12,457       33       81				
Leake       5,820       1       17         Lee       88,755       134       499         Leflore       21,633       23       76         Lincoln       2,571       3       9         Lowndes       43,890       54       179         Madison       124,374       208       559         Marion       6,034       5       17         Marshall       14,342       18       58         Monroe       24,592       37       108         Neshoba       3,664       29       67         Newton       13,656       32       71         Noxubee       6,485       10       28         Oktibbeha       12,115       22       65         Panola       17,210       16       66         Pearl River       12,457       33       81				
Lee88,755134499Leflore21,6332376Lincoln2,57139Lowndes43,89054179Madison124,374208559Marion6,034517Marshall14,3421858Monroe24,59237108Neshoba3,6642967Newton13,6563271Noxubee6,4851028Oktibbeha12,1152265Panola17,2101666Pearl River12,4573381				
Leflore       21,633       23       76         Lincoln       2,571       3       9         Lowndes       43,890       54       179         Madison       124,374       208       559         Marion       6,034       5       17         Marshall       14,342       18       58         Monroe       24,592       37       108         Neshoba       3,664       29       67         Newton       13,656       32       71         Noxubee       6,485       10       28         Oktibbeha       12,115       22       65         Panola       17,210       16       66         Pearl River       12,457       33       81				
Lincoln 2,571 3 9 Lowndes 43,890 54 179 Madison 124,374 208 559 Marion 6,034 5 17 Marshall 14,342 18 58 Monroe 24,592 37 108 Neshoba 3,664 29 67 Newton 13,656 32 71 Noxubee 6,485 10 28 Oktibbeha 12,115 22 65 Panola 17,210 16 66 Pearl River 12,457 33 81				
Lowndes43,89054179Madison124,374208559Marion6,034517Marshall14,3421858Monroe24,59237108Neshoba3,6642967Newton13,6563271Noxubee6,4851028Oktibbeha12,1152265Panola17,2101666Pearl River12,4573381				
Madison124,374208559Marion6,034517Marshall14,3421858Monroe24,59237108Neshoba3,6642967Newton13,6563271Noxubee6,4851028Oktibbeha12,1152265Panola17,2101666Pearl River12,4573381				
Marion6,034517Marshall14,3421858Monroe24,59237108Neshoba3,6642967Newton13,6563271Noxubee6,4851028Oktibbeha12,1152265Panola17,2101666Pearl River12,4573381				
Marshall14,3421858Monroe24,59237108Neshoba3,6642967Newton13,6563271Noxubee6,4851028Oktibbeha12,1152265Panola17,2101666Pearl River12,4573381				
Monroe24,59237108Neshoba3,6642967Newton13,6563271Noxubee6,4851028Oktibbeha12,1152265Panola17,2101666Pearl River12,4573381				
Neshoba       3,664       29       67         Newton       13,656       32       71         Noxubee       6,485       10       28         Oktibbeha       12,115       22       65         Panola       17,210       16       66         Pearl River       12,457       33       81				
Newton       13,656       32       71         Noxubee       6,485       10       28         Oktibbeha       12,115       22       65         Panola       17,210       16       66         Pearl River       12,457       33       81				
Noxubee       6,485       10       28         Oktibbeha       12,115       22       65         Panola       17,210       16       66         Pearl River       12,457       33       81				
Oktibbeha       12,115       22       65         Panola       17,210       16       66         Pearl River       12,457       33       81				
Panola       17,210       16       66         Pearl River       12,457       33       81				
Pearl River 12,457 33 81				

Selected Personal Care Home Facility Data

	Patient Days	Total Admissions	Total Patients Served
Perry	12,472	55	94
Pike	23,785	33	94
Pontotoc	13,765	13	52
Prentiss	9,194	13	65
Rankin	66,590	115	314
Scott	4,015	4	15
Simpson	20,377	12	63
Stone	0	0	0
Sunflower	12,902	18	71
Tate	0	40	104
Tishomingo	30,650	36	132
Union	20,278	24	94
Warren	19,284	27	84
Washington	26,002	47	152
Wayne	11,935	8	47
Webster	0	8	18
Winston	9,776	10	38

### Appendix A

#### INSTRUCTIONS FOR PREPARATION

OF

#### ANNUAL REPORT FOR INSTITUTION FOR THE AGED OR INFIRM

#### PAGE 1

The information to be entered on Page 1 is mostly self-explanatory with the possible exception of the section regarding "Number of employees as of December 31, 2012." Only those workers who are employees of the institution and are paid by the institution should be shown. A full-time employee is one who works approximately forty (40) hours per week in the institution. A consultant should be counted as part-time.

In reporting the number of employees for the distinct parts - report only those employees that staff the distinct part.

#### PAGE 2

SECTION A. Number of patients by race and sex.

- Line 1. Enter number of patients in the facility at midnight on date shown. Enter race and sex in appropriate column.

  The entries on Line 1 must correspond with Section A Line 5 of the 2011 report.
- Line 2. Enter number of patients admitted during the year by race and sex. It is possible that a person might have been admitted more than one time during the year.
- Line 3. Enter live discharges by race and sex.
- Line 4. Enter number of patients by race and sex who died in the facility.
- Line 5. Enter the number of patients by race and sex who were in the facility at midnight on date shown. The figures shown on Line 5 must equal the total of Lines 3 and 4 subtracted from the total of Lines 1 and 2. These figures must check both horizontally and vertically.

SECTION B. Source of fees at the time of admission for all patients admitted in 2012.

The source of fees for patients in 2012 will be the <u>admissions</u> in Section A, Line 2. Enter source of fees for payment at the time of admission. The total shown in Section B, Line 8, must be identical to the total shown in Section A, Line 2. Do not make any entry on Line 7 that will apply in Lines 1 through 6. Explain any entry on line 7 in "Remarks/Comments" section below.

SECTION C. Place from which patients were admitted in 2012.

Enter number of patients admitted from each of the places shown. Do not make any entry on Line 4 that will apply in Lines 1 through 3. Explain any entry on Line 4 in "Remarks/Comments" section below.

SECTION D. Number of patients served by age group during 2012

Show all patients served during the calendar year of 2012 in the appropriate age and sex group. This will be the same number of patients shown in Section A, Lines 1 and 2. Line 7 must equal the total of Lines 1 and 2 in Section A.

SECTION E. Total days of patient care rendered by facility during 2012.

Each day that a patient is in the facility is considered a patient day. Section E is the total of days for all patients served during the day.

SECTION F. Ambulation status of patients in the facility on December 31, 2012.

Note that Section F asks for ambulation status on one particular day, December 31, 2012. The total on Line 3 must be the same as the total on Line 5, Section A.

SECTION G. Disposition of live discharges in 2012.

Enter number of patients who were discharged from the facility to each of the places shown. Explain any entry on Line 4 in "Remarks/Comments" section below. The total shown on Line 5 must be the same as shown on Line 3 in Section A.

Please return the 2012 annual report form as the one page two sided document provided in your packet, and keep a copy for your files for reference in completing next year's report.

### 2012 ANNUAL REPORT

STREET ADDRESS:_							
CITY:		ZIP	COUNT	ΓY	TELEP	HONE NO	
-						FAX NO	
NAME OF LICENSEI	E:						
NAME OF ADMINIS	STRATOR:						
-							
	10/01/10	~ · · ·	* 07	10.50	2011	D.T.G	
Classification of Licen Care	se 12/31/12	SNF	ICF	/MR	PSY/	RES	Personal
Ownership of Facility	12/31/12	Publi	c Pub	lic Leased	Non-	-profit	Proprietary
Medicare Certified Bed	ds N	Medicaid Cer	tified Beds	,	Total Licensed	Beds	
Dad sount	hada in seall - 1	on sot f	motionts as	idonto o	10 21 11 /4-4-1	l mumb a. a.f.l	la ahauld as t
_Bed count-number of exceed bed capacity sh			patients or res	sidents on	12-31-11 (total	number of bed	is snould not
		,					
Number of rooms with					Number of bed		
Number of rooms with				;	Number of bed	ls	
Number of rooms with				;	Number of bed	ls	
Number of rooms with Number of rooms with		31/12 con 12/21/1	<u> </u>	<u>_</u> ;	Number of bed	IS	
Other accommodations					Number of bed	18	
TOTAL NUMBER of			ill rooms on 1				
	oods mstarrou	or see up in e	1001115 011 11	-, 51, 12 <u> </u>			<del></del>
Number of employees							
functions. If a registe							
on administrator line a	nd indicate wh	ether an R.N	or L.P.N. A	consultan	t should be cou	inted as part-tir	ne.
CATEGORY	FULL-TIME	PART-T	IME			FULL-TIME	PART-TIM
ADMINISTRATOR(s)			DIETI	ΓΙΑΝ (AD	A)		
CLERICAL				*	E SUPERVISOF		
R.N.'s			COOK		WORKERS		
L.P.N.'s			PHYSI	CAL THE	RAPIST		
AIDES & ORDERLIES	S		PHARN	MACIST			
HOUSEKEEPERS & M	IAIDS		OTHER	R WORKE	RS		
LAUNDRY WORKER	S		TOTAL	EMPLOY	YEES	-	
List as of 12/31/12 AL	LRN's hung	me registrat	ion number an	d shift wo	rked and all I	P N 's hy name	license
number and shift work					rked and an L.	1 .14. 5 by hame	, meense
NAME		REG. NO.	FOR R.N.	LIC NO	. FOR L.P.N.	SHIFT WOR	KED
TALMAILS		KEO. NO.	TOR K.IV.	LIC. NO	. TOK L.I .IV.	SIII WOR	KIXLD

SECTION A. NUMBER OF I	BLACK	WHITE	AND SEX OTHER MALES		WHITE FEMALES		
<ol> <li>Total Patients 12/31/11</li> <li>New admissions 2012</li> <li>Live discharges 2012</li> <li>Died</li> <li>TOTAL patients 12/31/12</li> </ol>							
SECTION B. SOURCE OF F ADMISSION FOR PATIENT			SECTIO	ON E.			
Medicare     Medicaid				days of patient of the during 2012 _			
<ol> <li>Patients and/or relatives</li></ol>	SECTION F. AMBULATION STATUS OF PATIENTS IN HOME AS OF 12/31/12  1. Ambulant  2. Non-ambulant  3. TOTAL patients 12/31/12						
SECTION C. PLACE FROM WERE ADMITTED IN 2012.	WHICH PA	ATIENTS		N G. DISPOSITARGES IN 2012.	ΓΙΟΝ OF LIVI	E	
1. Hospital			1. Returned to own or relative's home				
2. Another nursing home3. Own or relative's home			<ul><li>2. Transferred to a hospital</li><li>3. Transferred to another nursing home</li></ul>				
4. Other (specify)			4. Other	r (specify)			
5. TOTAL admissions in 2012	2		5. TOTAL live discharges in 2012				
SECTION D. NUMBER OF I	PATIENTS	SERVED D	URING 2012 1	BY AGE GROU	P:		
1. Under 18 years 2. 18 - 44 years 3. 45 - 64 years 4. 65 - 74 years			6. 85 yo 7. TOT	84 yearsears and older 'AL patients serv ng 2012	red		
Minimum Rate \$current rate schedule.	per mo	onth: maxim	um rate \$	:	per month.	Please attach	
Remarks:							

~78~

I certify that the abo	ove information is corr	ect to the best of my k	nowledge.	
Date	,	Signed		
-				
		-		
		Appendix	D	
		Thhemary	ت	

Nursing Homes, Bed Count, Patient Census, Patients Served, And New Admissions by Type of Nursing Home and Year All as of December 31, 1961-2010

Table I

Item and Type of Institution	1961	1962	1963	1964	1965
Counties with Institutions					
on December 31	36	36	39	39	39
Institutions on December 31:	96	97	102	99	93
Intensive Nursing Care	*	*	*	*	*
Skilled Nursing Care	*	*	*	*	*
Intermediate Nursing Care	*	*	*	*	*
Bed Count on December 31:	2,626	2,699	2,797#	2,811#	2,853
Intensive Nursing Care	*	*	*	*	*
Skilled Nursing Care	*	*	*	*	*
Intermediate Nursing Care	*	*	*	*	*
Patients on December 31:	1,958	2,107	2,221#	2,349	2,382
Intensive Nursing Care	*	*	*	*	, *
Skilled Nursing Care	*	*	*	*	*
Intermediate Nursing Care	*	*	*	*	*
Patients Served during Year:	3,702	4,025	4,063#	4,259#	4,234
Intensive Nursing Care	*	*	*	*	*
Skilled Nursing Care	*	*	*	*	*
Intermediate Nursing Care	*	*	*	*	*
New Admissions During Year:	2,002	2,081	1,977#	2,084#	1,981
Intensive Nursing Care	*	*	*	*	*
Skilled Nursing Care	*	*	*	*	*
Intermediate Nursing Care	*	*	*	*	*

<sup>\*</sup> Institutions were not classified by type until 1966.

<sup>#</sup> Excludes beds or patients in one home for which no information was available.

Table I 1961-2010 Continued

Item and Type of Institution	1966	1967	1968	1969	1970
Counties with Institutions					
on December 31:	37	40	42	47	51
Institutions on December 31:	64	69	83	94	104
Intensive Nursing Care	2	2	2	3	2
Skilled Nursing Care	19	33	51	63	72
Intermediate Nursing Care	43	34	30	28	30
Bed Count on December 31:	2,838	3,230	4,314	5,334	6,126
Intensive Nursing Care	140	141	171	275	167
Skilled Nursing Care	957	1,848	3,008	3,954	4,736
Intermediate Nursing Care	1,741	1,241	1,135	1,105	1,223
Patients on December 31:	2,202	2,809	3,642	4,064	4,995
Intensive Nursing Care	47	98	115	160	91
Skilled Nursing Care	648	1,631	2,592	2,971	3,861
Intermediate Nursing Care	1,507	1,080	935	933	1,043
Patients Served during Year:	3,846	5,610	7,759	9,806	11,059
Intensive Nursing Care	90	302	527	590	450
Skilled Nursing Care	1,138	3,502	5,756	7,791	9,012
Intermediate Nursing Care	2,618	1,806	1,476	1,425	1,597
New Admissions During Year:	1,894	3,455	4,956	6,194	7,016
Intensive Nursing Care	67	249	429	475	379
Skilled Nursing Care	620	2,497	4,029	5,198	6,089
Intermediate Nursing Care	1,207	709	498	521	548

Table I 1961-2010 Continued

Item and Type of Institution	1971	1972	1973	1974	1975
Counties with Institutions					
on December 31:	52	53	54	60	61
Institutions on December 31:	109	112	114	126	130
Intensive Nursing Care	1	1	1	1	1
Skilled Nursing Care	73	79	84	99	102
Intermediate Nursing Care	35	32	29	26	27
Bed Count on December 31:	6,710	7,072	7,346	8,159	8,821
Intensive Nursing Care	63	64	64	64	41
Skilled Nursing Care	4,925	5,426	5,901	6,792	7,308
Intermediate Nursing Care	1,722	1,582	1,381	1,303	1,472
Patients on December 31:	5,859	5,866	6,980	7,737	8,384
Intensive Nursing Care	37	31	32	30	36
Skilled Nursing Care	4,263	4,953	5,667	6,502	6,968
Intermediate Nursing Care	1,559	1,444	1,281	1,205	1,380
Patients Served During Year:	11,775	11,460	12,382	13,572	14,130
Intensive Nursing Care	82	55	64	65	64
Skilled Nursing Care	9,348	9,222	10,441	11,728	12,032
Intermediate Nursing Care	2,345	2,183	1,877	1,779	2,034
New Admissions During Year:	6,898	5,667	5,923	6,345	6,559
Intensive Nursing Care	43	18	33	33	34
Skilled Nursing Care	6,020	4,868	5,260	5,751	5,600
Intermediate Nursing Care	835	781	630	561	925

Table I
1961-2010 Continued

Item and Type of Institution	1976	1977	1978	1979	1980
Counties with Institutions					
on December 31:	63	66	67	67	68
Institutions on December 31:	146	151	158	163&	165
Intensive Nursing Care	1	0	0	0	0
Skilled Nursing Care	110			130	128
Intermediate Nursing Care	35	35		32	
Bed Count on December 31:	10,393	11,220	12,399	13,417	14,038
Intensive Nursing Care	•	•	0		
Skilled Nursing Care			9,946		
Intermediate Nursing Care			2,453		
incermediate Narbing care	2,300	2,13,	2,133	2,10,	3,000
Patients on December 31:	9,740	10,600	11,760+	12,812	13,093*
Intensive Nursing Care	35	0	0	0	0
Skilled Nursing Care	7,665	8,357	9,531	10,474	10,631
Intermediate Nursing Care	2,040	2,243	2,229	2,338	2,462
Patients Served During Year:	15,941			•	
Intensive Nursing Care	51				
Skilled Nursing Care	12,790	13,936	15,728	16,724	16,319
Intermediate Nursing Care	3,100	3,225	3,153	3,201	3,402
New Admissions During Year:	7.649	7,478	8,432+	8,148	7,185*#
Intensive Nursing Care	•	•	0		
Skilled Nursing Care		6,156		6,970	
Intermediate Nursing Care				1,178	
incommediate narring care	Ι, / ΙΟ	1,544	1,454	<b>1</b> ,10	<b>1</b> ,510

<sup>&</sup>amp; Excludes patients in three facilities for which no information was available.

<sup>+</sup> In the original 1979 report four facilities which closed during the year were inadvertently included.

<sup>\*</sup> Excludes patients in two facilities for which no information was available.

<sup>#</sup> Includes patients from one facility which closed during the year.

Table I 1961-2008 Continued

Item and Type of Nursing Home	1981	1982	1983	1984
Counties with Nursing Homes				
on December 31:	72	72	72	72
Nursing Homes on December 31:	163	165	167	170
Skilled Nursing Care	32	32	32	35
Intermediate Nursing Care	29	27	28	31
Skilled/Intermediate	102	106	107	104
Bed Count on December 31:	13,455	13,793	14,091	14,171
Skilled Nursing Care	2,122	2,285	2,290	2,435
Intermediate Nursing Care	1,730	1,659	1,778	2,021
Skilled/Intermediate	9,603	9,849	10,023	9,715
Patients on December 31:	12,961	13,456	13,807	13,796
Skilled Nursing Care	1,998	2,236	2,227	2,356
Intermediate Nursing Care	1,636	1,586	1,640	1,906
Skilled/Intermediate	9,327	9,634	9,940	9,534
Patients Served During the Year:	19,753	19,866	19,813	20,904
Skilled Nursing Care	3,401	3,524	3,348	3,927
Intermediate Nursing Care	2,453	2,387	2,361	2,945
Skilled/Intermediate	13,899	13,955	14,104	14,032
New Admissions During the Year:	7,573	6,831	6,351	7,214
Skilled Nursing Care	1,408	1,315	1,111	
Intermediate Nursing Care	904	853	857	1,099
Skilled/Intermediate	5,261	4,663	4,383	4,415

Table I 1961-2010 Continued

Item and Type of Nursing Home	1985	1986	1987	1988	1989
Counting with Navaina Homes					
Counties with Nursing Homes on December 31:	71	72	72	73	74
on December 31.	/ 1	12	12	13	74
Nursing Homes on December 31:	174	182	189	163	172
Skilled Nursing Care	37	47	65	35	38
Intermediate Nursing Care	36	44	47	21	21
Skilled/Intermediate	101	91	77	107	113
Bed Count on December 31:	14,472	14,613	14,763	14,949	15,450
Skilled Nursing Care	2,637	3,281	4,813	4,451	4,012
Intermediate Nursing Care	2,216	2,990	2,736	2,816	2,408
Skilled/Intermediate	9,619	8,342	7,214	7,682	9,030
Patients on December 31:	14,047	14,128	14,303	14,524	14,867
Skilled Nursing Care	2,522	3,122	4,668	4,310	3,779
Intermediate Nursing Care	2,063	2,831	2,586	2,740	2,319
Skilled/Intermediate	9,462	8,175	7,049	7,474	8,769
Patients Served During the Year:	21,142	21,680	21,695	21,684	22,220
Skilled Nursing Care	4,423	5,649	8,120	7,327	6,518
Intermediate Nursing Care	3,089	4,295	3,638	3,842	3,162
Skilled/Intermediate	13,630	11,736	9,937	10,515	12,540
New Admissions During the Year:	7,324	7,683	7,614	7,475	7,696
Skilled Nursing Care	1,949	2,487	3,173	3,019	2,806
Intermediate Nursing Care	1,126	1,526	1,419	1,163	871
Skilled/Intermediate	4,249	3,670	3,022	3,293	4,019

Table I 1961-2010 Continued

Item and Type of Nursing Home	1990	1991	1992	1993
Counties with Nursing Homes on December 31:	74	77	77	78
Nursing Homes on December 31:	166	170	173	173
Bed Count on December 31:	15,322	15,768	16,051	16,251
Patients on December 31:	15,000	15,374	15,693	15,781
Patients Served During the Year	21,923	22,126	22,084	23,007
New Admissions During the Year:	7,344	7,121	6,713	7,361
Live Discharges During the Year	3,864	3,842	3,486	4,140
Deaths During the Year:	3,059	2,910	2,905	3,086
Patient Days During the Year:	5,397,817	5,512,559	5,682,504	5,703,676

Table I 1961-2010 Continued

Item and Type of Nursing Home	1994	1995	1996	1997
Counties with Nursing Homes on December 31:	79	79	79	79
Nursing Homes on December 31:	174	175	* 179	179
Bed Count on December 31:	16,371	16,531	17,208	17,335
Patients on December 31:	15,942	15,897	16,326	16,576
Patients Served During the Year	23,717	24,402	25,352	27,211
New Admissions During the Year:	8,008	8,545	9,423	10,957
Live Discharges During the Year	4,568	5,285	5,677	7,144
Deaths During the Year:	3,207	3,220	3,349	3,491
Patient Days During the Year:	5,728,105	5,763,387	5,870,540	5,967,856

\*The Myrtles in Marion County did not submit a 1995 annual report.

Table I 1961-2010 Continued

Item and Type of Nursing Home	1998	1999	2000	2001
Counties with Nursing Homes on December 31:	79	79	80	81
Nursing Homes on December 31:	179*	181	189	193
Bed Count on December 31:	17,376	17,631	18,161	18,566
Patients on December 31:	16,508	16,588	16,504	16,720
Patients Served During the Year:	27,798	28,003	28,384	29,131
New Admissions During the Year:	11,280	11,460	11,798	12,632
Live Discharges During the Year:	7,670	7,729	7,923	8,532
Deaths During the Year:	3,620	3,686	3,957	3,879
Patient Days During the Year: 5	,991,645	6,026,899	6,033,737	6,039,511
*Crawford Nursing Home in Hinds C	ounty is	not includ	ded.	

Table I 1961-2010 Continued

Item and Type of Nursing Home	2002	2003	2004	2005
Counties with Nursing Homes on December 31:	81	81	81	81
Nursing Homes on December 31:	199	198	200	200
Bed Count on December 31:	18,896	18,961	19,099	18,888
Patients on December 31:	16,619	16,827	16,893	16,907
Patients Served During the Year:	29,465	29,803	30,247	32,023
New Admissions During the Year:	12,767	13,192	13,445	15,389
Live Discharges During the Year:	8,801	8,883	9,348	10,881
Deaths During the Year:	4,045	4,093	4,006	4,235
Patient Days During the Year:	6,039,599	6,121,195	6,169,105	6,025,420

Table I 1961-2010 Continued

Item and Type of Nursing	Home 2006	2007	2008	2009
Counties with Nursing Horon December 31:	mes 81	81	81	81
Nursing Homes on December	r 31: 199	203	201	202
Bed Count on December 31	: 18,989	19,141	19,021	19,156
Patients on December 31:	17,035	17,026	16,981	17,078
Patients Served During th	ne Year: 32,037	33,040	34,488	35,459
New Admissions During the	e Year: 15,181	16,020	17,664	18,489
Live Discharges During th	ne Year: 11,053	12,125	13,491	14,493
Deaths During the Year:	3,949	3,889	4,016	3,888
Patient Days During the	Year: 6,179,443	6,192,813	6,151,056	6,204,423

Table I
1961-2010 Continued

Item and Type of Nursing Home	2010
Counties with Nursing Homes on December 31:	81
Nursing Homes on December 31:	203
Bed Count on December 31:	19,146
Patients on December 31:	16,975
Patients Served During the Year:	36,209
New Admissions During the Year:	19,105
Live Discharges During the Year:	15,361
Deaths During the Year:	3,873
Patient Days During the Year:	6,198,522

Table II

ICF/MR, Bed Count, Patient Census, Patients Served,
And New Admissions as of December 31, 1981-2010

Item and Type of Nursing Home	1981	1982	1983	1984
Counties with ICF/MRs on December 31:	10	10	10	10
ICF/MRs on December 31:	13	14	14	14
Bed Count on December 31:	1,338	1,577	1,582	1,582
Patients on December 31:	1,294	1,518	1,553	1,556
Patients Served During the Year:	1,503	1,791	1,812	1,771
New Admissions During the Year:	511	497	289	218

Table II
1981-2010 Continued

	1985	1986	1987	1988
Counties with ICF/MRs on December 31:	9	9	9	9
ICF/MRs on December 31:	13	13	12	12
Bed Count on December 31:	1,565	1,572	1,622	1,622
Patients on December 31:	1,526	1,546	1,559	1,570
Patients Served During the Year:	1,759	1,824	1,832	1,820
New Admissions During the Year:	225	297	286	260

Table II
1981-2010 Continued

-	1989	1990	1991	1992
Counties with ICF/MRs on December 31:	9	9	9	9
ICF/MR Facilities on December 31:	12	12	12	12
Bed Count on December 31:	1,622	1,876	1,856	1,856
Patients on December 31:	1,587	1,820	1,798	1,815
Patients Served During the Year:	1,850	2,110	2,025	1,977
New Admissions During the Year:	280	292	205	179
Live Discharges During the Year:		281	215	143
Deaths During the Year:		9	12	19
Patient Days During the Year:		655,672	644,383	656,806

Table II
1981-2010 Continued

	1993	1994	1995	1996
Counties with ICF/MRs on December 31:	9	9	9	9
ICF/MR Facilities on December 31:	12	12	12	12
Bed Count on December 31:	1,970	2,065	2,131	2,225
Patients on December 31:	1,931	2,020	2,109	2,190
Patients Served During the Year:	2,124	2,202	2,321	2,394
New Admissions During the Year:	309	271	301	285
Live Discharges During the Year:	176	164	186	174
Deaths During the Year:	19	18	26	30
Patient Days During the Year:	690,919	717,814	757,021	772,670

Table II
1981-2010 Continued

	1997	1998	1999	2000
Counties with ICF/MRs on December 31:	9	9	9	9
ICF/MR Facilities on December 31:	13	13	13	13
Bed Count on December 31:	2,409	2,480	2,538	2,611
Patients on December 31:	2,335	2,409	2,484	2,484
Patients Served During the Year:	2,775	2,665	2,740	2,881
New Admissions During the Year:	271	329	331	397
Live Discharges During the Year:	406	218	223	279
Deaths During the Year:	34	39	33	52
Patient Days During the Year:	834,604	862,708	893,381	925,759

Table II
1981-2010 Continued

	2001	2002	2003	2004
Counties with ICF/MRs on December 31:	9	9	9	9
ICF/MR Facilities on December 31:	13	13	13	13
Bed Count on December 31:	2,639	2,639	2,709	2,724
Patients on December 31:	2,581	2,584	2,651	2,652
Patients Served During the Year:	2,930	2,843	2,984	2,946
New Admissions During the Year:	380	262	400	295
Live Discharges During the Year:	307	213	286	246
Deaths During the Year:	42	46	47	48
Patient Days During the Year:	936,510	947,384	956,344	968,455

Table II
1981-2010 Continued

-	2005	2006	2007	2008
Counties with ICF/MRs on December 31:	9	9	9	9
ICF/MR Facilities on December 31:	13	13	14	14
Bed Count on December 31:	2,724	2,745	2,765	2,765
Patients on December 31:	2,683	2,622	2,643	2,622
Patients Served During the Year:	2,983	2,938	2,892	2,926
New Admissions During the Year:	331	255	270	283
Live Discharges During the Year:	300	276	203	252
Deaths During the Year:	35	40	46	52
Patient Days During the Year:	976,771	964,428	952,586	955,073

Table II
1981-2010 Continued

	2009	2010
Counties with ICF/MRs on December 31:	9	9
ICF/MR Facilities on December 31:	14	15
Bed Count on December 31:	2,745	2,784
Patients on December 31:	2,643	2,670
Patients Served During the Year:	2,901	2,880
New Admissions During the Year:	279	194
Live Discharges During the Year:	213	165
Deaths During the Year:	45	45
Patient Days During the Year:	965,087	977,455

Table III

Psychiatric Residential Treatment Facility Bed count, Patient Census,
Patients Served, and New Admissions as of December 31, 1994-2010

	1994	1995	1996	1997
Counties with Psy/Res Treatment Fac. on December 31:	2	4	4	5
Psy/Res Treatment Fac. on December 31:	2	4	4	5
Bed Count on December 31:	88	158	147	177
Patients on December 31:	107	111	98	135
Patients Served During the Year:	170	234	385	480
New Admissions During the Year:	73	147	274	382
Live Discharges During the Year:	63	123	287	345
Deaths During the Year:	0	0	0	0
Patient Days During the Year:	8,038	35,103	40,344	44,965

Table III
1994-2010 Continued

	1998	1999	2000	2001
Counties with Psy/Res Treatment Fac. on December 31:	5	4	5	4
Psy/Res Treatment Fac. on December 31:	5	4	5	4
Bed Count on December 31:	196	166	203	174
Patients on December 31:	160	142	184	165
Patients Served During the Year:	758	476	575	546
New Admissions During the Year:	391	332	433	382
Live Discharges During the Year:	367	334	391	381
Deaths During the Year:	0	0	0	0
Patient Days During the Year:	58,569	51,160	61,928	60,549

Table III
1994-2010 Continued

	2002	2003	2004	2005
Counties with Psy/Res Treatment Fac. on December 31:	5	6	7	7
Psy/Res Treatment Fac. on December 31:	5	б	7	7
Bed Count on December 31:	208	256	310	330
Patients on December 31:	195	221	247	276
Patients Served During the Year:	626	653	729	857
New Admissions During the Year:	448	475	534	611
Live Discharges During the Year:	431	432	482	532
Deaths During the Year:	0	0	0	0
Patient Days During the Year:	67,826	67,871	76,816	98,422

Table III
1994-2010 Continued

	2006	2007	2008	2009
Counties with Psy/Res Treatment Fac. on December 31:	7	7	7	7
Psy/Res Treatment Fac. on December 31	.: 7	7	7	7
Bed Count on December 31:	330	330	330	346
Patients on December 31:	277	300	303	346
Patients Served During the Year:	921	965	981	974
New Admissions During the Year:	644	671	681	671
Live Discharges During the Year:	627	667	678	653
Deaths During the Year:	4	0	0	0
Patient Days During the Year:	102,840	109,251	109,893	111,940

# Table III

# 1994-2010 Continued

	2010
Counties with Psy/Res Treatment Fac. on December 31:	7
Psy/Res Treatment Fac. on December 31	.: 7
Bed Count on December 31:	346
Patients on December 31:	333
Patients Served During the Year:	1,033
New Admissions During the Year:	712
Live Discharges During the Year:	700
Deaths During the Year:	0
Patient Days During the Year:	119,475

Table IV

Personal Care Homes, Bed Count, Patient Census, Patients Served,
And New Admissions as of December 31, 1966-2010

	1966	1967	1968	1969
Counties with Personal Care Homes on December 31:	14	13	12	12
Institutions on December 31:	22	18	16	15
Bed Count on December 31:	324	277	223	207
Patients on December 31:	280	235	197	175
Patients Served during Year:	597	510	476	248
New Admissions During Year:	314	294	277	74
Live Discharges During Year:	92	51	44	65
Deaths During Year:	24	28	9	8
Inpatient Days During Year:	103,270	72,283	60,085	63,003

Table IV
1966-2010 Continued

	1970	1971	1972	1973
Counties with Personal Care Homes on December 31:	11	12	12	11
Institutions on December 31:	12	13	13	12
Bed Count on December 31:	165	266	272	252
Patients on December 31:	150	208	201	168
Patients Served During Year:	187	263	243	221
New Admissions During Year:	43	43	36	29
Live Discharges During Year:	35	42	31	42
Deaths During Year:	2	13	11	11
Inpatient Days During Year:	52,363	74,455	74,052	66,930

Table IV
1966-2010 Continued

	1974	1975	1976	1977
Counties with Institutions on December 31:	N/A	N/A	9	7
Institutions on December 31:	8	9	9	9
Bed Count on December 31:	167	189	187	199
Patients on December 31:	105	111	110	121
Patients Served During Year:	130	137	135	159
New Admissions During Year:	19	16	24	39
Live Discharges During Year:	19	21	21	35
Deaths During Year:	6	5	4	3
Inpatient Days During Year:	N/A	N/A	N/A	N/A

Table IV
1966-2010 Continued

	1978	1979	1980	1981
Counties with Institutions on December 31:	8	N/A	8	6
Institutions on December 31:	9	9	11	14
Bed Count on December 31:	161	155	177	193
Patients on December 31:	107	112	139	168
Patients Served During Year:	135	130	188	N/A
New Admissions During Year:	22	20	54	N/A
Live Discharges During Year:	27	11	40	N/A
Deaths During Year:	4	3	1	N/A
Inpatient Days During Year:	40,528	39,064	47,006	N/A

Table IV
1966-2010 Continued

-	1982	1983	1984	1985
Counties with Personal Care Homes on December 31:	7	11	15	16
Personal Care Homes on December 31:	18	33	41	48
Bed Count on December 31:	293	509	617	782
Patients on December 31:	240	421	493	605
Patients Served During the Year:	294	586	720	936
New Admissions During the Year:	152	337	296	452
Live Discharges During the Year:	52	155	217	318
Deaths During the Year:	2	12	10	15
Inpatient Days During Year:	60,376	113,243	171,367	199,945

Table IV
1966-2010 Continued

	1986	1987	1988	1989
Counties with Personal Care Homes on December 31:	24	24	26	28
Personal Care Homes on December 31:	65	70	76	79
Bed Count on December 31:	1,064	1,206	1,339	1,476
Patients on December 31:	732	906	974	1,041
Patients Served During the Year:	1,173	1,415	1,510	1,610
New Admissions During the Year:	572	733	626	713
Live Discharges During the Year:	425	471	504	542
Deaths During the Year:	17	39	32	27
Patient Days During Year:	234,613	291,609	332,713	359,511

Table IV
1966-2010 Continued

	1990	1991	1992	1993
Counties with Personal Care Homes on December 31:	33	36	37	40
Personal Care Homes on December 31:	89	102	111	124
Bed Count on December 31:	1,745	2,005	2,302	2,477
Patients on December 31:	1,229	1,420	1,665	1,859
Patients Served During the Year:	1,907	2,285	2,567	2,825
New Admissions During the Year:	890	1,036	1,123	1,227
Live Discharges During the Year:	636	795	824	873
Deaths During the Year:	44	70	78	93
Patient Days During the Year:	401,147	486,542	563,430	608,894

Table IV
1966-2010 Continued

	1994	1995	1996	1997
Counties with Personal Care Homes on December 31:	39	43	50	51
Personal Care Homes on December 31:	128	140	153	159
Bed Count on December 31:	2,490	2,710	2,856	3,392
Patients on December 31:	1,798	1,976	1,821	2,242
Patients Served During the Year:	2,910	3,090	2,950	3,439
New Admissions During the Year:	1,273	1,353	1,229	1,544
Live Discharges During the Year:	990	1,014	990	1,040
Deaths During the Year:	122	100	139	158
Patient Days During the Year:	592,642	657,255	620,742	643,081

Table IV
1966-2010 Continued

	1998	1999	2000	2001
Counties with Personal Care Homes on December 31:	33	56	53	57
Personal Care Homes on December 31:	89	194	203	190
Bed Count on December 31:	1,745	4,710	5,013	4,826
Patients on December 31:	1,229	3,074	3,360	3,191
Patients Served During the Year:	1,907	4,569	5,028	5,174
New Admissions During the Year:	890	2,115	2,045	1,983
Live Discharges During the Year:	636	1,265	1,413	1,462
Deaths During the Year:	44	230	260	334
Patient Days During the Year:	401,147	713,486	789,382	917,944

Table IV
1966-2010 Continued

	2002	2003	2004	2005
Counties with Personal Care Homes on December 31:	56	56	56	57
Personal Care Homes on December 31:	194	180	173	175
Bed Count on December 31:	4,783	4,700	4,731	4,842
Patients on December 31:	3,552	3,473	3,582	3,761
Patients Served During the Year:	5,349	5,275	5,316	5,594
New Admissions During the Year:	1,976	1,879	1,990	2,172
Live Discharges During the Year:	1,423	1,388	1,346	1,369
Deaths During the Year:	374	378	388	464
Patient Days During the Year:	956,586	995,100	1,072,666	1,149,543

Table IV
1966-2010 Continued

	2006	2007	2008	2009
Counties with Personal Care Homes on December 31:	57	58	60	60
Personal Care Homes on December 31	178	162	165	162
Bed Count on December 31:	5,054	4,824	5,090	5,078
Patients on December 31:	3,892	3,738	3,724	3,812
Patients Served During the Year:	5,791	5,478	5,590	5,608
New Admissions During the Year:	2,066	1,869	1,910	2,015
Live Discharges During the Year:	1,461	1,365	1,391	1,372
Deaths During the Year:	438	375	475	424
Patient Days During the Year:	1,239,690	1,262,449	1,269,066	1,274,982

Table IV
1966-2010 Continued

	2010
Counties with Personal Care Homes on December 31	59
Personal Care Homes on December 31	: 166
Bed Count on December 31:	5,393
Patients on December 31:	4,098
Patients Served During the Year:	5,921
New Admissions During the Year:	2,114
Live Discharges During the Year:	1,390
Deaths During the Year:	433
Patient Days During the Year:	1,203,390

# Appendix C

Facility	2003	2013
Total	18,964	19,076
Adams County	274	254
Adams County Nursing Center	120	100
Crown Health & Rehab of Natchez	58	58
Glenburney Healthcare & Rehab	96	96
Alcorn County	264	264
Cornerstone Health & Rehab Corinth	125	95
Mississippi Care Center of Alcorn County	95	125
Whitfield Nursing Home	44	44
Amite County		
Liberty Community Living Center	80	80
Attala County	270	270
Attala County Nursing Center	120	120
Mississippi State Veterans Home Kosciusko	150	150
Benton County		
Ashland Health & Rehab	60	60
Bolivar County	410	350
Bolivar Medical Center LTC	35	35
Cleveland Nursing & Rehab Center	120	120
Joy Health & Rehab of Cleveland	75	75
Oak Grove Retirement Home	60	60
Shelby Nursing & Rehab Center	120	60
Calhoun County	155	155
Bruce Community Living Center	35	35
Calhoun Health Services Nursing Home	120	120
Carroll County		
Vaiden Community Living Center	60	60
Chickasaw County	139	139
Floy Dyer Manor	66	66
Shearer Richardson Memorial Nursing Home	73	73
Choctaw County		
Choctaw Nursing Center	73	60
Claiborne County		
Claiborne County Senior Care	77	77
Clarke County	135	
Lakeside Living Center	120	120
H.C. Watkins Memorial Hospital	15	-

2003 - 2013 Nursing Facility Licensed Beds by County Continued

Facility	2003	2013
Clay County	180	160
Dugan Memorial Home	60	60
West Point Community Living Center	120	100
Webe Tollie Community Elving Center	120	100
Coahoma County	206	178
Clarksdale Nursing Center	120	112
Greenbough Nursing Center	66	66
Northwest Mississippi Regional Medical Center	20	
Copiah County	180	180
Copiah Living Center	60	60
Pine Crest Guest Home	120	120
Covington County	210	270
Arrington Living Center		60
Covington County Nursing Center	60	60
Mississippi State Veterans Home Collins	150	150
DeSoto County	320	320
DeSoto Healthcare Center	120	120
Landmark of DeSoto	60	60
Golden Living Center Southaven	140	140
Forrest County	556	476
Bedford Alzheimers Care Center		20
Bedford Care Center of Hattiesburg	192	152
Bedford Care Center Monroe Hall	120	60
Bedford Care Center of Petal	60	60
Hattiesburg Health & Rehab	184	184
Franklin County		
Meadville Convalescent Home	60	60
11000071220 001170120200110 1101110		
George County		79
George Regional Health & Rehab Center		19
GlenOaks Nursing Center	60	60
Charles County	120	100
Greene County	120	120
Greene Rural Health Center	60	60
Leakesville Rehab & Nursing Center	60	60
Grenada County	257	247
Grace Health & Rehab of Grenada	137	137
Grenada Living Center	120	110
- -		
Hancock County	192	202
Dunbar Village Terrace	60	70
Woodland Village Nursing Center	132	132

2003 - 2013 Nursing Facility Licensed Beds by County Continued

Facility	2003	2013
Harrison County	856	782
Biloxi Community Living Center	240	180
Boyington Health Care Facility	120	180
Dixie White House Nursing Home	60	60
Driftwood Nursing Center	151	151
Greenbriar Nursing Center		106
Lakeview Nursing Center	105	105
Miramar Lodge Nursing Home	180	
Hinds County	1,577	1,563
Belhaven Senior Care	60	60
Chadwick Nursing & Rehab	102	102
Clinton Healthcare	121	121
Community Place	60	60
Compere's Nursing Home	60	60
Cottage Grove Nursing Home	120	120
Forest Hill Nursing Center	87	87
Hinds County Nursing & Rehab Center	119	105
Lakeland Nursing & Rehab Center	105	105
Magnolia Senior Care	60	60
Manhannan Nursing & Rehab Center	180	180
Mississippi State Veterans Home Jackson	150	150
Pleasant Hills Community Center	120	120
Trinity Mission Health & Rehab	145	145
Willow Creek Retirement Center	88	88
Holmes County	148	138
Holmes County Long Term Care	80	70
Lexington Manor Senior Care	68	68
Humphreys County		
Humphreys County Nursing Center	60	60
Itawamba County	196	196
Courtyards Community Living Center	66	66
The Meadows	130	130
Jackson County	528	601
Ocean Springs Nursing Center	115	115
Plaza Community Living Center	120	120
River Chase Village	60	60
Singing River Rehab & Nursing	160	160
Sunplex	73	73
Jasper County		
Jasper County Nursing Home	110	110
Jefferson County		
Jefferson County Nursing Home	60	59

2003 - 2013 Nursing Facility Licensed Beds by County Continued

Facility	2003	2013
Jeff Davis County		
Jefferson Davis Community Hospital	60	60
Jones County	438	428
Care Center of Laurel	130	120
ComfortCare Nursing Center	126	126
Jones County Rest Home	122	122
Lauralwood Community Living Center	60	60
Kemper County	81	
Mississippi Care Center of DeKalb	60	60
Kemper Home Place Nursing Center	21	
Lafayette County	330	330
Graceland Care Center of Oxford	180	180
Mississippi State Veterans Home Oxford	150	150
Lamar County	170	180
Lamar Healthcare & Rehab Center	120	120
Windham House of Hattiesburg	50	60
Lauderdale County	810	765
Bedford Care Center of Marion	128	120
Golden Living Center Meridian	120	120
James T Champion Nursing Facility		105
Meridian Community Living Center	58	58
Poplar springs Nursing Center	110	91
Queen City Nursing Center	84	84
Reginald P White Nursing Facility	228	105
The Oaks Rehab & Healthcare	82	82
Lawrence County		
Lawrence County Nursing Center	60	60
Leake County	143	143
Baptist Leake Extended Care Facility	44	44
Golden Living Center Carthage	99	99
Lee County	487	487
Baldwyn Nursing Facility	107	107
Cedars Health Center	140	140
Golden Living Center Eason	120	120
Tupelo Nursing & Rehab Center	120	120
Leflore County	410	402
Crystal Health & Rehab of Greenwood	110	110
Golden Age Nursing Home	180	180
Riverview Nursing & Rehab Center	120	112

2003 - 2013 Nursing Facility Licensed Beds by County Continued

Facility	2003	2013
Lincoln County	320	320
Countrybrook Living Center	121	121
Golden Living Center Brook Manor	58	58
Haven Hall Healthcare Center	81	81
Silver Cross Health & Rehab	60	60
Lowndes County	380	380
Aurora Health & Rehab	120	120
Trinity Healthcare Center	60	60
Vineyard Court Nursing Center	60	60
Windsor Place Nursing & Rehab	140	140
Madison County	455	455
Highland Home	120	120
Madison County Nursing Home	95	95
St Catherine's Village Siena Center	120	120
The Arbor	60	60
The Nichols Center	60	60
Marion County	297	297
Song Health & Rehab of Columbia	119	119
The Grove	80	80
The Myrtles Nursing Center	98	98
Marshall County		180
Trinity Mission Health & Rehab of Great Oaks		60
Trinity Mission Health & Rehab of Holly Springs	120	120
Monroe County	272	332
Care Center of Aberdeen	120	120
Golden Living Center Amory	152	152
River Place Nursing Center		60
Montgomery County		
Winona Manor Healthcare & Rehab	120	120
Neshoba County	328	340
Choctaw Residential Center	120	120
Hilltop Manor Health & Rehab	60	60
Neshoba County Nursing Home	148	160
Newton County		180
Bedford Care Center of Newton	120	120
J.G. Alexander Nursing Center		60
Noxubee County		
Noxubee County Nursing Home	60	60
Oktibbeha County	179	179
The Carrington Nursing Center	60	60
Starkville Manor Helthcare	119	119

2003 - 2013 Nursing Facility Licensed Beds by County Continued

Facility	2003	2013
Panola County	190	190
Golden Living Center Batesville	130	130
Sardis Community Nursing Home	60	60
Pearl River County	246	246
Covenant Health & Rehab of Picayune	120	120
Pearl River County Nursing Home	126	126
Perry County		
Perry County Nursing Center	60	60
Pike County	315	315
Camellia Estates	30	30
Courtyard Rehab & Healthcare	145	145
McComb Nursing & Rehab Center	140	140
Pontotoc County	164	164
Graceland Care Center	60	60
Pontotoc Health Services	44	44
Sunshine Health Care	60	60
Prentiss County	144	144
Landmark Nursing & Rehab Center	80	80
Longwood Community Living Center	64	64
Quitman County		
Quitman County Nursing Home	60	60
Rankin County	869	981
Brandon Court	100	100
Brandon Nursing & Rehab Center	230	230
Briar Hill Rest Home	60	60
Jaquith Nursing Home Adams Inn	59	133
Jaquith Nursing Home Jaquith Inn Jaquith Nursing Home Jefferson Inn	87 86	87 86
Jaquith Nursing Home Madison Inn	85	85
Jaquith Nursing Home Monroe Inn	88	88
Methodist Specialty Care Center		60
Wisteria Gardens		52
Jaquith Nursing Home Washington Inn	74	
Scott County	150	140
Lackey Convalescent Home	30	20
Mississippi Care Center of Morton	120	120
Sharkey County		
Heritage Manor of Rolling Fork	54	54
Simpson County	180	180
Bedford Care Center of Mendenhall	60	60
Hillcrest Nursing Center	120	120

2003 - 2013 Nursing Facility Licensed Beds by County Continued

### Smith County Rolling Acres Retirement Center    Stone County   162   Azalea Gardens Nursing Center   149   103   Stone County Nursing & Rehab Center   149   103   Stone County Nursing & Rehab Center   59   Sunflower County   236   244   Liberty Health & Rehab of Indianola   75   75   Walter B Crook Nursing Facility   52   60   Ruleville Nursing & Rehab Center   109   109   Tallahatchie County   109   109   Tallahatchie General Hospital ECF   68   98   Tate County   250   240   Golden Living Center Ripley   150   140   Tishomingo County Nursing Home   40   40    Tishomingo County   193   178   Tishomingo County   193   178   Tishomingo Manor   120   105    Tunica County   190   105    Tunica County   180   Graceland Care Center of New Albany   120   120   Union County Health & Rehab Center   60   60   Walthall County   137   137   Billdora Senior Care   77   77   Golden Living Center Tylertown   60   60   Warren County   411   380   Covenant Health & Rehab of Vicksburg   120   120   Warren County   120   120   Warren County   120   120   Warren County   120   120   Warren County   137   137   Billdora Senior Care   60   60   Shady Lawn Health & Rehab   100   100   Vicksburg Convalescent Center   100   100   Vicksburg Convalescent Center	Facility	2003	2013
Stone County Azalea Gardens Nursing Center Azalea Gardens Nursing & Rehab Center Sp  Sunflower County Liberty Health & Rehab of Indianola Ralter B Crook Nursing Facility Fallahatchie County Tallahatchie General Hospital ECF Tate County Senatobia Convalescent Center Tippah County County Tallahatchie General Hospital ECF Tippah County Tippah County Tippah County Tippah County Tippah County Tippah County Tishomingo Community Living Center Tishomingo Community Living Center Tishomingo Community Living Center Tiphah County Tishomingo County Tishomingo County Tishomingo County Tishomingo County Tunica Nursing Home  Tippah County Tunica County T			
Azalea Gardens Nursing Center 59  Stone County Nursing & Rehab Center 59  Sunflower County Liberty Health & Rehab of Indianola 75 75  Walter B Crook Nursing Facility 52 60  Ruleville Nursing & Rehab Center 109 109  Tallahatchie County Tallahatchie General Hospital ECF 68 98  Tate County Senatobia Convalescent Center 120 120  Tippah County 250 240  Golden Living Center Ripley 150 140  Rest Haven Health & Rehab 60 60 60  Tippah County Nursing Home 40 40  Tishomingo County 193 178  Tishomingo Community Living Center 73 73 73 73 73 73 73 73 73 73 73 73 73	Rolling Acres Retirement Center	121	121
Stone County Nursing & Rehab Center   59	<del>_</del>	1.40	
Liberty Health & Rehab of Indianola 75 75 88 Walter B Crook Nursing Facility 52 60 Ruleville Nursing & Rehab Center 109 109 109 109 109 109 109 109 109 109		149	
Walter B Crook Nursing Facility         52         60           Ruleville Nursing & Rehab Center         109         109           Tallahatchie County         Tallahatchie General Hospital ECF         68         98           Tate County         Senatobia Convalescent Center         120         120           Tippah County         250         240           Golden Living Center Ripley         150         140           Rest Haven Health & Rehab         60         60         60           Tippah County Nursing Home         40         40           Tishomingo County Wursing Home         40         40           Tishomingo County         193         178           Tishomingo County         193         178           Tishomingo County         193         178           Tishomingo County         193         178           Tunica County         100         100           Tunica County         180         60           Gaceland Care Center of New Albany         120         120           Union County         137         137           Billdora Senior Care         77         77           Golden Living Center Tylertown         60         60			
Ruleville Nursing & Rehab Center 109 109  Tallahatchie County Tallahatchie General Hospital ECF 68 98  Tate County Senatobia Convalescent Center 120 120  Tippah County 250 240 Golden Living Center Ripley 150 140 Rest Haven Health & Rehab 60 60 Tippah County Nursing Home 40 40  Tishomingo County 193 178 Tishomingo Community Living Center 73 73 Tishomingo Community Living Center 73 73 Tishomingo Manor 120 105  Tunica County Tunica Nursing Home 60 60  Union County Graceland Care Center of New Albany 120 120 Union County Health & Rehab Center 77 77 Golden Living Center Tylertown 60 60  Warren County Warren County 411 380 Covenant Health & Rehab of Vicksburg 120 120 Heritage House Nursing Center 60 Shady Lawn Health & Rehab 100 100 Vicksburg Convalescent Center 100 100 Vicksburg Convalescent Center 100 100 River Region Skilled Nursing 31  Washington County & 326 356 Arbor Walk Healthcare Center 660 60 Mississippi Care Center of Greenville 116 116 River Heights Healthcare Center 660 60 Mississippi Care Center of Greenville 116 116 River Heights Healthcare Center 660 66	<del>-</del>	· <del>-</del>	
Tatle County         250         240           Senatobia Convalescent Center         120         120           Tippah County         250         240           Golden Living Center Ripley         150         140           Rest Haven Health & Rehab         60         60           Tippah County Nursing Home         40         40           Tishomingo County         193         178           Tishomingo Community Living Center         73         73           Tishomingo Manor         120         105           Tunica County         100         105           Tunica Nursing Home         60         60           Union County         180         60           Union County         120         120           Graceland Care Center of New Albany         120         120           Union County Health & Rehab Center         77         77           Golden Living Center         77         77           Golden Living Center Tylertown         60         60           Warren County         411         380           Covenant Health & Rehab of Vicksburg         120         120           Heritage House Nursing Center         60         60           Shady La			
Tate County Senatobia Convalescent Center 120 120  Tippah County 250 240 Golden Living Center Ripley 150 140 Rest Haven Health & Rehab 60 60 Tippah County Nursing Home 40 40  Tishomingo County 193 178 Tishomingo County 193 178 Tishomingo County 193 178 Tishomingo County 120 105  Tunica County Tunica Nursing Home 60 60  Union County Tunica Nursing Home 60 60  Walthall County Health & Rehab Center 77 Golden Living Center Tylertown 60  Warren County Warren County 411 380 Covenant Health & Rehab of Vicksburg 120 120 Heritage House Nursing Center 60 60  Warren County Covenant Health & Rehab 100 100 Vicksburg Convalescent Center 100 100 River Region Skilled Nursing 31  Washington County 326 356 Arbor Walk Healthcare Center 60 60 Mississippi Care Center of Greenville 116 River Heights Healthcare Center 60 60 Riser Region Shealthcare Center 60 60 Riser Region Riser Region 80 Riser Region	<del>-</del>		
Senatobia Convalescent Center         120         120           Tippah County         250         240           Golden Living Center Ripley         150         140           Rest Haven Health & Rehab         60         60           Tippah County Nursing Home         40         40           Tishomingo County         193         178           Tishomingo Community Living Center         73         73           Tishomingo Manor         120         105           Tunica County         60         60           Union County         180         60           Graceland Care Center of New Albany         120         120           Union County Health & Rehab Center         60         60           Walthall County         137         137           Billdora Senior Care         77         77           Golden Living Center Tylertown         60         60           Warren County         411         380           Covenant Health & Rehab of Vicksburg         120         120           Heritage House Nursing Center         60         60           Shady Lawn Health & Rehab         100         100           Vicksburg Convalescent Center         100         100	Tallahatchie General Hospital ECF	68	98
Tippah County         250         240           Golden Living Center Ripley         150         140           Rest Haven Health & Rehab         60         60           Tippah County Nursing Home         40         40           Tishomingo County         193         178           Tishomingo Community Living Center         73         73           Tishomingo Manor         120         105           Tunica County         120         105           Tunica Nursing Home         60         60           Union County         180         60           Graceland Care Center of New Albany         120         120           Union County Health & Rehab Center         60         60           Walthall County         137         137           Billdora Senior Care         77         77           Golden Living Center Tylertown         60         60           Warren County         411         380           Covenant Health & Rehab of Vicksburg         120         120           Heritage House Nursing Center         60         60           Shady Lawn Health & Rehab         100         100           Vicksburg Convalescent Center         100         100	_	100	100
Golden Living Center Ripley	Senatobia Convalescent Center	120	120
Rest Haven Health & Rehab Tippah County Nursing Home  Tishomingo County Tishomingo Community Living Center Tishomingo Community Living Center Tishomingo Manor  Tunica County Tunica County Tunica Nursing Home  Tunica County Tunica County Tunica Nursing Home  Tunica County Tunica County Tunica Nursing Home  Tunica County Tunica Nursing Center of New Albany Tunica Nursing Center Tunica County Tunica Nursing Center Tunica Center			
Tippah County Nursing Home 40 40  Tishomingo County 193 178 Tishomingo Community Living Center 73 73 Tishomingo Manor 120 105  Tunica County Tunica Nursing Home 60 60  Union County 60 180 Graceland Care Center of New Albany 120 120 Union County Health & Rehab Center 77 77 Golden Living Center Tylertown 60 60  Warren County 60 60  Warren County 70 411 380 Covenant Health & Rehab of Vicksburg 120 120 Heritage House Nursing Center 60 60 Shady Lawn Health & Rehab 100 100 Vicksburg Convalescent Center 100 100 River Region Skilled Nursing 31  Washington County 326 356 Arbor Walk Healthcare Center 60 60 Mississippi Care Center of Greenville 80 60 60 Mississippi Care Center of Greenville 80 60 60 River Heights Healthcare Center 60 60 60			
Tishomingo County       193       178         Tishomingo Community Living Center       73       73         Tishomingo Manor       120       105         Tunica County       Tunica Nursing Home       60       60         Union County       180         Graceland Care Center of New Albany       120       120         Union County Health & Rehab Center       60       60         Walthall County       137       137         Billdora Senior Care       77       77         Golden Living Center Tylertown       60       60         Warren County       411       380         Covenant Health & Rehab of Vicksburg       120       120         Heritage House Nursing Center       60       60         Shady Lawn Health & Rehab       100       100         Vicksburg Convalescent Center       100       100         River Region Skilled Nursing       31         Washington County       326       356         Arbor Walk Healthcare Center       60       60         Legacy Manor Nursing & Rehab       90       60         Mississippi Care Center of Greenville       116       116         River Heights Healthcare Center       60       60		• •	
Tishomingo Community Living Center         73         73           Tishomingo Manor         120         105           Tunica County         Tunica Nursing Home         60         60           Union County         180         60           Graceland Care Center of New Albany         120         120           Union County Health & Rehab Center         60         60           Walthall County         137         137           Billdora Senior Care         77         77           Golden Living Center Tylertown         60         60           Warren County         411         380           Covenant Health & Rehab of Vicksburg         120         120           Heritage House Nursing Center         60         60           Shady Lawn Health & Rehab         100         100           Vicksburg Convalescent Center         100         100           River Region Skilled Nursing         31           Washington County         326         356           Arbor Walk Healthcare Center         60         60           Mississippi Care Center of Greenville         116         116           River Heights Healthcare Center         60         60	rippan councy narbing nome	10	10
Tunica County Tunica Nursing Home  60  Union County Graceland Care Center of New Albany Union County Health & Rehab Center  Walthall County Billdora Senior Care Golden Living Center Tylertown  Warren County Health & Rehab of Vicksburg Heritage House Nursing Center  Shady Lawn Health & Rehab  Washington County Washington County  Washington County  Washington County  Washington County Arbor Walk Healthcare Center Arbor Walk Healthcare Center of Greenville River Heights Healthcare Center  River Heights Healthcare Center River Good River Region Skilled Nursing & Rehab River Heights Healthcare Center River Heights Healthcare Center River Heights Healthcare Center River Good River Region Skilled Nursing & Rehab River Heights Healthcare Center River Region River Region River Region River Region River Region Relaber Relations River Region River Region Relations River Relati		193	
Tunica County Tunica Nursing Home  Cunion County Graceland Care Center of New Albany Union County Health & Rehab Center  Walthall County Billdora Senior Care Golden Living Center Tylertown  Covenant Health & Rehab of Vicksburg Heritage House Nursing Center Shady Lawn Health & Rehab  Vicksburg Convalescent Center Billdora Skilled Nursing  Washington County  Washington County  Washington County Arbor Walk Healthcare Center Legacy Manor Nursing & Rehab Mississippi Care Center of Greenville River Heights Healthcare Center  River Heights Healthcare Center			
Tunica Nursing Home 60  Union County Graceland Care Center of New Albany 120 Union County Health & Rehab Center 60  Walthall County 137 Billdora Senior Care 77 Golden Living Center Tylertown 60  Warren County 411 Senior Senior County 120 Senior C	Tishomingo Manor	120	105
Union County Graceland Care Center of New Albany Union County Health & Rehab Center  Walthall County Billdora Senior Care Golden Living Center Tylertown  Warren County Warren County Warren County Govenant Health & Rehab of Vicksburg Heritage House Nursing Center Shady Lawn Health & Rehab Shady Lawn Health & Rehab Wicksburg Convalescent Center River Region Skilled Nursing  Washington County Washington County Arbor Walk Healthcare Center Legacy Manor Nursing & Rehab Mississippi Care Center of Greenville River Heights Healthcare Center 60 60 60 60 60 60 60 60 60 60 60 60 60	<del>-</del>		
Graceland Care Center of New Albany Union County Health & Rehab Center  Walthall County Billdora Senior Care Golden Living Center Tylertown  Warren County Govenant Health & Rehab of Vicksburg Heritage House Nursing Center Shady Lawn Health & Rehab Vicksburg Convalescent Center River Region Skilled Nursing  Washington County Washington County Arbor Walk Healthcare Center Legacy Manor Nursing & Rehab Mississippi Care Center of Greenville River Heights Healthcare Center 60 60 60 60 60 60 60 60 60 60 60 60 60	Tunica Nursing Home	60	60
Union County Health & Rehab Center 60  Walthall County 137 137  Billdora Senior Care 777 77  Golden Living Center Tylertown 60 60  Warren County 411 380  Covenant Health & Rehab of Vicksburg 120 120  Heritage House Nursing Center 60 60  Shady Lawn Health & Rehab 100 100  Vicksburg Convalescent Center 100 100  River Region Skilled Nursing 31  Washington County 326 356  Arbor Walk Healthcare Center 60 60  Legacy Manor Nursing & Rehab 90 60  Mississippi Care Center of Greenville 116 116  River Heights Healthcare Center 60 60	<del>-</del>		
Walthall County Billdora Senior Care Golden Living Center Tylertown  Warren County Covenant Health & Rehab of Vicksburg Heritage House Nursing Center Shady Lawn Health & Rehab Vicksburg Convalescent Center River Region Skilled Nursing  Washington County Arbor Walk Healthcare Center Legacy Manor Nursing & Rehab Mississippi Care Center of Greenville River Heights Healthcare Center 60 60 60 60 60 60 60 60 60 60 60 60 60		120	
Billdora Senior Care 777 77 Golden Living Center Tylertown 60 60  Warren County 411 380 Covenant Health & Rehab of Vicksburg 120 120 Heritage House Nursing Center 60 60 Shady Lawn Health & Rehab 100 100 Vicksburg Convalescent Center 100 100 River Region Skilled Nursing 31  Washington County 326 356 Arbor Walk Healthcare Center 60 60 Legacy Manor Nursing & Rehab 90 60 Mississippi Care Center of Greenville 116 116 River Heights Healthcare Center 60 60	Union County Health & Renab Center		60
Golden Living Center Tylertown 60 60  Warren County 411 380 Covenant Health & Rehab of Vicksburg 120 120 Heritage House Nursing Center 60 60 Shady Lawn Health & Rehab 100 100 Vicksburg Convalescent Center 100 100 River Region Skilled Nursing 31  Washington County 326 356 Arbor Walk Healthcare Center 60 60 Legacy Manor Nursing & Rehab 90 60 Mississippi Care Center of Greenville 116 116 River Heights Healthcare Center 60 60	Walthall County	137	137
Warren County Covenant Health & Rehab of Vicksburg Heritage House Nursing Center Shady Lawn Health & Rehab Vicksburg Convalescent Center River Region Skilled Nursing  Washington County Arbor Walk Healthcare Center Legacy Manor Nursing & Rehab Mississippi Care Center of Greenville River Heights Healthcare Center 60 60 60 60 60			* *
Covenant Health & Rehab of Vicksburg 120 120 Heritage House Nursing Center 60 60 Shady Lawn Health & Rehab 100 100 Vicksburg Convalescent Center 100 100 River Region Skilled Nursing 31  Washington County 326 356 Arbor Walk Healthcare Center 60 60 Legacy Manor Nursing & Rehab 90 60 Mississippi Care Center of Greenville 116 116 River Heights Healthcare Center 60 60	Golden Living Center Tylertown	60	60
Heritage House Nursing Center 60 60 Shady Lawn Health & Rehab 100 100 Vicksburg Convalescent Center 100 100 River Region Skilled Nursing 31  Washington County 326 356 Arbor Walk Healthcare Center 60 60 Legacy Manor Nursing & Rehab 90 60 Mississippi Care Center of Greenville 116 116 River Heights Healthcare Center 60 60	Warren County	411	380
Shady Lawn Health & Rehab 100 100 Vicksburg Convalescent Center 100 100 River Region Skilled Nursing 31  Washington County 326 356 Arbor Walk Healthcare Center 60 60 Legacy Manor Nursing & Rehab 90 60 Mississippi Care Center of Greenville 116 116 River Heights Healthcare Center 60 60			_
Vicksburg Convalescent Center100100River Region Skilled Nursing31Washington County326356Arbor Walk Healthcare Center6060Legacy Manor Nursing & Rehab9060Mississippi Care Center of Greenville116116River Heights Healthcare Center6060	<u> </u>		
River Region Skilled Nursing 31  Washington County 326 356 Arbor Walk Healthcare Center 60 60 Legacy Manor Nursing & Rehab 90 60 Mississippi Care Center of Greenville 116 116 River Heights Healthcare Center 60 60	<del>-</del>		
Arbor Walk Healthcare Center 60 60 Legacy Manor Nursing & Rehab 90 60 Mississippi Care Center of Greenville 116 116 River Heights Healthcare Center 60 60			100
Legacy Manor Nursing & Rehab9060Mississippi Care Center of Greenville116116River Heights Healthcare Center6060	Washington County	326	356
Mississippi Care Center of Greenville 116 116 River Heights Healthcare Center 60 60			
River Heights Healthcare Center 60 60			
	<del></del>		_
		00	

2003 - 2013 Nursing Facility Licensed Beds by County Continued

Facility	2003	2013
Wayne County Pine View Health Care Center	90	90
Webster County Golden Living Center Eupora Webster Health Services Nursing	155 119 36	154 119 35
Wilkinson County Wilkinson County Senior Care	105	105
Winston County Louisville Healthcare Winston County Nursing Home	180 60 120	180 60 120
Yalobusha County Yalobusha County Nursing Home	77	122
Yazoo County Martha Coker Green House Home Oasis Health & Rehab of Yazoo	221 41 180	240 60 180

2003 - 2013 ICF/MR Licensed Beds by County

	2003	2013
Total	2,709	2,653
Coahoma County		
Delta Manor	132	132
Harrison County		
South Mississippi Regional Center	260	240
Jones County	697	632
Alexander Milne Home for Women		45
Clover Circle ICF/MR	182	159
Hillside ICF/MR	138	106
Paul D Cotten ICF/MR	92	94
Pecan Grove ICF/MR	283	228
Lafayette County		
Woodlane ICF/MR	470	485
Lincoln County		172
Lincoln Residential Center	140	140
Mississippi Adolescent Center	32	
Madison County		152
Canton Manor	132	132
Son Valley		20
Oktibbeha County		
Rolling Hills Developmental Court	140	140
Rankin County		
Hudspeth Regional Center	415	415
Simpson County	323	285
Millcreek ICF/MR	125	125
W L Jaquith ICF/MR	198	160

2003 - 2013 Psy/Res Treatment Facility Licensed Beds by County

	2003	2013
Total	208	346
DeSoto County Parkwood Behavoral Health System	40	40
Harrison County Specialized Treatment Facility		48
Hinds County CARES Center	30	60
Lauderdale County The Crossings		60
Pontotoc County Millcreek of Pontotoc	51	51
Simpson County Millcreek Psy/Res Treatment Facility	57	57
Winston County Diamond Grove Center	30	30

Adams County Magnolia House Arnold's Avenue Personal Care Alcorn County Alcord Personal Care Home #2 Alcorn County Alcord Personal Care Home #1 Alcorn County Alcord Personal Care Home #2 Alcorn County Alcord Personal Care Home #1 Benton County Cleveland Personal Care Home Alcorn County Bolivar County Cleveland Personal Care Home Alcornersonal Care Home Alc		2003	2013
Magnolia House Arnold's Avenue Personal Care Alcorn County Alcorn County Country Cottage Dogwood of Corinth Attala County Atwood Personal Care Home #2 Atwood Personal Care Home #1 Benton County Oak Hill Personal Care Home Bolivar County Cleveland Personal Care Community Indywood Estate Personal Care Home 38 Indywood Estate Personal Care Home 39 Indywood Estate Personal Care Home 30 Care Home 31 Care Home 32 Cornerstone Personal Care Home 31 Care Home 32 Connerstone Personal Care Home 38 Indywood Estate Personal Care Home 39 Lawson Personal Care Home 30 Cornerstone Personal Care Home 30 Cornerstone Personal Care Home 30 Collaborate County Fern Brooke Personal Care Home 40 Choctaw County Brooklyn Hall Personal Care Home 50 Claiborne County Paradise Personal Care Home 61 Claiborne County Wisteria Manor Personal Care Home 63 Coladen Meadow 65 Clarke County Magnolia Elderly Care 61 Clay County Waverly Care Home 70 Coahoma County Flowers Glen 63 Covington County Flowers Glen 70 Coahoma County Flowers Glen 71 Covington County	Total	4,700	6,211
Alcorn County	Adams County	55	
Alcorn County		40	46
Country Cottage Dogwood of Corinth  At all County Atwood Personal Care Home #2 Atwood Personal Care Home #2 Atwood Personal Care Home #1  Benton County Oak Hill Personal Care Home Belivar County Cleveland Personal Care Community Coring Care Home Cornerstone Personal Care Home Cornerstone Personal Care Home Cornerstone Personal Care Home Calhoun County Fern Brooke Personal Care Home Langford's Magnolia Personal Care Home Claiborne County Brooklyn Hall Personal Care Home Claiborne County Brooklyn Hall Personal Care Home Claiborne County Brooklyn Hall Personal Care Home Claiborne County Bradise Personal Care Home Claiborne County Brooklyn Hall Personal Care Home Claiborne County Wisteria Manor Personal Care Home Clay County Wisteria Manor Personal Care Home Clay County Waverly Care Home Todahoma County Fondern's Personal Care Home Coahoma County Flowers Glen Covington County		15	
Dogwood of Corinth 40 40  Attala County Atwood Personal Care Home #2 31 31 30 Atwood Personal Care Home #1 99  Benton County Oak Hill Personal Care Home	Alcorn County	69	69
Dogwood of Corinth 40 40 Attala County 40 Attala County 40 Attwood Personal Care Home #2 31 31 30 Atwood Personal Care Home #1 9 9 8 8 8 8 8 8 8 8 8 8 8 8 8 8 8 8 8		29	29
Atwood Personal Care Home #2 31 30 Atwood Personal Care Home #1 9  Benton County Oak Hill Personal Care Home		40	40
Atwood Personal Care Home #1 9  Benton County Oak Hill Personal Care Home 46  Bolivar County 67 136 Cleveland Personal Care Community 85 Indywood Estate Personal Care Home 38 38 38 Lawson Personal Care Home 13 13 13 Cornerstone Personal Care Home 20 20 Calhoun County Bruce Community Living Center 20 20  Chickasaw County Fern Brooke Personal Care Home 24  Choctaw County Brooklyn Hall Personal Care Home 24  Claiborne County Paradise Personal Care Home 55  Clarke County Wisteria Manor Personal Care Home 30 Golden Meadow 31 Golden Meadow 32  Clay County 28 Waverly Care Home 21  Clay County 28 Waverly Care Home 7  Coahoma County Flowers Glen 26 36  Covington County	Attala County	40	
Benton County Oak Hill Personal Care Home  86 Bolivar County Cleveland Personal Care Community Indywood Estate Personal Care Home 188 Lawson Personal Care Home 199 Cornerstone Personal Care Home 199 Calhoun County Bruce Community Living Center 199 Chickasaw County Fern Brooke Personal Care Home 199 Choctaw County Brooklyn Hall Personal Care Home 199 Claiborne County Paradise Personal Care Home 199 Colarke County Wisteria Manor Personal Care Home 190 Colay County Magnolia Elderly Care 100 Clay County Waverly Care Home 101 Coahoma County Fondern's Personal Care Home 102 Coahoma County Flowers Glen 203 Covington County Flowers Glen 204 Community 205 207 208 208 209 209 209 209 209 209 209 209 209 209	<del>-</del>	31	30
Oak Hill Personal Care Home  Bolivar County Cleveland Personal Care Community Standywood Estate Personal Care Home 38 Lawson Personal Care Home 13 Cornerstone Personal Care Home 16  Calhoun County Bruce Community Living Center 20 Chickasaw County Fern Brooke Personal Care Home 18 Langford's Magnolia Personal Care Home 24  Choctaw County Brooklyn Hall Personal Care Home 24  Claiborne County Paradise Personal Care Home 5  Clarke County Wisteria Manor Personal Care Home 30 Golden Meadow Magnolia Elderly Care 10  Clay County Waverly Care Home 21  Clay County Seronal Care Home 30 Colondry Clay County Seronal Care Home 30 Colondry County Seronal Care Home 30 Colondry Seronal Care Home 31 Coahoma County Flowers Glen 26 Covington County	Atwood Personal Care Home #1	9	
Bolivar County Cleveland Personal Care Community Indywood Estate Personal Care Home 13 38 Lawson Personal Care Home 13 13 Cornerstone Personal Care Home 16  Calhoun County Bruce Community Living Center 20 20  Chickasaw County Fern Brooke Personal Care Home 18 Langford's Magnolia Personal Care Home 24  Choctaw County Brooklyn Hall Personal Care Home 24  Claiborne County Paradise Personal Care Home 5  Clarke County Wisteria Manor Personal Care Home 30 Golden Meadow Magnolia Elderly Care 10  Clay County Waverly Care Home 21  Coahoma County Fondern's Personal Care Home 7  Coahoma County Flowers Glen 26  Covington County	Benton County		
Cleveland Personal Care Community Indywood Estate Personal Care Home Is a sage and a sag	Oak Hill Personal Care Home	46	
Indywood Estate Personal Care Home 13 13 13 13 Cornerstone Personal Care Home 16 16 16 16 16 16 16 16 16 16 16 16 16	Bolivar County	67	136
Lawson Personal Care Home 13 13 13 Cornerstone Personal Care Home 16 16 16 16 16 16 16 16 16 16 16 16 16	Cleveland Personal Care Community		85
Calhoun County Bruce Community Living Center 20 20  Chickasaw County Fern Brooke Personal Care Home 18 Langford's Magnolia Personal Care Home 24  Choctaw County Brooklyn Hall Personal Care Home 14  Claiborne County Paradise Personal Care Home 5  Clarke County Wisteria Manor Personal Care Home 30 Golden Meadow 15  Magnolia Elderly Care 10  Clay County 28 Waverly Care Home 7  Coahoma County Flowers Glen 26 36  Covington County	Indywood Estate Personal Care Home	38	38
Calhoun County Bruce Community Living Center 20 20  Chickasaw County Fern Brooke Personal Care Home 18 Langford's Magnolia Personal Care Home 24  Choctaw County Brooklyn Hall Personal Care Home 14  Claiborne County Paradise Personal Care Home 55  Clarke County Wisteria Manor Personal Care Home 30 Golden Meadow 15  Magnolia Elderly Care 10  Clay County 28 Waverly Care Home 7  Coahoma County Flowers Glen 26 36  Covington County	Lawson Personal Care Home	13	13
Bruce Community Living Center 20 20  Chickasaw County Fern Brooke Personal Care Home 18 Langford's Magnolia Personal Care Home 24  Choctaw County Brooklyn Hall Personal Care Home 14  Claiborne County Paradise Personal Care Home 5  Clarke County Wisteria Manor Personal Care Home 30 Golden Meadow 15  Magnolia Elderly Care 10  Clay County 28 Waverly Care Home 21 Fondern's Personal Care Home 7  Coahoma County Flowers Glen 26 36  Covington County	Cornerstone Personal Care Home	16	
Chickasaw County Fern Brooke Personal Care Home 18 Langford's Magnolia Personal Care Home 24  Choctaw County Brooklyn Hall Personal Care Home 14  Claiborne County Paradise Personal Care Home 5  Clarke County 45 Wisteria Manor Personal Care Home 30 Golden Meadow 15 Magnolia Elderly Care 10  Clay County 28 Waverly Care Home 21 Fondern's Personal Care Home 7  Coahoma County Flowers Glen 26 36  Covington County	Calhoun County		
Fern Brooke Personal Care Home 24  Choctaw County Brooklyn Hall Personal Care Home 14  Claiborne County Paradise Personal Care Home 5  Clarke County Wisteria Manor Personal Care Home 30  Golden Meadow 15  Magnolia Elderly Care 10  Clay County Waverly Care Home 21 Fondern's Personal Care Home 7  Coahoma County Flowers Glen 26 36  Covington County	Bruce Community Living Center	20	20
Choctaw County Brooklyn Hall Personal Care Home 14  Claiborne County Paradise Personal Care Home 5  Clarke County Wisteria Manor Personal Care Home 30 Golden Meadow 15  Magnolia Elderly Care 10  Clay County 28 Waverly Care Home 21 Fondern's Personal Care Home 7  Coahoma County Flowers Glen 26 36  Covington County	Chickasaw County		
Choctaw County Brooklyn Hall Personal Care Home 14  Claiborne County Paradise Personal Care Home 5  Clarke County 45 Wisteria Manor Personal Care Home 30 Golden Meadow 15 Magnolia Elderly Care 10  Clay County 28 Waverly Care Home 21 Fondern's Personal Care Home 7  Coahoma County Flowers Glen 26 36  Covington County	Fern Brooke Personal Care Home		18
Brooklyn Hall Personal Care Home 14  Claiborne County Paradise Personal Care Home 5  Clarke County 45 Wisteria Manor Personal Care Home 30 Golden Meadow 15  Magnolia Elderly Care 10  Clay County 28 Waverly Care Home 21 21 Fondern's Personal Care Home 7  Coahoma County Flowers Glen 26 36  Covington County	Langford's Magnolia Personal Care Home	24	
Claiborne County Paradise Personal Care Home 5  Clarke County 45 Wisteria Manor Personal Care Home 30 Golden Meadow 15 Magnolia Elderly Care 10  Clay County 28 Waverly Care Home 21 Fondern's Personal Care Home 7  Coahoma County Flowers Glen 26 36  Covington County	Choctaw County		
Paradise Personal Care Home 5  Clarke County 45 Wisteria Manor Personal Care Home 30 Golden Meadow 15 Magnolia Elderly Care 10  Clay County 28 Waverly Care Home 21 21 Fondern's Personal Care Home 7  Coahoma County 7 Flowers Glen 26 36  Covington County	Brooklyn Hall Personal Care Home		14
Clarke County Wisteria Manor Personal Care Home Golden Meadow Magnolia Elderly Care  Clay County Waverly Care Home Fondern's Personal Care Home  Coahoma County Flowers Glen  Covington County	Claiborne County		
Wisteria Manor Personal Care Home Golden Meadow Magnolia Elderly Care Clay County Waverly Care Home Fondern's Personal Care Home Coahoma County Flowers Glen Covington County	Paradise Personal Care Home		5
Golden Meadow Magnolia Elderly Care  Clay County Waverly Care Home Fondern's Personal Care Home  Coahoma County Flowers Glen  Covington County	Clarke County		45
Magnolia Elderly Care 10  Clay County 28 Waverly Care Home 21 21 Fondern's Personal Care Home 7  Coahoma County Flowers Glen 26 36  Covington County	Wisteria Manor Personal Care Home		30
Clay County Waverly Care Home 21 Fondern's Personal Care Home 7  Coahoma County Flowers Glen 26  36  Covington County			15
Waverly Care Home 21 21 Fondern's Personal Care Home 7  Coahoma County Flowers Glen 26 36  Covington County	Magnolia Elderly Care	10	
Fondern's Personal Care Home 7  Coahoma County Flowers Glen 26 36  Covington County	<del>-</del>		
Coahoma County Flowers Glen 26 36 Covington County			21
Flowers Glen 26 36 Covington County	Fondern's Personal Care Home	7	
Covington County	_		
	Flowers Glen	26	36
Covington Ridge 29 36			
	Covington Ridge	29	36

	2003	2013
DeSoto County Affordable Senior Care	90	427 14
Hermitage Gardens of Southaven Life Pointe	60	65 101
Olive Grove Terrace		94
Silvercreek Retirement Community Wesley Meadows Retirement Community	30	118 35
Forrest County	192	174
Country Comfort Personal Care Home	16	15
Emeritus at Forrest Park	90	83
Emeritus at Pine Meadow	56	56
Hartford Place	20	20
Jamison Personal Care Home	10	
George County	64	87
Amelia's Garden		15
Eva's Place	1.4	31
Smith Manor Sparrow Hills	14	15 26
Benndale Personal Care	11	20
Golden Age Home	10	
Ramsey Springs Village	20	
Silvercrest Personal Care Home	9	
Grenada County	77	
Graceland of Grenada	38	63
Graceland of Grenada North	32	
Stanford House Personal Care	7	
Hancock County	26	12
Dunbar Village Courtyard	24	10
Woodland Village Nursing Center	2	2
Harrison County	236	487
Chapman Oaks	15	15
Emeritus at Biloxi	105	105
Lakeview Nursing Center Personal Care Home	10	10
Lemoyne Place Assisted Living		48
One Magnolia Place		60
Residence at Bay Cove Seashore Oaks Assisted Living	50	142 42
The Cove at Seashore Highlands	50	65
Alpha Personal Care Home	14	03
A Connecting Heart	8	
Southern Heritage Personal Care Home	11	
Westchester Personal Care Home	23	
Hinds County	413	528
Alpha Omega Personal Care Home	13	13
Autumn Light Personal Care Home	23	23

	2003	2013
Eldercare Personal Care Home	11	11
Emeritus at Trace Pointe	88	108
Erie Street Personal Care Home	11	11
Fondern Cove Assisted Living		18
Genesis Personal Care Home		19
Harmony Court Assisted Living		105
House of Faith		15
Love & Gracious Personal Care Home		11
McAllister's Personal Care Home	11	11
Mississippi Cares Residental Home		24
North Grove Assisted Living	34	34
Parker's Personal Care Home	16	16
Riggs Manor Retirement Community	32	56
St David Personal Care Home	8	8
Shanell's Assisted Living		15
Silas Personal Care Home		16
Sincere Home Care		14
Burns Assisted Living	22	
Campbell's Personal Care Home	6	
Central Mississippi Personal Care	13	
Gena's Four Seasons Personal Care Home	8	
Genesis Assisted Living	13	
Hope Personal Care Home	18	
Izora's Personal Care Home	12	
Lou's Personal Care Home	6	
Peach Orchid Assisted Living	29	
Pope Personal Care Home	6	
Ramsey's Personal Care Home	10	
Stricklands Personal Care Home	6	
T S Personal Care Home	10	
Wells Personal Care Home	5	
Holmes County		16
Miss Bernices Personal Care Home		16
Itawamba County	62	140
Charleston Place		44
Countrywood Manor	16	46
Dogwood of Fulton	32	36
Phillips Personal Care Home	14	14
Jackson County	150	82
Settlers Pointe Personal Care Home		10
The Gardens		72
Alternative Personal Care Home	12	. <b>-</b>
Dorcester Arms, Inc.	34	
The Gardens	25	
The Gardens at Bay Springs	48	
Majestic Personal Care Home	20	
Restoration Adult Extended Care	11	

2003 - 2013 Personal Care Home Licensed Beds by County

	2003	2013
Jasper County		
Summerland Manor		48
Jones County	155	188
ComfortCare Assisted Living	12	12
Cottonwood Manor	24	24
Extra Care		10
Lynnwood Senior Care		12
Magnolia Gardens Assisted Living of Ellisville		20
Magnolia Gardens Assisted Living of Laurel	52	56
Northview Villa Personal Care	54	54
Magnolia Gardens Assisted Living	13	
Lafayette County	88	145
Emeritus at Oxford	24	90
Hermitage Gardens of Oxford	64	55
Lamar County	34	163
Alden Pointe		45
Magnolia Place	18	18
Provision Living at Hattiesburg		100
Windham House	16	
Lauderdale County	155	221
Aldersgate Personal Care	60	58
Bee Hive Homes of Marion		16
Emeritus at Silverleaf Manor	80	110
Fisher Care		8
McCoy Personal Care Home	15	15
Magnolia Home		14
Lawrence County		
Heritage Manor	12	10
Leake County		
Bee Hive Homes of Carthage		16
Lee County	346	454
Avonlea Assisted Living	56	72
Magnolia Manor at Tupelo		122
Mitchell Center	69	60
Riverbirch Residence	25	30
Rosewood Residence	75	75
Saltillo Assisted Living	63	• •
Samaritan Garden Personal Care Home	32	32
Family Estate Personal Care	10	
Homeplace of Saltillo	72	
Meadow Hills Personal Care Home	16	

	2003	2013
Leflore County Country Meadow Personal Care Home		74 12
Indywood Glen Personal Care Home	40	62
Lincoln County Haven Hall Assisted Living	42 15	15
New Dawn Retirement Center	8	13
Serenity Personal Care Home	9	
Shady Oaks Personal Care Home	10	
Lowndes County	228	150
Collegeview Personal Care Home New Horizon Residential Living	6	6 12
Trinity Place Personal Care	62	62
The Arrington	55	70
Cherub's Personal Care Home	13 9	
Golden Age Care Home Home Place of Columbus	60	
Home Place of New Hope	16	
Lakewood Personal Care	7	
Madison County	311	442
Emeritus at Ridgeland Pointe	100	100
Old Ladies Home St Catherine's Village Campbell	20 36	20 36
St Catherine's Village Marion Hall	60	60
Seasons	3	10
The Blake at Township	6.1	115
The Orchard Personal Care Home Willard F Bond Home	61	61 40
Christian Care Assisted Living	31	10
Marion County	42	22
Haven House		14
The Grove	8	8
Bar Sel Personal Care Star B Rest Personal Care Home	11 23	
Star B Rest Fersonar care nome	23	
Marshall County Christopher's Personal Care Home	46	46
Christopher's reisonal care nome	40	40
Monroe County	141	83
Garden Suites Assisted Living Oak Tree Manor Assisted Living	22 34	22 51
Pressicare	34	10
Monroe County Rest Home	12	
Pillars of Aberdeen	73	
Neshoba County	36	49
Atwood Personal Care Home	7 A	34
Bee Hive Homes of Philadelphia	14	15

2003 - 2013 Personal Care Home Licensed Beds by County

	2003	2013
Neshoba County Nursing Home	22	
Newton County Bee Hive Homes of Newton River Birch Estate Assisted Living	116	74 12 21
Woodland Court Personal Care	24	41
Central Mississippi Residential Center	48	
Magnolia Regional Personal Care Magnolia South Personal Care Home	14 18	
Okahatta Care	12	
Noxubee County	25	33
Elderly Care Center Oakwood Manor	15	15 10
Brooksville Assisted Living Home	10	18
Oktibbeha County Montgomery Gardens Senior Living	55	54 36
Vicker's Personal Care Home Cantrell's Personal Care Home	15	18
O'Brian's East Personal Care Home	22	
Scribner Personal Care Home	18	
Panola County Fairfield of Batesville	46	54
railiteid of Bacesville	40	34
Pearl River County Blueberry Hill Personal Care Home In Loving Arms	130	85 9 15
New Country Living Personal Care Home		14
Our Place Personal Care Home	12	12
Southern Pines Personal Care Home	20	20
Timeless Grace Assisted Living Magnolia Personal Care Home	78	15
Our Place II	9	
Shady Oaks of Carriere	11	
Perry County Community Development Assisted Living		54 13
Community Development Assisted Living II		17
Community Development Assisted Living III		12
Friend's Personal Care Home	10	12
Pike County	108	98
Aston Court Retirement Community Camellia Estates	50 48	50 48
McComb Nursing & Rehab Center	10	-3

2003 - 2013 Personal Care Home Licensed Beds by County

	2003	2013
Pontotoc County Church Street Manor Church Street Personal Care Home	54 14	40
Windham House	40	
Prentiss County The Landmark Community Booneville Assisted Living	40	76 40 36
Rankin County Brandon Court Briar Hill Rest Home Personal Care Home Emeritus at Heritage House Peach Tree Village The Blake at Flowood Villa South Assisted Living Wisteria Gardens O'McDougle's Love & Care Home	200 6 2 110 71	305 6 2 110 71 60 50
	11	
Scott County Magnolia Manor Assisted Living	15	15
Simpson County Bryant's Residential Care Facility Chateau Jorja Christopher's Court Lakeview Place	21	66 21 15 15 15
Stone County Stone County Nursing & Rehab Center		1
Sunflower County Indywood Personal Care Home Ruleville Nursing & Rehab Shirlely's Personal Care Home	36 25 11	52 29 11 12
Tate County Buckman Enrichment Home Providence PCC of Senatobia		90 20 70
Tippah County Beverly Helathcare Ripley	10	
Tishomingo County Carrington House Southern Magnolia Estates Personal Care 1 Southern Magnolia Estates Personal Care 2 Southern Magnolia Estates Personal Care 3	70 18 34 18	117 25 37 18 37

2003 - 2013 Personal Care Home Licensed Beds by County

	2003	2013
Union County Dogwood Plantation of New Albany Magnolia Place of New Albany The Sunshine Inn Green Oak Manor	95 35 39 20 12	84 24 40 20
Warren County Belmont Gardens Personal Care Home Heritage House Assisted Living Belmont Place Personal Care Home	77 25 41 11	73 32 41
Washington County Destiny Manor Magnolia Gardens of Greenville Restoration Assisted Living Center Wellington Place	103 48 55	129 11 48 15 55
Wayne County Brookwood Villa Personal Care Home Southern Living Speciality Care Personal Care Retirement Home Pine View Helath Care Center Soulangiana Place Total Care	64 24 6 11 3 10	49 24 25
Webster County Vicker's Personal Care Home Eupora Personal Care	14 13 1	13
Winston County Bee Hive Homes of Louisville Lakeside Village Residential JRS & J Adult Care Center	9	31 16 15
Yalobusha County Yalobusha County Assisted Living	2	

#### Licensed and Certified Long-Term Care Facilities

### Adams County

Adams County Nursing Center 587 John R. Junkin Drive Natchez, Mississippi 39120 Phone: 601-446-8426 Fax:601-446-8474 Adams Community Care Center, Licensee Judy Massey, Administrator Non-profit Medicaid/Medicare Capacity: 100

Crown Health & Rehab of Natchez
344 Arlington Avenue
Natchez, Mississippi 39120
Phone:601-443-2344
Fax: 601-443-9862
Crown Health & Rehab of Natchez,
Licensee
Linda T. Crain, Administrator
Proprietary
Medicaid/Medicare
Capacity: 58

Glenburney Nursing Home
555 John R. Junkin Drive
Natchez, Mississippi 39120
Phone: 601-442-4395
Fax:601-442-0321
Glenburney Healthcare, Licensee
Linda M. Byrd, Administrator
Proprietary
Medicaid/Medicare
Capacity: 96

### Alcorn County

Cornerstone Health & Rehab of
Corinth
302 Alcorn Drive
Corinth, Mississippi 38834
Phone: 662-286-2286
Fax: 662-286-2289
Cornerstone Health & Rehab of
Corinth, Licensee
Robin C. Skelton, Administrator
Proprietary
Medicaid/Medicare
Capacity: 95

Mississippi Care Center of Alcorn
County
3701 Joanne Drive
Corinth, Mississippi 38834
Phone: 662-287-8071
Fax: 662-287-2564
Alcorn County Long Term Care,
Licensee
Ray Jones, Administrator
Proprietary
Medicaid/Medicare
Capacity: 125

Whitfield Nursing Home
2101 East Proper Street
P.O. Drawer 1425
Corinth, Mississippi 38834
Phone: 662-286-3331
Fax: 662-286-0026
Ann J. Whitfield, Licensee
Sarah J. Whitfield, Administrator
Proprietary
Medicaid
Capacity: 44

### Amite County

Liberty Community Living Center
323 Industrial Park Drive
P.O. Box 676
Liberty, Mississippi 39645
Phone: 601-657-1000
Fax: 601-657-1008
Community Living Center of Liberty,
Licensee
Sally T. McCoy, Administrator
Proprietary
Capacity: 80

# Attala County

Attala County Nursing Center
326 Highway 12 West
Kosciusko, Mississippi 39090
Phone: 662-289-1200
Fax: 662-289-3070
Attala Community Care Center,
Licensee
Charles P. Hill, Administrator
Proprietary
Medicaid/Medicare
Capacity: 120

Mississippi State Veteran's Home 310 Autumn Ridge Drive

Kosciusko, Mississippi 39090

Phone: 662-289-7809 Fax: 662-289-7824 Randy Reeves, Licensee Shawn Hardin, Administrator Public

Non-Profit Capacity: 150

# Benton County

Ashland Health & Rehab 16056 Boundary Drive P.O. Box 490

Ashland, Mississippi 38603

Phone: 662-224-6196 Fax: 662-224-6899

Ashland Health & Rehab, Licensee Jessica M. Windham, Administrator

Proprietary Medicaid/Medicare Capacity: 60

### Bolivar County

Bolivar Medical Center Long Term Care Facility 901 East Sunflower Road P.O. Box 1380 Cleveland, Mississippi 38732 Phone: 662-846-2520 Fax: 662-846-2521 Jo Ann McCollum, Licensee

Patricia D. Rowe, Administrator Proprietary

Medicaid Capacity: 35

Cleveland Nursing and Rehab. Center 4036 Highway 8, East

P.O. Box 1688

Cleveland, Mississippi 38732

Phone: 662-843-4014 Fax: 662-843-5401

Cleveland Nursing & Rehab Center,

Licensee

Scott Matthews, Administrator

Proprietary Medicaid/Medicare

Capacity: 120

Joy Health & Rehab of Cleveland 200 Martin L. King Jr. Drive Cleveland, Mississippi 38732

Phone: 662-843-5347 Fax: 662-846-0633

Joy Health & Rehab of Cleveland,

Licensee

Wanda Matthews, Administrator

Public

Medicaid/Medicare

Capacity: 75

Oak Grove Retirement Home 209 Oak Circle

P.O. Box 198

Duncan, Mississippi 38740

Phone: 662-395-2576 Fax: 662-395-2568

Charles E. Smith, Licensee Todd L. Jones, Administrator

Proprietary Medicaid Capacity: 60

Shelby Nursing and Rehab Center 1108 Church Street

Shelby, Mississippi 38774

Phone: 662-398-5117

Fax: 662-398-7766

MS Shelby, LLC, Licensee Zakiyo Fiends, Administrator

Proprietary Medicaid Capacity: 60

# Calhoun County

Bruce Community Living Center 176 Highway 9 South

P.O. Box 1280

Bruce, Mississippi 38915

Phone: 662-412-5100 Fax: 662-412-5122 CLC of Bruce, Licensee Sharon Boland, Administrator

Proprietary

Medicaid/Medicare

Capacity 35

Calhoun Nursing Home 152 Burke Road

Calhoun City, Mississippi 38916

Phone: 662-628-6611

Fax: 662-628-6300

Calhoun County, Licensee

James Franklin, Administrator

Public Medicaid

Capacity: 120

# Carroll County

Vaiden Community Living Center 868 Mulberry Street Vaiden, Mississippi 39176 Phone: 662-464-7714 Fax: 662-464-7741 CLC of Vaiden, Licensee

Kelly Mann, Administrator Medicare/Medicaid

Capacity: 60

### Chickasaw County

Floy Dyer Manor

1000 East Madison Street Houston, Mississippi 38851

Phone: 662-456-1101 Fax: 662-456-1106

Robert M. Thornton, Jr. Licensee Linda S. Boutwell, Administrator

Proprietary Medicaid/Medicare Capacity: 66

Shearer Richardson Memorial Nursing

Home

512 Rockwell Drive

P.O. Box 420

Okolona, Mississippi 38860

Phone: 662-447-3311 Fax: 662-447-3856

Brenda G. Wise, Licensee &

Administrator

Non-profit Medicaid Capacity: 73

### Choctaw County

Choctaw County Center
311 West Cherry Street

P.O. Box 1039

Ackerman, Mississippi 39735

Phone: 662-285-3257
Fax: 662-285-2725

Pioneer Health Services of Choctaw

County, Licensee

Debra Ward, Acting Administrator

Proprietary
Medicaid
Capacity: 60

### Claiborne County

Claiborne County Senior Care 2124 Old Highway 61 North

P.O. Box 1018

Port Gibson, Mississippi 39150

Phone: 601-437-8737 Fax: 601-437-8724

Claiborne County Nursing Center,

Licensee

Justin Johnson, Administrator

Proprietary
Medicaid/Medicare
Capacity: 77

### Clarke County

Lakeside Living Center 191 Highway 511 East

P.O. Drawer 10

Quitman, Mississippi 39355

Phone: 601-776-2141 Fax: 601-776-5505

MS Lakeside, LLC, Licensee Kenyatta Pearson, Administrator

Proprietary

Medicaid/Medicare Capacity: 120

### Clay County

Dugan Memorial Home

804 East Main Street

P.O. Box 698

West Point, Mississippi 39773

Phone: 662-494-3640 Fax: 662-494-3641

Dugan Memorial Home, Licensee Shelley Tuggle, Administrator

Non-profit

Medicaid/Medicare

Capacity: 60

West Point Community Living Center

1122 North Eshman Avenue

P.O. Box 817

West Point, Mississippi 39773

Phone: 662-494-6011 Fax: 662-494-6926

Community Living Center of West

Point, Licensee

Bobby Wilborn, Administrator

Proprietary

Medicaid/Medicare Capacity: 100

# Coahoma County

Clarksdale Nursing Center 1120 Ritchie Street

P.O. Box 1304

Clarksdale, Mississippi 38614

Phone: 662-627-2591

Fax: 662-624-6233

Caregivers, Licensee

JoEllen Hillman, Administrator

Proprietary
Medicaid/Medicare

Capacity: 112

Greenbough Nursing Center 340 DeSoto Avenue, Extended Clarksdale, Mississippi 38614

Phone: 662-627-3486 Fax: 662-627-5654

MS Greenbough, LLC, Licensee
Amanda R. Kirk, Administrator

Proprietary
Medicaid/Medicare
Capacity: 66

### Copiah County

Copiah Living Center 806 West Georgetown Street

Crystal Springs, Mississippi 39059

Phone: 601-892-1880
Fax: 601-892-8739
Copiah CCC, Licensee
Betty Carr, Administrator

Non-profit

Medicare/Medicaid

Capacity: 60

Pine Crest Guest Home

133 Pine Street

Hazlehurst, Mississippi 39083

Phone: 601-894-1411
Fax: 601-894-3282
Pinecrest, Licensee

Ellis Stuart, Administrator

Proprietary

Medicaid/Medicare Capacity: 120

# Covington County

Arrington Living Center

701 South Holly

Collins, Mississippi 39428

Phone: 601-698-0400 Fax: 601-765-9326

Covington County Hospital, Licensee

Joshua Clayton, Administrator

Public

Capacity: 60

Covington County Nursing Center

1207 South Fir Avenue

P.O. Box 1089

Collins, Mississippi 39428

Phone: 601-765-8262 Fax: 601-765-0080

Collins Community CC, Licensee

Brenda J. Leone, Administrator

Non-Profit

Medicaid/Medicare

Capacity: 60

Mississippi State Veterans Home

3261 Highway 49 South

Collins, Mississippi 39261

Phone: 601-765-0403
Fax: 601-765-5045

Randy Reeves, Licensee

Tommie C. Curr, Administrator

Public Non-Profit Capacity: 150

#### DeSoto County

DeSoto HealthCare Center 7805 Southcrest Parkway

Southaven, Mississippi 38671

Phone: 662-349-7500 Fax: 662-349-2069

DeSoto Healthcare, Licensee Donald K. Scipper, Administrator

Non-profit

Medicaid/Medicare Capacity: 120

GoldenLiving Center Southaven

1730 Dorchester Drive

Southaven, Mississippi 38671

Phone: 662-393-0050 Fax: 662-393-5179 GGNSC Southaven, LLC

Cyndi Dughetti, Administrator

Proprietary

Medicaid/Medicare

Capacity: 140

Landmark of DeSoto 3068 Nail Road West

Horn Lake, Mississippi 38637

Phone: 662-280-1219 Fax: 662-280-4668

DeSoto Community Care Center,

John B. Falkner, Sr., Administrator Fay Hunt, Administrator

Proprietary

Miedicaid/Medicare

Capacity: 60

### Forrest County

Bedford Alzheimer's Care Center

300 B Cahal Street

Hattiesburg, Mississippi 39401

Phone: 601-582-9157 Fax: 601-582-9337

Bedford Alzheimer's Care Center,

Licensee

Pamela Kelly, Administrator

Proprietary Medicaid Capacity: 20 Bedford Care Center of Hattiesburg

#10 Medical Boulevard

Hattiesburg, Mississippi 39401

Phone: 601-264-3709 Fax: 601-264-1144

Bedford Care Center, Hattiesburg,

Licensee

Carl L. Young, Administrator

Proprietary

Medicaid/Medicare

Capacity: 162

Bedford Care Center - Monroe Hall

300 Cahal Street

Hattiesburg, Mississippi 39401

Phone: 601-582-9157 Fax: 601-582-2639

Bedford Care Center Monroe Hall,

Licensee

Robert M. Perry, Administrator

Proprietary

Medicaid/Medicare

Capacity: 60

30 beds in abeyance

Bedford Care Center of Petal

908 South George Street

Petal, Mississippi 39465

Phone: 601-544-7441 Fax: 601-582-7510

Bedford Care Center Petal, Licensee

Proprietary

Medicaid/Medicare

Capacity: 60

Hattiesburg Health & Rehab

514 Bay Street

Hattiesburg, Mississippi 39401

Phone: 601-544-4230 Fax: 601-544-4234

Hattiesburg Health & Rehab, Licensee

Cherry L. Jones, Administrator

Proprietary Medicaid

Capacity: 184

### Franklin County

Meadville Convalescent Home 300 Highway 556

Meadville, Mississippi 39653

Phone: 601-384-5861
Fax: 601-384-5862
Meadville LLC, Licensee
Rebecca Rylee, Administrator

Proprietary
Medicaid/Medicare
Capacity: 60

### George County

George Regional Health & Rehab

Center

859 Winter Street

Lucedale, Mississippi 39452

Phone: 601-947-9101 Fax: 601-766-4294

George Reg Health & Rehab Center,

Licensee

Joy Turner, Administrator

Proprietary

Medicaid/Medicare

Capacity: 19

GlenOaks Nursing Center

55 Susanne Street

Lucedale, Mississippi 39452

Phone: 601-947-2783
Fax: 601-947-6182
Delco, Licensee

Teresa Crabtree, Administrator

Proprietary
Medicaid/Medicare
Capacity: 60

#### Greene County

Greene Rural Health Center 1017 Jackson Avenue

1017 Uackson Avenu

P.O. Box 819

Leakesville, Mississippi 39451

Phone: 601-394-2371 Fax: 601-394-5495

George County Hospital, Licensee

Lisa Crager, Administrator

Non-Profit

Medicaid/Medicare
Capacity: 60

Leakesville Rehab & Nursing Center 1300 Melody Lane

P.O. Box 640

Leakesville, Mississippi 39451

Phone: 601-394-2331
Fax: 601-394-2738

Cooporate Management, Licensee Shelli Brewer, Administrator

Proprietary

Medicaid/Medicare Capacity: 60

### Grenada County

Grace Health & Rehab of Grenada

1966 Hill Drive

Grenada, Mississippi 38901

Phone: 662-226-2442
Fax: 662-226-9567

Grace Health & Rehab of Grenada,

Licensee

Thomas Craig Hill, Administrator

Proprietary

Medicaid/Medicare

Capacity: 137

Grenada Living Center 1950 Grandview Drive

Grenada, Mississippi 38901

Phone: 662-226-9554
Fax: 662-226-5537

Community Care Center of Grenada,

Licensee

Thomas Hand, Administrator

Proprietary

Medicaid/Medicare

Capacity: 110

### Hancock County

Dunbar Village Terrace 725 Dunbar Avenue

Bay St Louis, Mississippi 39520

Phone: 228-466-3099
Fax: 228-466-3994

Dunbar Village, Licensee

Annie Michelle Daniel, Administrator

Proprietary

Medicaid/Medicare

Capacity: 70

Woodland Village Nursing Center 5427 Gex Road
Diamondhead, Mississippi 39525
Phone: 228-255-4832
Fax: 228-255-4833
Woodland Village Nursing Center,
Licensee
Mary J. Miller, Administrator
Proprietary
Medicaid/Medicare

### Harrison County

Capacity: 132

Biloxi Community Living Center
2279 Atkinson Road
Biloxi, Mississippi 39531
Phone: 228-388-1805
Fax: 228-388-9617
Community Living Center Biloxi,
Licensee
Kenneth Smith, Administrator
Public
Medicaid/Medicare
Capacity: 240

The Boyington Health Care Facility
1530 Broad Avenue
Gulfport, Mississippi 39501
Phone: 228-864-6544
Fax: 228-868-8544
HUD Boyington, Licensee
Misty Linder, Administrator
Proprietary
Medicaid/Medicare
Capacity: 180

Dixie White House Nursing Home
538 Menge Avenue
Pass Christian, Mississippi 39571
Phone: 228-452-4344
Fax: 228-452-2264
Hud Dixie White House, Licensee
Dennis S. Forsythe, Jr.,
Administrator
Proprietary
Medicaid/Medicare
Capacity: 60

Driftwood Nursing Center
1500 Broad Avenue
Gulfport, Mississippi 39501
Phone: 228-868-1314
Fax: 228-863-8966
Strategic Healthcare, Licensee
Alicia D. Johnson, Administrator
Proprietary
Medicaid/Medicare
Capacity: 151

Greenbriar Nursing Center
4347 West Gay Road
D'Iberville, Mississippi 39540
Phone: 228-392-8484
Fax: 228-392-6262
Greenbriar Nursing Center, Licensee
Shelia M. Bachtel, Administrator
Proprietary
Medicaid/Medicare
Capacity: 106

Lakeview Nursing Center
16411 Robinson Road
Gulfport, Mississippi 39503
Phone: 228-831-3001
Fax: 228-831-0408
Brian Cain, Licensee
Crisper Stanford, Administrator
Proprietary
Medicaid/Medicare
Capacity: 105

### Hinds County

Belhaven Senior Care
1004 North Street
Jackson, Mississippi 39202
Phone: 601-355-0763
Fax: 601-355-9775
Belhaven Senior Care, Licensee
Angelia M. Whittington,
Administrator
Proprietary
Medicaid/Medicare
Capacity: 60

Chadwick Nursing & Rehab Center 1900 Chadwick Drive Jackson, Mississippi 39204

Phone: 601-372-0231 Fax: 601-372-0868

Chadwick Nursing & Rehab Center,

Licensee

Paula Hazel, Administrator

Proprietary

Medicaid/Medicare Capacity: 102

Clinton Healthcare 1251 Pinehaven Road Clinton, Mississippi 39056

Phone: 601-924-2996 Fax: 601-924-6447

Clinton Healthcare, Licensee Kathryn Watkins, Administrator

Proprietary
Medicaid/Medicare
Capacity: 121

Community Place
1129 Langley Avenue
Jackson, Mississippi 39204
Phone: 601-355-0617
Fax: 601-948-7506

Community Place, Licensee
Tonya L. Gillespie, Administrator

Non-profit

Medicaid/Medicare Capacity: 60

Compere's Nursing Home 865 North Street Jackson, Mississippi 39202 Phone: 601-948-6531

Fax: 601-948-6166

Compere's Nursing Home, Licensee Donnie Baslow, Administrator

Proprietary
Medicaid/Medicare
Capacity: 60

Cottage Grove Nursing Home 1116 Forest Avenue Jackson, Mississippi 39206

Phone: 601-366-6461 Fax: 601-362-4041

Cottage Grove Nursing Home, Licensee Juadine Cleveland, Administrator

Proprietary Medicaid/Medicare Capacity: 120 Forrest Hill Nursing Center 927 Cooper Road

Jackson, Mississippi 39212

Phone: 601-372-0141 Fax: 601-372-0931

Forrest Hill Nursing Center,

Licensee

Mack Gorton, Jr., Administrator

Proprietary

Medicaid/Medicare

Capacity: 87

Hinds County Nursing & Rehab Center

3454 Albermarle Road

Jackson, Mississippi 39213

Phone: 601-362-5394
Fax: 601-366-9276

Hinds Co. Nursing & Rehab Ctr, LLC,

Licensee

Eric McMillan, Administrator

Proprietary

Medicaid/Medicare

Capacity: 105

Lakeland Nursing & Rehab Center

3680 Lakeland Lane

Jackson, Mississippi 39216

Phone: 601-982-5505 Fax: 601-362-1883

Lakeland Nursing & Rehab Center,

Licensee

Abby Little, Administrator

Proprietary

Medicaid/Medicare

Capacity: 105

Magnolia Senior Care 3701 Peter Quinn Drive Jackson, Mississippi 39213

Phone: 601-366-1712 Fax: 601-366-1715

Magnolia Senior Care, Licensee Kimberly Carter, Administrator

Proprietary
Medicaid/Medicare

Capacity: 60

~129~

Manhattan Nursing & Rehab Center 4540 Manhattan Road Jackson, Mississippi 39206 Phone: 601-982-7421 Fax: 601-366-7121 Manhattan Nursing & Rehab Center, Licensee Bobbie Blackard, Administrator

Proprietary Medicaid/Medicare Capacity: 180

Capacity: 150

Capacity: 145

Mississippi State Veterans Home 4607 Lindbergh Drive Jackson, Mississippi 39209 Phone: 601-354-7205 Fax: 601-354-6060 Randy Reeves, Licensee Gerald McCarty-Johnson, Administrator Public Non-Profit

Pleasant Hills Community Living Lexington Manor Senior Center Center 1600 Raymond Road Jackson, Mississippi 39204 Phone: 601-371-1700 Fax: 601-371-1006 Community Living Center of Jackson, Licensee

Landa Oglesby, Administrator Proprietary Medicaid/Medicare Capacity: 120

Trinity Mission Health & Rehab of Clinton 102 Woodchase Park Drive Clinton, Mississippi 39056 Phone: 601-924-7043 Fax: 601-924-8633 Trinity Mission of Clinton, Licensee Peggy Mingee, Administrator Proprietary Medicaid/Medicare

Willow Creek Retirement Center 49 Willow Creek Lane Byram, Mississippi 39272 Phone: 601-863-4201 Fax: 601-863-4202 WCRC, Licensee Helene Youngblood, Administrator Proprietary Medicaid/Medicare Capacity: 88

### Holmes County

Holmes County LTC Center - Durant 15481 Bowling Green Road Durant, Mississippi 39063 Phone: 662-653-4106 Fax: 662-653-3940 Durant Healthcare, Licensee Jan Irby Maddux, Administrator Non-Profit Medicaid/Medicare Capacity: 80

56 Rockport Road Lexington, Mississippi 39095 Phone: 662-834-3021 Fax: 662-834-4848 Lexington Manor Senior Ctr, LLC, Licensee Alisa Williamson, Administrator Proprietary Medicaid/Medicare Capacity: 68

# Humphreys County

Humphreys County Nursing Center 500 C.C.C. Road Belzoni, Mississippi 39038 Phone: 662-247-1821 Fax: 662-247-2078 Humphreys Community Care Center, Licensee Linda Yarborough, Administrator Non-Profit Medicaid/Medicare Capacity: 60

### Itawamba County

Courtyards Community Living Center 907 East Walker Street

P.O. Box 69

Fulton, Mississippi 38843

Phone: 662-862-6140 Fax: 662-862-6143

CLC of Fulton, Licensee

Slymece L. Bennett, Administrator

Proprietary Medicaid/Medicare

Capacity: 66

The Meadows of Fulton 1905 South Adams Street

P.O. Drawer 127

Fulton, Mississippi 38843

Phone: 662-862-2165 Fax: 662-862-2167

Daniel Health Care, Licensee Stacy Seay, Administrator

Proprietary Medicaid/Medicare Capacity: 130

Jackson County

Ocean Springs Nursing Center 1199 Ocean Springs Road

Ocean Springs, Mississippi 39564

Phone: 228-875-9363 Fax: 228-872-4500

MS HUD Ocean Springs, Licensee Roxann Davidson, Administrator

Proprietary
Medicaid/Medicare
Capacity: 115

Plaza Community Living Center

4403 Hospital Road

Pascagoula, Mississippi 39581

Phone: 228-762-8960 Fax: 228-769-1810

Plaza Community Living Center,

Licensee

Teri Reynolds, Administrator

Proprietary
Medicaid/Medicare
Capacity: 120

River Chase Village

5090 Gautier Vancleave Road Gautier, Mississippi 39553

Phone: 228-522-6700 Fax: 228-522-3383

Sentry South, Licensee James N. Payne, Administrator

Proprietary

Medicaid/Medicare

Capacity: 60

Singing River Rehab & Nursing Center

3401 Main Street

Moss Point, Mississippi 39563

Phone: 228-762-7451 Fax: 228-769-2294

Mississippi Singing, Licensee William S. Trevvett, Administrator

Proprietary

Medicaid/Medicare Capacity: 160

Sunplex Subacute Center 6520 Sun Scope Drive

Ocean Springs, Mississippi 39564

Phone: 228-875-1177
Fax: 228-875-1149

CLC Ocean Springs, LLC, Licensee

Robert McBeth, Administrator

Proprietary

Medicare/Medicaid

Capacity: 73

Jasper County

Jasper County Nursing Home 15 A South Sixth Street

Bay Springs, Mississippi 39422

Phone: 662-764-2101
Fax: 662-764-2930
James Knotts, Licensee
Marshall Kenneth Posey,

Administrator

Public Medicaid

# Jefferson County

Jefferson County Nursing Home 910 Main Street

P.O. Box 1089

Fayette, Mississippi 39069

Phone: 601-786-3888 Fax: 601-786-9400

Jeanette Travis, Licensee Montina Fletcher-Lewis,

Administrator Non-Profit Medicaid/Medicare Capacity: 59

### Jefferson Davis County

Jefferson Davis Community Hospital

1320 Winfield Street P.O. Drawer 1288

Prentiss, Mississippi 39474

Phone: 601-792-1172 Fax: 601-792-1171

Jeff Davis Comm Hospital, Licensee

Joyce Fikes, Administrator

Non-Profit

Medicaid/Medicare Capacity: 60

# Jones County

Care Center of Laurel

935 West Drive

Laurel, Mississippi 39440

Phone: 601-649-8006 Fax: 601-426-6366

Community Care Center of Laurel,

Licensee

Andria Wade, Administrator

Proprietary

Medicaid/Medicare

Capacity: 120

Comfort Care Nursing Center

1100 West Drive

Laurel, Mississippi 39440

Phone: 601-422-0022 Fax: 601-428-7138

South Central Regional Medical

Center, Licensee

Heather Gilbert, Administrator

Public

Medicaid/Medicare Capacity: 126 Jones County Rest Home 683 County Home Road

Ellisville, Mississippi 39437

Phone: 601-477-3334 Fax: 601-477-2172

South Central Regional Medical

Center, Licensee

Geraldine Scott, Administrator

Proprietary

Medicaid/Medicare
Capacity: 122

Laurelwood Community Living Center

1036 West Drive

Laurel, Mississippi 39440

Phone: 601-425-3191 Fax: 601-428-1164

CLC of Laurel, LLC, Licensee

Rene' B. Read, Administrator

Proprietary

Medicaid/Medicare Capacity: 60

# Kemper County

Mississippi Care Center of DeKalb

220 Willow Avenue

P.O. Box 577

DeKalb, Mississippi 39328

Phone: 601-743-5888 Fax: 601-743-4506

Kemper County Long Term Care,

Licensee

Ruby Bolen, Administrator

Proprietary

Medicaid/Medicare

Capacity: 60

# Lafayette County

 ${\tt Graceland} \ {\tt Care} \ {\tt Center} \ {\tt of} \ {\tt Oxford}$ 

1301 Belk Blvd.

Oxford, Mississippi 38655

Phone: 662-234-7821

Fax: 662-234-9554

Lafayette Long Term Care, Licensee

Tamala Shea Martin, Administrator

Proprietary

Medicaid/Medicare

Mississippi State Veterans Home

120 Veterans Drive

Oxford, Mississippi 38655

Phone: 662-236-7641 Fax: 662-236-7863 Randy Reeves, Licensee

Amanda S. May, Administrator

Public Non-Profit Capacity: 150

# Lamar County

Lamar Healthcare & Rehab Center (Oxford Health & Rehab Center)

6428 Highway 11 South

Lumberton, Mississippi 39455

Phone: 601-794-8566 Fax: 601-794-8859

Academy Health Care, Licensee Patricia B. Lee, Administrator

Non-Profit

Medicaid/Medicare Capacity: 120

Windham House of Hattiesburg

37 Hillcrest Drive

Hattiesburg, Mississippi 39402

Phone: 601-264-0058 Fax: 601-264-7329

Lamar Community Care Center,

Licensee

Misty D Ardoin, Administrator

Non-Profit Capacity: 60

# Lauderdale County

Bedford Care Center of Marion

6434 -A Dale Drive

P.O. Box 307

Marion, Mississippi 39342

Phone: 601-294-3515 Fax: 601-693-3198

Bedford Care of Meridian, Licensee Queen City Nursing Center

Susan H. Fox, Administrator

Proprietary

Medicaid/Medicare

Capacity: 120

James T Champion Nursing Facility

1455 North Lakeland Drive Meridian, Mississippi 39307

Phone: 601-581-8450 Fax: 601-581-8446

Edwin C. LeGrand, III, Licensee

Judd Nance, Administrator

Public

Capacity: 105

Golden Living Center Meridian

4728 Highway 39 North

Meridian, Mississippi 39301

Phone: 601-482-8151 Fax: 601-482-5206

Golden Living Center, Licensee

Janet Wise, Administrator

Proprietary

Medicaid/Medicare

Capacity: 120

Meridian Community Living Center

517 33rd Street

Meridian, Mississippi 39305

Phone: 601-482-3916 Fax: 601-484-6770

CLC of Meridian, Licensee

Charlotte R. Donald, Administrator

Proprietary

Medicaid/Medicare

Capacity: 58

Poplar Springs Nursing Center

6615 Poplar Springs Drive Meridian, Mississippi 39305

Phone: 601-483-5256 Fax: 601-483-5246

Poplar Springs Nursing Center, LLC,

Licensee

Tony Hamrick, Administrator

Proprietary

Medicare/Medicaid

Capacity: 100

1201 28th Avenue

Meridian, Mississippi 39301

Phone: 601-483-1467 Fax: 601-483-1483

Queen City Nursing Center, Licensee

Barbara Howard, Administrator

Proprietary

Medicaid/Medicare

The Oaks Rehabilitation & Healthcare Center

3716 Highway 39 North

Meridian, Mississippi 39301

Phone: 601-482-7164 Fax: 601-482-5305

Riley Healthcare, Licensee Scott Smith, Administrator

Proprietary

Medicaid/Medicare
Capacity: 82

Reginald P. White Nursing Facility 1451 North Lakeland Drive P.O. Box 4128, West Station Meridian, Mississippi 39307

Phone: 601-581-8500 Fax: 601-581-8443

Edwin C. LeGrand, III, Licensee Steve Swogetinsky, Administrator

Public Medicaid Capacity: 105

# Lawrence County

Lawrence County Nursing Center 700 Jefferson Street

P.O. Box 398

Monticello, Mississippi 39654

Phone: 601-587-2593 Fax: 601-587-5352

Monticello Community Care Center,

Licensee

Lisa Haskins, Administrator

Proprietary
Medicaid/Medicare
Capacity: 60

# Leake County

Golden Living Center Carthage 1101 East Franklin Street

Carthage, Mississippi 39051

Phone: 601-267-4551 Fax: 601-267-7242

Golden Living Center Carthage,

Licensee

Dana Johnson, Administrator

Proprietary

Medicaid/Medicare

Capacity 99

Baptist Leake ECF 310 Ellis Street

Carthage, Mississippi 39051

Phone: 601-267-1352 Fax: 601-267-1358

Baptist Leake ECF, Licensee Tammy Franks, Administrator

Non-Profit
Medicaid
Capacity: 44

### Lee County

Cedars Health Center

2800 West Main Street

Tupelo, Mississippi 38801

Phone: 662-844-1441 Fax: 662-841-8769

Mississippi Methodist Senior Services of Tupelo, Licensee

Jerry South, Administrator

Non-profit

Medicaid/Medicare
Capacity: 140

Golden Living Center Eason Blvd.

2273 South Eason Boulevard

Tupelo, Mississippi 38804

Phone: 662-842-2461 Fax: 662-841-2884

Golden Living Center Eason Blvd,

Licensee

Tina Alsup, Administrator

Proprietary

Medicaid/Medicare

Capacity: 120

North Mississippi Medical Center

Baldwyn Nursing

739 4<sup>th</sup> Street South

Baldwyn, Mississippi 38824

Phone: 662-365-4091 Fax: 662-365-4142

NMMC, Licensee

Rhonda Saunders, Administrator

Non-Profit

Medicaid/Medicare

Capacity: 107

Tupelo Nursing & Rehab Center

1901 Briar Ridge Road Tupelo, Mississippi 38804

Phone: 601-844-0675 Fax: 662-842-6838

Tupelo Nursing & Rehab Center,

Licensee

Lisa C. Hosford, Administrator

Proprietary

Medicaid/Medicare Capacity: 120

# Leflore County

Crystal Health & Rehab of Greenwood

902 St John Pittman Drive Greenwood, Mississippi 38930

Phone: 662-453-9173 Fax: 662-455-4933

Crystal Health & Rehab of Greenwood,

LLC, Licensee

Debbie Spence, Administrator

Proprietary

Medicaid/Medicare Capacity: 110

Golden Age Nursing Home

2901 Highway 82 East

Greenwood, Mississippi 38930

Phone: 662-453-6323 Fax: 662-455-9686

Golden Age Nursing Home, Licensee

Nay Reed, Administrator

Non-profit

Medicaid/Medicare Capacity: 180

Riverview Nursing & Rehabilitation

Center

1600 West Claiborne Avenue Extended

Greenwood, Mississippi 38930

Phone: 662-453-8140 Fax: 662-455-3973

Magnolia Healthcare, Inc., Licensee

Marjorie H. Guthrie, Administrator

Non-Profit

Medicaid/Medicare Capacity: 120

### Lincoln County

Countrybrook Living Center

525 Brookman Drive

Brookhaven, Mississippi 39601

Phone: 601-833-2330 Fax: 601-835-2358

SSC Brookhaven Operating Co,

Licensee

Stacy Morgan, Administrator

Proprietary

Medicaid/Medicare

Capacity: 121

GoldenLiving Center Brook Manor

519 Brookman Drive

Brookhaven, Mississippi 39601

Phone: 601-833-2881 Fax: 601-833-2360

GGNSC Brook Manor, LLC, Licensee

Stephanie Burton, Administrator

Proprietary

Medicaid/Medicare

Capacity: 58

Haven Hall Healthcare Center

101 Mill Street

Brookhaven, Mississippi 39601

Phone: 601-833-5608 Fax: 601-833-5285

Magnolia Health Care, Licensee

Jeffery Phillips, Administrator

Non-Profit

Medicaid/Medicare

Capacity: 81

Silver Cross Home

503 Silver Cross Drive

Brookhaven, Mississippi 39601

Phone: 601-833-2361 Fax: 601-833-3115

Silver Cross Home, Licensee

Scott Kelly, Administrator

Non-profit

Medicaid/Medicare

#### Lowndes County

Aurora Health & Rehab 310 Emerald Drive

Columbus, Mississippi 39702

Phone: 662-327-8021 Fax: 662-329-3088

Aurora Australis, Licensee Iraj Alipour, Administrator

Proprietary
Medicaid/Medicare
Capacity: 120

Trinity Healthcare Center

230 Airline Road

Columbus, Mississippi 39702

Phone: 662-327-9404 Fax: 662-328-1445

Methodist Senior Services of Golden

Triangle, Licensee

Jonathan Stirewalt, Administrator

Non-Profit

Medicaid/Medicare Capacity: 60

Vineyard Court Nursing Center

2002 5th Street North

Columbus, Mississippi 39705

Phone: 662-328-1133 Fax: 662-328-0774 VCNC, Licensee

W. Luke Rhinewalt, Administrator

Proprietary

Medicaid/Medicare

Capacity: 60

Windsor Place Nursing and Rehab Center

81 Windsor Blvd.

Columbus, Mississippi 39702

Phone: 662-241-5518 Fax: 662-241-5590

Windsor Place Nursing & Rehab,

Licensee

Mark S. Clay, Administrator

Medicaid/Medicare Capacity: 140

Madison County

The Arbor Skilled Nursing Facility

600 South Pear Orchard Road Ridgeland, Mississippi 39157

Phone: 601-856-2205 Fax: 601-856-8755

W. Thad McLaurin, Licensee Diane W. Bates, Administrator

Proprietary
Capacity: 60
Non-participating

Highland Home

638 Highland Colony Parkway Ridgeland, Mississippi 39157

Phone: 601-853-0415 Fax: 601-853-0515

Madison Community Care Center,

Licensee

Chad Blackard, Administrator

Proprietary
Medicare/Medic

Medicare/Medicaid Capacity: 120

Madison County Nursing Home 1421 A East Peace Street

P.O. Box 488

Canton, Mississippi 39046

Phone: 662-855-5760 Fax: 662-855-5781

Madison County Nursing Home,

Licensee

Daniel Logan, Administrator

Public

Medicaid/Medicare

Capacity: 95

The Nichols Center

1308 Highway 51 North

P.O. Drawer 720

Madison, Mississippi 39110

Phone: 601-853-4343
Fax: 601-853-9691

The Nicholas Center, Licensee

Joseph Cokely, Administrator

Proprietary

Medicaid/Medicare

St. Catherine's Village-Siena Center Marshall County

200 Dominican Drive

Madison, Mississippi 39110

Phone: 601-856-0114 Fax: 601-856-0118

Claude W. Harbarger, Licensee

Shelia McGruder-Simpson,

Administrator

Non-Profit

Non-Participating Capacity: 120

# Marion County

The Grove Nursing Home

11 Pecan Drive

Columbia, Mississippi 39429

Phone: 601-736-4747 Fax: 601-736-4073

2<sup>nd</sup> Generation Healthcare, Licensee

Michael Bradshaw, Administrator

Proprietary Medicaid Capacity: 80

The Myrtles Nursing Center

1018 Alberta Avenue

Columbia, Mississippi 39429

Phone: 601-731-1745 Fax: 601-736-3886

Columbia Community Care Center,

Licensee

Gail Whittington, Administrator

Proprietary

Medicaid/Medicare

Capacity: 98

Song Health & Rehab of Columbia

1506 North Main Street

Columbia, Mississippi 39429

Phone: 601-736-9557 Fax: 601-736-7523

Song Health & Rehab of Columbia,

Licensee

Kathy D. Hazelip, Administrator

Proprietary

Medicaid/Medicare Capacity: 119

Trinity Mission Health & Rehab of

Great Oaks 111 Chase Street

Byhalia, Mississippi 38611

Phone: 662-838-3670 Fax: 662-838-3740

Trinity Mission Health & Rehab of

Great Oaks, Licensee

Denise Stacks, Administrator

Proprietary

Medicaid/Medicare

Capacity: 60

Trinity Mission Health & Rehab of

Holly Springs

1315 Highway 4 East

Holly Springs, Mississippi 38635

Phone: 662-252-1141 Fax: 662-252-4836

Trinity Mission Health & Rehab,

Licensee

Darwin Martin, Administrator

Proprietary

Medicaid/Medicare

Capacity: 120

# Monroe County

Care Center of Aberdeen

505 Jackson Street

P.O. Box 211

Aberdeen, Mississippi 39730

Phone: 662-369-6431

Fax: 662-369-6473

Community Care Center of Aberdeen,

Ltd, Licensee

Ricky Foster, Administrator

Proprietary

Medicaid/Medicare

Capacity: 120

Golden Living Center - Amory

1215 Earl Frye Drive

Amory, Mississippi 38821

Phone: 662-256-9344

Fax: 662-256-9991

GGNSC Amory, LLC, Licensee

Margaret Deaton, Administrator

Public

Medicaid/Medicare

River Place Nursing Center 1126 Earl Frye Blvd. Amory, Mississippi 38821

Phone: 662-257-9919 Fax: 662-257-9530

River Place Nursing Center,

Licensee

John David Seay, Jr., Administrator Robert W. Cole, Administrator

Proprietary Capacity: 60

# Montgomery County

Winona Manor Nursing Home

627 Middleton Road

Winona, Mississippi 38967

Phone: 662-283-1260 Fax: 662-283-3452

Winona Manor Healthcare, Licensee Elizabeth Anderson, Administrator

Proprietary

Medicaid/Medicare Capacity: 120

# Neshoba County

Choctaw Residential Center

135 Hospital Circle

Philadelphia, Mississippi 39350 Newton, Mississippi 39345

Phone: 601-656-2582 Fax: 601-656-0670

Mississippi Band of Choctaw

Indians, Licensee

Wendy Moran, Administrator

Proprietary Medicaid Capacity: 120

Hilltop Manor Nursing Home

101 Kirkland Street

Union, Mississippi 39365

Phone: 601-774-8233 Fax: 601-774-5177

Hilltop MS Healthcare Properties, Macon, Mississippi 39341

Licensee

Dewanda S. Page, Administrator

Proprietary

Medicaid/Medicare

Capacity: 60

Neshoba County Nursing Home 1001 Holland Avenue

P.O. Box 648

Philadelphia, Mississippi 39350

Phone: 601-663-1200 Fax: 601-663-1351 Oliver Jolly, Licensee

Medicaid/Medicare Capacity: 160

# Newton County

J. G. Alexander Nursing Center

25112 Highway 15

Union, Mississippi 39365

Phone: 601-774-5065 Fax: 601-774-5535

J. G. Alexander Nursing Center,

Licensee

Stephen Pace, Administrator

Proprietary

Medicaid/Medicare

Capacity: 60

Bedford Care Center of Newton

1009 South Main Street

Phone: 601-683-6601 Fax: 601-683-3081

Bedford Care Center of Newton,

Licensee

Tamella Busby, Administrator

Proprietary

Medicaid/Medicare

Capacity: 120

# Noxubee County

Noxubee County Nursing Home 606 North Jefferson Street

P.O. Box 480

Phone: 662-726-2097

Fax: 6620726-9588

James Gillespie, Licensee

Elizabeth Smith, Administrator

Public Medicaid

### Oktibbeha County

The Carrington Nursing Center 307 Reed Road

P.O. Box 908

Starkville, Mississippi 39759

Phone: 662-323-2202 Fax: 662-323-2414

Carrington LLC, Licensee

Deborah G. White, Administrator

Proprietary

Medicaid/Medicare

Capacity: 60

Starkville Manor Nursing Home

1001 Hospital Road

P.O. Box 1466

Starkville, Mississippi 39759

Phone: 662-323-6360 Fax: 662-323-4413

Starkville Manor Healthcare,

Licensee

Christiana Palmer, Administrator

Proprietary

Medicaid/Medicare Capacity: 119

### Panola County

GoldenLiving Center - Batesville

154 Woodland Road

Batesville, Mississippi 38606

Phone: 662-563-5636 Fax: 662-563-5815

GGNSC Batesville Licensee

James S Williams, Administrator

Proprietary

Medicaid/Medicare

Capacity: 130

Sardis Community Nursing Home

613 East Lee Street

Sardis, Mississippi 38666

Phone: 662-487-2720 Fax: 662-487-0040

Sardis Community Nursing Home, LLC,

Licensee

Brenda D. Riley, Administrator

Non-profit

Medicaid/Medicare

Capacity: 60

# Pearl River County

Covenant Health & Rehab of Picayune

1620 Read Road

Picayune, Mississippi 39466

Phone: 601-798-1811 Fax: 601-798-2362

Covenant Health & Rehab of Picayune,

LP, Licensee

Keri H. Ladner, Administrator

Proprietary

Medicaid/Medicare

Capacity: 120

Pearl River County Nursing Home

305 West Moody Street

P.O. Box 392

Poplarville, Mississippi 39470

Phone: 601-795-4543

Fax: 601-795-9863

Harry S. Garrett, Licensee

D. Scott Alsobrooks, Administrator

Public Medicaid

Capacity: 126

# Perry County

Perry County Hospital Nursing Center

206 Bay Avenue

P.O. Box 1620

Richton, Mississippi 39476

Phone: 601-788-2490

Fax: 601-788-2499

Perry Community Care Center,

Licensee

Victor Robinson, Administrator

Non-Profit

Medicaid/Medicare

Capacity: 60

#### Pike County

Camellia Estates

1714 White Street

McComb, Mississippi 39648

Phone: 601-250-0066

Fax: 601-250-0640

Pike Community Care Center, Licensee

Molly McDonough, Administrator

Proprietary

Courtyard Rehab & Healthcare 501 South Locust Street McComb, Mississippi 39648

Phone: 601-684-8111 Fax: 601-250-4951

McComb Extended Care, Licensee Margaret Heggins, Administrator

Proprietary

Medicaid/Medicare Capacity: 145

McComb Nursing & Rehab Center 415 Marion Avenue

McComb, Mississippi, 39648

Phone: 601-684-8700 Fax: 601-249-2982

McComb Nursing & Rehab Center, LLC, Phone: 662-720-0972

Licensee

Rhonda Smith, Administrator

Proprietary

Medicaid/Medicare Capacity: 140

# Pontotoc County

Graceland Care Center of Pontotoc 278 Eight Street West

P.O. Box 547

Pontotoc, Mississippi 38863

Phone: 662-489-6411 Fax: 662-489-8498 Pontotoc LTC, Licensee

Donna K. Stewart, Administrator

Proprietary

Medicaid/Medicare Capacity: 60

Pontotoc Nursing Home 176 South Main Street

P.O. Box 790

Pontotoc, Mississippi 38863

Phone: 662-488-7640 Fax: 662-488-7675 Bruce Toppin, Licensee Fred B. Hood, Administrator

Non-Profit

Medicaid/Medicare Capacity: 44

Sunshine Rest Home 1677 Highway 9 North

Pontotoc, Mississippi 38863

Phone: 662-489-1189 Fax: 662-489-6634

Sunshine Health Care, Licensee David Horn, Administrator

Proprietary

Medicaid/Medicare Capacity: 60

# Prentiss County

The Landmark Nursing & Rehab Center

100 Lauren Drive

Booneville, Mississippi 38829

Fax: 662-720-1604

Travis Childers, Licensee Barbara Hester, Administrator

Proprietary Capacity: 80

Longwood Community Living Center

200 Long Street P.O. Box 326

Booneville, Mississippi 38829

Phone: 662-728-6234 Fax: 662-728-6944

CLC of Booneville, Licensee Teresa W. Davis, Administrator

Proprietary Medicaid/Medicare

Capacity: 64

### Quitman County

Quitman County Nursing Home

350 Getwell Drive

Marks, Mississippi 38646

Phone: 662-326-3690 Fax: 662-326-2717

Quitman County Nursing Home,

Licensee

Ronald Warrington, Administrator

Proprietary Medicaid Capacity: 60

# Rankin County

Brandon Court Nursing Home 100 Burhman Road

Brandon, Mississippi 39042

Phone: 601-664-2259 Fax: 601-664-2270

Rankin Community Care Center,

Licensee

Anita C. Davis, Administrator

Proprietary Medicaid/Medicare

Capacity: 100

Brandon Nursing & Rehab Center

355 Crossgates Boulevard Brandon, Mississippi 39042

Phone: 601-825-3192 Fax: 601-825-6398

Brandon Nursing & Rehab Center,

Licensee

Raymond Burgett, Administrator

Proprietary
Medicaid/Medicare
Capacity: 230

Briar Hill Rest Home 1201 Gunter Road

Florence, Mississippi 39073

Phone: 601-939-6371 Fax: 601-939-6228

Briar Hill Rest Home, Licensee Lisha Woodard, Administrator

Proprietary
Medicaid/Medicare
Capacity: 60

Jaquith Nursing Home - Adams Inn

3550 Highway 468 West

P.O. Box 207
Building 31 & 48

Whitfield, Mississippi 39193

Phone: 601-351-8054
Fax: 601-351-8243

James G. Chastain, Licensee

Marc Lewis, Ph.D., Administrator

Public Medicaid Capacity: 133 Jaquith Nursing Home -Jaquith Inn 3550 Highway 468 West

P.O. Box 207
Building 78 & 69

Whitfield, Mississippi 39193

Phone: 601-351-8220 Fax: 601-351-8243

James G. Chastain, Licensee Steve McDonald, Administrator

Non-Profit Medicaid Capacity: 87

Jaquith Nursing Home - Jefferson Inn

3550 Highway 468 West

P.O. Box 207 Building 29 & 33

Whitfield, Mississippi 39193

Phone: 601-351-8081 Fax: 601-351-8158

James G. Chastain, Licensee Doril Sanders, Administrator

Non-Profit Medicaid Capacity: 86

Jaquith Nursing Home - Madison Inn

3550 Highway 468 West

P.O. Box 207
Building 28 & 34

Whitfield, Mississippi 39193

Phone: 601-351-8151 Fax: 601-351-8143

James G. Chastain, Licensee John Keith Grubbs, Administrator

Non-Profit Medicaid Capacity: 85

Jaquith Nursing Home - Monroe Inn

3550 Highway 468 West

P.O. Box 207 Building 40 & 41

Whitfield, Mississippi 39193

Phone: 601-351-8275
Fax: 601-351-8387

James G. Chastain, Licensee Lee Varner, Administrator

Non-Profit Medicaid Capacity: 88 Methodist Specialty Care Center One Layfair Drive, Suite 500 Flowood, Mississippi 39232

Phone: 601-420-7760 Fax: 601-420-7770

Miss. Methodist Hospital Rehab

Center, Licensee

Jan Robertson, Administrator

Non-Profit Medicaid Capacity: 60

Wisteria Gardens 5420 Highway 80 East Pearl, Mississippi 39208

Phone: 601-988-6800 Fax: 601-988-6801

Wisteria Gardens, LLC, Licensee

Jimmy Foster, Administrator

Proprietary

Non-participating

Capacity: 52

# Scott County

S. E. Lackey Convalescent Home

266 First Avenue

Forest, Mississippi 39074

Phone: 601-469-3951 Fax: 601-469-3681

Joseph S. McNulty, III, Licensee

Donna G. Riser, Administrator

Non-Profit

Non-Participating

Capacity: 20

Mississippi Care Center of Morton

96 Old Highway 80 East

Morton, Mississippi 39117

Phone: 601-732-6361 Fax: 601-732-2220

Scott County Long Term Care,

Licensee

Betty J. McCurdy, Administrator

Proprietary

Medicaid/Medicare

Capacity: 120

# Sharkey County

Heritage Manor of Rolling Fork

431 West Race Street

P.O. Box 279

Rolling Fork, Mississippi 39159

Phone: 662-873-6218

Fax: 662-873-6041

Rolling Fork Health Care, Licensee

Eva H. Pickle, Administrator

Non-profit

Medicaid/Medicare

Capacity: 54

### Simpson County

Bedford Care Center of Mendenhall

925 West Mangum Avenue

Mendenhall, Mississippi 39114

Phone: 601-847-1311

Fax: 601-847-0857

Bedford Care Center of Mendenhall,

LLC, Licensee

Carolyn Davis, Administrator

Proprietary

Medicaid/Medicare

Capacity: 60

Hillcrest Nursing Center

1401 First Avenue, N.E.

Magee, Mississippi 39111

Phone: 601-849-0384

Fax: 601-849-9327

Magee Community Care Center,

Licensee

Mark F. Martinolich, Administrator

Proprietary

Medicaid/Medicare

Capacity: 120

### Smith County

Rolling Acres Retirement Center

309 Magnolia Drive

P.O. Box 128

Raleigh, Mississippi 39153

Phone: 601-782-4244

Fax: 601-782-9616

Rolling Acres Retirement Center,

Licensee

Cleta Mullins, Administrator

Proprietary

Medicaid

# Stone County

Azalea Gardens Nursing Center

530 Hall Street

Wiggins, Mississippi 39577

Phone: 601-928-5281
Fax: 601-928-9090
Avonna Cain, Licensee

Brandie Morace, Administrator

Proprietary
Medicaid/Medicare
Capacity: 103

Stone County Nursing & Rehab Center

1436 East Central Avenue Wiggins, Mississippi 39577

Phone: 601-928-1889 Fax: 601-928-2335

Stone County Nursing & Rehab

Center, Licensee

James Williams, Administrator

Proprietary Medicaid/Medicare

Capacity: 59

# Sunflower County

Liberty Health & Rehab of Indianola

401 Highway 82 West

Indianola, Mississippi 38751

Phone: 662-887-2682 Fax: 662-887-2622

Liberty Health & Rehab, Licensee

Marion Danna, Administrator

Proprietary

Medicaid/Medicare

Capacity: 75

Ruleville Nursing & Rehab Center 800 Stansel Drive

P.O. Box 368

Ruleville, Mississippi 38771

Phone: 662-756-4361 Fax: 662-756-2788

Ruleville Nursing & Rehab Center,

Licensee

Tina Alexander, Administrator

Proprietary

Medicaid/Medicare

Capacity: 109

Walter B. Crook Nursing Facility 840 North Oak Avenue

P.O. Box 369

Ruleville, Mississippi 38771

Phone: 662-756-1609
Fax: 662-756-4114
H.T. Miller, Licensee
Bonnie Hatten Thornton,

Administrator

Public

Medicaid/Medicare

Capacity: 60

### Tallahatchie County

Tallahatchie General Hospital

Extended Care Facility

201 South Market Street

P.O. Box 230

Charleston, Mississippi 38921

Phone: 662-647-5535

Fax: 662-647-0180

Tallahatchie General Hospital,

Licensee

Johnnie Darby, Administrator

Public Medicaid

Capacity: 98

# Tate County

Senatobia Convalescent Center

402 Getwell Drive

Senatobia, Mississippi 38668

Phone: 662-562-5664
Fax: 662-562-0054
SCC, Inc., Licensee

Mike Bass, Administrator

Proprietary

Medicaid/Medicare

Capacity: 120

#### Tippah County

Golden Living Center - Ripley

101 Cunningham Street

Ripley, Mississippi 38663

Phone: 662-837-3011

Fax: 662-837-1230

GLC - Ripley, Licensee

D. L. Westbrooke, Administrator

Proprietary

Medicaid/Medicare

Rest Haven Health & Rehabilitation

103 Cunningham Drive

Ripley, Mississippi 38663

Phone: 662-837-3062 Fax: 662-837-1395

Vanguard of Ripley, Licensee Aileen Holt, Administrator

Proprietary

Medicaid/Medicare Capacity: 60

Tippah County Nursing Home 1005 City Avenue North P.O. Box 499

P.O. BOX 499

Ripley, Mississippi 38663

Phone: 662-837-9221
Fax: 662-837-2110
Ray Crawford, Licensee
Paula Tutor, Administrator
Non-Profit

Medicaid/Medicare Capacity: 40

# Tishomingo County

Tishomingo Community Living Center

1410 West Quitman Street

P.O. Box 562

Iuka, Mississippi 38852

Phone: 662-423-3422
Fax: 662-423-5259
CLC of Iuka, Licensee

Mike Bass, Administrator

Proprietary

Medicaid/Medicare

Capacity: 73

Tishomingo Manor 230 Khaki Street

Iuka, Mississippi 38852

Phone: 662-423-9112 Fax: 662-423-9121

Tishomingo Community Care Center,

Licensee

Patricia Holmes, Administrator

Non-Profit

Medicaid/Medicare Capacity: 105

# Tunica County

Tunica Nursing Home 1024 Highway 61 South

Tunica, Mississippi 38676

Phone: 662-363-3164 Fax: 662-363-4191

Tunica Nursing Home, Licensee Barbara Lenard, Administrator

Proprietary
Medicaid
Capacity: 60

### Union County

Graceland Care Center of New Albany

118 South Glenfield Road

New Albany, Mississippi 38652

Phone 662-534-9506 Fax: 662-534-2407

Union LTC, Licensee

Karen L. Clayton, Administrator

Proprietary

Medicaid/Medicare

Capacity: 120

Union County Health & Rehab

1111 Bratton Road

New Albany, Mississippi 38652

Phone: 662-539-0502 Fax: 662-539-0602

Union County Health & Rehab Ctr,

Inc., Licensee

Carolyn Wilson, Adminstrator

Proprietary

Medicare/Medicaid

Capacity: 60

# Walthall County

Billdora Senior Care

314 Enoch Street

Tylertown, Mississippi 39667

Phone: 601-876-2173
Fax: 601-876-6776

Billdora Senior Care, Licensee

Nick Davis, Administrator

Proprietary

Medicaid/Medicare

Golden Living Center - Tylertown 200 Medical Circle

P.O. Box 112

Tylertown, Mississippi 39667

Phone: 601-876-2107 Fax: 601-876-5990

GGNSC Tylertown, Licensee Gayle Bullock, Administrator

Proprietary Medicaid/Medicare Capacity: 60

# Warren County

Covenant Health & Rehab of Vicksburg 2850 Porters Chapel Road Vicksburg, Mississippi 39180 Phone: 601-638-9211 Fax: 601-636-4986 Covenant Health & Rehab of Vicksburg, Licensee Jacob Waldrop, Administrator Proprietary Medicaid/Medicare

Heritage House Nursing Center 3103 Wisconsin Avenue P.O. Box 820485 Vicksburg, Mississippi 39180

Phone: 601-638-1514 Fax: 601-638-8738

Capacity: 120

Community Care Center of Vicksburg, Licensee

Joyce Hubbard, Administrator

Proprietary Medicaid/Medicare Capacity: 60

Shady Lawn Nursing Home 60 Shady Lawn Place Vicksburg, Mississippi 39180

Phone: 601-636-1448 Fax: 601-636-8811

Shady Lawn Nursing Center, Licensee

Kathy Bryant, Administrator

Proprietary Medicaid/Medicare Capacity: 100

Vicksburg Convalescent Home 1708 Cherry Street Vicksburg, Mississippi 39180 Phone: 601-638-3632 Fax: 601-638-3998 Vicksburg Convalescent Home, Licensee Amy U. Brown, Administrator

Proprietary

Medicaid/Medicare Capacity: 100

### Washington County

Arbor Walk Healthcare Center 570 North Solomon Street Greenville, Mississippi 38701 Phone: 662-335-5863 Fax: 662-335-5874 Magnolia Healthcare, Inc, Licensee John Alan McDaniel, Administrator Non-profit Medicaid/Medicare Capacity: 60

Legacy Manor Nursing & Rehab Center 1935 North Theobald Street Extended Greenville, Mississippi 38703 Phone: 662-334-4501

Fax: 662-335-4989

American Legacy Properties, Licensee Holly Cornett, Administrator

Proprietary Medicaid/Medicare Capacity: 60

Mississippi Care Center of Greenville

1221 East Union Street

Greenville, Mississippi 38703

Phone: 662-335-5811 Fax: 662-332-2551

Washington County LTC, Inc.,

Licensee

Tessa Cooper, Administrator

Proprietary

Medicaid/Medicare Capacity: 116

River Heights Healthcare Center

402 Arnold Avenue

Greenville, Mississippi 38701

Phone: 662-332-0318 Fax: 662-335-7892

Magnolia Healthcare, Licensee
Diane Kelly, Administrator

Non-Profit

Medicaid/Medicare Capacity: 60

Washington Care Center 1920 Lisa Drive Ext.

Greenville, Mississippi 38703

Phone: 662-335-2897 Fax: 662-335-2130

Mid Delta Properties, Licensee Chuck Sinclair, Administrator

Proprietary Capacity: 60

# Wayne County

Pine View Health Care Center

1304 Walnut Street

Waynesboro, Mississippi 39367

Phone: 601-735-9025
Fax: 601-735-0813
HUD Pineview, Licensee

Joan B. Stanford, Administrator

Proprietary
Medicaid/Medicare

Capacity: 90

# Webster County

Golden Living Center - Eupora

156 E Walnut Avenue

Eupora, Mississippi 39744

Phone: 662-258-8293
Fax: 662-258-2345

GGNSC Eupora, Licensee

Gerald Gary, Administrator

Proprietary

Medicaid/Medicare

Capacity: 119

Webster Health Services

70 Medical Plaza

Eupora, Mississippi 39744

Phone: 662-258-6221 Fax: 662-258-9291

John R. Jones, Licensee &

Administrator

Non-Profit Medicaid

Capacity: 36

# Wilkinson County

Wilkinson County Senior Care 116 South Lafayette Street

P.O. Box 310

Centreville, Mississippi 39631

Phone: 601-645-5253
Fax: 601-645-6389

Winston County Nursing Center, LLC,

Licensee

Beverly Donaldson, Administrator

Proprietary

Medicaid/Medicare
Capacity: 105

#### Winston County

Louisville Healthcare

543 East Main Street

P.O. Box 542

Louisville, Mississippi 39339

Phone: 662-773-8047

Fax: 662-773-2530

Louisville Healthcare, LLC, Licensee

Jeremy Cummins, Administrator

Proprietary

Medicaid/Medicare

Capacity: 60

Winston County Nursing Home

562 East Main Street

Louisville, Mississippi 39339

Phone: 662-773-6211 Fax: 662-773-5185

Roger Mason, Licensee

Lacey J. Vowell, Administrator

Non-profit

Medicaid/Medicare

Capacity: 120

### Yalobusha County

Yalobusha County Nursing Home

630 South Main Street

P.O. Box 728

Water Valley, Mississippi 38965

Phone: 662-473-1411 Fax: 662-473-4922

Gene Standridge, Licensee

Terry Varner, Administrator

Public

Medicaid

# Yazoo County

Martha Coker Greenhouse Homes

2041 Grand Avenue

Yazoo City, Mississippi 39194

Phone: 662-746-4621 Fax: 662-746-5709

Martha Coker Home, Licensee Julie M. Hoffman, Administrator

Non-Profit

Non-Participating

Capacity: 60

Oasis Health & Rehab of Yazoo City

925 Calhoun Avenue

Yazoo City, Mississippi 39194

Phone: 662-746-7770 Fax: 662-746-4185

Oasis Health & Rehab of Yazoo City,

Licensee

Greg Garvin, Administrator

Proprietary

Medicaid/Medicare Capacity: 180

#### Licensed ICF/MRs

### Coahoma County

Delta Manor ICF/MR 701 Highway 322 West

Clarksdale, Mississippi 38614

Phone: 662-627-2212 Fax: 662-627-1727

Thomas D. Scott, Licensee

Ginger Stringer, Administrator Proprietary

Proprietary Medicaid

Capacity: 132

# Harrison County

South Mississippi Regional Center 1170 West Railroad Street

Long Beach, Mississippi 39560

Phone: 228-868-2923 Fax: 228-865-9364

Edwin G. LeGrand, III, Licensee Dorothy R. McEwen, Administrator

Public Medicaid Capacity: 240

### Jones County

Clover Circle ICF/MR Ellisville State School

1101 Highway 11 South

Ellisville, Mississippi 39437 Phone: 601-477-9384, Ext. 294

Fax: 601-477-5694

Edwin G. LeGrand, III, Licensee Kenneth O'Neal, Ph.D., Administrator

Public Medicaid

Capacity: 159

Paul D. Cotton ICF/MR Ellisville State School 1101 Highway 11 South

Ellisville, Mississippi 39437

Phone: 601-477-9384 Fax: 601-477-5694

Edwin G. LeGrand, III, Licensee Cindy Cooley, Administrator

Public Medicaid Capacity: 94

Hillside ICF/MR

Ellisville State School 1101 Highway 11 South

Ellisville, Mississippi 39437

Phone: 601-477-9384
Fax: 601-477-5694

Edwin C. LeGrand, III, Licensee

Eric Caples, Administrator

Public Medicaid

Capacity: 138

Alexander Milne Home for Women

616 East 19<sup>th</sup> Street

Laurel, Mississippi 39440

Phone: 601-399-0700 Fax: 601-399-0603

Alexander Milne Home for Women,

Licensee

Frank D. Lamier, Administrator

Non-Profit Capacity: 45

Pecan Grove ICF/MR

Ellisville State School 1101 Highway 11 South

Ellisville, Mississippi 39437

Phone: 601-477-9384 Fax: 601-477-5694

Edwin C. LeGrand, III, Licensee

Amy Furr, Administrator

Public Medicaid

# Lafayette County

Woodlane ICF/MR

North Mississippi Regional Center

967 Regional Center Drive Oxford, Mississippi 38655

Phone: 662-234-1476 Fax: 662-234-1699

Edwin C. LeGrand, III, Licensee Edith M. Hayles, Administrator

Public Medicaid Capacity: 485

# Lincoln County

Lincoln Residential Center

524 Brookman Drive

Brookhaven, Mississippi 39601

Phone: 601-835-1884

Fax: 601-833-0430

Thomas Scott, Licensee

Charlyn Stafford Beeson,

Administrator

Proprietary Medicaid

Capacity: 140

Mississippi Adolescent Center

760 Brookman Dr. Ext

Brookhaven, Mississippi 39601

Phone: 601-823-5700 Fax: 601-823-5769 Donna Horton, Licensee

Shirley Miller, Administrator

Public Medicaid Capacity: 32

#### Madison County

Canton Manor

1145 East Tisdale Avenue Canton, Mississippi 39046

Phone: 601-859-6712 Fax: 601-859-2355

Thomas D. Scott, Licensee

Albertha Miller, Administrator

Proprietary Medicaid

Capacity: 132

Son Valley

461 Goodloe Road

Canton, Mississippi 39049

Phone: 601-859-2100 Fax: 601-859-2105

Baptist Homes, Licensee

William F. McCormack, Administrator

Non-Profit Medicaid Capacity: 20

# Oktibbeha County

Rolling Hills Development Center

200 Womack Road

Starkville, Mississippi 39759

Phone: 662-323-9183 Fax: 662-323-1089

Thomas D. Scott, Licensee

Patrick Parker, Administrator

Proprietary Medicaid

Capacity: 140

# Rankin County

Hudspeth Regional Center

Highway 475 South

P.O. Box 127-B

Whitfield, Mississippi 39193

Phone: 601-664-6000 Fax: 601-664-6304

Edwin C. LeGrand, III, Licensee

Michael E. Harris, Administrator

Public Medicaid Capacity: 415

# Simpson County

Millcreek, ICF/MR

900 First Avenue, Northeast

Magee, Mississippi 39111

Phone: 601-849-4221

Fax: 601-849-5646

Rehabilitation Centers, Licensee

Margaret F. Stept, Administrator

Proprietary Medicaid

W. L. Jaquith ICF/MR Boswell Regional Center 1049 Highway 149

P.O. Box 128

Magee, Mississippi 39111

Phone: 601-867-5000 Fax: 601-867-5280

Edwin C. LeGrand, III, Licensee Cindy Womack, Administrator

Public Medicaid

# Licensed Psychiatric Residential Facilities

#### DeSoto County

Parkwood Behavioral Health System

8135 Goodman Road

Olive Branch, Mississippi 38654

Phone: 662-895-4900 Fax: 662-895-4403

Parkwood Behavioral Health System,

Licensee

Ethan Permenter, Administrator

Proprietary Medicaid Capacity: 40

# Harrison County

Specialized Treatment Facility

14426 James Bond Road

Gulfport, Mississippi 39503

Phone: 228-328-6000 Fax: 228-328-6035

Anastasia G. Miller, Licensee &

Administrator

Public

Capacity: 48

# Hinds County

Cares Center

402 Wesley Avenue

Jackson, Mississippi 39202

Phone: 601-352-7784
Fax: 601-355-3703

Sherribeth Farmer, Licensee

Arthur Ring, Administrator

Non-profit Capacity: 60

### Lauderdale County

The Crossings

5000 Highway 39 North

Meridian, Mississippi 39301

Phone: 601-483-5452 Fax: 601-581-9944

Alliance Health Center, Licensee

Stacy Rae Andreacchio, Administrator

Public

Capaciaty: 60

#### Pontotoc County

Millcreek of Pontotoc 1814 Highway 15 North

P.O. Box 619

Pontotoc, Mississippi 38863

Phone: 662-488-8878
Fax: 662-488-8767

Joey A. Jacobs, Licensee Ed Hood, Administrator

Proprietary
Medicaid
Capacity: 51

# Simpson County

Millcreek Psychiatric Residential

Treatment Facility

900 First Avenue, Northeast

P.O. Box 1160

Magee, Mississippi 39111

Phone: 601-849-4221
Fax: 601-849-5646
Rehab Centers, Licensee

Margaret F. Stept, Administrator

Proprietary Medicaid Capacity: 57

# Winston County

Diamond Grove Center

2311 Highway 15 South

P.O. Box 848

Louisville, Mississippi 39339

Phone: 601-779-0119
Fax: 601-779-0126

Diamond Grove Center, Licensee

Patrick R. Swoopes, Administrator

Proprietary
Capacity: 30

~151~

#### Licensed Personal Care Homes

#### Adams County

Magnolia House
311 Highland Boulevard
Natchez, Mississippi 39120
Phone: 601-446-5097
Fax: 601-442-5930
Sentry Care, Licensee
Lisa Welsh, Administrator
Proprietary
Capacity: 46

#### Alcorn County

Country Cottage Assisted Living 3002 North Polk Street
Corinth, Mississippi 38834
Phone: 662-287-7811
Fax: 662-287-7765
Wade C. White, Licensee
Sandy Boren, Administrator
Proprietary
Capacity: 29

Dogwood of Corinth
1101 Levee Road
Corinth, Mississippi 38834
Phone: 662-286-7021
Fax: 662-286-7074
DuJuana Frazier Thompson, Licensee
Tamara L. Hartnell, Administrator
Proprietary
Capacity: 40

# Attala County

Atwood Personal Care Home #2
328 Goodman Street
Kosciusko, Mississippi 39090
Phone: 662-289-2547
Fax: 662-289-3334
Atwood Personal Care Home, Inc,
Licensee
Debra F. Atwood, Administrator
Proprietary
Capacity: 30

# Bolivar County

Cleveland Personal Care Community
800 Third Street
Cleveland, Mississippi 38732
Phone: 662-846-6160
Fax: 662-846-6164
Cleveland Personal Care Home
Residential Living, Licensee
Madison Harris, Administrator
Proprietary
Capacity: 95
Assisted Living

Indywood Estate Personal Care Home 216 Ronaldman Road Cleveland, Mississippi 38732 Phone: 662-843-7885 Fax: 662-843-7985 Indywood Estate, Licensee Mary Van Daley, Administrator Proprietary Capacity: 39

Lawson Personal Care Home
407 Old Highway 61
Shaw, Mississippi 38773
Phone: 662-754-3278
Helen F. Lawson, Licensee &
Administrator
Proprietary
Capacity: 13

### Calhoun County

Bruce Community Living Center 176 Highway 9 North P.O. Box 1280
Bruce, Mississippi 38915
Phone: 662-412-5100
Fax: 662-412-5122
CLC of Bruce, Licensee Sharon Boland, Administrator Public Leased Capacity: 20
Assisted Living

#### Chickasaw County

FernBrooke Personal Care Home 127 Country Road 31

Houston, Mississippi 38851

Phone: 662-456-9400 Fax: 662-628-4018

FernBrook Healthcare, LLC, Licensee Michael Cunningham, Administrator

Proprietary Capacity: 18

### Choctaw County

Brooklyn Hall Personal Care Home

23283 Highway 15 South

Mathiston, Mississippi 39752

Phone: 662-263-8001 Fax: 662-263-8002

Lynn McClelland, Licensee &

Administrator Proprietary Capacity: 14

# Claiborne County

Paradise Personal Care Home

20114 Highway 18

Hermanville, Mississippi 39086

Phone: 601-535-2495

Gloria Jean Shoulders, Licensee &

Administrator Proprietary Capacity: 5

### Clarke County

Golden Meadow Specialty Care

4043 Country Road 110

Shubuta, Mississippi 39360

Phone: 601-776-2019 Fax: 601-735-4806

Stan Trigg, Licensee & Administrator

Proprietary

Capacity: 15

Wisteria Manor Personal Care Home

421 CR 280

Shubuta, Mississippi 39360

Phone: 601-776-0426 Fax: 601-776-5711

Rosemary H. Gipson, Licensee &

Administrator

Non-profit Capacity: 30

### Clay County

Waverly Care Home 315 West Broad Street

P.O. Box 797

West Point, Mississippi 39773

Phone: 662-494-0074 Fax: 662-494-7189

Robin B. Foster, Licensee &

Administrator Proprietary Capacity: 21

### Coahoma County

Flowers Glen

1251 Lee Drive

Clarksdale, Mississippi 38614

Phone: 662-627-2222 Fax: 662-627-1703

Methodist Senior Services, Licensee

Mary Wilkinson, Administrator

Non-profit Capacity: 36

# Covington County

Covington Ridge Retirement Personal

Care Home

100 Covington Ridge Place #30

Collins, Mississippi 39428

Phone: 601-765-1100

Fax: 601-765-6133

Kevin Cooksey, Licensee

Melinda Lott, Administrator

Proprietary Capacity: 36

### DeSoto County

Affordable Senior Care

9080 Lacy Drive

Southaven, Mississippi 38671

Phone: 662-253-8905

Sonal Bhakta Patel, Licensee &

Administrator

Proprietary

Hermitage Gardens of Southaven 108 Clarington Drive

Southaven, Mississippi 38671

Phone: 662-349-9043 Fax: 662-349-7053

Five Star Quality Care, Licensee

Laura Hicks, Administrator

Proprietary Capacity: 65

Assisted Living/Alzehimer's

Life Point Village Assisted Living 2782 Starlanding Road East Southaven, Mississippi 38672

Phone: 662-429-7672 Fax: 662-429-1647

LPV Southaven, Licensee

Rebecca Kellick, Administrator

Proprietary Capacity: 101

Olive Grove Terrace 9684 Goodman Road

Olive Branch, Mississippi 38654

Phone: 662-895-7609 Fax: 662-895-3501

Olive Branch Residential, Licensure

Donna Noe, Administrator

Capacity: 94

Silvercreek Senior Living Community

6630 Crumpler Blvd

Olive Branch, Mississippi 38654

Phone: 662-895-8952 Fax: 662-895-8966

Silvercreek Retirement Community,

Licensee

Mike Garrard, Administrator

Proprietary
Capacity: 118

Wesley Meadows Retirement Community

1325 McInqvale Road

P.O. Box 487

Hernando, Mississippi 38632

Phone: 662-429-2070 Fax: 662-429-2496

United Methodist Senior Services of

DeSoto, Licensee

Marsha Brasher, Administrator

Non-Profit
Capacity: 35
Assisted Living

# Forrest County

Country Comfort Personal Care Home

330 Pop Runnels Road Petal, Mississippi 39465

Phone: 601-545-7603 Fax: 601-583-4412

Jo Ann Rushing, Licensee &

Administrator Proprietary Capacity: 15

Emeritus at Forest Park 103 Fox Chase Drive

Hattiesburg, Mississippi 39402

Phone: 601-271-2177

Fax: 601-271-2411

Emeritus Senior Living, Licensee

Tanya Newby, Administrator

Proprietary Capacity: 90 Assisted Living

Emeritus at Pine Meadow 107 Fox Chase Drive

Hattiesburg, Mississippi 39402

Phone: 601-271-8480 Fax: 601-271-2510

Emeritus at Pine Meadow, Licensee

Proprietary Capacity: 56

Assisted Living/ Alzheimer's

Hartford Place Personal Care

705 Hall Avenue

Hattiesburg, Mississippi 39401

Phone: 601-545-8333

Jack C. Cooley, II, Licensee &

Administrator Proprietary Capacity: 20

#### George County

Amelia's Garden

145 Mill Street Ext.

Lucedale, Mississippi 39452

Phone: 601-947-0202

Audrey Smith, RN, Licensee &

Administrator Proprietary Capacity: 15 Eva's Place

258 Vestry Road

Perkinston, Mississippi 39573

Phone: 61-945-5053 Fax: 601-945-5054

Jerry Hill, Licensee & Administrator

Proprietary Capacity: 31

Smith Manor

15255 Highway 613

Lucedale, Mississippi 39452

Phone: 601-947-7796 Fax: 601-947-7228

Amy Bounds, Licensee & Administrator

Proprietary Capacity: 14

Sparrow Hills

4285 Beaver Dam Road

Lucedale, Mississippi 39452

Phone: 601-766-9106 Fax: 601-766-0462

Nancy Hilburn, RN, Licensee Todd Tanner, Administrator

Proprietary Capacity: 26

# Grenada County

Graceland of Grenada

1855 Hill Drive

Grenada, Mississippi 38901

Phone: 662-226-8556 Fax: 662-229-0556

Graceland of Grenada, Licensee

Jody L. Bell, Administrator

Proprietary Capacity: 56

# Hancock County

Dunbar Village Courtyard

725 Dunbar Avenue

Bay St Louis, Mississippi 39520

Phone: 228-466-3099 Fax: 228-466-3994

Dunbar Village Courtyard, Licensee Anne Michelle Daniel, Administrator

Proprietary Capacity: 10 Woodland Village Nursing Center Personal Care Home

5427 Gex Road

Diamondhead, Mississippi 39525

Phone: 228-255-4832 Fax: 228-255-4833

Woodland Village Nursing Center,

Licensee

Mary J. Miner, Administrator

Proprietary Capacity: 2

# Harrison County

Chapman Oaks

210 Roberts Street

Long Beach, Mississippi 39560

Phone: 228-868-7199 Fax: 228-868-9769

Chapman Oaks, Licensee

Brenda Chapman, Administrator

Proprietary Capacity: 15

Emeritus at Biloxi

2120 Enterprise Drive

Biloxi, Mississippi 39531

Phone: 228-388-0946 Fax: 228-388-8951

Emeritus, Licensee

John T. Russell, Administrator

Proprietary Capacity: 105

Assisted Living

Lakeview Nursing Center

16411 Robinson Road

Gulfport, Mississippi 39503

Phone: 228-831-3001 Fax: 228-831-0408 Brian Cain, Licensee

Crisper Stanford, Administrator

Proprietary Capacity: 10

Lemoyne Place Assisted Living

14306 Lemoyne Blvd

Biloxi, Mississippi 39532

Phone: 228-396-1998 Fax: 228-396-2907

Seniors on the Go, Licensee Melinda Smith, Administrator

Proprietary

One Magnolia Place 16391 Robinson Road Gulfport, Mississippi 39503

Phone: 228-832-8400 Fax: 228-832-9493

Brian K. Cain, Licensee

Lisa H. Robinson, Administrator

Proprietary Capacity: 60

Residence at Bay Cove 680 Bay Cove Drive Biloxi, Mississippi 39532

Phone: 228-702-0142
Fax: 228-702-0145
Lori Stewart, Licensee

Nancy McAllister, Administrator

Proprietary Capacity: 142

Seashore Oaks Assisted Living 1450 B Beach Blvd

Biloxi, Mississippi 39530

Phone: 228-207-5225 Fax: 228-207-0349

Seashore Oaks Assisted Living,

Licensee

Shannon Spooner, Administrator

Proprietary Capacity: 42

The Cove at Seashore Highlands
12170 Highland Way

Gulfport, Mississippi 39503

Phone: 228-831-7000 Fax: 228-831-7099

Seashore Campgrounds Retirement

Home, Licensee

Beth Joachim, Administrator

Non-profit Capacity: 65

#### Hinds County

Alpha & Omega Personal Care Home 131 South Prentiss Street

Jackson, Mississippi 39203 Phone: 601-354-0783

Arthur Brown, Licensee & Administrator

Non-Profit Capacity: 13

Autumn Light Personal Care Home

1458 Moncure Marble Road Terry, Mississippi 39170

Phone: 601-878-9684

Jerome Talbert, Licensee

Edna Poe, Administrator

Proprietary
Capacity: 23

Eldercare Personal Care Home

232 Moss Avenue

Jackson, Mississippi 39209

Phone: 601-969-2273

Donyale Robbins, Licensee &

Administrator

Non-Profit Capacity: 11

Emeritus at Trace Pointe 501 East Northside Drive Clinton, Mississippi 39056

Phone: 601-926-1224
Fax: 601-926-2070

Emeritus at Trace Pointe, Licensee Gary L. Fraiser, Administrator

Proprietary
Capacity: 108

Erie Street Personal Care Home

606 Erie Street

Jackson, Mississippi 39203

Phone: 601-354-9186

Teresa Warner, Licensee &

Administrator Non-Profit

Capacity: 11

Fondern Assisted Living 4500 North State Street

Jackson, Mississippi 39206

Phone: 601-987-5583

Cammie E. Kitchens, Licensee &

Administrator Non-profit

Capacity: 18

Genesis Personal Care Home 2227 Old Vicksburg Road Clinton, Mississippi 39056

Phone: 601-925-0095

Zebbie Williams, Licensee &

Administrator

Proprietary Capacity: 19 Harmony Court Assisted Living
5411 I-55 North
Jackson, Mississippi 39206
Phone: 769-51-2098
Harmony Court Assisted Living,
Licensee
Angelia L. Wright, Administrator
Proprietary
Capacity: 105

928 Hunt Street
Jackson, Mississippi 39203
Phone: 769-257-6300
Fax: 484-401-3257
Faith Hadley, Licensee &
Administrator
Proprietary
Capacity: 15

House of Faith

Love & Gracious Personal Care Home
1625 Westhaven Blvd.
Jackson, Mississippi 39209
Phone: 601-487-8875
Fax: 601-708-4016
Dora Hair-Jones, Licensee
Kenya R. McMullin, Administrator
Proprietary
Capacity: 11

McAllister's Personal Care Home
425 Earle Street
Jackson, Mississippi 39207
Phone: 601-354-0783
Arthur Brown, Licensee &
Administrator
Non-Profit
Capacity: 11

Mississippi Cares Residential Home
432 Clifton Street
Jackson, Mississippi 39203
Phone: 601-948-8923
Alisa Q. Brown, Licensee
Robin M. Ward, Administrator
Proprietary
Capacity: 24

North Grove Assisted Living
641 Flag Chapel Road
Jackson, Mississippi 39209
Phone: 601-922-2008
Fax: 601-922-2718
North Grove Assisted Living,
Licensee
Audrey B. Wiley, Administrator
Non-Profit
Capacity: 34

Parker's Personal Care Home 532 Earle Street Jackson, Mississippi 39203 Phone: 601-355-2030 Ruby T. Parker, Licensee & Administrator Non-Profit Capacity: 16

Riggs Manor Retirement Community
2300 Seven Springs Road
Raymond, Mississippi 39154
Phone: 601-857-5011
Fax: 601-855-8455
Methodist Senior Services, Licensee
Patricia Weaver, Administrator
Non-Profit
Capacity: 56
Assisted Living

St. David's Personal Care Home 714 Rose Street
Jackson, Mississippi 39203
Phone: 601-354-0690
Fax: 601-35400695
Joyce Morgan, Licensee & Administrator
Non-Profit
Capacity: 8

Shanell's Assisted Living
4022 California Avenue
Jackson, Mississippi 39213
Phone: 601-362-4549
Carnell Kitchens, Licensee &
Administrator
Public
Capacity: 15

Silas Personal Care Home
532 Burns Street
Jackson, Mississippi 39203
Phone: 601-960-7426
Robert Silas, Licensee
Glenda A. Dillon, Administrator
Non-profit

Sincere Home Care
5911 Holmes Court
Jackson, Mississippi 39212
Phone: 601-321-9653
Deborah D. Wright, Licensee &
Administrator
Proprietary
Capacity: 14

# Holmes County

Capacity: 16

Miss Bernice's Personal Care Home 50 Patton Place Lexington, Mississippi 39095 Phone: 662-834-3344 Fax: 662-834-3314 Zelpha M. Whatley, Licensee & Administrator Non-Profit Capacity: 16

#### Itawamba County

Countrywood Manor

Charleston Place 804 South Adams Street P.O. Drawer 127 Fulton, Mississippi 38843 Phone: 662-862-2465 Fax: 662-862-5170 Charleston Place, Licensee Lori D. Hughes, Administrator Proprietary Capacity: 44

145 Watson Drive
Mantachie, Mississippi 38855
Phone: 662-282-7808
Fax: 662-282-7738
Ken Long, Licensee
Rachael Leathers, Administrator
Proprietary
Capacity: 46

Dogwood of Fulton
201 West Pierce Town Road
Fulton, Mississippi 38843
Phone: 662-862-6120
Fax: 662-862-6146
Jack Bobo, Licensee
Suzanne Sheffield, Administrator
Proprietary
Capacity: 36

Phillips Personal Care Home 1207 Sandlin Road Fulton, Mississippi 38843 Phone: 662-862-2665 Dwight Phillips, Licensee Edna Phillips, Administrator Proprietary Capacity: 14

#### Jackson County

The Gardens
1260 Ocean Springs Road
Ocean Springs, Mississippi 39564
Phone: 228-818-0650
Fax: 228-818-4856
Steven Carter, Licensee
Erin Hollis, Administrator
Proprietary
Capacity: 72

Settler's Pointe
13625 Wilfred Seymour Road
Ocean Springs, Mississippi 39565
Phone: 228-872-1746
Fax: 228-762-4498
Haidee Oppie Sheffield, Licensee
Proprietary
Capacity: 10

# Jasper County

Summerland Manor
12 Summerland Road
Bay Springs, Mississippi 39422
Phone: 601-794-2130
Fax: 601-764-3121
James Knotts, Licensee
Kenneth Posey, Administrator
Public
Capacity: 48

# Jones County

ComfortCare Assisted Living Facility

1100 West Drive

Laurel, Mississippi 39440

Phone: 601-422-0022 Fax: 601-428-7138

South Central Regional Med Ctr,

Licensee

Heather Gilbert, Administrator

Public

Capacity: 12

Cottonwood Manor 3147 Old Amy Road

Laurel, Mississippi 39443

Phone: 601-425-0095
Fax: 601-425-9902
Robert Hall, Licensee & Administrator

Proprietary
Capacity: 24

Extra Care
354 Trace Road

Laurel, Mississippi 39440

Phone: 601-425-5599

Yvonne J. Clark, Licensee Shelia Yaegel, Administrator

Proprietary Capacity: 10

Lynnwood Senior Care

12 Victory Road

Laurel, Mississippi 39443

Phone: 601-342-2502 Fax: 601-651-6148

Nila Conn, Licensee & Administrator

Proprietary Capacity: 12

Magnolia Gardens Assisted Living of

Ellisville

303 East Ivy Street

Ellisville, Mississippi 39437

Phone: 601-477-9041 Fax: 601-477-9004

Deborah Darlene Steverson, Licensee

& Administrator

Proprietary Capacity: 20

Magnolia Gardens Assisted Living of Laurel

945 West Drive

Laurel, Mississippi 39440

Phone: 601-518-0597
Fax: 601-477-9041

Deborah Darlene Steverson, Licensee

Barbara Delk, Administrator

Proprietary Capacity: 56

Northview Villa Personal Care

625 Northview Drive

Laurel, Mississippi 39440

Phone: 601-426-6488 Fax: 601-426-2644

R. G. Hancock, Licensee

Barbara R. Hancock, Administrator

Proprietary Capacity: 54

# Lafayette County

Emenitus at Oxford 100 Azalea Drive

Oxford, Mississippi 38655

Phone: 662-234-9600 Fax: 662-234-9670 Emeritus Corp, Licensee

Sandra Enfinger, Administrator

Proprietary Capacity: 90

Hermitage Gardens of Oxford

1488 Belk Blvd.

Oxford, Mississippi 38655

Phone: 662-234-8244
Fax: 662-236-3043

Five Star Quality Care-MS, LLC,

Licensee

Kerri A. Harrison, Administrator

Proprietary Capacity: 55

Assisted Living/Alzheimer's

#### Lamar County

Alden Pointe Assisted Living

2 Courtland Drive

Hattiesburg, Mississippi 39402

Phone: 601-296-9711 Fax; 601-296-9152

David Schonberg, Licensee

Kathy McPhail, Administrator Proprietary

Magnolia Place 4901 Highway 589

Sumrall, Mississippi 39482

Phone: 601-758-0600 Fax: 601-765-6133

Kevin Cooksey, Licensee Melinda Lott, Administrator

Proprietary Capacity: 18

Provision Living at Hattiesburg

217 Methodist Blvd

Hattiesburg, Mississippi 39402

Phone: 601-329-2030 Fax: 601-268-6979

Provision Living at Hattiesburg,

Licensee

Dennis Barnett, Administrator

Proprietary Capacity: 100

# Lauderdale County

Aldersgate Personal Care Home 6600 Poplar Springs Drive Meridian, Mississippi 39305

Phone: 601-485-9484 Fax: 601-485-6638

Aldersgate Personal Care, Licensee Lawona Broadfoot, Administrator

Non-Profit Capacity: 58

Bee Hive Homes of Marion

5750 Dale Drive

Marion, Mississippi 39342

Phone: 601-482-8800 Fax: 601-482-8804

John Maxwell, Sr., Licensee Stephanie Denham, Administrator

Public

Capacity: 16

Emeritus at Silverleaf Manor

4555 35<sup>th</sup> Avenue

Meridian, Mississippi 39305

Phone: 601-483-4566 Fax: 601-483-1447

Emeritus Corp, Licensee

Dee Dee Crane, RN, Administrator

Proprietary Capacity: 110 Assisted Living Fisher Care 5207 Fisher Road

Meridian, Mississippi 39305

Phone: 601-693-9619

Fisher Care, LLC, Licensee Dwayne Fisher, Administrator

Proprietary Capacity: 8

Magnolia Home 1900 24<sup>th</sup> Avenue

Meridian, Mississippi 39307

Phone: 601-938-2435 Fax: 601-453-5207

Magnolia House, Licensee

Shelia D. Powe, Administrator

Proprietary Capacity: 14

McCoy Personal Care Home 919 35th Avenue

Meridian, Mississippi 39301

Phone: 601-693-4104

Mary Cleo McCoy, Licensee &

Administrator Non-Profit

Capacity: 15

# Lawrence County

Heritage Manor Personal Care Home

2051 Ferguson Mill Road

Silver Creek, Mississippi 39663

Phone: 601-886-7830 Fax: 601-886-9990

Carrol Ann Hudspeth, Licensee &

Administrator Proprietary Capacity: 12

### Leake County

Bee Hive Homes of Carthage

704 Highway 16 East

Carthage, Mississippi 39051

Phone: 601-267-8222

John M. Mayfield, Licensee Jana Tanton, Administrator

Proprietary Capacity: 16

# Lee County

Avonlea Assisted Living & Retirement Community

2429 Lawndale Drive

Tupelo, Mississippi 38801

Phone: 662-840-6163 Fax: 662-840-5147

William Filippone, Licensee Angie Pettigo, Administrator

Proprietary Capacity: 72

Magnolia Manor at Tupelo

1514 CR 41

Tupelo, Mississippi 38801

Phone: 662-842-6776 Fax - 662-842-6512 Jack Bobo, Licensee Debra Haynes, Administrator

Proprietary Capacity: 122

Mitchell Center Personal Care Home

2800 West Main Street

P.O. Box 1567

Tupelo, Mississippi 38802

Phone: 662-844-1441 Fax: 662-841-9516

Methodist Senior Services of Tupelo,

Jerry South, Administrator

Non-Profit Capacity: 60

Riverbirch Residence

2554 Main Street

P.O. Box 159

Plantersville, Mississippi 38862

Phone: 662-844-3451 Fax: 662-844-3450

Riverbirch Residence, Licensee Robert J. Lemmons, Administrator

Properitary Capacity: 30 Assisted Living

Rosewood Personal Care Home

2441 McCullough Blvd.

Belden, Mississippi 38826

Phone: 662-844-5856 Fax: 662-844-5323

Marilyn B. Hicks, Licensee &

Administrator Proprietary Capacity: 75

Assisted Living

Saltillo Assisted Living

200 Knight Drive

Saltillo, Mississippi 38866

Phone: 662-869-7009 Fax: 662-869-7891

Art Webster, Licensee Jessica Arnold, Administrator

Public

Capacity: 63

Samaritan Garden Personal Care Home

2603 South Gloster Street Tupelo, Mississippi 38801

Phone: 662-566-9974 Fax: 662-566-9921

George R. Pulliam, Licensee Lisa Pulliam, Administrator

Proprietary Capacity: 32 Assisted Living

Leflore County

Country Meadow Personal Care Home

4100 CR 164

Greenwood, Mississippi 38930

Phone: 662-453-4533 Fax: 662-453-4534

Danny F. Edwards, Licensee &

Administrator Proprietary Capacity: 8

Indywood Glen Personal Care

1416 Erie Street

Greenwood, Mississippi 38930

Phone: 662-455-3878 Fax: 662-455-6171 Indywood Glen, Licensee Sharon Harvey, Administrator Proprietary Capacity: 62

Lincoln County

Haven Hall Healthcare Center

101 Mills Street

Brookhaven, Mississippi 39601

Phone: 601-833-5608 Fax: 601-833-5285

Magnolia Healthcare, Licensee Jeffery Phillips, Administrator

Proprietary

### Lowndes County

The Arrington 234 Windsor Blvd.

Columbus, Mississippi 39702

Phone: 662-241-0001 Fax: 662-241-0091

Arrington LLC, Licensee

Kenneth A. Phillips, Administrator

Proprietary Capacity: 70

Collegeview Personal Care Home

1323 College Street

Columbus, Mississippi 39701

Phone: 662-327-9463 Fax: 662-327-1419

Carolyn P. Reed, Licensee &

Administrator Proprietary Capacity: 6

New Horizon Residential Living

Facility 200 Molly Lane P.O. Box 5046

Columbus, Mississippi 39702

Phone: 662-328-8880 Fax; 662-327-3642 Shellie Holmes, Licensee &

Administrator Proprietary Capacity: 12

Trinity Personal Care Center

250 Airline Road

Columbus, Mississippi 39702

Phone: 662-327-6795 Fax: 662-327-3039

Methodist Senior Services of Golden

Triangle, Licensee

Stanley C. Maynard, Administrator

Non-Profit Capacity: 62

# Madison County

The Blake at Township 608 Steed Road, Suite A Ridgeland, Mississippi 39157

Phone: 601-500-7955

Fax: 601-607-1298

SHI township, Licensee Stephen Brown, Administrator

Proprietary Capacity: 115 Emeritus at Ridgeland Point

410 Orchard Park

Ridgeland, Mississippi 39157

Phone: 601-957-0727 Fax: 601-957-0756 Emeritus, Licensee

Lee Ann Harvey, Administrator

Proprietary Capacity: 100

Old Ladies Home

7521 Old Canton Road

Madison, Mississippi 39110

Phone: 601-856-1085 Fax: 601-856-1270

Jane Roper, Licensee

J. Anne Thompson, Administrator

Non-Profit Capacity: 20

The Orchard Personal Care Home

600 South Pear Orchard Road Ridgeland, Mississippi 39157

Phone: 601-856-2205 Fax: 601-856-8905

The Orchard, Ltd., Licensee

Sharon Sullivan, Administrator

Proprietary Capacity: 61

St. Catherine's Village/Campbell

Cove

200 Dominican Drive

Madison, Mississippi 39110

Phone: 601-856-0114 Fax: 601-856-0118

Claude W. Harbarger, Licensee Mary Margaret Judy, Administrator

Non-Profit

Capacity: 36

Assisted Living/Alzehimer

St. Catherine's Village/Marian Hall

200 Dominican Drive

Madison, Mississippi 39110

Phone: 601-856-0100 Fax: 601-856-0109

Claude W. Harbarger, Licensee Mary Margaret Judy, Administrator

Non-profit Capacity: 60

Assisted Living

Seasons Assisted Living 1421-A East Peace Street

P.O. Box 488

Canton, Mississippi 39046

Phone: 601-855-5760 Fax: 601-855-5781

Madison County Nursing Home Board of

Trustees, Licensee

Daniel Logan, Administrator

Non-profit Capacity: 10

Willard F. Bond Home 7521 Old Canton Road Madison, Mississippi 39110

Phone: 601-856-8041
William Cook, Sr, MD, Licensee
Lucille Nichols, Administrator

Non-profit Capacity: 40

# Marion County

The Grove Personal Care Home 11 Pecan Drive

Columbia, Mississippi 39429

Phone: 601-736-4747 Fax: 601-736-4073

2<sup>nd</sup> Generation Healthcare, Licensee Michael Bradshaw, Administrator

Capacity: 8

Haven House

1448 North Main Street Columbia, Mississippi 39429

Phone: 601-736-8143 Fax: 601-736-4809

Pine Belt Mental Health Resources,

Licensee

Patricia Badon, Administrator

Non-profit Capacity: 14

# Marshall County

Christopher's Personal Care Home 885 Highway 178 East

Holly Springs, Mississippi 38635

Phone: 662-551-1122 Fax: 662-551-1635

Gail M. Houck, Licensee &

Administrator Proprietary Capacity: 46

Assisted Living/Alzheimer's

# Monroe County

Garden Suites Assisted Living 400 South Chestnut Street P.O. Box 747

Aberdeen, Mississippi 39730

Phone: 662-319-2051 Fax: 662-319-2125

Steven M Fontaine, Licensee John Tompkins, Administrator

Non-Profit Capacity: 22

Oak Tree Manor

60139 Cotton Gin Port Road Amory, Mississippi 38821

Phone: 662-256-8406 Fax: 662-256-8883 Ken Long, Licensee

Tersa Childers, Administrator

Proprietary
Capacity: 51
Assisted Living

Pressicare

20434 Old Houston Road Aberdeen, Mississippi 39730

Phone: 662-369-0070 Fax: 662-369-1727

China Danette Johnson, Licensee &

Administrator Proprietary Capacity: 10

#### Neshoba County

Atwood Personal Care Home 101 Pilot Street

Philadelphia, Mississippi 39350

Phone: 601-656-7394
Fax: 601-656-7396
Mark Atwood, Licensee & Administrator

Proprietary Capacity 34

Bee Hive Homes of Philadelphia

708 Columbus Avenue

Philadelphia, Mississippi 39350

Phone: 601-656-0220

John M. Mayfield, Licensee Melissa Oswalt, Administrator

Proprietary
Capacity: 15

#### Newton County

Bee Hive Homes of Newton 601 South Main Street Newton, Mississippi 39345

Phone: 601-683-0000 Fax: 601-683-6166

John M. Mayfield, Licensee Betty McGee, Administrator

Proprietary Capacity: 12

River Birch Estate Assisted Living

606 East Jackson Road Union, Mississippi 39365 Phone: 601-774-9149

Fax: 601-774-9151

Alisa Burkes, Licensee &

Administrator Proprietary Capacity: 27

Woodland Court Personal Care

260 Northside Drive

Newton, Mississippi 39345

Phone: 601-683-2330 Fax: 601-683-3043

Woodland Court, Licensee

Jimmie Rawson, Administrator

Proprietary Capacity: 41

#### Noxubee County

Elderly Care Center 496 Magnolia Drive

Macon, Mississippi 39341

Phone: 662-726-2630 Fax: 662-726-2229

Carol Pruitt, Licensee &

Administrator Proprietary Capacity: 15

Oakwood Manor

218 Oakwood Drive

P.O. Box 325

Brooksville, Mississippi 39739

Phone: 662-738-4866 Fax: 662-738-4966

Joe D. Johnson, Licensee

Harvey D. Nickel, Administrator

Non-Profit Capacity: 18 Assisted Living

### Oktibbeha County

Montgomery Gardens Senior Living

4348 Old Highway 12 West

Starkville, Mississippi 39759

Phone: 662-323-4663 Fax: 662-323-5001

William Bell Montgomery, Licensee

Michelle Leigh Fulgham,

Administrator Proprietary Capacity: 36

Vickers Personal Care Home 114 North Montgomery Street

Starkville, Mississippi 39759

Phone: 662-323-4617 Fax: 662-323-7483

Dawn Vickers, RN, Licensee &

Administrator Proprietary Capacity: 18

# Panola County

Fairfield of Batesville

640 Keating Road

P.O. Box 1632

Batesville, Mississippi 38606

Phone: 662-563-2345 Fax: 662-563-5678

Providence Assisted Living, Licensee Patricia R. Gunter, Administrator

Proprietary Capacity: 54 Assisted Living

### Pearl River County

Blueberry Hills Personal Care Home

1005 South Shivers Street

Poplarville, Mississippi 39470

Phone: 601-403-8177 Fax: 601-795-8029

Brad Greer, Licensee & Administrator

Proprietary Capacity: 9

In Loving Arms

83 White Chapel Road

Carriere, Mississippi 39426

Phone: 601-798-4440

Fax: 601-798-4474

Marvene Augustus, Licensee Jo Ann Augustus, Administrator

Proprietary Capacity: 15 New Country Living Personal Care
Home

258 George Ford Road

Carriere, Mississippi 39426

Phone: 601-798-5673

Marion Fletcher, Licensee &

Administrator Proprietary Capacity: 14

Our Place Personal Care Home 27 Alsobrooks Road

Picayune, Mississippi 39466

Phone: 601-799-3303

Patricia A. Carnes, Licensee &

Administrator Proprietary

Capacity: 12

Timeless Grace Assisted Living

424 Jake Smith Road

Carriere, Mississippi 39426

Phone: 601-799-1600 Fax: 601-799-2689

Timeless Grace Assisted Living,

Licensee

Pam Booda, Administrator

Proprietary Capacity: 15

# Perry County

Community Development Assisted Living

109 Elm Avenue

Richton, Mississippi 39476

Phone: 601-788-5799 Fax: 601-788-6702

Community Residential Home, Licensee

Oma Hibbler, Adminstrator

Non-profit Capacity: 13

Community Development Assisted

Living II

200 North Front Street Richton, Mississippi 39476

Phone: 601-788-2599 Fax: 601-788-6702

Community Development Assisted

Living, Licensee

Oma Hibbler, Administrator

Non-profit Capacity: 17

Community Development Assisted Living

116 Front Street

Richton, Mississippi 39476

Phone: 601-788-2834 Fax: 601-788-6702

Community Development Assisted

Living, Licensee

Oma Hibbler, Administrator

Non-profit Capacity: 12

Friend's Personal Care Home 367 Corinth Church Road

Petal, Mississippi 39465 Phone: 601-545-9545

Fax: 601-545-7877

Robert Lee Friend, Licensee &

Administrator

Non-Profit Capacity: 12

# Pike County

Aston Court Retirement Community

222 Aston Avenue

McComb, Mississippi 39648

Phone: 601-249-0023
Fax: 601-249-3106

Aston Court Retirement Community,

Licensee

Staci Ann Lock Hamilton,

Administrator

Proprietary Capacity: 50

Camellia Estates Assisted Living

1714 White Street

McComb, Mississippi 39648

Phone: 601-250-0066 Fax: 601-250-0640

Pike Community Care Center, Licensee

Molly McDonough, Administrator

Proprietary Capacity: 48

#### Pontotoc County

Church Street Manor 36 Elm Lane P.O. Box 249 Ecru, Mississippi 38841 Phone 662-489-6462 Fax: 662-489-6491 Kenneth Long, Licensee Shelia D. Brady, Administrator Proprietary Capacity: 40

# Prentiss County

The Landmark Community Personal Care Home

701 West Church Street Booneville, Mississippi 38829

Phone: 662-728-3539 Fax: 662-728-3508

Travis W. Childers, Licensee Tami Childers, Administrator

Proprietary Capacity: 40

Booneville Assisted Living 1101 West Chambers Drive Booneville, Mississippi 38829

Phone: 662-720-9593 Fax: 662-720-9594

Booneville Assisted Living, Licensee Peach Tree Village Assisted Living

Jimmy C. Hicks, Administrator

Proprietary Capacity: 36

# Rankin County

Brandon Court Personal Care Home 100 Burnham Road

Brandon, Mississippi 39042

Phone: 601-664-2259 Fax: 601-664-2270

Rankin Community Care Center,

Licensee

Anita Davis, Administrator

Proprietary Capacity: 6 Assisted Living The Blake at Flowood 350 Town Center Way, Suite A

Flowood, Mississippi 39232

Phone: 769-251-2500 Fax: 601-510-2287

The Blake at Flowood, Licensee Scott Stanford, Administrator

Proprietary Capacity: 60

Briar Hill Rest Home 1201 Gunter Road

Florence, Mississippi 39073

Phone: 601-939-6371 Fax: 601-939-6228

Briar Hill Rest Home, Licensee Linda Woodard, Administrator

Proprietary Capacity: 2

Emeritus at Heritage House 140 Castlewoods Blvd.

Brandon, Mississippi 39047

Phone: 601-919-1208 Fax: 601-919-1174 Emeritus, Licensee Mike Lalo, Administrator

Proprietary Capacity: 110

Assisted Living/Alzheimers

6100 Old Brandon Road

Brandon, Mississippi 39042

Phone: 601-933-1100 Fax: 601-933-1113 SentryCare, Licensee Mary Kim Smith, Administrator Proprietary Capacity: 71

Villa South Assisted Living 271 College Street

Florence, Mississippi 39073

Phone: 601-845-1888 Fax: 601-845-2448

Villa South Assisted Living,

Licensee

Linda E. Bridges, Administrator

Proprietary Capacity: 50 Wisteria Gardens 5420 Highway 80 E

Pearl, Mississippi 39208

Phone: 601-988-6800 Fax: 601-988-6801

Wisteria Gardens, LLC, Licensee Jimmy Foster, Administrator

Proprietary Capacity: 6

# Scott County

Magnolia Manor 410 East First Street Forest, Mississippi 39074

Phone: 601-732-8473 Fax: 601-732-8037

Magnolia Manor, Licensee Robert Hall, Administrator

Proprietary
Capacity: 15

# Simpson County

Bryant's Residential Care Facility

1310 Highway 541 South

P.O. Box 972

Magee, Mississippi 39111

Phone: 601-849-2615 Fax: 601-849-4733

Yvonne Bryant, Licensee &

Administrator Proprietary Capacity: 21

Chateau Jorja 219 Bass Road

Florence, Mississippi 39073

Phone: 601-845-6519
Fax: 601-845-8585

Ruth Christine Howard, Licensee &

Administrator Proprietary Capacity: 15 Assisted Living

Christopher's Court

219 Bass Road

Florence, Mississippi 39073

Phone: 601-845-5619

Ruth Christine Howard, Licensee &

Administrator Proprietary Capacity: 15 Lakeview Place

1116 Frances Avenue NW Magee, Mississippi 39111

Phone: 601-849-1920 Fax: 601-849-1950

C. Faith Kennedy, Licensee &

Administrator Proprietary Capacity: 15

### Stone County

Stone County Nursing & Rehab Center 1436 East Central Avenue

Wiggins, Mississippi 39577

Phone: 601-928-1889 Fax: 601-928-2335

Stone County Nursing & Rehab Center,

Licensee

James Williams, Administrator

Proprietary Capacity: 1

# Sunflower County

Indywood Personal Care Home

541 Dorsett Drive

Indianola, Mississippi 38751

Phone: 662-887-3005 Fax: 662-887-7084 Indywood, Licensee

Angelia Byrd, Administrator

Proprietary Capacity: 29 Assisted Living

Ruleville Nursing & Rehab Center

800 Stansel Drive

P.O. Box 368

Ruleville, Mississippi 38771

Phone: 662-756-4361 Fax: 662-756-2788

Ruleville Nursing & Rehab Center,

Licensee

Tina Alexander, Administrator

Proprietary
Capacity: 11
Assisted Living

Shirley's Personal Care Home 1000 B.B. King Drive Indianola, Mississippi 38751 Phone: 662-887-3000 Fax: 662-887-3055 Shirley Monroe, Licensee & Administrator Proprietary Capacity: 12

### Tate County

Buckman Enrichment Home 102 Enrichment Cove Senatobia, Mississippi 38668 Phone: 662-366-6945 Fax: 662562-6171 Parke Pepper, Licensee Tricia Melvin, Administrator Non-profit Capacity: 20

Providence PCC of Senatobia 700 Moore's Crossing Senatobia, Mississippi 38668 Phone: 662-562-9229 Fax: 662-562-9202 Providence of Senatobia, Licensee

Capacity: 70

# Tishomingo County

Carrington House 1670 Whitehouse Road Iuka, Mississippi 38852 Phone: 662-423-3307 Fax: 662-423-3308 Rebecca Cummings, Licensee Lauren Stacy, Administrator Proprietary Capacity: 25

Southern Magnolia Estates I 1308 North Pearl Street Iuka, Mississippi 38852 Phone: 662-424-0023 Fax: 662-424-0199 F. G. Jack Bobo, Licensee Carolyn Busby, Administrator Proprietary Capacity: 37

Southern Magnolia Estates, II 1308 North Pearl Street Iuka, Mississippi 38852 Phone: 662-424-0023 Fax: 662-424-0199 F. G. Jack Bobo, Licensee Carolyn Busby, Administrator Proprietary Capacity: 18

Southern Magnolia Estates II Belmont Golden 267 Front Street/Highway 366 Golden, Mississippi 38847 Phone: 662-454-0544 Fax: 662-454-0576 Trev Clark, RN, Licensee Sherry Buckles, Administrator Proprietary Capacity: 37

# Union County

Dogwood Plantation of New Albany 250 Fairfield Drive New Albany, Mississippi 38652 Phone: 662-534-7331 Fax: 662-534-7335 Providence of Senatobia, Licensee Fax: 662-534-7335
Candice B. Sorrells, Administrator F. G. Jack Bobo, Licensee Michelle Walker, Administrator Proprietary Capacity: 24

> Magnolia Place of New Albany 1515 Munsford Drive New Albany, Mississippi 38652 Phone: 662-534-0046 Fax: 662-534-0393 F. G. Jack Bobo, Licensee Pan Denham, Administrator Proprietary Capacity: 40

Sunshine Inn Assisted Living Home 1645 Highway 178 P.O. Box 378 Myrtle, Mississippi 38650 Phone: 662-988-3959 Fax: 662-988-3989 Vicki M. Smith, Licensee Jeff Galloway, Adminstrator Proprietary Capacity: 20

#### Warren County

Belmont Gardens Personal Care Home 3201 Wisconsin Avenue

P.O. Box 820874

Vicksburg, Mississippi 39180

Phone: 601-636-8006 Fax: 601-636-0953

Private Home Care, Licensee

Kimberly P. Farris, Administrator

Proprietary Capacity: 32

Heritage House Assisted Living

Center

3101 Wisconsin Avenue

P.O. Box 820485

Vicksburg, Mississippi 39180

Phone: 601-638-1514 Fax: 601-638-8738

First Warren Corporation, Licensee

Joyce Hubbard, Administrator

Proprietary Capacity: 41

# Washington County

Destiny Manor

104 Martin Luther King Road Arcola, Mississippi 38722

Phone: 662-827-7500 Phone: 662-827-7500 Clifton Harris, Licensee Maxine Harris, Administrator

Proprietary Capacity: 11

Magnolia Gardens of Greenville 1644 South Colorado Street Greenville, Mississippi 38703

Phone: 662-335-9699 Fax: 662-335-9693

Magnolia Gardens of Greenville,

Licensee

Joe Ann Fava, Administrator

Proprietary Capacity: 48

Restoration Assisted Living Facility 1766 Old Leland Road

Greenville, Mississippi 38703

Phone: 662-537-4976 Fax: 662-537-4977

Restoration Assisted Living

Facility, Licensee

Joann Wilson, Administrator

Proprietary Capacity: 15

Wellington Place of Greenville

1880 Fairground Road

Greenville, Mississippi 38703

Phone: 662-334-4646 Fax: 662-334-4691

BLC Wellington- Grenada, Licensee

Dotti Briggs, Administrator

Proprietary Capacity: 55

Assisted Living/Alzheimers's

# Wayne County

Brookwood Villa Personal Care Home

915 Wayne Street

Waynesboro, Mississippi 39367

Phone: 601-735-0264
Fax: 601-735-0277

Renee Grimes, Licensee &

Administrator Proprietary Capacity: 24

#### Webster County

Vicker's Personal Care Home

238 Spring Valley Road
Mathiston, Mississippi 39752

Phone: 662-263-4685 Fax: 662-323-7483

Rhea Dawn Vickers, RN, Licensee &

Administrator Proprietary Capacity: 13

#### Winston County

Bee Hive Homes of Louisville 541 A East Main Street

Louisville, Mississippi 39339

Phone: 662-773-0000 John Mayfield, Licensee Melba Reed, Adminstrator

Proprietary Capacity: 16

Lakeside Village Residential Living

8862 Highway 15 South

Louisville, Mississippi 39339

Mail: P.O. Box 401

Noxapater, Mississippi 39346

Phone: 662-724-2500 Fax: 662-724-2501

Kevin D. Weeks, Licensee

Twyla J. Weeks, Administrator

Proprietary Capacity: 15