2014

Report on Institutions for the Aged or Infirm

Licensed by

Bureau of Health Facilities Licensure and Certification

April 2016

2014

Annual Report on Institutions for the Aged or Infirm

Licensed by

Mississippi State Department of Health P.O. Box 1700

Jackson, Mississippi 39216

Published April 2016

Health Facilities Licensure and Certification Marilynn Winborne, Director

Table of Contents

Prefac	ce	I
Table	I:	Nursing Facility Bed Count, Patient Census, Patients Served, and New Admissions as of December 31, 2014
Table	II:	Nursing Facility Ownership and Percentage Distribution by Number of Facilities and Licensed Beds as of December 31, 2014
Table	III:	Nursing Facility Employees and Percentage Distribution by Title and Whether Full-Time or Part-Time as of December 31, 20143
Table	IV:	Licensed Bed Capacity and Beds Set Up and Staffed for Nursing Facilities as of December 31, 20144
Table	V:	2014 Nursing Facility Licensed Beds, Occupancy Rates and Average Daily Census9
Table	VI:	Nursing Facility Bed Count by County and Type of Accommodation as of December 31, 201418
Table	VII:	Nursing Facility Bed Count and Percentage Distribution by Type of Accommodation as of December 31, 201420
Table	VIII:	Nursing Facilities by Bed Size as of December 31, 201420
Table	IX:	Nursing Facilities by Bed Size and County as of December 31, 201421
Table	Х:	Patients Served During 2014 in Nursing Facilities by Age Group and Sex23
Table	XI:	Number of Nursing Facility Patients by Sex in 201424
Table	XII:	Ambulation Status of Patients in Nursing Facilities as of December 31, 2014 and Total Days of Patient Care
Table	XIII:	2014 Nursing Facility Admissions25
Table	XIV:	2014 Nursing Facility Admissions by Fee Source25
Table	XV:	Destination of Patients Discharged from Nursing Facilities During 201426
Table	XVI:	2014 Selected Nursing Facility Data by County27

Table	XVII:	ICF-IID Bed Count, Patient Census, Patients Served, and New Admissions as of December 31, 2014
Table	XVIII:	ICF-IID Ownership and Percentage Distribution by Number of Homes and Licensed Beds as of December 31, 2014
Table	XIX	ICF-IID Employees and Percentage Distribution by Title and Whether Full-Time or Part-Time as of December 31, 201431
Table	XX:	Licensed Bed Capacity and Beds Set Up and Staffed for ICF-IIDs as of December 31, 201432
Table	XXI:	2014 ICF-IID Licensed Beds, Occupancy Rates and Average Daily Census
Table	XXII:	ICF-IID Bed Count by County and Type of Accommodation as of December 31, 201434
Table	XXIII:	ICF-IID Bed Count and Percentage Distribution by Type of Accommodation as of December 31, 201434
Table	XXIV:	ICF-IIDs by Bed Size as of December 31, 201435
Table	XXV:	ICF-IIDs by Bed Size and County as of December 31, 2014
Table	XXVI:	ICF-IID Patients Served During 2014 by Age Group and Sex
Table	XXVII:	Number of ICF-IID Patients by Sex in 201437
Table	XXVIII:	Ambulation Status of ICF-IID patients as of December 31, 2014 and Total Days of Patient Care
Table	XXIX:	2014 ICF-IID Admissions38
Table	XXX:	2014 ICF-IID Admissions by Fee Source38
Table	XXXI:	Destination of ICF-IID Patients Discharged During 2014
Table	XXXII:	2014 Selected ICF-IID Data by County39
Table	XXXIII:	Psychiatric Residential Treatment Facility Bed Count, Patient Census, Patients Served, and New Admissions as of December 31, 201440

Table	XXXIV:	Psychiatric Residential Treatment Facility Ownership and Percentage Distribution by Number of Facilities and Licensed Beds as of December 31, 201441
Table	XXXV:	Psychiatric Residential Treatment Facility Employees and Percentage Distribution by Title and Whether Full-Time or Part-Time as of December 31, 201442
Table	XXXVI:	Licensed Bed Capacity and Beds Set Up and Staffed for Psychiatric Residential Treatment Facilities as of December 31, 201443
Table	XXXVII:	2014 Psychiatric Residential Treatment Facilities Licensed Beds, Occupancy Rates and Average Daily Census
Table	XXXVIII:	Psychiatric Residential Treatment Facility Bed Count by County and Type of Accommodation as of December 31, 201444
Table	XXXIX:	Psychiatric Residential Treatment Facility Bed Count by County and Percentage Distribution by Type of Accommodation as of December 31, 201444
Table	XL:	Patients Served During 2014 in Psychiatric Residential Treatment Facilities by Age Group and Sex45
Table	XLI:	Number of Psychiatric Residential Treatment Facility Patients by Sex in 201446
Table	XLII:	Ambulation Status of Patients in Psychiatric Residential Treatment Facilities as of December 31, 2014 and Total Days of Patient Care46
Table	XLIII:	2014 Psychiatric Residential Treatment Facility Admissions47
Table	XLIV:	2014 Psychiatric Residential Treatment Facility Admissions by Fee Source47
Table	XLV:	Destination of Patients Discharged from Psychiatric Residential Treatment Facilities During 201448
Table	XLVI:	Selected 2014 Psychiatric Residential Treatment Facility Data by County48
Table	XLVII:	Personal Care Home Bed Count, Patient Census, Patients Served, and New Admissions as of December 31, 2014

Table XLVIII	Personal Care Home Ownership and Percentage Distribution by Number of Homes and Licensed Beds as of December 31, 201450
Table XLIX:	Personal Care Home Employees and Percentage Distribution by Title and Whether Full-Time or Part-Time as of December 31, 201451
Table L:	Licensed Bed Capacity and Beds Set Up and Staffed for Personal Care Homes as of December 31, 2014
Table LI:	2014 Personal Care Home Licensed Beds, Occupancy Rates and Average Daily Census57
Table LII:	Personal Care Home Bed Count by County and Type of Accommodation as of December 31, 201464
Table LIII:	Personal Care Home Bed Count and Percentage Distribution by Type of Accommodation as of December 31, 2014
Table LIV:	Personal Care Homes by Bed Size as of December 31, 201466
Table LV:	Personal Care Homes by Bed Size and County as of December 31, 201467
Table LVI:	Patients Served During 2014 in Personal Care Homes by Age Group and Sex69
Table LVII:	Number of Personal Care Home Patients by Sex in 201470
Table LVIII:	Ambulation Status of Patients in Personal Care Homes as of December 31, 2014 and Total Days of Patient Care70
Table LIX:	2014 Personal Care Home Admissions71
Table LX:	2014 Personal Care Home Admissions by Fee Source71
Table LXI:	Destination of Patients Discharged from Personal Care Homes During 201472
Table LXII:	2014 Selected Personal Care Home Data73
Appendix A:	Questionnaire and Instructions75
Appendix B:	Table I for Years 1961 - 201180
Appendix C: Appendix D:	Beds by County, 2004 and 2014

Preface

Skilled Nursing Facilities

Overview

Two hundred seven licensed skilled nursing facilities, 16 intermediate care facilities for the mentally retarded, 7 psychiatric residential treatment facilities and 177 licensed personal care homes responded to the 2014 survey. The data in this report is based upon the information supplied by these respondents.

Eighty-one counties are served by nursing homes. This coverage represents 98.8% of all 82 Mississippi counties leaving 1.2% or 1 county, Issaquena County, without nursing home facilities of some type.

Since 1981, personal care home data has been shown and discussed separately to give a clearer picture of institutions for the aged or infirm in Mississippi. Also, the classification was changed in 1981 making comparisons of data collected before and after difficult. Classifications changed again in 1989. Now institutions for aged or infirm include facilities licensed as nursing homes (e.g. skilled nursing facilities and nursing facilities), intermediate care facilities for the mentally retarded, personal care homes and psychiatric residential treatment facilities.

In order to more accurately reflect data for current and subsequent years, Table I for years 1961-2011 is a separate table found in Appendix B. There were 19,139 skilled nursing facility beds. This figure represents a slight increase of 63 beds from the previous year.

The total patient census on December 31, 2014, was 16,730. This represents a statewide skilled nursing facility occupancy rate of 87.6%.

The total number of patients served during the year, 39,386, was an increase of 256 from 2013. New admissions to nursing homes increased by 355 patients.

Ownership

Table II shows that 154 or 74.4% of the nursing homes had proprietary ownership and accounted for 75.2% of all licensed nursing home beds. In contrast, nonprofit nursing homes accounted for 24 or 11.6% of all nursing homes and 10% of the licensed nursing home beds. The remaining 29 or 14% of nursing homes were publicly owned and leased with 14.7% of the licensed nursing home beds.

Employees

Table III shows that 22,203 people were employed in skilled nursing facilities in Mississippi in 2014. Full-time employees were 17,282 or 77.8% of this number while 4,921 or 22.2% were part-time employees. Nursing service employees including R.N.s, L.P.N.s, Aides, and Orderlies accounted for 14,869 or 67% of the total number of employees.

Beds

Table IV lists the 207 skilled nursing facilities in alphabetical order, showing that all but 119 of the 19,139 licensed nursing home beds are set up and staffed. County of location is also shown.

Table V shows a state skilled nursing facility occupancy rate of 87.6%, and an average daily census of 15,942.2 Occupancy rates are calculated on licensed beds, therefore occupancy rates calculated on beds set up and staffed would be higher.

Tables VI gives a breakdown by county of the number of licensed nursing home beds and the type of accommodation available by number of beds set up and staffed. The county having the most skilled nursing facility beds was Hinds, with 1,564 beds licensed and 1,561 set up and staffed for use.

Table VII shows that there were 19,139 licensed nursing care beds in Mississippi, an increase of 63 beds over 2013. Semi-private rooms accounted for 14,771 or 77.7% of the beds set up and staffed; private rooms accounted for 3,472 or 18.2% and wards accounted for 777 or 4.1%.

Table VIII shows that 121 or 58.5% of all nursing care facilities had between 60 and 119 beds, 59 facilities or 28.5% had between 120-179 beds, 19 facilities or 9.2% had less than 60 beds, 8 or 3.9% had between 180 and 239, and no facility reported more than 240 beds.

Table IX shows the bed count groups by county.

Patient Characteristics

Table X shows that there were 39,386 patients served by the 207 nursing homes in Mississippi during 2014. There was an increase of 256 patients reported served in 2014 than 2013. There were 24,697 patients, age 75 years and older, accounting for 62.7% of all patients served. Females comprised 24,659 or 62.6% of the patients served during 2014.

Beginning and ending patient census by sex are shown in Table XI. On December 31, 2014 there were 16,730 patients in skilled nursing facilities.

Total patient days are shown in Table XII along with the ambulation status of nursing home patients. During 2014 nursing homes reported 5,823,004 patient days, a decrease from 6,013,262 patient days reported in 2013. Ten facilities were unable to provide patient days. Approximately 36.9% skilled nursing facility patients were ambulant.

New Admissions

Table XIII indicates that 22,781 new patients were admitted in 2014, for an average of 110 new admissions per facility. New admissions increased by 355. Admissions from hospitals accounted for 18,985 or 83.3%; admissions from own or relatives home accounted for 2,054 or 9%; admissions from another nursing home accounted for 1,360 or 6% and the remaining 382 or 1.7 were admitted from other places.

Source of Payments

Table XIV reveals the fee sources for the 22,781 new admissions in 2014. The combined 19,650 Medicare and Medicaid funded patients were 86.2% of all fee sources. One thousand one hundred fifty-two or 5.1%, of admissions were self-pay. VA sponsored admissions were 180 or 0.8% of fee sources. Eight Welfare and other admissions were reported. All other sources accounted for 7.9% or 1,791 admissions.

Discharges and Deaths

Table XV shows that live discharges accounted for 82.3% of patients discharged from nursing homes. The majority of these were to hospitals 36.2%, or homes 53.7%. Approximately 8% were transferred to another nursing facility, and the remaining 2.1% were discharged to other locations.

Table XVI displays total patient days, total admissions and total patients served by county for skilled nursing facilities.

Intermediate Care Facilities for Individuals with Intellectual Disabilities

There were 2,614 licensed ICF-IID beds in 2014.

The total patient census on December 31, 2014, was 2,401. This represents an ICF-IID occupancy rate of 91.4% and an average daily census of 2,389.5.

The total number of patients served during the year, 2,679 was a decrease of 149 from 2013.

Ownership

Table XVIII shows that 9 or 56.3% of the ICF-IIDs were publicly owned and accounted for 72% of all licensed ICF-IID beds. Proprietary ownership accounted for 5 or 25.2% of the beds. The remaining 65 beds

were nonprofit.

Employees

Employees at ICF-IIDs are depicted in Table XIX. In 2014 4,896 people were employed at ICF-IID facilities. Approximately 94% of the employees are full-time. Nursing service employees, including R.N.s, L.P.N.s, Aides, and Orderlies, accounted for 3,226 or 66% of the total number of employees.

Beds

Table XX lists the 16 ICF-IID homes in alphabetical order, showing that all but 72 of the 2,614 licensed ICF-IID beds are set up and staffed. County of location is also shown.

Licensed beds, occupancy rates and average daily census are shown by county in Table XXI. Occupancy rates are calculated on licensed beds, therefore occupancy rates calculated on beds set up and staffed would be higher.

The state ICF-IID occupancy was 91.4% and the average daily census was 2,389.5.

Table XXII gives a breakdown by county of the number of licensed ICF-IID beds and the type of accommodation available by number of beds set up and staffed. The county having the most ICF-IID beds was Jones, with 593 beds licensed, followed by Lafayette County with 485 beds, Rankin County with 415, Simpson with 285 beds, Harrison with 240, Lincoln with 172, Madison with 152, Oktibbeha with 140, and Coahoma with 132 beds.

Table XXIII shows that there were 2,614 licensed ICF-IID beds in Mississippi. Semi-private rooms accounted for 1,594 or 62.7% of the beds set up and staffed; wards accounted for 680 or 29.8%; and private rooms accounted for 191 or 7.5%.

Table XXIV shows that 7 or 43.8% of all ICF-IID facilities had between 120 and 179 beds, 3 facilities had more than 240 beds, 1 or 6.3% had between 180 and 239, 2 had between 60-119 or 12.5% and 3 had fewer than 60 beds. A county listing of licensed beds by type is depicted in Table XXV.

Patient Characteristics

Table XXVI shows that there were 2,679 patients served by the 16 ICF-IIDs in Mississippi during 2014, for an average of 167 patients served per facility. There was a slight decrease of patients reported served in 2014 than 2013. Approximately 49% of ICF-IID patients were under 45 years of age, 38% were aged 45 to 64, and 12.3% were aged 65 and older. Males made up 58.6% of the ICF-IID population.

Beginning and ending patient census by sex are shown in Table XXVII. On December 31, 2013, there were 2,481 patients in ICF-IIDs, and on December 31, 2014, there were 2,401 patients in ICF-IIDs.

Total patient days by classification are shown in Table XXVIII along with the ambulation status of ICF-IID patients. During 2014 ICF-IIDs reported 872,161 patient days, a decrease from 905,129 patient days reported in 2013. Approximately 77% ICF-IID patients were ambulant.

New Admissions

Table XXIX indicates that 210 new patients were admitted in 2014, for an average of 13.1 new admissions per facility. New admissions decreased by 29. Admissions from home or relatives home accounted for 121 or 58% of all new admissions, 21 or 10% were admitted from hospitals, 44 or 21% were admitted from other nursing homes. The remaining 24 admissions, 11.4%, were admitted from other places.

Source of Payments

Table XXX reveals during 2014 that 209, or 99.5 of new admissions were Medicaid.

Discharges and Deaths

Live discharges decreased from 298 in 2013 to 243 in 2014. Deaths decreased slightly from 2013's statistics. Total number of live discharges and deaths are shown in Table XXXI. ICF-IID live discharges accounted for 87.4%. The majority of live discharges, 39.5%, were to other, 9.1% were discharged to hospitals, 23% were transferred to another nursing home, and 28.4% were discharged to homes.

Table XXXII displays total patient days, total admissions and total patients served by county for ICF-IIDs.

Psychiatric Residential Treatment Facilities

Total patient census on December 31, 2014 was 359. This represents a slight increase over 2013.

Ownership

Table XXXIV shows that 68.8% of the 346 beds were proprietary, 13.9% were public and 17.3% were nonprofit.

Employees

Employees at psychiatric residential treatment facilities are depicted in Table XXXV. In 2014 903 people were employed, of which 79% were full-time. Nursing service employees including R.N.s, L.P.N.s, Aides

and Orderlies accounted for 580 or 64.2% of the total number of employees.

Beds

Table XXXVI shows that all 346 licensed beds are set up and staffed.

Licensed beds, occupancy rates and average daily census are shown by county in Table XXXVII. The state psychiatric residential treatment facility occupancy rate was 96% and average daily census was 332.

Table XXXVIII gives a breakdown by county of the number of licensed psychiatric residential treatment facility beds and the type of accommodation available by number of beds set up and staffed.

Table XXXIX shows that there were 346 licensed psychiatric residential treatment facility beds in Mississippi. Semi-private rooms accounted for 154 or 44.5% of the beds set up and staffed, wards accounted for 133 or 38.4%, and 17.1% of the beds were private.

Patient Characteristics

Table XL shows that there were 1,144 patients served by the 7 facilities. All but 38 patients were under 18.

Beginning and ending patient census by sex are shown in Table XLI. On December 31, 2013 there were 357 patients in psychiatric residential treatment facilities and on December 31, 2014 there were 359 patients.

Total patient days are shown in Table XLII along with ambulation status. There were 121,203 patient days reported in 2014 and all but 29 patients were ambulant.

New Admissions

Of the 757 new patients admitted during 2014, 32% were admitted from home, 35% were admitted from hospitals, 29% were admitted from other places and 4% were admitted from another nursing home.

Source of Payments

Table XLIV reveals that 722, 95.4%, new admissions during 2014 were admitted under Medicaid. The remaining 4.6% were admitted by relatives and other sources.

Discharges and Deaths

Of the 755 discharges, 62.5% returned home, 17.1% transferred to other places, and 20.4% were discharged to hospitals. No deaths were reported in 2014.

Table XLVI displays total patient days, total admissions and total patients served by county.

Personal Care Homes

One hundred eighty-four personal care homes responded to the survey, which represents an increase of 7 over those responding in 2013. The following personal care homes opened during 2014.

Personal Care Home
Shady Glen Retirement Village Rest Haven
Falcon Crest Personal Care Home The Claiborne at Hattiesburg
EZ Living Residential Services
Methodist Home Road Living Center Utopia Assisted Living
Madden Lighthouse
Christian Care
Plain View Assisted Living

The following personal care homes changed licensed bed capacity during the reporting period.

	2013 Beds	2014 Beds
Affordable Senior Care	14	15
Bee Hive Homes of Philadelphia	15	16
Brookwood Villa Personal Care Home	24	36
Country Meadow Personal Care Home	12	18
Emeritus at Forest Park	83	90
Emeritus at Silverleaf	110	97
Eva's Place	31	25
Indywood Estate	38	39
Miss Bernice's Personal Care Home	16	18
The Blake at Flowood	60	130
The Orchard Personal Care Home	61	78
Wesley Meadows Retirement Community	35	38

The following personal care homes closed or did not respond to the survey.

County	Personal Care Home
Forrest	Hartford Place
Lawrence	Heritage Manor
Pearl River	Southern Pines Personal Care Home
Perry	Friends Personal Care Home
Simpson	Bryant's Residential Care Facility
	Chateau Jorja
	Christopher's Court

Table I

Nursing Facility Bed Count, Patient Census, Patients Served, and New Admissions as of December 31, 2014

	2012	2013	2014
Counties with Nursing Facilities on December 33	1: 81	81	81
Nursing Facilities on December:	205	206	207
Bed Count on December 31:	19,163	19,076	19,139
Patients on December 31:	16,742	16 , 675	16,730
Patients Served During the Year:	37 , 535	39,130	39,386
New Admissions During the Year:	20,629	22,426	22,781
Live Discharages During the Year:	16,783	18,282	18,650
Deaths During the Year:	4,010	4,173	4,006
Patient Days During the Year:	6,170,964	6,013,262	5,823,004*

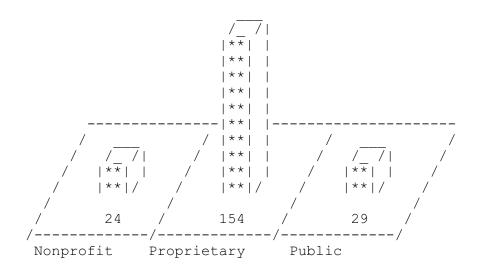
Appendix B has dat for 1961-2011

^{*}Nine nursing facilities were unable to provide patient days.

Table II

Nursing Facility Ownership and Percentage Distribution by Number of Nursing Homes and Licensed Beds as of December 31, 2014

	Facil	Facilities		ed Beds
	Number	Number Percent		Percent
Total	207	100.00	19,139	100.00
Proprietary Nonprofit Public	154 24 29	74.40 11.59 14.01	14,403 1,928 2,808	75.25 10.07 14.67



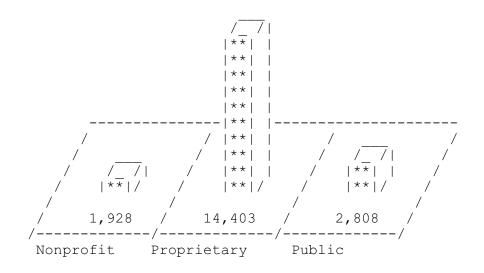


Table III

Nursing Facility Employees and Percentage Distribution
By Title and Whether Full-Time or Part-Time as of December 31, 2014

	Total		Full-Time		Part-Time	
Employees by Type	Number I	Percent	Number I	Percent	Number 1	Percent
Total	22,203	100.0	17,282	100.0	4,921	100.0
Administrator	256	1.2	231	1.3	25	0.5
Clerical	711	3.2	619	3.6	92	1.9
R.N.	2,075	9.3	1,410	8.2	665	13.5
L.P.N.	3 , 998	18.0	2,981	17.2	1,017	20.7
Aide, Orderly	8 , 796	39.6	7 , 228	41.8	1,568	31.9
Maid, Housekeeper	1,302	5.9	1,094	6.3	208	4.2
Laundry Worker	604	2.7	486	2.8	118	2.4
Dietitian (ADA)	185	0.8	41	0.2	144	2.9
Food Service Supervisor	243	1.1	227	1.3	16	0.3
Cook, Other Food Worker	1,915	8.6	1,572	9.1	343	7.0
Physical Therapist	266	1.2	107	0.6	159	3.2
Pharmacist	200	0.9	17	0.1	183	3.7
Other	1,652	7.4	1,269	7.3	383	7.8

Table IV

Licensed Bed Capacity and Beds Set Up and Staffed for Nursing Facilities as of December 31, 2014

Total 19,139 19,020 Adams County Nursing Center Adams 100 100 Arbor Walk Healthcare Center Washington 60 60 Arrington Living Center Covington 60 60 Ashland Health & Rehab Benton 60 60 Attala County Nursing Center Attala 120 120 Azalea Gardens Nursing Center Stone 103 103 Baldwyn Nursing Facility Lee 107 107 Baptist Medical Center Leake Leake 44 44 Bedford Alzheimer's Care Center Forrest 60 60 Bedford Care Center Monroe Hall Forrest 60 60 Bedford Care Center of Martion Lauderdale 120 120 Bedford Care Center of Mendenhall Simpson 60 60 Bedford Care Center of Petal Forrest 60 60 Bedford Care Center of Petal Forrest 60 60 Belhaven Senior Care Hinds 60 60			Licensed	Beds Set Up
Adams County Nursing Center Adams	Nursing Facility	County	Beds	and Staffed
Arbor Walk Healthcare Center	Total		19,139	19,020
Arrington Living Center	Adams County Nursing Center	Adams	100	100
Ashland Health & Rehab Benton 60 60 Attala County Nursing Center Attala 120 120 Aurora Health & Rehab Lowndes 120 120 Azalea Gardens Nursing Center Stone 103 103 Baldwyn Nursing Facility Lee 107 107 Baptist Medical Center Leake Leake 44 44 Bedford Alzheimer's Care Center Forrest 20 20 Bedford Care Center Monroe Hall Forrest 60 60 Bedford Care Center of Hattiesburg Forrest 152 152 Bedford Care Center of Marion Lauderdale 120 120 Bedford Care Center of Mendenhall Simpson 60 60 Bedford Care Center of Petal Forrest 60 60 Beldord Care Center of Petal Forrest 60 60 Belhaven Senior Care Hinds 60 60 Beldord Care Center of Petal Forrest 60 60 Biloxi Community Living Center Harrison <td>Arbor Walk Healthcare Center</td> <td>Washington</td> <td>60</td> <td>60</td>	Arbor Walk Healthcare Center	Washington	60	60
Attala County Nursing Center Attala 120 120 Aurora Health & Rehab Lowndes 120 120 Azalea Gardens Nursing Center Stone 103 103 Baldwyn Nursing Facility Lee 107 107 Beptist Medical Center Leake Leake 44 44 Bedford Alzheimer's Care Center Forrest 20 20 Bedford Care Center of Monroe Hall Forrest 60 60 Bedford Care Center of Hattiesburg Forrest 152 152 Bedford Care Center of Marion Lauderdale 120 120 Bedford Care Center of Mendenhall Simpson 60 60 Bedford Care Center of Newton Newton 120 117 Bedford Care Center of Newton Newton 120 117 Bedford Care Center of Petal Forrest 60 60 Beldaven Senior Care Hinds 60 60 Belhaven Senior Care Harison 180 178 Bolivar Medical Center Harrison 18	Arrington Living Center	Covington	60	60
Aurora Health & Rehab Lowndes 120 120 Azalea Gardens Nursing Center Stone 103 103 Baldwn Nursing Facility Lee 107 107 Baptist Medical Center Leake Leake 44 44 Bedford Alzheimer's Care Center Forrest 20 20 Bedford Care Center of Monorce Hall Forrest 60 60 Bedford Care Center of Marion Lauderdale 120 120 Bedford Care Center of Mendenhall Simpson 60 60 Bedford Care Center of Newton Newton 120 117 Bedford Care Center of Petal Forrest 60 60 Bedhaven Senior Care Hinds 60 60 Belhaven Senior Care Walthall 77 77 Biloxi Community Living Center Harrison 180 178 Bolivar Medical Center Bolivar 35 35 Boyington Health & Rehab Center Harrison 180 180 Brandon Court Rankin 100 <td< td=""><td>Ashland Health & Rehab</td><td>Benton</td><td>60</td><td>60</td></td<>	Ashland Health & Rehab	Benton	60	60
Azalea Gardens Nursing Center Stone 103 103 Baldwyn Nursing Facility Lee 107 107 Baptist Medical Center Leake Leake 44 44 Bedford Alzheimer's Care Center Forrest 20 20 Bedford Care Center of Menore Hall Forrest 152 152 Bedford Care Center of Marion Lauderdale 120 120 Bedford Care Center of Mendenhall Simpson 60 60 Bedford Care Center of Newton Newton 120 117 Bedford Care Center of Petal Forrest 60 60 Belhaven Senior Care Hinds 60 60 Bellaven Senior Care Walthall 77 77 Biloxi Community Living Center Harrison 180 178 Bolivar Medical Center Bolivar 35 35 Boyington Health & Rehab Center Harrison 180 180 Brandon Nursing & Rehab Center Rankin 100 100 Braiar Hill Rest Home Rankin 60	<u> </u>	Attala		
Baldwyn Nursing Facility Baptist Medical Center Leake Bedford Alzheimer's Care Center Forrest Bedford Care Center Monroe Hall Bedford Care Center of Hattiesburg Bedford Care Center of Hattiesburg Bedford Care Center of Marion Bedford Care Center of Mendenhall Bedford Care Center of Petal Bedford Care Center of Petal Bedford Care Center of Petal Belhaven Senior Care Belhaven Senior Care Belhaven Senior Care Billdora Senior Care Bolivar Medical Center Bolivar Markin Medical Center Bolivar Markin 100 100 100 100 100 100 100 100 100 100				
Baptist Medical Center Leake Leake 44 44 Bedford Alzheimer's Care Center Forrest 20 20 Bedford Care Center Monroe Hall Forrest 60 60 Bedford Care Center of Hattiesburg Forrest 152 152 Bedford Care Center of Marion Lauderdale 120 120 Bedford Care Center of Mendenhall Simpson 60 60 Bedford Care Center of Newton Newton 120 117 Bedford Care Center of Petal Forrest 60 60 Belhaven Senior Care Hinds 60 60 Belhaven Senior Care Hald 77 77 Biloxi Community Living Center Harrison 180 178 Bolivar Medical Center Bolivar 35 35 Boyington Health & Rehab Center Harrison 180 178 Brandon Court Rankin 100 100 Brandon Nursing & Rehab Center Rankin 230 230 Briar Hill Rest Home Rankin 60				
Bedford Alzheimer's Care Center Forrest 20 20 Bedford Care Center Monroe Hall Forrest 60 60 Bedford Care Center of Hattiesburg Forrest 152 152 Bedford Care Center of Marion Lauderdale 120 120 Bedford Care Center of Mewdon Newton 120 117 Bedford Care Center of Petal Forrest 60 60 Belhaven Senior Care Hinds 60 60 Belhaven Senior Care Walthall 77 77 Biloxi Community Living Center Harrison 180 178 Bolivar Medical Center Bolivar 35 35 Boyington Health & Rehab Center Harrison 180 180 Brandon Court Rankin 100 180 Brandon Nursing & Rehab Center Rankin 230 230 Briar Hill Rest Home Rankin 230 230 Briar Hill Rest Home Rankin 60 60 Bruce Community Living Center Calhoun 120 <				
Bedford Care Center Monroe Hall Bedford Care Center of Hattiesburg Bedford Care Center of Hattiesburg Bedford Care Center of Marion Lauderdale 120 120 Bedford Care Center of Mendenhall Simpson 60 60 Bedford Care Center of Newton Newton 120 117 Bedford Care Center of Petal Belhaven Senior Care Billdora Senior Care Walthall T77 Biloxi Community Living Center Bolivar Bolivar Medical Center Bolivar Boliva	-			
Bedford Care Center of Hattiesburg Bedford Care Center of Marion Bedford Care Center of Marion Bedford Care Center of Mendenhall Simpson Bedford Care Center of Newton Bedford Care Center of Newton Newton 120 117 Bedford Care Center of Petal Forrest 60 60 Belhaven Senior Care Hinds 60 Billdora Senior Care Walthall 77 Biloxi Community Living Center Bolivar Bolivar Medical Center Bolivar Bolivar Medical Center Bolivar Bol				
Bedford Care Center of Marion Bedford Care Center of Mendenhall Bedford Care Center of Mendenhall Bedford Care Center of Newton Bedford Care Center of Newton Bedford Care Center of Newton Bedford Care Center of Petal Bedford Care Center of Petal Bedford Care Center of Petal Belhaven Senior Care Belhaven Senior Care Billoar Senior Care Billoar Senior Care Billoxi Community Living Center Bolivar Medical Center Bolivar Medical Center Bolivar Medical Center Bolivar Belivar Boyington Health & Rehab Center Bolivar Marion Brandon Court Rankin Bolivar Medical Center Rankin Boyington Health & Rehab Center Bolivar Boyington Health & Rehab Center Bolivar Boyington Health & Rehab Center Rankin Boyington Health Senior Boyington Health Senior Boyington Health Center Calhoun Brandon Nursing & Rehab Center Calhoun Brandon Nursing & Rehab Center Boyington Boyingto				
Bedford Care Center of Mendenhall Bedford Care Center of Newton Bedford Care Center of Newton Bedford Care Center of Petal Belhaven Senior Care Belhaven Senior Care Billdora Senior Care Bolivar Bolivar Bolivar Bolivar Medical Center Bolivar Boli				
Bedford Care Center of Newton Bedford Care Center of Petal Bedford Care Center of Petal Belhaven Senior Care Billodra Senior Care Bolivar Bolivar Medical Center Bolivar				
Bedford Care Center of Petal Forrest 60 60 Belhaven Senior Care Hinds 60 60 Billdora Senior Care Walthall 77 77 Biloxi Community Living Center Harrison 180 178 Bolivar Medical Center Bolivar 35 35 Boyington Health & Rehab Center Harrison 180 180 Brandon Court Rankin 100 100 Brandon Nursing & Rehab Center Rankin 230 230 Briar Hill Rest Home Rankin 60 60 Bruce Community Living Center Calhoun 35 35 Calhoun Health Services Calhoun 120 120 Camellia Estates Pike 30 30 Care Center of Aberdeen Monroe 120 109 Care Center of Laurel Jones 120 120 Cedars Health Care Lee 140 140 Chadwick Nursing & Rehab Center Hinds 102 100 Choctaw Nursing & Rehab Center Choctaw 60 60 Choctaw Residential Center Neshoba 120 120 Claiborne County Senior Care Claiborne 73 73 Clarksdale Nursing Center Cohoctaw 120 120 Clinton Healthcare Bolivar 120 120 Clinton Healthcare Chadward 121 121 Comfortcare Nursing & Rehab Center Bolivar 120 120 Clinton Healthcare Hinds 121 121 Comfortcare Nursing Center Hinds 121 121		_		
Belhaven Senior Care Hinds 60 60 Billdora Senior Care Walthall 77 77 Biloxi Community Living Center Harrison 180 178 Bolivar Medical Center Bolivar 35 35 Boyington Health & Rehab Center Harrison 180 180 Brandon Court Rankin 100 100 Brandon Nursing & Rehab Center Rankin 230 230 Briar Hill Rest Home Rankin 60 60 Bruce Community Living Center Calhoun 35 35 Calhoun Health Services Calhoun 120 120 Camellia Estates Pike 30 30 Care Center of Aberdeen Monroe 120 109 Care Center of Laurel Jones 120 120 Cedars Health Care Lee 140 140 Chadwick Nursing & Rehab Center Hinds 102 100 Choctaw Nursing & Rehab Center Choctaw 60 60 Choctaw Residential Center Neshoba 120 120 Claiborne County Senior Care Claiborne 73 73 Clarksdale Nursing & Rehab Center Bolivar 120 Clinton Healthcare Hinds 121 121 Comfortcare Nursing & Rehab Center Hinds 121 121 Comfortcare Nursing Center Jones 126				
Billdora Senior Care Walthall 77 77 Biloxi Community Living Center Harrison 180 178 Bolivar Medical Center Bolivar 35 35 Boyington Health & Rehab Center Harrison 180 180 Brandon Court Rankin 100 100 Brandon Nursing & Rehab Center Rankin 230 230 Briar Hill Rest Home Rankin 60 60 Bruce Community Living Center Calhoun 35 35 Calhoun Health Services Calhoun 120 120 Camellia Estates Pike 30 30 Care Center of Aberdeen Monroe 120 109 Care Center of Laurel Jones 120 120 Cedars Health Care Lee 140 140 Chadwick Nursing & Rehab Center Hinds 102 100 Choctaw Nursing & Rehab Center Choctaw 60 60 Choctaw Residential Center Neshoba 120 120 Claiborne County Senior Care Claiborne 73 73 Clarksdale Nursing & Rehab Center Bolivar 120 Cleveland Nursing & Rehab Center Bolivar 120 Clinton Healthcare Hinds 121 Comfortcare Nursing & Rehab Center Hinds 121 Comfortcare Nursing & Rehab Center Bolivar 120 Clinton Healthcare Hinds 121 Comfortcare Nursing Center Jones 126				
Biloxi Community Living Center Bolivar Medical Center Bolivar Massing Medical Center Bolivar Massing Medical Center Rankin 100 Brandon Nursing Medical Center Rankin 230 Briar Hill Rest Home Rankin 60 Bruce Community Living Center Calhoun 35 Calhoun Health Services Calhoun 120 Camellia Estates Pike 30 30 Care Center of Aberdeen Monroe 120 Care Center of Laurel Jones 120 Cedars Health Care Lee 140 Chadwick Nursing Medical Center Choctaw Nursing Medical Center Choctaw Nursing Medical Center Choctaw Residential Center Choctaw Residential Center Claiborne County Senior Care Claiborne County Senior Care Claiborne County Senior Care Claiborne Mursing Medical Center Bolivar 120 Cleveland Nursing Medical Center Bolivar 120 Clinton Healthcare Hinds 121 Comfortcare Nursing Center				
Bolivar Medical Center Boyington Health & Rehab Center Brandon Court Brandon Nursing & Rehab Center Brandon Nursing & Rehab Center Brandon Nursing & Rehab Center Brankin Brandon Nursing & Rehab Center Rankin Brankin Bruce Community Living Center Calhoun Bruce Community Living Brankin Bolivar Bolivan B				
Boyington Health & Rehab Center Brandon Court Rankin Ranki				
Brandon Court Brandon Nursing & Rehab Center Briar Hill Rest Home Bruce Community Living Center Calhoun Bruce Community Living Center Calhoun Bruce Community Living Center Calhoun Camellia Estates Calhoun Care Center of Aberdeen Care Center of Laurel Cedars Health Care Chadwick Nursing & Rehab Center Choctaw Nursing & Rehab Center Choctaw Residential Center Choctaw Residential Center Claiborne County Senior Care Clarksdale Nursing & Rehab Center Claiborne County Senior Care Chadwin Calhoun Care Calho				
Brandon Nursing & Rehab Center Briar Hill Rest Home Rankin Calhoun Bruce Community Living Center Calhoun Calloun				
Briar Hill Rest Home Bruce Community Living Center Calhoun Calhoun Health Services Calhoun Camellia Estates Pike Sumple Center of Aberdeen Care Center of Aberdeen Care Center of Laurel Care Center of Laurel Cedars Health Care Cedars Health Care Chadwick Nursing & Rehab Center Choctaw Nursing & Rehab Center Choctaw Residential Center Claiborne County Senior Care Clarksdale Nursing & Rehab Center Cloahoma Clarksdale Nursing & Rehab Center Cloahoma Clarksdale Nursing & Rehab Center Claiborne Coahoma Clarksdale Nursing Center Claiborne Claiborne Claiborne Claiborne Claiborne Coahoma Clarksdale Clarksdale Clarksdale Comfortcare Claiborne Claiborne Claiborne Claiborne Coahoma Clarksdale Clarksdale Claiborne Claib				
Bruce Community Living Center Calhoun 35 Calhoun Health Services Calhoun 120 Camellia Estates Pike 30 Care Center of Aberdeen Monroe 120 Care Center of Laurel Jones Cedars Health Care Chadwick Nursing & Rehab Center Choctaw Nursing & Rehab Center Choctaw Residential Center Claiborne County Senior Care Clarksdale Nursing & Rehab Center Cloahoma Clarksdale Nursing Center Claiborne Clarksdale Nursing Center Coahoma Clarksdale Nursing Center	_			
Calhoun Health ServicesCalhoun120120Camellia EstatesPike3030Care Center of AberdeenMonroe120109Care Center of LaurelJones120120Cedars Health CareLee140140Chadwick Nursing & Rehab CenterHinds102100Choctaw Nursing & Rehab CenterChoctaw6060Choctaw Residential CenterNeshoba120120Claiborne County Senior CareClaiborne7373Clarksdale Nursing CenterCoahoma112112Cleveland Nursing & Rehab CenterBolivar120120Clinton HealthcareHinds121121Comfortcare Nursing CenterJones126126				
Camellia EstatesPike3030Care Center of AberdeenMonroe120109Care Center of LaurelJones120120Cedars Health CareLee140140Chadwick Nursing & Rehab CenterHinds102100Choctaw Nursing & Rehab CenterChoctaw6060Choctaw Residential CenterNeshoba120120Claiborne County Senior CareClaiborne7373Clarksdale Nursing CenterCoahoma112112Cleveland Nursing & Rehab CenterBolivar120120Clinton HealthcareHinds121121Comfortcare Nursing CenterJones126126				
Care Center of AberdeenMonroe120109Care Center of LaurelJones120120Cedars Health CareLee140140Chadwick Nursing & Rehab CenterHinds102100Choctaw Nursing & Rehab CenterChoctaw6060Choctaw Residential CenterNeshoba120120Claiborne County Senior CareClaiborne7373Clarksdale Nursing CenterCoahoma112112Cleveland Nursing & Rehab CenterBolivar120120Clinton HealthcareHinds121121Comfortcare Nursing CenterJones126126				
Care Center of Laurel Cedars Health Care Lee 140 Chadwick Nursing & Rehab Center Hinds Choctaw Nursing & Rehab Center Choctaw Residential Center Choctaw Residential Center Neshoba Claiborne County Senior Care Claiborne County Senior Care Clarksdale Nursing Center Coahoma Cleveland Nursing & Rehab Center Bolivar Clinton Healthcare Hinds 121 Comfortcare Nursing Center Jones 126				
Cedars Health CareLee140Chadwick Nursing & Rehab CenterHinds102Choctaw Nursing & Rehab CenterChoctaw60Choctaw Residential CenterNeshoba120Claiborne County Senior CareClaiborne7373Clarksdale Nursing CenterCoahoma112112Cleveland Nursing & Rehab CenterBolivar120120Clinton HealthcareHinds121121Comfortcare Nursing CenterJones126126				
Chadwick Nursing & Rehab Center Hinds 102 100 Choctaw Nursing & Rehab Center Choctaw 60 60 Choctaw Residential Center Neshoba 120 120 Claiborne County Senior Care Claiborne 73 73 Clarksdale Nursing Center Coahoma 112 112 Cleveland Nursing & Rehab Center Bolivar 120 120 Clinton Healthcare Hinds 121 121 Comfortcare Nursing Center Jones 126				
Choctaw Nursing & Rehab CenterChoctaw6060Choctaw Residential CenterNeshoba120120Claiborne County Senior CareClaiborne7373Clarksdale Nursing CenterCoahoma112112Cleveland Nursing & Rehab CenterBolivar120120Clinton HealthcareHinds121121Comfortcare Nursing CenterJones126126				
Choctaw Residential CenterNeshoba120120Claiborne County Senior CareClaiborne7373Clarksdale Nursing CenterCoahoma112112Cleveland Nursing & Rehab CenterBolivar120120Clinton HealthcareHinds121121Comfortcare Nursing CenterJones126126	-			
Claiborne County Senior Care Claiborne 73 73 Clarksdale Nursing Center Coahoma 112 112 Cleveland Nursing & Rehab Center Bolivar 120 120 Clinton Healthcare Hinds 121 121 Comfortcare Nursing Center Jones 126				
Clarksdale Nursing CenterCoahoma112112Cleveland Nursing & Rehab CenterBolivar120120Clinton HealthcareHinds121121Comfortcare Nursing CenterJones126126				
Cleveland Nursing & Rehab Center Bolivar 120 120 Clinton Healthcare Hinds 121 121 Comfortcare Nursing Center Jones 126 126	<u> -</u>			
Clinton Healthcare Hinds 121 121 Comfortcare Nursing Center Jones 126 126				
Comfortcare Nursing Center Jones 126 126				
Community Place Hinds 60 60	Community Place	Hinds	60	60
Compre's Nursing Home Hinds 60 60				
Copiah Living Center Copiah 60 60				
Cornerstone Health & Rehab Corinth Alcorn 95 95		_		

Table IV Continued

Licensed Bed Capacity and Beds Set Up and Staffed for Nursing Facilities as of December 31, 2014

		Licensed	Beds Set Up
Nursing Facility	County	Beds	and Staffed
Cottogo Choro Nuncina Homo	Hinds	120	120
Cottage Grove Nursing Home			
Countrybrook Living Center	Lincoln Pike	121	121
Courtyard Rehab Health Center		145	145
Courtyards Community Living Center	Itawamba	66	66
Covenant Health & Rehab of Picayune	Pearl Rive		120
Covenant Health & Rehab Vicksburg	Warren	120	120
Covington County Nursing Center	Covington	60	60
Crowm Health & Rehab Natchez	Adams	58	58
Crystal Health & Rehab Greenwood	Leflore	110	110
DeSoto Healthcare Center	DeSoto	120	120
Dixie White House Health & Rehab	Harrison	60	60
Driftwood Nursing Center	Harrison	151	151
Dugan Memorial Home	Clay	60	60
Dunbar Village Terrace	Hancock	70	70
Floy Dyer Manor	Chickasaw	66	66
Forrest Hill Nursing Center	Hinds	87	87
George Regional Health & Rehab	George	41	41
Glenburney Healthcare	Adams	96	96
Glenoaks Nursing Center	George	60	60
Golden Age Nursing Home	Leflore	180	180
Golden Living Center Amory	Monroe	152	152
Golden Living Center Batesville	Panola	130	130
Golden Living Center Brook Manor	Lincoln	58	58
Golden Living Center Carthage	Leake	99	99
Golden Living Center Eason	Lee	120	120
Golden Living Center Eupora	Webster	119	119
Golden Living Center Meridian	Lauderdale	120	120
Golden Living Center Ripley	Tippah	140	140
Golden Living Center Southaven	DeSoto	140	140
Golden Living Center Tylertown	Walthall	60	60
Grace Health & Rehab of Grenada	Grenada	137	137
Greenbough Health & Rehab Center	Coahoma	66	66
Greenbriar Nursing Center	Harrison	106	105
Greene Rural Health Center	Greene	60	60
Grenada Living Center	Grenada	110	110
Gulfport Care Center	Harrison	90	90
Hattiesburg Health & Rehab	Forrest	184	184
Haven Hall Health Care Center	Lincoln	81	81
Heritage House Nursing Center	Warren	60	60
Heritage Manor at Rolling Fork	Sharkey	54	54
Highland Home	Madison	120	120
Hillcrest Nursing Center	Simpson	120	120
Hilltop Manor Health & Rehab	Neshoba	60	60
Hinds County Nursing & Rehab Center	Hinds	105	105
nimus county nursing a kenab center	птииѕ	103	103

Table IV Continued

Licensed Bed Capacity and Beds Set Up and Staffed for Nursing Facilities as of December 31, 2014

		Licensed	Beds Set Up
Nursing Facility	County	Beds	and Staffed
Holmes County Long Term Care	Holmes	70	70
Humphreys County Nursing Center	Humphreys	60	59
J.G. Alexander Nursing Center	Newton	60	60
James T Champion Nursing Facility	Lauderdale	105	105
Jasper County Nursing Home	Jasper	110	110
Jeff Davis Community Hospital	Jeff Davis	60	60
Jefferson County Nursing Home	Jefferson	59	59
Jaquith Nursing Home Adams Inn	Rankin	86	86
Jaquith Nursing Home Jaquith Inn	Rankin	87	82
Jaquith Nursing Home Jefferson Inn	Rankin	86	84
Jaquith Nursing Home Madison Inn	Rankin	85	83
Jaquith Nursing Home Monroe	Rankin	44	44
Jones County Rest Home	Jones	122	122
Joy Health & Rehab of Cleveland	Bolivar	75	75
Lackey Convalescent Home	Scott	20	20
Lakeland Nursing & Rehab Center	Hinds	105	105
Lakeside Health & Rehab Center	Clarke	120	120
Lakeview Nursing Center	Harrison	105	105
Lamar Healthcare & Rehab Center	Lamar	120	120
Landmark Nursing & Rehab Center	Prentiss	80	80
Landmark of DeSoto	DeSoto	60	60
Laurelwood Community Living Center	Jones	60	60
Lawrence County Nursing Center	Lawrence	60	60
Leakesville Rehab & Nursing Center	Greene	60	60
Legacy Manor Nursing & Rehab Center	Washington	60	60
Lexington Manor Senior Care	Holmes	68	68
Liberty Community Living Center	Amite	80	80
Liberty Health & Rehab Indianola	Sunflower	75	75
Longwood Community Living Center	Prentiss	64	64
Louisville Healthcare	Winston	60	60
Madison County Nursing Home	Madison	95	95
Magnolia Senior Care	Hinds	60	60
Manhattan Nursing & Rehab Center	Hinds	180	180
Martha Coker Home	Yazoo	60	60
McComb Nursing & Rehab Center	Pike	140	140
Meadville Convalescent Home	Franklin	60	60
Meridian Community Living Center	Lauderdale	58	46
Methodist Specialty Care Center	Rankin	60	60
Mississippi Care Center of Alcorn County	Alcorn	125	125
Mississippi Care Center of Dekalb	Kemper	60 116	60
Mississippi Care Center of Greenville	Washington Scott	116	116
Mississippi Care Center of Morton	Scott	120	120
Mississippi Care Center of Raleigh		121 150	121 150
Mississippi State Veterans Home Collins	Covington	130	130

Table IV Continued

Licensed Bed Capacity and Beds Set Up and Staffed for Nursing Facilities as of December 31, 2014

		Licensed	Beds Set Up
Nursing Facility	County	Beds	and Staffed
Mississiani Chata Mahamana Hama Tashaan	II i m al a	1 5 0	1 5 0
Mississippi State Veterans Home Jackson	Hinds	150	150
Mississippi State Veterans Home Kosciusko	Attala	150	150
Mississippi State Veterans Home Oxford	Lafayette	150	150
Neshoba County Nursing Home	Neshoba	160	160
New Albany Health & Rehab Center	Union	120	120
North Pointe Health & Rehab	Lauderdale	60	60
Noxubee County Nursing Home	Noxubee	60	60
Oak Grove Retirement Home	Bolivar	60	60
Oasis Health & Rehab of Yazoo	Yazoo	180	180
Ocean Springs Health & Rehab	Jackson	115	110
Oxford Health & Rehab Center	Lafayette	180	180
Pearl River County Nursing Home	Pearl River		126
Perry County Nursing Center	Perry	60	60
Pine Crest Guest House	Copiah	120	113
Pineview Health & Rehab Center	Wayne	90	90
Plaza Community Living Center	Jackson	120	98
Pleasant Hills Community Living Center	Hinds	120	120
Pontotoc Health & Rehab Center	Pontotoc	60	60
Pontotoc Nursing Home	Pontotoc	44	44
Poplar Springs Nursing Center	Lauderdale	91	91
Queen City Nursing Center	Lauderdale	84	78
Quitman County Nursing Home	Quitman	60	60
Reginald P White Nursing Facility	Lauderdale	120	120
Rest Haven Health & Rehab	Tippah	60	60
River Chase Village	Jackson	60	60
River Heights Healthcare Center	Washington	60	60
River Place Nursing Center	Monroe	60	60
Riverview Nursing & Rehab Center	Leflore	80	80
Ruleville Nursing & Rehab	Sunflower	111	111
Sardis Community Nursing Home	Panola	60	60
Senatobia Convalescent Center	Tate	120	106
Shady Lawn Health & Rehab	Warren	100	92
Shearer Richardson Memorial Nursing Home	Chickasaw	73	73
Shelby Health & Rehab Center	Bolivar	60	59
Silver Cross Health & Rehab	Lincoln	60	60
Singing River Health & Rehab	Jackson	160	160
Song Health & Rehab of Columbia	Marion	119	119
St Catherine's Village Siena Center	Madison	120	120
Starkville Manor Healthcare	Oktibbeha	119	119
Stone County Nursing & Rehab Center	Stone	59	59
Sunplex Subacute	Jackson	73	73
Sunshine Health Care	Pontotoc	60	60
Tallahatchie General Hospital	Tallahatchi		98
The Arbor	Madison	60	60
	114415011	0.0	0.0

Table IV Continued

Licensed Bed Capacity and Beds Set Up and Staffed for Nursing Facilities as of December 31, 2014

		Licensed	Beds Set Up
Nursing Facility	County	Beds	and Staffed
The Carrington Nursing Center	Oktibbeha	60	60
The Grove	Marion	80	80
The Meadows	Itawamba	130	130
The Myrtles Nursing Center	Marion	98	98
The Nichols Center	Madison	60	60
The Oaks Rehab & Healthcare	Lauderdale	82	80
Tippah County Nursing Home	Tippah	40	40
Tishomingo Community Living Center	Tishomingo		73
Tishomingo Manor Nursing Home	Tishomingo	105	105
Trinity Healthcare Center	Lowndes	60	60
Trinity Mission Health & Rehab Clinton	Hinds	146	145
Trinity Mission Health & Rehab Great Oaks	Marshall	60	60
Trinity Mission Health & Rehab Holly Springs	Marshall	120	120
Tunica Nursing Home	Tunica	60	60
Tupelo Nursing & Rehab Center	Lee	120	120
Union County Health & Rehab Center	Union	60	60
Vaiden Community Living Center	Carroll	60	60
Vicksburg Convalescent Center	Warren	100	89
Vineyard Court Nursing Center	Lowndes	60	59
Walter B Crook Nursing Facility	Sunflower	60	60
Washington Care Center	Washington		60
Webster Health Services Nursing	Webster	35	35
West Point Community Living Center	Clay	100	100
Whitfield Nursing Home	Alcorn	44	44
Wilkinson County Senior Care	Wilkinson	105	105
Willow Creek Retirement Center	Hinds	88	88
Windham House of Hattiesburg	Lamar	60	60
Windsor Place Nursing Center	Lowndes	140	140
Winona Manor Health Care & Rehab	Montgomery		120
Winston County Nursing Home	Winston	120	120
Wisteria Gardens	Rankin	52	52
Woodland Village Nursing Center	Hancock	132	132
Yalobusha County Nursing Home	Yalobusha	122	122

Table V

2014 Nursing Facility Licensed Beds, Occupancy Rates and Average Daily Census

<u>Facility</u>	Licensed Beds	Occ Rate	ADC
Total	19,139	87.60	15,942.18
Adams County Adams County Nursing Center Crown Health & Rehab Natchez Glenburney Healthcare	254 100 58 96	77.36 69.78 83.20 81.70	196.48 69.78 48.26 78.44
Alcorn County Cornerstone Health & Rehab Corinth Mississippi Care Center of Alcorn County Whitfield Nursing Home	264 95 125 44	87.99 92.98 91.52 67.22	232.31 88.32 114.40 29.59
Amite County Liberty Community Living Center	80	95.68	76.54
Attala County Attala County Nursing Center Mississippi State Veterans Home Kosciusko	270 120 150	87.91 82.48 92.26	237.38 98.98 138.40
Benton County Ashland Health & Rehab	60	95.92	57.38
Bolivar County Bolivar Medical Center Cleveland Nursing & Rehab Center Joy Health & Rehab of Cleveland Oak Grove Retirement Home Shelby Health & Rehab Center	350 35 120 75 60	92.15 96.60 95.46 86.64 95.80 86.16	322.52 33.82 114.54 64.98 57.48 51.70
Calhoun County Bruce Community Living Center Calhoun Health Services Nursing Home	155 35 120	86.42 92.18 84.74	133.96 32.26 101.70
Carroll County Vaiden Community Living Center	60	86.48	51.88
Chickasaw County Floy Dyer Manor Shearer Richardson Memorial Nursing	139 66 73	88.55 92.08 85.36	123.10 60.78 62.32
Choctaw County Choctaw Nursing & Rehab Center	60	96.00	57.60

Table V Continued

2014 Nursing Facility Licensed Beds, Occupancy Rates and Average Daily Census

Facility	Licensed Beds	Occ Rate	ADC
Claiborne County Claiborne County Senior Care	73	79.18	57.80
Clarborne County Senior Care	73	79.10	57.00
Clarke County Lakeside Health & Rehab Center	120	96.92	116.30
Clay County	160	77.15	123.44
Dugan Memorial Home West Point Community Living Center	60 100	94.16 66.94	56.50 66.94
Coahoma County	178	82.37	146.62
Clarksdale Nursing Center Greenbough Health & Rehab Center	112 66	82.08 82.86	91.94 54.68
Copiah County	180	88.08	158.54
Copiah Living Center	60	93.34	56.00
Pine Crest Guest House	120	85.46	102.54
Covington County	270	93.97	253.72
Arrington Living Center Covington County Nursing Center	60 60	92.90 88.98	55.74 53.40
Mississippi State Veterans Home Collins	150	96.38	144.58
DeSoto County	320	92.84	297.08
DeSoto Healthcare Center Golden Living Center Southaven	120 140	92.80 93.14	111.36 130.40
Landmark of DeSoto	60	92.22	55.32
Forrest County	476	67.79	322.66
Bedford Alzheimers Care Center	20	97.26	19.46
Bedford Care Center of Hattiesburg	152	8.08	12.28
Bedford Care Center Monroe Hall Bedford Care Center of Petal	60 60	97.74 94.02	58.64 56.42
Hattiesburg Health & Rehab	184	95.58	175.86
Franklin County			
Meadville Convalescent Home	60	90.00	54.00
George County	101	73.52	74.24
George Regional Health & Rehab Glenoaks Nursing Center	41 60	49.92 89.64	20.46 53.78
Grenoars nursing center	Юυ	03.04	55.10

Table V Continued

2014 Nursing Facility Licensed Beds, Occupancy Rates and Average Daily Census

	Licensed	Occ	
<u>Facility</u>	Beds	Rate	ADC
Greene County	120	93.79	112.54
Greene Rural Health Center	60	96.14	57.68
Leakesville Rehab & Nursing Center	60	91.44	54.86
neakesviile kehab a warsing center	00	71.44	34.00
Grenada County	247	80.10	197.82
Grace Health & Rehab of Grenada	137	74.92	102.64
Grenada Living Center	110	86.54	95.18
Hancock County	202	89.08	179.94
Dunbar Village Terrace	70	89.04	62.32
Woodland Village Nursing Center	132	89.12	117.62
woodiand village naising center	152	03.12	117.02
Harrison County	872	79.45	621.34
Biloxi Community Living Center	180	67.96	122.32
Boyington Health & Rehab Center	180	80.72	145.30
Dixie White House Health & Rehab	60	96.52	57.92
Driftwood Nursing Center	151	82.16	124.08
Greenbriar Nursing Center	106	67.74	71.80
Gulfport Care Center	90	N/A	N/A
Lakeview Nursing Center	105	95.16	99.92
Hinds County	1,564	86.32	1,210.36
Belhaven Senior Care	60	90.76	54.56
Chadwick Nursing & Rehab Center	102	N/A	N/A
Clinton Healthcare	121	N/A	N/A
Community Place	60	89.90	53.94
Compre's Nursing Home	60	96.74	58.04
Cottage Grove Nursing Home	120	78.22	93.86
Forrest Hill Nursing Center	87	93.26	81.14
Hinds County Nursing & Rehab Center	105	76.92	80.78
Lakeland Nursing & Rehab Center	105	93.36	98.04
Magnolia Senior Care	60	91.92	55.16
Manhattan Nursing & Rehab Center	180	94.64	170.34
Mississippi State Veterans Home Jackson	150	94.12	141.20
Pleasant Hills Community Living Center	120	87.38	104.86
Trinity Mission Health & Rehab Clinton	146	93.30	136.20
Willow Creek Retirement Center	88	93.46	82.24
Holmes County	138	85.45	117.92
Holmes County Long Term Care	70	78.74	55.12
Lexington Manor Senior Care	68	92.36	62.80

Table V Continued

2014 Nursing Facility Licensed Beds, Occupancy Rates and Average Daily Census

Facility	Licensed Beds	Occ Rate	ADC
Humphreys County Humphreys County Nursing Center	60	88.08	52.86
Itawamba County	196	85.39	167.38
Courtyards Community Living Center	66	71.06	46.90
The Meadows	130	92.68	120.48
Jackson County	528	75.54	353.54
Ocean Springs Health & Rehab	115	89.84	103.32
Plaza Community Living Center	120	68.66	82.38
River Chase Village	60	N/A	N/A
Singing River Health & Rehab	160	68.22	109.16
Sunplex Subacute	73	80.38	58.68
Jasper County			
Jasper County Nursing Home	110	97.84	107.62
Taffanaan County			
Jefferson County Number Home	59	100.00	59.00
Jefferson County Nursing Home	39	100.00	39.00
Jeff Davis			
Jeff Davis Community Hospital	60	86.46	51.88
Jones County	428	95.43	351.16
Care Center of Laurel	120	90.44	108.52
Comfortcare Nursing Center	126	98.42	124.00
Jones County Rest Home	122	97.24	118.64
Laurelwood Community Living Center	60	N/A	N/A
Vomnon County			
Kemper County Mississippi Care Center of Dekalb	60	98.80	59.28
THE DESCRIPTION OF THE PROPERTY OF THE PROPERT	0.0	30 . 00	33.20
Lafayette County	330	86.15	284.28
Mississippi State Veterans Home Oxford	150	94.46	141.68
Oxford Health & Rehab Center	180	79.22	142.60
Lamar County	180	74.91	134.84
Lamar Healthcare & Rehab Center	120	65.86	79.04
Windham House of Hattiesburg	60	93.00	55.80
Laudardala County	840	84.52	590.88
Lauderdale County Bedford Care Center of Marion	120	93.82	
	120	93.82 85.50	112.58 102.60
Golden Living Center Meridian James T Champion Nursing Facility	120	85.50 89.98	94.48
values i champion nuising facility	100	09.30	24.40

Table V Continued

2014 Nursing Facility Licensed Beds, Occupancy Rates and Average Daily Census

Meridian Community Living Center 58 70.06 40.64 North Pointe Health & Rehab 60 N/A N/A Poplar Springs Nursing Center 91 98.90 90.90 Queen City Nursing Center 84 65.14 54.72 Reginald P White Nursing Facility 120 79.12 94.96 The Oaks Rehab & Healthcare 82 N/A N/A N/A Lawrence County Nursing Center 60 92.26 55.36 Leake County Nursing Center 60 92.26 55.36 Leake County Spring Center 60 92.26 55.36 Leake County Spring Center 99 96.84 97.46 42.88 Golden Living Center Carthage 99 96.84 95.88 Cedars Health Care 140 96.64 135.28 Golden Living Center Eason 120 87.94 100.68 Cedars Health Care 140 96.64 135.28 Golden Living Center Eason 120 87.94 105.52 Tupelo Nursing & Rehab Center 120 97.20 116.64 Leflore County Spring Home 180 85.76 154.36 Riverview Nursing Bome 180 85.76 154.36 Riverview Nursing & Rehab Center 80 78.34 62.68 Lincoln County Spring Center Spring Home 181 85.76 154.36 Riverview Nursing Center Brook Manor 58 94.36 54.72 Haven Hall Health Care 121 68.16 82.48 Golden Living Center Brook Manor 58 94.36 54.72 Haven Hall Health Care Center 81 76.54 62.00 Silver Cross Health & Rehab 120 80.70 96.84 Trinity Healthcare Center 81 76.54 62.00 Silver Cross Health & Rehab 120 80.70 96.84 Trinity Healthcare Center 60 87.24 52.34 Windsor Place Nursing Center 60 87.24 52.34 Windsor Place Nursing Center 60 87.24 52.34 Windsor Place Nursing Center 60 87.24 52.34 Middison County Nursing Center 60 87.24 52.34 Middison County Nursing Center 60 99.38 55.44 76 NA N/A	Facility	Licensed Beds	Occ Rate	ADC
North Pointe Health & Rehab 60 N/A N/A				
Poplar Springs Nursing Center				
Queen City Nursing Center 84 65.14 54.72 Reginald P White Nursing Facility 120 79.12 94.96 The Oaks Rehab & Healthcare 82 N/A N/A Lawrence County 32 N/A N/A Lawrence County Nursing Center 60 92.26 55.36 Leake County 143 97.03 138.76 Baptist Medical Center Leake 44 97.46 42.88 Golden Living Center Carthage 99 96.84 95.88 Lee County 487 94.07 458.12 Baldwyn Nursing Facility 107 94.10 100.68 Cedars Health Care 140 96.64 135.28 Golden Living Center Eason 120 87.94 105.52 Tupelo Nursing & Rehab Center 120 87.94 105.52 Tupelo Nursing & Rehab Greenwood 110 92.10 101.32 Golden Age Nursing Home 180 85.76 154.36 Riverview Nursing & Rehab Center 80 78.34 62.68			•	
Reginald P White Nursing Facility				
The Oaks Rehab & Healthcare 82 N/A N/A				
Lawrence County Lawrence County Nursing Center 60 92.26 55.36 Leake County Baptist Medical Center Leake 44 97.46 42.88 Golden Living Center Carthage 99 96.84 95.88 Lee County Lee County Baldwyn Nursing Facility 107 94.10 100.68 Cedars Health Care 140 96.64 135.28 Golden Living Center Eason 120 87.94 105.52 Tupelo Nursing & Rehab Center 120 97.20 116.64 Leflore County Crystal Health & Rehab Greenwood 110 92.10 101.32 Golden Age Nursing Home 180 85.76 154.36 Riverview Nursing & Rehab Center 80 78.34 62.68 Lincoln County Countrybrook Living Center 80 89.436 54.28 Lawren Hall Health Care Center 81 76.54 62.00 Silver Cross Health & Rehab 81 120 80.70 96.84 Trinity Healthcare Center 60 96.92 58.16 Vineyard Count Nursing Center 60 87.24 52.34 Windsor Place Nursing Center 60 96.92 58.16 Vineyard Count Nursing Center 70 90.94 Vineyard Count Nursing Home 95 96.44 91.62 St Catherine's Village Siena Center 120 90.54 108.66 The Arbor 60 92.38 55.44				
Leake County Leake	The Oaks Kehab & hearthcare	02	N/A	N/A
Leake County Baptist Medical Center Leake Golden Living Center Carthage Lee County Baldwyn Nursing Facility Left Care Living Center Eason Living Center Brook Manor Living		6.0	00.06	55.06
Baptist Medical Center Leake 44 97.46 42.88 Golden Living Center Carthage 99 96.84 95.88 Lee County 487 94.07 458.12 Baldwyn Nursing Facility 107 94.10 100.68 Cedars Health Care 140 96.64 135.28 Golden Living Center Eason 120 87.94 105.52 Tupelo Nursing & Rehab Center 120 97.20 116.64 Leflore County 370 86.04 318.36 Crystal Health & Rehab Greenwood 110 92.10 101.32 Golden Age Nursing Home 180 85.76 154.36 Riverview Nursing & Rehab Center 80 78.34 62.68 Lincoln County 320 79.58 254.66 Countrybrook Living Center 121 68.16 82.48 Golden Living Center Brook Manor 58 94.36 54.72 Haven Hall Health Care Center 81 76.54 62.00 Silver Cross Health & Rehab 120 80.70 96.	Lawrence County Nursing Center	60	92.26	55.36
Golden Living Center Carthage 99 96.84 95.88 Lee County 487 94.07 458.12 Baldwyn Nursing Facility 107 94.10 100.68 Cedars Health Care 140 96.64 135.28 Golden Living Center Eason 120 87.94 105.52 Tupelo Nursing & Rehab Center 120 97.20 116.64 Leflore County 370 86.04 318.36 Crystal Health & Rehab Greenwood 110 92.10 101.32 Golden Age Nursing Home 180 85.76 154.36 Riverview Nursing & Rehab Center 80 78.34 62.68 Lincoln County 320 79.58 254.66 Countrybrook Living Center 121 68.16 82.48 Golden Living Center Brook Manor 58 94.36 54.72 Haven Hall Health Care Center 81 76.54 62.00 Silver Cross Health & Rehab 120 80.70 96.84 Trinity Healthcare Center 60 96.92 58.16 Vineyard Court Nursing Center 60 87.24 5	Leake County	143	97.03	138.76
Lee County Baldwyn Nursing Facility 107 94.10 100.68 Cedars Health Care 140 96.64 135.28 Golden Living Center Eason 120 87.94 105.52 Tupelo Nursing & Rehab Center 120 97.20 116.64 Leflore County 370 86.04 318.36 Crystal Health & Rehab Greenwood 110 92.10 101.32 Golden Age Nursing Home 180 85.76 154.36 Riverview Nursing & Rehab Center 121 68.16 82.48 Golden Living Center Brook Manor 121 68.16 82.48 Golden Living Center Brook Manor 122 87.95 254.66 Countrybrook Living Center 123 68.16 82.48 Golden Living Center Brook Manor 158 94.36 54.72 Haven Hall Health Care Center 159 92.42 55.46 Lowndes County 160 92.42 55.46 Lowndes County 170 80.70 96.84 Linity Healthcare Center 171 60 96.92 58.16 Vineyard Court Nursing Center 172 80.70 96.84 Windsor Place Nursing Center 173 99.43 365.10 Madison County 175 92.43 365.10 Madison County 176 120 90.54 Madison County 180 99.38 55.44	Baptist Medical Center Leake	44	97.46	42.88
Baldwyn Nursing Facility 107 94.10 100.68 Cedars Health Care 140 96.64 135.28 Golden Living Center Eason 120 87.94 105.52 Tupelo Nursing & Rehab Center 120 97.20 116.64 Leflore County 370 86.04 318.36 Crystal Health & Rehab Greenwood 110 92.10 101.32 Golden Age Nursing Home 180 85.76 154.36 Riverview Nursing & Rehab Center 80 78.34 62.68 Lincoln County 320 79.58 254.66 Countrybrook Living Center 121 68.16 82.48 Golden Living Center Brook Manor 58 94.36 54.72 Haven Hall Health Care Center 81 76.54 62.00 Silver Cross Health & Rehab 60 92.42 55.46 Lowndes County 380 88.96 338.06 Aurora Health & Rehab 120 80.70 96.84 Trinity Healthcare Center 60 87.24 52.34 Windsor Place Nursing Center 140 93.36 130.7	Golden Living Center Carthage	99	96.84	95.88
Baldwyn Nursing Facility 107 94.10 100.68 Cedars Health Care 140 96.64 133.28 Golden Living Center Eason 120 87.94 105.52 Tupelo Nursing & Rehab Center 120 97.20 116.64 Leflore County 370 86.04 318.36 Crystal Health & Rehab Greenwood 110 92.10 101.32 Golden Age Nursing Home 180 85.76 154.36 Riverview Nursing & Rehab Center 80 78.34 62.68 Lincoln County 320 79.58 254.66 Countrybrook Living Center 121 68.16 82.48 Golden Living Center Brook Manor 58 94.36 54.72 Haven Hall Health Care Center 81 76.54 62.00 Silver Cross Health & Rehab 60 92.42 55.46 Lowndes County 380 88.96 338.06 Aurora Health & Rehab 120 80.70 96.84 Trinity Healthcare Center 60 96.92 58.16 Vineyard Court Nursing Center 60 87.24 52.34	Lee County	487	94.07	458.12
Cedars Health Care 140 96.64 135.28 Golden Living Center Eason 120 87.94 105.52 Tupelo Nursing & Rehab Center 120 97.20 116.64 Leflore County 370 86.04 318.36 Crystal Health & Rehab Greenwood 110 92.10 101.32 Golden Age Nursing Home 180 85.76 154.36 Riverview Nursing & Rehab Center 80 78.34 62.68 Lincoln County 320 79.58 254.66 Countrybrook Living Center 121 68.16 82.48 Golden Living Center Brook Manor 58 94.36 54.72 Haven Hall Health Care Center 81 76.54 62.00 Silver Cross Health & Rehab 60 92.42 55.46 Lowndes County 380 88.96 338.06 Aurora Health & Rehab 120 80.70 96.84 Trinity Healthcare Center 60 96.92 58.16 Vineyard Court Nursing Center 140 93.36 130.72 Madison County 455 92.43 365.10				
Golden Living Center Eason 120 87.94 105.52 Tupelo Nursing & Rehab Center 120 97.20 116.64 Leflore County 370 86.04 318.36 Crystal Health & Rehab Greenwood 110 92.10 101.32 Golden Age Nursing Home 180 85.76 154.36 Riverview Nursing & Rehab Center 80 78.34 62.68 Lincoln County 320 79.58 254.66 Countrybrook Living Center 121 68.16 82.48 Golden Living Center Brook Manor 58 94.36 54.72 Haven Hall Health Care Center 81 76.54 62.00 Silver Cross Health & Rehab 60 92.42 55.46 Lowndes County 380 88.96 338.06 Aurora Health & Rehab 120 80.70 96.84 Trinity Healthcare Center 60 96.92 58.16 Vineyard Court Nursing Center 140 93.36 130.72 Madison County 455 92.43 365.10 Highland Home 120 91.16 109.38 <td></td> <td></td> <td></td> <td></td>				
Tupelo Nursing & Rehab Center 120 97.20 116.64 Leflore County 370 86.04 318.36 Crystal Health & Rehab Greenwood 110 92.10 101.32 Golden Age Nursing Home 180 85.76 154.36 Riverview Nursing & Rehab Center 80 78.34 62.68 Lincoln County 320 79.58 254.66 Countrybrook Living Center 121 68.16 82.48 Golden Living Center Brook Manor 58 94.36 54.72 Haven Hall Health Care Center 81 76.54 62.00 Silver Cross Health & Rehab 60 92.42 55.46 Lowndes County 380 88.96 338.06 Aurora Health & Rehab 120 80.70 96.84 Trinity Healthcare Center 60 96.92 58.16 Vineyard Court Nursing Center 60 87.24 52.34 Windsor Place Nursing Center 140 93.36 130.72 Madison County 455 92.43 365.10 Highland Home 120 91.16 109.38 <td>Golden Living Center Eason</td> <td></td> <td></td> <td></td>	Golden Living Center Eason			
Crystal Health & Rehab Greenwood 110 92.10 101.32 Golden Age Nursing Home 180 85.76 154.36 Riverview Nursing & Rehab Center 80 78.34 62.68 Lincoln County 320 79.58 254.66 Countrybrook Living Center 121 68.16 82.48 Golden Living Center Brook Manor 58 94.36 54.72 Haven Hall Health Care Center 81 76.54 62.00 Silver Cross Health & Rehab 60 92.42 55.46 Lowndes County 380 88.96 338.06 Aurora Health & Rehab 120 80.70 96.84 Trinity Healthcare Center 60 96.92 58.16 Vineyard Court Nursing Center 60 87.24 52.34 Windsor Place Nursing Center 140 93.36 130.72 Madison County 455 92.43 365.10 Highland Home 120 91.16 109.38 Madison County Nursing Home 95 96.44 91.62 St Catherine's Village Siena Center 120 90.54 10		120	97.20	116.64
Crystal Health & Rehab Greenwood 110 92.10 101.32 Golden Age Nursing Home 180 85.76 154.36 Riverview Nursing & Rehab Center 80 78.34 62.68 Lincoln County 320 79.58 254.66 Countrybrook Living Center 121 68.16 82.48 Golden Living Center Brook Manor 58 94.36 54.72 Haven Hall Health Care Center 81 76.54 62.00 Silver Cross Health & Rehab 60 92.42 55.46 Lowndes County 380 88.96 338.06 Aurora Health & Rehab 120 80.70 96.84 Trinity Healthcare Center 60 96.92 58.16 Vineyard Court Nursing Center 60 87.24 52.34 Windsor Place Nursing Center 140 93.36 130.72 Madison County 455 92.43 365.10 Highland Home 120 91.16 109.38 Madison County Nursing Home 95 96.44 91.62 St Catherine's Village Siena Center 120 90.54 10	Leflore County	370	86.04	318.36
Golden Age Nursing Home 180 85.76 154.36 Riverview Nursing & Rehab Center 80 78.34 62.68 Lincoln County 320 79.58 254.66 Countrybrook Living Center 121 68.16 82.48 Golden Living Center Brook Manor 58 94.36 54.72 Haven Hall Health Care Center 81 76.54 62.00 Silver Cross Health & Rehab 60 92.42 55.46 Lowndes County 380 88.96 338.06 Aurora Health & Rehab 120 80.70 96.84 Trinity Healthcare Center 60 96.92 58.16 Vineyard Court Nursing Center 60 87.24 52.34 Windsor Place Nursing Center 140 93.36 130.72 Madison County 455 92.43 365.10 Highland Home 120 91.16 109.38 Madison County Nursing Home 95 96.44 91.62 St Catherine's Village Siena Center 120 90.54 108.66 The Arbor 60 92.38 55.44 <td></td> <td></td> <td></td> <td></td>				
Riverview Nursing & Rehab Center 80 78.34 62.68 Lincoln County 320 79.58 254.66 Countrybrook Living Center 121 68.16 82.48 Golden Living Center Brook Manor 58 94.36 54.72 Haven Hall Health Care Center 81 76.54 62.00 Silver Cross Health & Rehab 60 92.42 55.46 Lowndes County 380 88.96 338.06 Aurora Health & Rehab 120 80.70 96.84 Trinity Healthcare Center 60 96.92 58.16 Vineyard Court Nursing Center 60 87.24 52.34 Windsor Place Nursing Center 140 93.36 130.72 Madison County 455 92.43 365.10 Highland Home 120 91.16 109.38 Madison County Nursing Home 95 96.44 91.62 St Catherine's Village Siena Center 120 90.54 108.66 The Arbor 60 92.38 55.44				
Countrybrook Living Center 121 68.16 82.48 Golden Living Center Brook Manor 58 94.36 54.72 Haven Hall Health Care Center 81 76.54 62.00 Silver Cross Health & Rehab 60 92.42 55.46 Lowndes County 380 88.96 338.06 Aurora Health & Rehab 120 80.70 96.84 Trinity Healthcare Center 60 96.92 58.16 Vineyard Court Nursing Center 60 87.24 52.34 Windsor Place Nursing Center 140 93.36 130.72 Madison County 455 92.43 365.10 Highland Home 120 91.16 109.38 Madison County Nursing Home 95 96.44 91.62 St Catherine's Village Siena Center 120 90.54 108.66 The Arbor 60 92.38 55.44				
Countrybrook Living Center 121 68.16 82.48 Golden Living Center Brook Manor 58 94.36 54.72 Haven Hall Health Care Center 81 76.54 62.00 Silver Cross Health & Rehab 60 92.42 55.46 Lowndes County 380 88.96 338.06 Aurora Health & Rehab 120 80.70 96.84 Trinity Healthcare Center 60 96.92 58.16 Vineyard Court Nursing Center 60 87.24 52.34 Windsor Place Nursing Center 140 93.36 130.72 Madison County 455 92.43 365.10 Highland Home 120 91.16 109.38 Madison County Nursing Home 95 96.44 91.62 St Catherine's Village Siena Center 120 90.54 108.66 The Arbor 60 92.38 55.44	Lincoln County	320	79.58	254.66
Golden Living Center Brook Manor 58 94.36 54.72 Haven Hall Health Care Center 81 76.54 62.00 Silver Cross Health & Rehab 60 92.42 55.46 Lowndes County 380 88.96 338.06 Aurora Health & Rehab 120 80.70 96.84 Trinity Healthcare Center 60 96.92 58.16 Vineyard Court Nursing Center 60 87.24 52.34 Windsor Place Nursing Center 140 93.36 130.72 Madison County 455 92.43 365.10 Highland Home 120 91.16 109.38 Madison County Nursing Home 95 96.44 91.62 St Catherine's Village Siena Center 120 90.54 108.66 The Arbor 60 92.38 55.44				
Haven Hall Health Care Center 81 76.54 62.00 Silver Cross Health & Rehab 60 92.42 55.46 Lowndes County 380 88.96 338.06 Aurora Health & Rehab 120 80.70 96.84 Trinity Healthcare Center 60 96.92 58.16 Vineyard Court Nursing Center 60 87.24 52.34 Windsor Place Nursing Center 140 93.36 130.72 Madison County 455 92.43 365.10 Highland Home 120 91.16 109.38 Madison County Nursing Home 95 96.44 91.62 St Catherine's Village Siena Center 120 90.54 108.66 The Arbor 60 92.38 55.44				
Silver Cross Health & Rehab 60 92.42 55.46 Lowndes County 380 88.96 338.06 Aurora Health & Rehab 120 80.70 96.84 Trinity Healthcare Center 60 96.92 58.16 Vineyard Court Nursing Center 60 87.24 52.34 Windsor Place Nursing Center 140 93.36 130.72 Madison County 455 92.43 365.10 Highland Home 120 91.16 109.38 Madison County Nursing Home 95 96.44 91.62 St Catherine's Village Siena Center 120 90.54 108.66 The Arbor 60 92.38 55.44				
Aurora Health & Rehab 120 80.70 96.84 Trinity Healthcare Center 60 96.92 58.16 Vineyard Court Nursing Center 60 87.24 52.34 Windsor Place Nursing Center 140 93.36 130.72 Madison County 455 92.43 365.10 Highland Home 120 91.16 109.38 Madison County Nursing Home 95 96.44 91.62 St Catherine's Village Siena Center 120 90.54 108.66 The Arbor 60 92.38 55.44				
Aurora Health & Rehab 120 80.70 96.84 Trinity Healthcare Center 60 96.92 58.16 Vineyard Court Nursing Center 60 87.24 52.34 Windsor Place Nursing Center 140 93.36 130.72 Madison County 455 92.43 365.10 Highland Home 120 91.16 109.38 Madison County Nursing Home 95 96.44 91.62 St Catherine's Village Siena Center 120 90.54 108.66 The Arbor 60 92.38 55.44	Lowndes County	380	88.96	338.06
Trinity Healthcare Center 60 96.92 58.16 Vineyard Court Nursing Center 60 87.24 52.34 Windsor Place Nursing Center 140 93.36 130.72 Madison County 455 92.43 365.10 Highland Home 120 91.16 109.38 Madison County Nursing Home 95 96.44 91.62 St Catherine's Village Siena Center 120 90.54 108.66 The Arbor 60 92.38 55.44				
Vineyard Court Nursing Center 60 87.24 52.34 Windsor Place Nursing Center 140 93.36 130.72 Madison County 455 92.43 365.10 Highland Home 120 91.16 109.38 Madison County Nursing Home 95 96.44 91.62 St Catherine's Village Siena Center 120 90.54 108.66 The Arbor 60 92.38 55.44				
Windsor Place Nursing Center 140 93.36 130.72 Madison County 455 92.43 365.10 Highland Home 120 91.16 109.38 Madison County Nursing Home 95 96.44 91.62 St Catherine's Village Siena Center 120 90.54 108.66 The Arbor 60 92.38 55.44	-			
Highland Home 120 91.16 109.38 Madison County Nursing Home 95 96.44 91.62 St Catherine's Village Siena Center 120 90.54 108.66 The Arbor 60 92.38 55.44				
Highland Home 120 91.16 109.38 Madison County Nursing Home 95 96.44 91.62 St Catherine's Village Siena Center 120 90.54 108.66 The Arbor 60 92.38 55.44	Madison County	455	92.43	365.10
Madison County Nursing Home 95 96.44 91.62 St Catherine's Village Siena Center 120 90.54 108.66 The Arbor 60 92.38 55.44	<u>-</u>			
St Catherine's Village Siena Center 120 90.54 108.66 The Arbor 60 92.38 55.44				
The Arbor 60 92.38 55.44	±			

Table V Continued

2014 Nursing Facility Licensed Beds, Occupancy Rates and Average Daily Census

Facility	Licensed Beds	Occ Rate	ADC
Marion County Song Health & Rehab of Columbia The Grove The Myrtles Nursing Center	297	89.06	264.52
	119	82.30	97.94
	80	98.24	78.60
	98	89.78	87.98
Marshall County	180	97.24	175.04
Trinity Mission Health & Rehab Great Oaks	60	100.00	60.00
Trinity Mission Health & Rehab Holly Springs	120	95.86	115.04
Monroe County	332	87.35	290.00
Care Center of Aberdeen	120	79.42	95.30
Golden Living Center Amory	152	90.78	138.00
River Place Nursing Center	60	94.48	56.70
Montgomery County Winona Manor Health Care & Rehab	120	N/A	N/A
Neshoba County	340	96.17	327.00
Choctaw Residential Center	120	93.58	112.30
HillTop Manor Health & Rehab	60	96.00	57.60
Neshoba County Nursing Home	160	98.18	157.10
Newton County Bedford Care Center of Newton J.G. Alexander Nursing Center	180	89.82	161.68
	120	86.02	103.24
	60	97.42	58.44
Noxubee County Noxubee County Nursing Home	60	98.04	58.82
Oktibbeha County	179	95.99	171.84
Starkville Manor Healthcare	119	96.82	115.22
The Carrington Nursing Center	60	94.36	56.62
Panola County	190	88.54	168.24
Golden Living Center Batesville	130	89.46	116.30
Sardis Community Nursing Home	60	86.56	51.94
Pearl River County	246	88.54	217.82
Covenant Health & Rehab of Picayune	120	96.06	115.26
Pearl River County Nursing Home	126	81.40	102.56
Perry County Perry County Nursing Center	60	90.10	54.06

Table V Continued

2014 Nursing Facility Licensed Beds, Occupancy Rates and Average Daily Census

Facility	Licensed Beds	Occ Rate	ADC
Pike County Camellia Estates Courtyard Rehab Health Center	315	86.20	271.50
	30	80.90	24.26
	145	79.66	115.50
McComb Nursing & Rehab Center	140	94.10 94.89	131.74
Pontotoc County Pontotoc Health & Rehab Center Pontotoc Nursing Home Sunshine Health Care	164	94.89	155.62
	60	92.66	55.60
	44	98.78	43.46
	60	94.28	56.56
Prentiss County Landmark Nursing & Rehab Center Longwood Community Living Center	144	89.34	128.66
	80	93.64	74.92
	64	83.96	53.74
Quitman County Quitman County Nursing Home	60	86.66	52.00
Rankin County Brandon Court Brandon Nursing & Rehab Center Briar Hill Rest Home Jaquith Nursing Home Adams Inn Jaquith Nursing Home Jaquith Inn Jaquith Nursing Home Jefferson Inn Jaquith Nursing Home Madison Inn Jaquith Nursing Home Monroe Methodist Specialty Care Center Wisteria Gardens	890	93.29	830.30
	100	95.50	95.50
	230	96.80	222.64
	60	89.20	53.52
	86	94.10	80.92
	87	87.74	76.32
	86	91.18	78.42
	85	89.14	75.76
	44	99.10	43.60
	60	97.78	58.68
	52	86.44	44.94
Scott County	140	96.72	135.42
Lackey Convalescent Home	20	97.80	19.56
Mississippi Care Center of Morton	120	96.54	115.86
Sharkey County Heritage Manor at Rolling Fork	54	85.96	46.42
Simpson County	180	85.93	154.68
Bedford Care Center of Mendenhall	60	92.40	55.44
Hillcrest Nursing Center	120	82.70	99.24
Smith County Mississippi Care Center of Raleigh	121	67.60	81.78

Table V Continued

2014 Nursing Facility Licensed Beds, Occupancy Rates and Average Daily Census

	Licensed	0cc	
<u>Facility</u>	Beds	Rate	ADC
Stone County	162	69.77	113.03
Azalea Gardens Nursing Center	103	72.07	74.17
Stone County Nursing & Rehab Center	59	65.86	38.86
Sunflower County	246	95.54	235.02
Liberty Health & Rehab Indianola	75	92.60	69.44
Ruleville Nursing & Rehab	111	98.78	109.66
Walter B Crook Nursing Facility	60	93.20	55.92
Tallahatchie County Tallahatchie General Hospital	98	89.50	87.70
Tate County Senatobia Convalescent Center	120	N/A	N/A
Tippah County Golden Living Center Ripley Rest Haven Health & Rehab Tippah County Nursing Home	240	85.38	204.92
	140	82.68	115.76
	60	88.04	52.82
	40	90.84	36.34
Tishomingo County	178	84.30	150.04
Tishomingo Community Living Center	73	91.88	67.06
Tishomingo Manor Nursing Home	105	79.02	82.98
Tunica County Tunica Nursing Home	60	88.32	53.00
Union County	180	85.80	154.46
New Albany Health & Rehab Center	120	80.02	96.02
Union County Health & Rehab Center	60	97.38	58.44
Walthall County	137	81.69	111.92
Billdora Senior Care	77	78.50	60.44
Golden Living Center Tylertown	60	85.80	51.48
Warren County Covenant Health & Rehab Vicksburg Heritage House Nursing Center Shady Lawn Health & Rehab Vicksburg Convalescent Center	380 120 60 100	87.33 88.98 94.08 81.14 87.50	331.84 106.76 56.44 81.14 87.50

Table V Continued

2014 Nursing Facility Licensed Beds, Occupancy Rates and Average Daily Census

Facility	Licensed Beds	Occ Rate	ADC
Washington County Arbor Walk Healthcare Center Legacy Manor Nursing & Rehab Center Mississippi Care Center of Greenville River Heights Healthcare Center Washington Care Center	356 60 60 116 60	90.23 87.78 88.22 94.78 85.28 90.80	321.22 52.66 52.94 109.96 51.18 54.48
Wayne County Pineview Health & Rehab Center	90	97.28	87.54
Webster County Golden Living Center Eupora Webster Health Services Nursing	154 119 35	94.14 92.60 99.42	144.98 110.18 34.80
Wilkinson County Wilkinson County Senior Care	105	77.30	81.16
Winston County Lousville Healthcare Winston County Nursing Home	180 60 120	60.01 96.00 42.02	108.02 57.60 50.42
Yalobusha County Yalobusha County Nursing Home	122	96.44	117.66
Yazoo County Martha Coker Home Oasis Health & Rehab of Yazoo	240 60 180	91.52 95.04 90.36	219.66 57.02 162.64

Table VI

Nursing Facility Bed Count by County and Type of Accommodation as of December 31, 2014

Table VI Continued

Nursing Facility Bed Count by County and Type of Accommodation as of December 31, 2014

Table VII

Nursing Facility Bed Count and Percentage Distribution by Type of Accommodation as of December 31, 2014

	Total	Percent
Licensed Bed Capacity	19,139	100.0
Total Beds Set Up	19,020	99.4
Private	3,472	18.2
Semi-Private	14,771	77.7
Ward	777	4.1

Table VIII

Nursing Facilities by Bed Size as of December 31, 2014

	Total	Percent
Total	207	100.00
<60	19	9.18
60 to 119	121	58.45
120 to 179	59	28.50
180 to 239	8	3.86

Table IX

Nursing Facility Facilities by Bed Size and County as of December 31, 2014

	Under 60	60 to 119	120 to 179	180 to 239	Total
Total	19	121	59	8	207
Adams	1	2	0	0	3
Alcorn	1	1	1	0	3
Amite	0	1	0	0	1
Attala	0	0	2	0	2
Benton	0	1	0	0	1
Bolivar	1	3	1	0	5
Calhoun	1	0	1	0	2
Carroll	0	1	0	0	1
Chickasaw	0	2	0	0	2
Choctaw	0	1	0	0	1
Claiborne	0	1	0	0	1
Clarke	0	0	1	0	1
Clay	0	2	0	0	2
Coahoma	0	2	0	0	2
Copiah	0	1	1	0	2
Covington	0	2	1	0	3
DeSoto	0	1	2	0	3
Forrest	1	2	1	1	5
Franklin	0	1	0	0	1
George	1	1	0	0	2
Greene	0	2	0	0	2
Grenada	0	1	1	0	2
Hancock	0	1	1	0	2
Harrison	0	4	1	2	7
Hinds	0	9	5	1	15
Holmes	0	2	0	0	2
Humphreys	0	1	0	0	1
Itawamba	0	1	1	0	2
Jackson	0	3	2	0	5
Jasper	0	1	0	0	1
Jefferson	1	0	0	0	1
Jeff Davis	0	1	0	0	1
Jones	0	1	3	0	4
Kemper	0	1	0	0	1
Lafayette	0	0	1	1	2
Lamar	0	1	1	0	2
Lauderdale	1	5	3	0	9
Lawrence	0	1	0	0	1
Leake	1	1	0	0	2
Lee	0	1	3	0	4
Leflore	0	2	0	1	3
Lincoln	1	2	1	0	4
Lowndes	0	2	2	0	4

Table IX

Nursing Facility Facilities by Bed Size and County as of December 31, 2014

	Under 60	60 to 119	120 to 179	180 to 239	Total
Madison	0	3	2	0	5
Marion	0	3	0	0	3
Marshall	0	1	1	0	2
Monroe	0	1	2	0	3
Montgomery	0	0	1	0	1
Neshoba	0	1	2	0	3
Newton	0	1	1	0	2
Noxubee	0	1	0	0	1
Oktibbeha	0	2	0	0	2
Panola	0	1	1	0	2
Pearl River	0	0	2	0	2
Perry	0	1	0	0	1
Pike	1	0	2	0	3
Pontotoc	1	2	0	0	3
Prentiss	0	2	0	0	2
Quitman	0	1	0	0	1
Rankin	2	7	0	1	10
Scott	1	0	1	0	2
Sharkey	1	0	0	0	1
Simpson	0	1	1	0	2
Smith	0	0	1	0	1
Stone	1	1	0	0	2
Sunflower	0	3	0	0	3
Tallahatchie	0	1	0	0	1
Tate	0	0	1	0	1
Tippah	1	1	1	0	3
Tishomingo	0	2	0	0	2
Tunica	0	1	0	0	1
Union	0	1	1	0	2
Walthall	0	2	0	0	2
Warren	0	3	1	0	4
Washington	0	5	0	0	5
Wayne	0	1	0	0	1
Webster Wilkinson	1 0	1	0	0	2
Wilkinson Winston	0	1	0	0	1 2
Yalobusha	0	0	1	0	1
	0	1	0	1	2
Yazoo	U	1	U	Ţ	2

Table X

Patients Served During 2014
in Nursing Facilities by Age Group and Sex

Age	Total	Percent
Total	39,386	100.0
<18	3	0.0
18-44	662	1.7
45-64	5,582	14.2
65-74	8,442	21.4
75-84	12,516	31.8
>=85	12,181	30.9
Sex	39,386	100.0
Male	14,727	37.4
Female	24,659	62.6

Table XI

Number of Nursing Facility Patients by Sex in 2014

	Total	Male	Female
Total Patients December 31, 2013	16,605	5,716	10,889
New Admissions	22,781	9,011	13,770
Discharges	18,650	7,351	11,299
Deaths	4,006	1,573	2,433
Total Patients December 31, 2014	16,730	5,803	10,927

Table XII

Ambulation Status of Patients in Nursing Facilities as of December 31, 2014 and Total Days of Patient Care

	Total	Percent
Total	16,730	100.0
Ambulant	6,173	36.9
Non-ambulant	10,557	63.1
Total Patient Days	5,823,004*	

^{*}Eight nursing facilities were unable to provide patient days.

Table XIII
2014 Nursing Facility Admissions

	Total	Percent
Total	22,781	100.0
Hospital	18,985	83.3
Another Nursing Home	1,360	6.0
Own or Relatives Home	2,054	9.0
Other	382	1.7

Table XIV
2014 Nursing Home Admissions by Fee Source

	Total	Percent
Total	22,781	100.0
Medicare	16,431	72.1
Medicaid	3,219	14.1
Patients and/or Relatives	1,152	5.1
VA Sponsored	180	0.8
Welfare Only	6	0.0
Welfare and Other Services	2	0.0
All Other Sources	1,791	7.9

Table XV

Destination of Patients Discharged from Nursing Homes During 2014

	Total	Percent
Total	22,656	100.0
Deaths	4,006	17.7
Live Discharges	18,650	82.3
Returned to Own or Relatives' Home	10,011	53.7
Transferred to Hospital	6,747	36.2
Transferred to Another Nursing Home	1,497	8.0
All Others	395	2.1

Table XVI
2014 Selected Skilled Nursing Facility Data

		Total	Total
County	Patient Days	Admissions	Patients Served
Total	5,823,004	22,781	39,386
Adams	71,716	376	571
Alcorn	84,789	593	829
Amite	27,936	71	149
Attala	86,640	222	445
Benton	20,941	43	99
Bolivar	117,718	355	682
Calhoun	48,895	91	219
Carroll	18,939	49	102
Chickasaw	44,927	94	217
Choctaw	21,026	18	73
Claiborne	21,098	51	107
Clarke	42,448	84	204
Clay	45,058	181	291
Coahoma	53 , 515	176	323
Copiah	57 , 872	169	320
Covington	92,606	194	456
DeSoto	108,439	868	1,160
Forrest	117,772	556	1,016
Franklin	19,711	61	111
George	27,103	160	228
Greene	41,080	91	198
Grenada	72,211	251	457
Hancock	65,682	361	528
Harrison	231,290	1,644	2,263
Hinds	441,734	1,953	3,360
Holmes	43,043	124	238
Humphreys	19,291	43	93
Itawamba	61,089	461	625
Jackson	129,044	869	1,280
Jasper	39,284	33	135
Jefferson	21,535	69	123
Jeff Davis	18,936	36	86
Jones	128,176	472	861
Kemper	21,637	19	76
Lafayette	103,763	364	654
Lamar	49,213	205	325
Lauderdale	215,335	654	1,232
Lawrence	20,204	59	116
Leake	50,644	90	228
Lee	167,219	661	1,115
Leflore	116,197	330	644
Lincoln	92,950	309	565
Lowndes	123,391	468	817

Table XVI Continued
2014 Selected Skilled Nursing Facility Data

		Total	Total
County	Patient Days	Admissions	Patients Served
Madison	133 , 255	797	1,216
Marion	96 , 551	263	518
Marshall	63 , 886	361	530
Monroe	105,848	327	616
Montgomery	0	114	223
Neshoba	119 , 352	334	667
Newton	59 , 013	86	256
Noxubee	21,471	19	76
Oktibbeha	62 , 716	259	428
Panola	61,404	288	453
Pearl River	79 , 504	318	532
Perry	19 , 733	70	122
Pike	99 , 105	574	865
Pontotoc	56 , 804	151	308
Prentiss	46,959	155	273
Quitman	18 , 978	28	78
Rankin	303,062	1,137	1 , 985
Scott	49,426	105	238
Sharkey	16,942	51	98
Simpson	56,457	120	287
Smith	29 , 852	50	132
Stone	41,255	174	278
Sunflower	85 , 781	210	442
Tallahatchie	32,011	50	143
Tate	0	136	248
Tippah	74,796	295	501
Tishomingo	54 , 768	234	381
Tunica	19,342	53	107
Union	56 , 373	223	373
Walthall	40,851	94	208
Warren	121,125	557	885
Washington	117,242	375	689
Wayne	31 , 954	45	134
Webster	52 , 919	160	296
Wilkinson	29,624	55	136
Winston	39,427	172	342
Yalobusha	42,945	41	161
Yazoo	80,176	322	540

Table XVII

ICF-IID Bed Count, Patient Census, Patients Served and New Admissions as of December 31, 2014

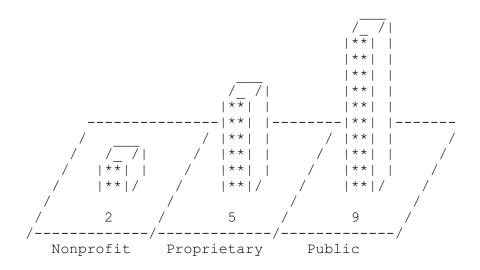
	2012	2013	2014
Counties with ICF-IIDs on December 31:	9	9	9
ICF-IIDs on December 31:	16	16	16
Bed Count on December 31:	2,816	2,653	2,614
Patients on December 31:	2,568	2,481	2,401
Patients Served During the Year:	2,883	2,828	2,679
New Admissions During the Year:	206	239	210
Live Discharges During the Year:	269	298	243
Deaths During the Year:	46	49	35
Patient Days During the Year:	952 , 327	905,129	872 , 161

Appendix B has data for 1981-2011

Table XVIII

ICF-IID Bed Count, Patient Census, Patients Served, and New Admissions as of December 31, 2014

	Facil	Facilities		ed Beds	S	
	Number	Percent	Number	Percent		
Total	16	100.00	2,614	100.00		
Proprietary Nonprofit Public	5 2 9	31.25 12.50 56.25	669 65 1,880	25.59 2.49 71.92		



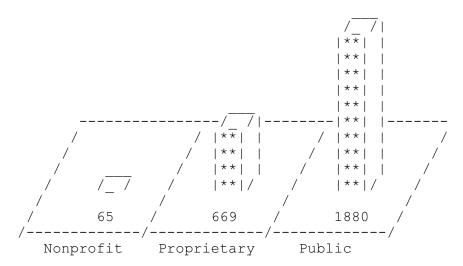


Table XIX

ICF-IID Employees and Percentage Distribution

By Title and Whether Full-Time or Part-Time as of December 31, 2014

	Tota	al	Full-	-Time	Part	-Time
Employees by Type	Number	Percent	Number 1	Percent	Number	<u>Percent</u>
Total	4,896	100.0	4,606	100.0	290	100.0
Administrator	109	2.2	106	2.3	3	1.0
Clerical	149	3.0	137	3.0	12	4.1
R.N.	139	2.8	115	2.5	24	8.3
L.P.N.	327	6.7	285	6.2	42	14.5
Aide, Orderly	2,760	56.4	2,653	57.6	107	36.9
Maid, Housekeeper	90	1.8	82	1.8	8	2.8
Laundry Worker	36	0.7	30	0.7	6	2.1
Dietitian (ADA)	27	0.6	14	0.3	13	4.5
Food Service Supervisor	21	0.4	21	0.5	0	0.0
Cook, Other Food Worker	173	3.5	161	3.5	12	4.1
Physical Therapist	17	0.3	4	0.1	13	4.5
Pharmacist	27	0.6	5	0.1	22	7.6
Other	1,021	20.9	993	21.6	28	9.7

Table XX

Licensed Bed Capacity and Beds Set Up and Staffed for ICF-IIDs as of December 31, 2014

		Licensed	Beds Set Up
Nursing Facility	County	Beds	and Staffed
Total		2,614	2,542
Alexander Milne Development Services	Jones	45	45
Canton Manor	Madison	132	132
Clover Circle ICF-IID	Jones	131	131
Delta Manor	Coahoma	132	132
Hillside ICF-IID	Jones	95	95
Hudspeth Regional Center	Rankin	415	401
Lincoln Residential Center	Lincoln	140	140
Millcreek ICF-IID	Simpson	125	125
Mississippi Adolescent Center	Lincoln	32	32
Paul D Cotten ICF-IID	Jones	94	94
Pecan Grove ICF-IID	Jones	228	218
Rolling Hills Developmental Center	Oktibbeha	140	140
Son Valley	Madison	20	20
South Mississippi ReegionalCenter	Harrison	240	240
W L Jaquith	Simpson	160	150
Woodlane IC-IID	Lafayette	485	447

Table XXI

2014 ICF-IID Licensed Beds, Occupancy Rates and Average Daily Census

Pa ailitu	Licensed	Occ	A D.C
Facility	Beds	Rate	ADC
Total	2,614	91.41	2,389.50
Coahoma County Delta Manor	132	99.96	131.94
Harrison County South Mississippi Regional Center	240	94.26	226.20
Jones County Alexander Milne Development Services Clover Circle ICF-IID Hillside ICF-IID Paul D Cotten ICF-IID Pecan Grove ICF-IID	593 45 131 95 94 228	89.03 96.94 84.86 95.32 85.08 88.86	527.94 43.62 111.16 90.56 79.98 202.62
Lafayette County Woodlane ICF-IID	485	93.46	453.24
Lincoln County Lincoln Residential Center Mississippi Adolescent Center	172 140 32	98.76 100.00 93.34	169.86 140.00 29.86
Madison County Canton Manor Son Valley	152 132 20	99.64 99.60 99.86	151.46 131.48 19.98
Oktibbeha County Rolling Hills Developmental Center	140	60.82	85.16
Rankin County Hudspeth Regional Center	415	90.60	376.00
Simpson County Millcreek ICF-IID W L Jaquith	285 125 160	93.93 95.64 92.60	267.70 119.54 148.16

Table XXII

ICF-IID Bed Count by County and Type of Accommodation as of December 31, 2014

	Total				
	Licensed	Beds			
County	Beds	Set up	Private	Semi-Private	Ward
	0 61 4	0.540		4	
Total	2,614	2,542	191	1,594	757
Coahoma	132	132	5	58	69
Harrison	240	240	2	238	0
Jones	593	583	29	264	290
Lafayette	485	447	42	402	3
Lincoln	172	172	22	144	6
Madison	152	152	7	76	69
Oktibbeha	140	140	9	62	69
Rankin	415	401	27	144	230
Simpson	285	275	48	206	21

Table XXIII

ICF-IID Bed Count and Percentage Distribution
by Type of Accommodation as of December 31, 2014

	Total	Percent
Licensed Bed Capacity	2,614	100.0
Total Beds Set Up	2,542	97.2
Private	191	7.5
Semi-Private	1,594	62.7
Ward	757	29.8

Table XXIV

ICF-IIDs by Bed Size as of December 31, 2014

	Total	Percent
Total	16	100.00
<60	3	18.75
60 to 119	2	12.50
120 to 179	7	43.75
180 to 239	1	6.25
240 & up	3	18.75

Table XXV

ICF-IIDs by Bed Size and County as of December 31, 2014

	Under 60	60 - 119	120 - 179	180 - 239	240 & Up	Total
Total	3	2	7	1	3	16
Coahoma	0	0	1	0	0	1
Harrison	0	0	0	0	1	1
Jones	1	2	1	1	0	5
Lafayette	0	0	0	0	1	1
Lincoln	1	0	1	0	0	2
Madison	1	0	1	0	0	2
Oktibbeha	0	0	1	0	0	1
Rankin	0	0	0	0	1	1
Simpson	0	0	2	0	0	2

Table XXVI

ICF-IID Patients Served During 2014 by Age Group and Sex

Age	Total	Percent
Total	2,679	100.0
<18	180	6.7
18-44	1,138	42.5
45-64	1,017	38.0
65-74	263	9.8
75-84	66	2.5
>=85	15	0.6
Sex	2 , 679	100.0
Male	1,569	58.6
Female	1,110	41.4

Table XXVII

Number of ICF-IID Facility Patients by Sex in 2014

	Total	Male	Female
Total Patients December 31, 2013	2,469	1 434	1,035
New Admissions	210	135	75
Discharges	243	161	82
Deaths	35	16	19
Total Patients December 31, 2014	2,401	1,392	1,009

Table XXVIII

Ambulation Status of ICF-IID Patients
as of December 31, 2014 and Total Days of Patient Care

	Total	Percent
Total Patients	2,401	100.0
Ambulant Patients	1,840	76.6
Non-Ambulant Patients	561	23.4
Total Patient Days	872 , 161	

Table XXIX
2014 ICF-IID Admissions

	Total	Percent
Total	210	100.0
Hospital	21	10.0
Another Nursing Home	44	21.0
Own or Relatives' Home	121	57.6
Other	24	11.4

Table XXX
2014 ICF-IID Admissions be Fee Source

	Total	Percent
Total	210	100.0
Medicare	0	0.0
Medicaid	209	99.5
Patients and/or Relatives	1	0.5
VA Sponsored	0	0.0
Welfare Only	0	0.0
Welfare and Other Sources	0	0.0
All Other Sources	0	0.0

Table XXXI

Destination of ICF-IID Patients Discharged During 2014

	Total	Percent
Total	278	100.0
Deaths	35	12.6
Live Discharges	243	87.4
Returned to Own or Relatives Home	69	28.4
Transferred to Hospital	22	9.1
Transferred to Another Nursing Home	56	23.0
All Others	96	39.5
	3 0	03.0

Table XXXII

2014 Selected ICF-IID Facility Data

	Patient Days	Total Admissions	Total Patients Served
Total	872,161	210	2,679
Coahoma Harrison Jones Lafayette Lincoln Madison Oktibbeha Rankin Simpson	48,159 82,564 192,696 165,434 62,002 55,278 31,080 137,239 97,709	9 10 32 17 33 18 8 14 69	141 238 576 474 201 170 148 394 337

Table XXXIII

Psychiatric Residential Treatment Facility Bed Count, Patient Census,
Patients Served and New Admissions as of December 31, 2014

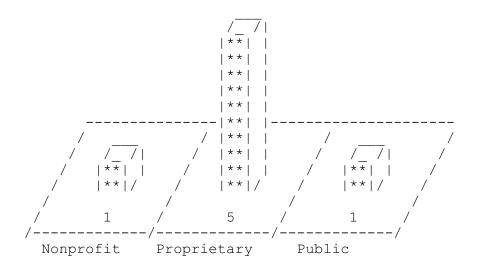
	2012	2013	2014
Counties with Facilities on December 31:	7	7	7
Facilities on December 31:	7	7	7
Bed Count on December 31:	346	346	346
Patients on December 31:	330	331	359
Patients Served During the Year:	1,080	1,088	1,114
New Admissions During the Year:	744	758	757
Live Discharges During the Year:	750	757	755
Deaths During the Year:	0	0	0
Patient Days During the Year:	121,955	118,759	121,203

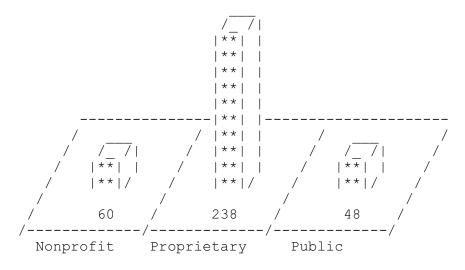
Appendix B has data for 1994-2011

Table XXXIII

Psychiatric Residential Treat Facility Ownership and Percentage Distribution by Number of Facilities and Licensed Beds as of December 31, 2014

	Facil	Facilities		sed Beds
	Number	Percent	Number	Percent
Total	7	100.00	346	100.00
Proprietary Nonprofit Public	5 1 1	71.43 14.29 14.29	238 60 48	68.79 17.34 13.87





Psychiatric Residential Treatment Facility Employees and Percentage Distribution By Title and Whether Full-Time or Part-Time as of December 31, 2014

	Tot	al	Full-	-Time	Part	-Time
Employees by Type	Number	Percent	Number :	Percent	Number	Percent
Total	903	100.0	713	100.0	190	100.0
Administrator	17	1.9	17	2.4	0	0.0
Clerical	42	4.7	40	5.6	2	1.1
R.N.	61	6.8	50	7.0	11	5.8
L.P.N.	31	3.4	26	3.6	5	2.6
Aide, Orderly	488	54.0	368	51.6	120	63.2
Maid, Housekeeper	26	2.9	22	3.1	4	2.1
Laundry Worker	2	0.2	2	0.3	0	0.0
Dietitian (ADA)	5	0.6	0	0.0	5	2.6
Food Service Supervisor	5	0.6	4	0.6	1	0.5
Cook, Other Food Worker	32	3.5	22	3.1	10	5.3
Physical Therapist	1	0.1	0	0.0	1	0.5
Pharmacist	5	0.6	2	0.3	3	1.6
Other	188	20.8	160	22.4	28	14.7

Table XXXVI

Licensed Bed Capacity and Beds Set Up and Staffed for Psychiatric Residential Treatment Facilities as of December 31, 2014

Facility	County	Licensed Beds	Beds Set Up and Staffed
Total		346	346
Cares Center	Hinds	60	60
Diamond Grove Center	Winston	30	30
Millcreek of Pontotoc	Pontotoc	51	51
Millcreek Psy/Res Treatment Facility	Simpson	57	57
Parkwood Behavioral Health System	DeSoto	40	40
Specialized Treatment Facility	Harrison	48	48
The Crossings	Lauderdale	60	60

Table XXXVII

2014 Psy/Res Treatment Facility Licensed Beds, Occupancy Rates and Average Daily Census

<u>Facility</u>	Licensed Beds	Occ Rate	ADC
Total	346	95.97	332.06
DeSoto County Parkwood Behavioral Health System	40	88.14	35.26
Harrison County Specialized Treatment Facility	48	90.14	43.26
Hinds County Cares Center	60	97.78	58.66
Lauderdale County The Crossings	60	100.00	60.00
Pontotoc County Millcreek of Pontotoc	51	100.00	51.00
Simpson County Millcreek Psy/res Treatment Facility	57	95.28	54.30
Winston County Diamond Grove Center	30	98.58	29.58

Table XXXVIII

Psychiatric Residential Treatment Facility Bed Count by County and Type of Accommodation as of December 31, 2014

	Total				
	Licensed	Beds		Semi	
County	Beds	Set up	Private	Private	Ward
Total	346	346	59	154	133
				_	
DeSoto	40	40	0	0	40
Harrison	48	48	36	12	0
Hinds	60	60	4	56	0
Lauderdale	60	60	0	6	54
Pontotoc	51	51	15	0	36
Simpson	57	57	4	50	3
Winston	30	30	0	30	0

Psychiatric Residential Treatment Facility Bed Count and Percentage Distribution by Type of Accommodation as of December 31, 2014

Table XXXIX

	Total	Percent
Licensed Bed Capacity	346	100.0
Total Beds Set Up and Staffed	346	100.0
Private	59	17.1
Semi-Private	154	44.5
Ward	133	38.4

Table XL

Patients Served During 2014
in Psychiatric Residential Treatment Facilities
by Age Group and Sex

Age	Total	Percent
Total	1,114	100.0
<18	1,076	96.6
18-44	38	3.4
45-64	0	0.0
65-74	0	0.0
75-84	0	0.0
>=85	0	0.0
Sex	1,114	100.0
Male	746	67.0
Female	368	33.0

Table XLI

Number of Psychiatric Residential Treatment Facility
Patients by Sex in 2014

	Total	Male	Female
Total Patients December 31, 2013	357	245	112
New Admissions	757	501	256
Live Discharges	755	492	263
Died	0	0	0
Total Patients December 31, 2014	359	254	105

Table XLII

Ambulation Status of Patients in Psychiatric Residential Treatment Facilities as of December 31, 2014 and Total Days of Patient Care

	Total	Percent
Total Patients	359	100.0
Ambulant Patients	330	91.9
Non-Ambulant Patients	29	8.1
Total Patient Days	121,203	

Table XLIII
2014 Residential Psychiatric Treatment Facility Admissions

	Total	Percent
Total	757	100.0
Hospital	265	35.0
Another Nursing Home	30	4.0
Own or Relatives Home	242	32.0
Other	220	29.0

Table XLIV

2014 Psychiatric Residential Treatment Facility
Admissions by Fee Source

	Total	Percent
Total	757	100.0
Medicare	0	0.0
Medicaid	722	95.4
Patients and/or Relatives	12	1.6
VA	0	0.0
Welfare	0	0.0
Welfare and Other	0	0.0
Other	23	3.0

Table XLV

Destination of Patients Discharged
from Psychiatric Residential Treatment Facilities During 2014

	Total	Percent
Total	755	100.0
Deaths	0	0.0
Live Discharges	755	100.0
Returned to Own or Relatives Home	472	62.5
Transferred to Hospital	154	20.4
Transferred to Another Nursing Home	0	0.0
All Others	129	17.1

Table XLVI
2014 Selected Psychiatric Residential Treatment Facility Data

County	Patient Days	Admissions	Total Patients Served
Total	121,203	757	1,114
DeSoto Harrison Hinds Lauderdale Pontotoc Simpson Winston	12,867 15,792 21,413 21,900 18,615 19,821 10,795	101 91 157 104 112 128 64	166 131 210 164 164 185 94

Table XLVII

Personal Care Home Bed Count, Patient Census, Patients Served and New Admissions as of December 31, 2014

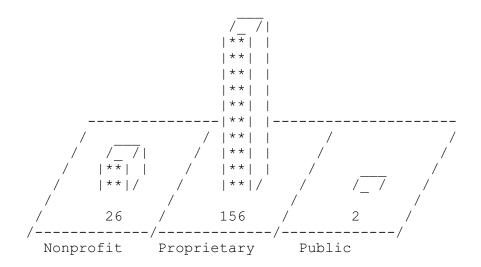
	2012	2013	2014
Counties with Facilities on December 31:	59	60	60
Facilities on December 31:	172	177	184
Bed Count on December 31:	5,771	6,211	6 , 529
Patients on December 31:	4,349	4,628	4,956
Patients Served During the Year:	6,430	6,737	6,907
New Admissions During the Year:	2,274	2,352	2,327
Live Discharges During the Year:	1,558	1,538	1,399
Deaths During the Year:	523	571	552
Patient Days During the Year:	1,303,457	1,318,940	1,348,029

Appendix B has data for 1966-2011

Table XLVII

Personal Care Home Ownership and Percentage Distribution by Number of Homes and Licensed Beds as of December 31, 2014

	Facil	Facilities		ed Beds
-	Number	Percent	Number	Percent
Total	184	100.00	6,529	100.00
Proprietary Nonprofit Public	156 26 2	84.78 14.13 1.09	5 , 646 823 60	86.48 12.61 0.92



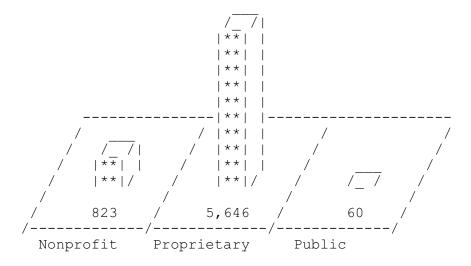


Table XLIX

Personal Care Home Employees and Percentage Distribution
By Title and Whether Full-Time or Part-Time as of December 31, 2014

	То	tal	Full	L-Time	Part	-Time
Employees by Type	Number	Percent	Number	Percent	Number	Percent
Total	4,859	100.0	3,453	100.0	1,406	100.0
Administrator	196	4.0	191	5.5	5	0.4
Clerical	158	3.3	129	3.7	29	2.1
R.N.	188	3.9	92	2.7	96	6.8
L.P.N.	650	13.4	430	12.5	220	15.6
Aide, Orderly	2,223	45.8	1,648	47.7	575	40.9
Maid, Housekeeper	276	5.7	212	6.1	64	4.6
Laundry Worker	64	1.3	54	1.6	10	0.7
Dietitian (ADA)	80	1.6	14	0.4	66	4.7
Food Service Supervisor	91	1.9	81	2.3	10	0.7
Cook, Other Food Worker	614	12.6	397	11.5	217	15.4
Physical Therapist	15	0.3	6	0.2	9	0.6
Pharmacist	17	0.3	6	0.2	11	0.8
Other	285	5.9	196	5.7	89	6.3

Table L

Licensed Bed Capacity and Beds Set Up and Staffed for Personal Care Homes as of December 31, 2014

Facility	County	Licensed Beds	Beds Set Up and Staffed
Total		6,529	5,487
Affordable Senior Care	DeSoto	15	15
Alden Pointe	Lamar	45	30
Aldersgate Personal Care	Lauderdale	58	46
Alpha Omega Personal Care Home	Hinds	13	13
Amelia's Garden Assisted Living	George	15	15
Aston Court Retirement Community	Pike	50	24
Atwood Personal Care Home Noxapater	Winston	17	6
Atwood Personal Care Home Philadelphia	Neshoba	34	32
Atwood Personal Care Home #2	Attala	30	30
Autumn Light Personal Care Home	Hinds	23	23
Avonlea Assisted Living	Lee	72	67
Bee Hive Homes of Carthage	Leake	16	16
Bee Hive Homes of Forest	Scott	13	13
Bee Hive Homes of Louisville	Winston	20	20
Bee Hive Homes of Marion	Lauderdale	16	16
Bee Hive Homes of Newton	Newton	12	12
Bee Hive Homes of Philadelphia	Neshoba	16	16
Belmont Gardens Personal Care Home	Warren	32	20
Blueberry Hill Personal Care Home	Pearl Rive		9
Booneville Assisted Living	Prentiss	36	36
Brandon Court	Rankin	6	6
Briar Hill Rest Home Personal Care Home	Rankin	2	2
Brooklyn Hall Personal Care Home	Choctaw	14	13
Brookwood Villa Personal Care Home	Wayne	36	17
Bruce Community Living Center	Calhoun	20	20
Buckman Enrichment Home	Tate	20	20
Camellia Estates	Pike	48	48
Carrington House	Tishomingo	25	19
Chapman Oaks	Harrison	15	14
Charleston Place	Itawamba	44	44
Christian Care	Madison		31
		31 46	42
Christopher's Personal Care Home	Marshall	-	
Church Street Manor	Pontotoc	40	40
Cleveland Personal Care Home Community	Bolivar	85	85
Collegeview Personal Care Home	Lowndes	6	6
Comfortcare Assisted Living	Jones	12	12
Community Development Assisted Living	Perry	13	13
Community Development Assisted Living #1	Perry	17	17
Community Development Assisted Living #2	Perry	12	12
Cottonwood Manor	Jones	24	24
Country Comfort	Forrest	15	12
Country Cottage	Alcorn	29	28

Table L Continued

Licensed Bed Capacity and Beds Set Up and Staffed for Personal Care Homes as of December 31, 2014

Facility	County		Beds Set Up
Facility	County	Beds	and Staffed
Country Meadow Personal Care Home	Leflore	18	11
Countrywood Manor	Itawamba	46	35
Covington Ridge	Covington	36	29
Destiny Manor	Washington	11	11
Dogwood Plantation	Alcorn	40	19
Dogwood Plantation of Fulton	Itawamba	36	26
Dogwood Plantation of New Albany	Union	24	20
Dunbar Village Courtyard	Hancock	10	10
Eldercare Personal Care Home	Hinds	11	11
Elderly Care Center	Noxubee	15	14
Emeritus at Biloxi	Harrison	105	91
Emeritus at Forrest PARK	Forrest	90	81
Emeritus at Heritage House	Rankin	110	97
Emeritus at Oxford	Lafayette	90	85
Emeritus at Pine Meadow	Forrest	56	46
Emeritus at Ridgeland Pointe	Madison	100	88
Emeritus at Trace Pointe	Hinds	108	108
Erie Street Personal Care Home	Hinds	11	10
Eva's Place	George	25	19
Extra Care Personal Care Home	Jones	10	10
EZ Living Residential Services Fairfield of Batesville	Hancock Panola	20 54	20 49
Falcon Crest Personal Care Home	Forrest	15	15
Fernbrooke Personal Care Home	Chickasaw	18	13
Fisher Care	Lauderdale	8	8
Flowers Glen Personal Care	Coahoma	36	9
Fondern Cove Assisted Living	Hinds	18	18
Garden Suites Assisted Living	Monroe	22	18
Genesis Personal Care Home	Hinds	19	19
Golden Meadow	Clarke	15	6
Graceland of Grenada	Grenada	63	47
Harmony Court Assisted Living	Hinds	105	105
Haven Hall Healthcare	Lincoln	15	11
Haven House	Marion	14	14
Heritage House Assisted Living	Warren	41	41
Hermitage Gardens of Oxford	Lafayette	55	54
Hermitage Gardens of Southaven	DeSoto	65	59
House of Faith	Hinds	15	15
In Loving Arms	Pearl Rive:	r 15	13
Indywood	Sunflower	29	29
Indywood Estate	Bolivar	39	32
Indywood Glen Personal Care	Leflore	62	50
Lakeview Nursing Center Personal Care Home	Harrison	10	3
Lakeview Place	Simpson	15	15

Table L Continued

Licensed Bed Capacity and Beds Set Up and Staffed for Personal Care Homes as of December 31, 2014

		Licensed	Beds Set Up
Facility	County	Beds	and Staffed
Lawson Personal Care Home	Bolivar	13	7
Lemoyne Place	Harrison	48	43
Life Pointe Village at Southaven	DeSoto	101	74
Love & Gracious Personal Care Home	Hinds	11	11
Lynn Wood Senior Care	Jones	12	12
Madden Lighthouse	Leake	24	24
Magnolia Gardens Assisted Living Ellisville	Jones	20	20
Magnolia Gardens Assisted Living Laurel	Jones	56	56
Magnolia Home	Lauderdale	14	13
Magnolia Manor	Scott	15	15
Magnolia Manor of Tupelo	Lee	122	91
Magnolia Place	Lamar	18	14
Magnolia Place of New Albany	Union	40	34
Magnolia Village	Adams	46	45
Magnolia Gardens of Greenville	Washington	48	41
McAllister's Personal Care Home	Hinds	11	11
McCoy Personal Care Home	Lauderdale	15	15
Methodist Home Road Living Center	Hinds	15	15
Miss Bernice's House	Holmes	18	18
Mississippi Cares Residental Home	Hinds	24	24
Mitchell Center	Lee	60	51
Montgomery Gardens Senior Living	Oktibbeha	36	2
New Country Living Personal Care Home	Pearl Rive	14	14
New Horizon Residential Living	Lowndes	12	9
North Grove Assisted Living	Hinds	34	34
Northview Villa Personal Care	Jones	54	18
Oak Tree Manor Assisted Living	Monroe	51	50
OakWood Manor	Noxubee	18	9
Old Ladies Home	Madison	20	20
Olive Grove Terrace & Arbor	DeSoto	94	84
One Magnolia Place	Harrison	60	32
Our Place Personal Care Home	Pearl Rive	12	11
Paradise Cove Assisted Living	Hinds	6	6
Paradise Personal Care Home	Claiborne	5	5
Parker's Personal Care Home	Hinds	16	16
Peach Tree Village	Rankin	71	71
Phillips Personal Care Home	Itawamba	14	14
Plain View Assisted Living	Rankin	55	11
Pressicare	Monroe	10	10
Providence PCC of Senatobia	Tate	70	62
Provision Living at Hattiesburg	Lamar	100	86
Residence at Bay Cove	Harrison	142	102
Rest Haven	Clarke	15	15
Restorations Assisted Living Facility	Washington	15	15

Table L Continued

Licensed Bed Capacity and Beds Set Up and Staffed for Personal Care Homes as of December 31, 2014

		Licensed	-
Facility	County	Beds	and Staffed
Riggs Manor Retirement Community	Hinds	56	47
River Birch Estate Assisted Living	Newton	21	16
Riverbirch Residence	Lee	30	30
Rosewood Residences	Lee	75	47
Ruleville Nursing & Rehab	Sunflower	11	9
Saltillo Assisted Living	Lee	63	47
Samaritan Garden Personal Care Home	Lee	32	28
Seashore Oaks Assisted Living	Harrison	42	42
Seasons	Madison	10	10
Serenity Springs Personal Care Home	Harrison	8	8
Settlers Pointe Personal Care Home	Jackson	10	10
Shady Glen Retirement Village	Carroll	15	11
Shanell's Assisted Living	Hinds	15	15
Shirley's Personal Care Home	Sunflower	12	12
Silas Personal Care Home	Hinds	16	16
Silvercreek Retirement Community	DeSoto	118	88
Silverleaf Manor	Lauderdale	97	90
Sincere Home Care	Hinds	14	14
Smith Manor	George	15	15
Southern Living Specialty Care	Wayne	25	19
Southern Magnolia Estates Personal Care 1	Tishomingo	37	29
Southern Magnolia Estates Personal Care 2	Tishomingo	18	15
Southern Magnolia Estates Personal Care Home	Tishomingo	37	28
Sparrow Hills	George	26	21
St Catherine's Village Campbell Cove	Madison	36	36
St Catherine's Village Marian Hall	Madison	60	60
St David Personal Care Home	Hinds	8	8
Stone County Nursing & Rehab Center	Stone	1	1
Strong River Villa	Simpson	15	4
Summerland Manor	Jasper	48	23
The Arrington	Lowndes	70	58
The Blake at Flowood	Rankin	130	81
The Blake at Township	Madison	115	90
The Claiborne at Hattiesburg	Forrest	72	72
The Cove at Seashore Highlands	Harrison	65	41
The Gardens	Jackson	72	68
The Grove	Marion	8	8
The Landmark Community	Prentiss	40	40
The Orchard Personal Care	Madison	78	78
The Sunshine Inn	Union	20	20
Timeless Grace Assisted Living	Pearl River		15
Trinity Personal Care	Lowndes	62	52
Utopia Assisted Living	Hinds	20	20
Vicker's Personal Care Home	Webster	13	10

Table L Continued

Licensed Bed Capacity and Beds Set Up and Staffed for Personal Care Homes as of December 31, 2014

		Licensed	Beds Set Up
Facility	County	Beds	and Staffed
Vicker's Personal Care Home	Oktibbeha	18	16
Villa South Assisted Living	Rankin	50	41
Waverly Care Home	Clay	21	21
Wellington Place	Washington	55	31
Wesley Meadows Retirement Community	DeSoto	38	38
Willard F Bond Home	Madison	40	30
Wisteria Gardens	Rankin	6	6
Wisteria Manor Personal Care Home	Clarke	30	21
Woodland Court Personal Care Home	Newton	41	31
Woodland Village Nursing Center	Hancock	2	2

Table LI

2014 Personal Care Home Licensed Beds, Occupancy Rates and Average Daily Census

<u>Facility</u>	Licensed Beds	Occ Rate	ADC
Total	6,529	73.34*	3,627.06
Adams County Magnolia Village	46	82.68	38.04
Alcorn County Country Cottage Dogwood Plantation	69 29 40	67.96 86.44 54.58	46.90 25.06 21.84
Attala County Atwood Personal Care Home #2	30	N/A	N/A
Bolivar County Cleveland Personal Care Home Community Indywood Estate Lawson Personal Care Home	137 85 39 13	89.24 89.08 89.56 N/A	110.66 75.72 34.94 N/A
Calhoun County Bruce Community Living Center	20	63.60	12.72
Carroll County Shady Glen Retirement Village	15	N/A	N/A
Chickasaw County Fernbrooke Personal Care Home	18	34.92	6.28
Choctaw County Brooklyn Hall Personal Care Home	14	89.90	12.58
Claiborne County Paradise Personal Care Home	5	N/A	N/A
Clarke County Golden Meadow Rest Haven Wisteria Manor Personal Care Home	60 15 15 30	47.82 59.36 N/A 42.06	21.52 8.90 N/A 12.62
Clay County Waverly Care Home	21	78.46	16.48
Coahoma County Flowers Glen Personal Care	36	26.86	9.68

Table LI Continued

2014 Personal Care Home Licensed Beds, Occupancy Rates and Average Daily Census

<u>Facility</u>	Licensed Beds	Occ Rate	ADC
Carrie at an Carreto			
Covington County Covington Ridge	36	67.70	24.36
DeSoto County	431	72.21	300.40
Affordable Senior Care	15	N/A	N/A
Hermitage Gardens of Southaven	65	87.00	56.56
Life Pointe Village at Southaven	101	73.06	73.80
Olive Grove Terrace & Arbor	94	55.12	51.82
Silvercreek Retirement Community	118	74.02	87.36
Wesley Meadows Retirement Community	38	81.24	30.86
Forrest County	248	69.85	162.76
Country Comfort	15	80.00	12.00
Emeritus at Forrest Park	90	100.00	90.00
Emeritus at Pine Meadow	56	100.00	56.00
Falcon Crest Personal Care Home	15	N/A	N/A
The Claiborne at Hattiesburg	72	6.62	4.76
George County	81	90.89	46.36
Amelia's Garden Assisted Living	15	N/A	N/A
Eva's Place	25	100.00	25.00
Smith Manor	15	N/A	N/A
Sparrow Hills	26	82.12	21.36
Grenada County			
Graceland of Grenada	63	78.92	49.72
Hancock County	32	54.38	5.44
Dunbar Village Courtyard	10	54.38	5.44
EZ Living Residential Services	20	N/A	N/A
Woodland Village Nursing Center	2	N/A	N/A
Harrison County	495	59.38	117.58
Chapman Oaks	15	77.20	11.58
Emeritus at Biloxi	105	N/A	N/A
Lakeview Nursing Center Personal Care Home	10	29.20	2.92
Lemoyne Place	48	100.00	48.00
One Magnolia Place	60	41.70	25.02
Residence at Bay Cove	142	N/A	N/A
Seashore Oaks Assisted Living	42	N/A	N/A
Serenity Springs Personal Care Home	8	N/A	N/A
The Cove at Seashore Highlands	65	46.24	30.06

Table LI Continued

2014 Personal Care Home Licensed Beds, Occupancy Rates and Average Daily Census

	Licensed	Occ	
Facility	Beds	Rate	ADC
Hinds County	569	51.70	298.02
Alpha Omega Personal Care Home	13	84.62	11.00
Autumn Light Personal Care Home	23	100.00	28.00
Eldercare Personal Care Home	11	N/A	N/A
Emeritus at Trace Pointe	108	100.00	108.00
Erie Street Personal Care Home	11	N/A	N/A
Fondern Cove Assisted Living	18	N/A	N/A
Genesis Personal Care Home	19	N/A	N/A
Harmony Court Assisted Living	105	44.02	46.22
House of Faith	15	N/A	N/A
Love & Gracious Personal Care Home	11	N/A	N/A
McAllister's Personal Care Home	11	100.00	11.00
Methodist Home Road Living Center	15	N/A	N/A
Mississippi Cares Residental Home	24	N/A	N/A
North Grove Assisted Living	34	86.22	29.32
Paradise Cove Assisted Living	6	48.90	2.98
Parker's Personal Care Home	16	100.00	16.00
Riggs Manor Retirement Community	56	81.26	45.50
St David Personal Care Home	8	N/A	N/A
Shanell's Assisted Living	15	N/A	N/A
Silas Personal Care Home	16	N/A	N/A
Sincere Home Care	14	N/A	N/A
Utopia Assisted Living	20	N/A	N/A
ocopia Assisted Hiving	20	IV/ A	IV/ A
Holmes County			
Miss Bernice's House	18	64.54	11.62
miss beinice s nouse	10	04.54	11.02
Itawamba County	140	69.10	96.74
Charleston Place	44	80.46	35.40
Countrywood Manor	46	74.82	34.42
Dogwood Plantation of Fulton	36	71.40	25.70
Phillips Personal Care Home	14	8.70	1.22
inititips retsonar care nome	11	0.70	1 • 2 2
Jackson County	82	24.50	17.64
Settlers Pointe Personal Care Home	10	N/A	N/A
The Gardens	72	24.50	17.64
The Gardens	12	24.30	17.04
Jasper County			
Summerland Manor	48	40.78	19.56
Summeriand Manor	40	40.70	19.36
Jones County	188	67.98	96.54
<u>-</u>			
Comfortcare Assisted Living	12	33.34	4.00
Cottonwood Manor	24	N/A	N/A
Extra Care Personal Care Home	10	N/A	N/A

Table LI Continued

2014 Personal Care Home Beds, Occupancy Rates and Average Daily Census

	Licensed	Occ	
<u>Facility</u>	Beds	Rate	ADC
	1.0	37 / 7	27 / 7
Lynn Wood Senior Care	12	N/A	N/A
Magnolia Gardens Assisted Living Ellisville	20	99.78	19.96
Magnolia Gardens Assisted Living Laurel	56	97.48	54.58
Northview Villa Personal Care	54	33.32	18.00
Lafayette County	145	83.53	121.14
Emeritus at Oxford	90	89.82	80.84
Hermitage Gardens of Oxford	55	73.26	40.30
3			
Lamar County	163	80.64	131.44
Alden Pointe	45	72.26	32.52
Magnolia Place	18	69.02	12.42
Provision Living at Hattiesburg	100	86.50	86.50
Tandardala County	208	80.57	137.78
Lauderdale County Aldersgate Personal Care	200 58	85.62	49.66
Bee Hive Homes of Marion	16	50.74	8.12
Emeritus at Silverleaf	97	82.48	80.00
Fisher Care	8	N/A	N/A
Magnolia Home	14	N/A N/A	N/A N/A
McCoy Personal Care Home	15	N/A N/A	N/A N/A
MCCOY FEISONAL CATE NOME	13	N/A	IV/ A
Leake County	40	93.66	14.98
Bee Hive Homes of Carthage	16	93.66	14.98
Madden Lighthouse	24	N/A	N/A
Lee County	454	80.39	256.44
Avonlea Assisted Living	72	N/A	N/A
Magnolia Manor of Tupelo	122	81.96	100.00
Mitchell Center	60	80.78	48.48
RiverBirch Residence	30	95.30	28.58
Rosewood Residences	75	76.62	57.46
Saltillo Assisted Living	63	N/A	N/A
Samaritan Garden Personal Care Home	32	68.52	21.92
Leflore County	80	56.98	10.26
Country Meadow Personal Care Home	18	56.98	10.26
Indywood Glen Personal Care	62	N/A	N/A
<u> </u>	-	,	,
Lincoln County			
Haven Hall Healthcare	15	37.42	5.62

Table LI Continued

2014 Personal Care Home Licensed Beds, Occupancy Rates and Average Daily Census

Eacility	Licensed	Occ	7 DC
Facility	Beds	Rate	ADC
Lowndes County	150	73.03	109.52
Collegeview Personal Care Home	6	88.04	5.28
New Horizon Residential Living	12	40.58	4.86
The Arrington	70	67.70	47.38
Trinity Personal Care	62	83.88	52.00
Trinity reliberial oute	02	00.00	32.00
Madison County	490	78.69	306.88
Christian Care	31	54.32	16.84
Emeritus at Ridgeland Pointe	100	N/A	N/A
Old Ladies Home	20	78.08	15.62
St Catherine's Village Campbell Cove	36	92.66	33.36
St Catherine's Village Marian Hall	60	86.04	51.62
Seasons	10	19.68	1.96
The Blake at Township	115	80.86	93.00
The Orchard Personal Care	78	95.08	74.16
Willard F Bond Home	40	50.07	20.32
Marion County	22	79.95	17.60
Haven House	14	97.66	13.68
The Grove	8	48.98	3.92
Marshall County			
Christopher's Personal Care Home	46	91.34	42.02
Monroe County	83	80.35	66.70
Garden Suites Assisted Living	22	58.90	12.96
Oak Tree Manor Assisted Living	51	88.54	45.16
Pressicare	10	85.76	8.58
Na alaalaa Qaarahaa	ГО	0.6.40	12 04
Neshoba County	50	86.48 N/A	13.84
Atwood Personal Care Home Philadelphia	34	N/A 86.48	N/A
Bee Hive Homes of Philadelphia	16	86.48	13.84
Newton County	74	70.47	37.34
Bee Hive Homes of Newton	12	92.86	11.14
River Birch Estate Assisted LI	21	N/A	N/A
Woodland Court Personal Care Home	41	63.92	26.20
MOOGTANG COULT LETPONAT CATE HOME	1 1	03.94	20.20
Noxubee County	33	63.63	21.00
Elderly Care Center	15	69.16	10.38
OakWood Manor	18	59.02	10.62
04004 H4H0T	10	00.02	10.02

Table LI Continued

2014 Personal Care Home Licensed Beds, Occupancy Rates and Average Daily Census

Facility	Licensed Beds	Occ Rate	ADC
Idollicy	Deab	114.00	1100
Oktibbeha County	54	94.12	33.88
Montgomery Gardens Senior Living	36	94.12	33.88
Vicker's Personal Care Home	18	N/A	N/A
Panola County			
Fairfield of Batesville	54	86.50	46.72
Pearl River County	65	87.29	22.70
Blueberry Hill Personal Care Home	9	N/A	N/A
In Loving Arms	15	N/A	N/A
New Country Living Personal Care Home	14	94.54	13.24
Our Place Personal Care Home	12	78.84	9.46
Timeless Grace Assisted Living	15	N/A	N/A
Perry County	42	94.77	23.82
Community Development Assisted Living #1	17	95.04	16.00
Community Development Assisted Living	13	100.00	13.00
Community Development Assisted Living #2	12	90.12	10.82
Pike County	98	65.55	64.24
Aston Court Retirement Community	50	51.32	25.66
Camellia Estates	48	80.38	38.58
Pontotoc County			
Church Street Manor	40	89.02	35.60
Prentiss County	76	62.94	25.18
Booneville Assisted Living	36	N/A	N/A
The Landmark Community	40	62.94	25.18
Rankin County	430	61.88	240.04
Brandon Court	6	74.88	4.50
Briar Hill Rest Home Personal Care Home	2	N/A	N/A
Emeritus at Heritage House	110	88.18	97.00
Peach Tree Village	71	55.34	39.30
Plain View Assisted Living	55	6.60	3.62
The Blake at Flowood	130	41.65	54.14
Villa South Assisted Living	50	71.54	35.78
Wisteria Gardens	6	94.98	5.70
Scott County	28	90.12	25.24
Bee Hive Homes of Forest	13	94.10	12.24
Magnolia Manor	15	86.66	13.00

Table LI Continued

2014 Personal Care Home Licensed Beds, Occupancy Rates and Average Daily Census

Facility	Licensed Beds	Occ Rate	ADC
Simpson County	30	87.20	13.08
Lakeview Place	15	87.20	13.08
Strong River Villa	15	N/A	N/A
Stone County Stone County Nursing & Rehab Center	1	N/A	N/A
Sunflower County	52	93.88	37.56
Indywood	29	97.22	28.20
Ruleville Nursing & Rehab	11	85.06	9.36
Shirley's Personal Care Home	12	N/A	N/A
Tate County	90	0	0
Buckman Enrichment Home	20	N/A	N/A
Providence PCC of Senatobia	70	N/A	N/A
Tishomingo County	117	62.83	57.82
Carrington House	25	N/A	N/A
Southern Magnolia Estates Personal Care 1	37	59.82	22.14
Southern Magnolia Estates Personal Care 2	18	56.32	10.14
Southern Magnolia Estates Personal Care Home	37	69.00	25.54
Union County	84	94.53	60.50
Dogwood Plantation of New Albany	24	89.52	21.48
Magnolia Place of New Albany	40	97.54	39.02
The Sunshine Inn	20	N/A	N/A
Warren County	73	76.57	55.90
Belmont Gardens Personal Care Home	32	56.06	17.94
Heritage House Assisted Living	41	92.58	37.96
Washington County Destiny Manor Magnolia Gardens of Greenville Restorations Assisted Living Facility Wellington Place	129	71.13	73.26
	11	N/A	N/A
	48	84.96	40.78
	15	N/A	N/A
	55	59.06	32.48
Wayne County	61	56.82	34.66
Brookwood Villa Personal Care Home	36	47.58	17.12
Southern Living Specialty Care	25	70.14	17.54
Webster County Vicker's Personal Care Home	13	N/A	N/A
Winston County	37	84.24	16.84
Atwood Personal Care Home Noxapater	17	N/A	N/A
Bee Hive Homes of Louisville	20	84.24	16.84

^{*}Based on 5,092 beds.

Table LII

Personal Care Home Bed Count by County and Type of Accommodation as of December 31, 2014

	Total Licensed	Beds		Semi	
County	Beds	Set_up	Private	Private	Ward
Total	6,529	5,487	3,996	1,187	304
Adams	46	45	45	0	0
Alcorn	69	47	45	2	0
Attala	30	30	30	0	0
Bolivar	137	124	117	0	7
Calhoun	20	20	14	6	0
Carroll	15	11	11	0	0
Chickasaw	18	13	13	0	0
Choctaw	14	13	5	8	0
Claiborne	5	5	5	0	0
Clarke	60	42	25	2	15
Clay	21	21	17	4	0
Coahoma	36	9	9	0	0
Covington	36	29	29	0	0
DeSoto	431	358	256	102	0
Forrest	248	226	162	64	0
George	81	70	44	20	6
Grenada	63	47	47	0	0
Hancock	32	32	10	22	0
Harrison	495	376	291	70	15
Hinds	569	559	270	171	118
Holmes	18	18	0	18	0
Itawamba	140	119	87	26	6
Jackson	82	78	64	10	4
Jasper	48	23	23	0	0
Jones	188	152	64	84	4
Lafayette	145	139	133	6	0
Lamar	163	130	116	14	0
Lauderdale	208	188	157	12	19
Leake	40	40	34	6	0
Lee	454	361	283	72	6
Leflore	80	61	59	2	0
Lincoln	15	11	1	10	0
Lowndes	150	125	121	4	0
Madison	490	443	364	48	31
Marion	22	22	0	16	6
Marshall	46	42	28	14	0
Monroe	83	78	56	22	0
Neshoba	50	48	42	6	0
Newton	74	59	29	30	0
Noxubee	33	23	21	2	0
Oktibbeha	54	18	18	0	0

Personal Care Home Bed Count by County and Type of Accommodation as of December 31, 2014

	Total				
	Licensed	Beds		Semi	
County	Beds	Set_up	Private	Private	Ward
Panola	54	49	49	0	0
Pearl River	65	62	14	42	6
Perry	42	42	0	14	28
Pike	98	72	72	0	0
Pontotoc	40	40	18	22	0
Prentiss	76	76	40	36	0
Rankin	430	315	221	94	0
Scott	28	28	12	6	10
Simpson	30	19	19	0	0
Stone	1	1	1	0	0
Sunflower	52	50	28	10	12
Tate	90	82	58	24	0
Tishomingo	117	91	85	6	0
Union	84	74	52	22	0
Warren	73	61	61	0	0
Washington	129	98	61	26	11
Wayne	61	36	32	4	0
Webster	13	10	6	4	0
Winston	37	26	22	4	0

Table LIII

Personal Care Home Bed Count and Percentage Distribution by Type of Accommodation as of December 31, 2014

	Total	Percent
Licensed Bed Capacity	6,529	100.0
Total Beds Set Up	5,487	84.0
Private	3,936	72.8
Semi-Private	1,187	21.6
Ward	304	5.5

Table LIV

Personal Care Homes by Bed Size as of December 31, 2014

	Total	Percent
Total	184	100.00
<15	43	23.37
15 to 29	59	32.07
30 to 44	28	15.22
45 to 59	20	10.87
60 & up	34	18.48

Table LV

Personal Care Homes by Bed Size and County as of December 31, 2014

	Under 15	15 to 29	30 to 44	45 to 59	60 & UP	Total
Total	43	59	28	20	34	184
Adams	0	0	0	1	0	1
Alcorn	0	1	1	0	0	2
Attala	0	0	1	0	0	1
Bolivar	1	0	1	0	1	3
Calhoun	0	1	0	0	0	1
Carroll	0	1	0	0	0	1
Chickasaw	0	1	0	0	0	1
Choctaw	1	0	0	0	0	1
Claiborne	1	0	0	0	0	1
Clarke	0	2	1	0	0	3
Clay	0	1	0	0	0	1
Coahoma	0	0	1	0	0	1
Covington	0	0	1	0	0	1
DeSoto	0	1	1	0	4	6
Forrest	0	2	0	1	2	5
George	0	4	0	0	0	4
Grenada	0	0	0	0	1	1
Hancock	2	1	0	0	0	3
Harrison	2	1	1	1	4	9
Hinds	8	10	1	1	2	22
Holmes	0	1	0	0	0	1
Itawamba	1	0	2	1	0	4
Jackson	1	0	0	0	1	2
Jasper	0	0	0	1	0	1
Jones	3	2	0	2	0	7
Lafayette	0	0	0	1	1	2
Lamar	0	1	0	1	1	3
Lauderdale	2	2	0	1	1	6
Leake	0	2	0	0	0	2
Lee	0	0	2	0	5	7
Leflore	0	1	0	0	1	2
Lincoln	0	1	0	0	0	1
Lowndes	2	0	0	0	2	4
Madison	1	1	3	0	4	9
Marion	2	0	0	0	0	2
Marshall	0	0	0	1	0	1
Monroe	1	1	0	1	0	3
Neshoba	0	1	1	0	0	2
Newton	1	1	1	0	0	3
Noxubee	0	2	0	0	0	2
Oktibbeha	0	1	1	0	0	2
Panola	0	0	0	1	0	1
Pearl River	3	2	0	0	0	5

Table LV Continued

Personal Care Homes by Bed Size and County as of December 31, 2014

	Under 15	15 to 29	30 to 44	45 to 59	60 & UP	Total
Perry	2	1	0	0	0	3
Pike	0	0	0	2	0	2
Pontotoc	0	0	1	0	0	1
Prentiss	0	0	2	0	0	2
Rankin	3	0	0	2	3	8
Scott	1	1	0	0	0	2
Simpson	0	2	0	0	0	2
Stone	1	0	0	0	0	1
Sunflower	2	1	0	0	0	3
Tate	0	1	0	0	1	2
Tishomingo	0	2	2	0	0	4
Union	0	2	1	0	0	3
Warren	0	0	2	0	0	2
Washington	1	1	0	2	0	4
Wayne	0	1	1	0	0	2
Webster	1	0	0	0	0	1
Winston	0	2	0	0	0	2

Table LVI

Patients Served During 2014 in Personal Care Homes
by Age Group and Sex

Age	Total	Percent
Total	6,907	100.0
<18	0	0.0
18-44	152	2.2
45-64	618	8.9
65-74	641	9.3
75-84	2,017	29.2
>=85	3 , 479	50.4
Sex	6 , 907	100.0
Male	2,025	29.3
Female	4,882	70.7

Table LVII

Number of Personal Care Home Patients by Sex in 2014

	Total	Male	Female
Total Patients December 31, 2013	4,580	1,280	3,300
New Admissions	2,327	745	1,582
Live Discharges	1,399	426	973
Deaths	552	171	381
Total Patients December 31, 2014	4,956	1,428	3,528

Table LVIII

Ambulation Status of Patients in Personal Care Homes as of December 31, 2014 and Total Days of Patient Care

	Total	Percent
Total	4,956	100.0
Ambulant Patients	4,734	95.5
Non-Ambulant Patients	222	4.5
Total Patient Days	1,348,029	

Table LIX
2014 Personal Care Home Admissions

	Total	Percent
Total	2,327	100.0
Hospital	415	17.8
Another Nursing Home	397	17.1
Own or Relatives Home	1,302	56.0
Other	213	9.1

Table LX
2014 Personal Care Home Admissions by Fee Source

	Total	Percent
Total	2,327	100.0
Medicare	0	0.0
Medicaid	0	0.0
Patients and/or Relatives	2,062	88.6
VA Sponsored	19	0.8
Welfare Only	0	0.0
Welfare and Other Sources	0	0.0
All Other Sources	246	10.6

Table LXI

Destination of Patients Discharged from Personal Care Homes During 2014

	Total	Percent
Total	1,951	100.0
Deaths	552	28.3
Live Discharges	1,399	71.7
Returned to Own or Relatives Home	353	25.2
Transferred to Hospital	260	18.6
Transferred to Another Nursing Home	621	44.4
All Others	166	11.8

Table LXII
2014 Selected Personal Care Home Data

	Patient Days	Total Admissions	Total Patients Served
	racient bays	AdiiISSIOIIS	racients berved
Total	1,348,029	2,327	6,907
Adams	13,883	20	61
Alcorn	17 , 117	32	74
Attala	0	9	38
Bolivar	40,389	44	166
Calhoun	4,643	7	21
Carroll	0	9	9
Chickasaw	2,294	2	15
Choctaw	4,594	2	15
Claiborne	0	0	5
Clarke	7 , 855	20	46
Clay	6 , 014	6	24
Coahoma	3,530	1	13
Covington	8 , 895	9	36
DeSoto	109,643	161	454
Forrest	59,408	102	244
George	16,919	44	109
Grenada	18,147	23	76
Hancock	1,985	9	27
Harrison	42,913	164	411
Hinds	107,364	212	637
Holmes	4,240	7	21
Itawamba	35,312	42	139
Jackson	6,438	11	85
Jasper	7,143	9	27
Jones	35,236	50	173
	44,210	55	160
Lafayette Lamar	47,210	53	188
Lauderdale	50,289	90	254
	5,470	5	21
Leake Lee	93,604	131	476
	3,744	40	93
Leflore		2	93
Lincoln	2,049		
Lowndes	39 , 982	59	178
Madison	112,009	244	635
Marion	6 , 420	2	19
Marshall	15,335	21	64
Monroe	24,342	49	115
Neshoba	5 , 051	34	80
Newton	13,633	24	62
Noxubee	7,664	1	24
Oktibbeha	12,367	22	72
Panola	17,051	16	65
Pearl River	8,284	24	69

Table LXII Continued

2014 Selected Personal Care Home Data

		Total	Total
	Patient Days	Admissions	Patients Served
Perry	14,529	8	46
Pike	23,448	17	79
Pontotoc	12 , 997	14	50
Prentiss	9,188	15	60
Rankin	87 , 610	163	401
Scott	9,210	15	38
Simpson	4,774	7	20
Stone	0	0	0
Sunflower	13 , 706	29	74
Tate	0	17	99
Tishomingo	21,098	40	110
Union	22,083	32	102
Warren	20,403	34	87
Washington	26,740	42	136
Wayne	12 , 651	4	46
Webster	0	7	17
Winston	6,150	16	32

Appendix A

INSTRUCTIONS FOR PREPARATION

OF

ANNUAL REPORT FOR INSTITUTION FOR THE AGED OR INFIRM

PAGE 1

The information to be entered on Page 1 is mostly self-explanatory with the possible exception of the section regarding "Number of employees as of December 31, 2014." Only those workers who are employees of the institution and are paid by the institution should be shown. A full-time employee is one who works approximately forty (40) hours per week in the institution. A consultant should be counted as part-time.

In reporting the number of employees for the distinct parts - report only those employees that staff the distinct part.

PAGE 2

SECTION A. Number of patients by race and sex.

- Line 1. Enter number of patients in the facility at midnight on date shown. Enter race and sex in appropriate column.

 The entries on Line 1 must correspond with Section A Line 5 of the 2013 report.
- Line 2. Enter number of patients admitted during the year by race and sex. It is possible that a person might have been admitted more than one time during the year.
- Line 3. Enter live discharges by race and sex.
- Line 4. Enter number of patients by race and sex who died in the facility.
- Line 5. Enter the number of patients by race and sex who were in the facility at midnight on date shown. The figures shown on Line 5 must equal the total of Lines 3 and 4 subtracted from the total of Lines 1 and 2. These figures must check both horizontally and vertically.
- SECTION B. Source of fees at the time of admission for all patients admitted in 2014.

The source of fees for patients in 2014 will be the <u>admissions</u> in Section A, Line 2. Enter source of fees for payment at the time of admission. The total shown in Section B, Line 8, must be identical to the total shown in Section A, Line 2. Do not make any entry on Line 7 that will apply in Lines 1 through 6. Explain any entry on line 7 in "Remarks/Comments" section below.

SECTION C. Place from which patients were admitted in 2014.

Enter number of patients admitted from each of the places shown. Do not make any entry on Line 4 that will apply in Lines 1 through 3. Explain any entry on Line 4 in "Remarks/Comments" section below.

SECTION D. Number of patients served by age group during 2014

Show all patients served during the calendar year of 2014 in the appropriate age and sex group. This will be the same number of patients shown in Section A, Lines 1 and 2. Line 7 must equal the total of Lines 1 and 2 in Section A.

SECTION E. Total days of patient care rendered by facility during 2014.

Each day that a patient is in the facility is considered a patient day. Section E is the total of days for all patients served during the day.

SECTION F. Ambulation status of patients in the facility on December 31, 2014.

Note that Section F asks for ambulation status on one particular day, December 31, 2014. The total on Line 3 must be the same as the total on Line 5, Section A.

SECTION G. Disposition of live discharges in 2014.

Enter number of patients who were discharged from the facility to each of the places shown. Explain any entry on Line 4 in "Remarks/Comments" section below. The total shown on Line 5 must be the same as shown on Line 3 in Section A.

Please return the 2014 annual report form as the one page two sided document provided in your packet, and keep a copy for your files for reference in completing next year's report.

2014 ANNUAL REPORT

CITY: ZIP COUNTY TELEPHONE NO. FAX NO. NAME OF LICENSEE: NAME OF ADMINISTRATOR: Classification of License 12/31/14 SNF ICF-IID PSY/RES Personal C Ownership of Facility 12/31/14 Public Public Leased Non-profit Proprie Medicare Certified Beds Medicaid Certified Beds Total Licensed Beds Bed count-number of beds installed or set up for patients or residents on 12-31-13 (total number of b should not exceed bed capacity shown on license). Number of rooms with 2 beds on 12/31/14; Number of beds Number of rooms with 3 beds on 12/31/14; Number of beds Number of rooms with 5 or more beds on 12/31/14; Number of beds Number of rooms with 5 or more beds on 12/31/14; Number of beds Number of beds Number of rooms with 5 or more beds on 12/31/14; Number of beds Number of beds Number of peds on 12/31/14; Number of beds Number of beds Number of peds on 12/31/14; Number of beds Number of beds Number of beds Number of peds Number of peds Number of beds Number of Numb	CITV	71D	COUNTY	TEI EDL	JONE NO
NAME OF ADMINISTRATOR: Classification of License 12/31/14 SNF ICF-IID PSY/RES Personal COwnership of Facility 12/31/14 Public Public Leased Non-profit Proprie Medicare Certified Beds Medicaid Certified Beds Total Licensed Beds Bed count-number of beds installed or set up for patients or residents on 12-31-13 (total number of b should not exceed bed capacity shown on license). Number of rooms with one bed on 12/31/14 Number of beds Number of rooms with 3 beds on 12/31/14 Number of beds Number of rooms with 4 beds on 12/31/14 Number of beds Number of rooms with 5 or more beds on 12/31/14 Number of beds Number of rooms with 5 or more beds on 12/31/14 Number of beds Number of rooms with 5 or more beds on 12/31/14 Number of beds Other accommodations (specify) Number of beds TOTAL NUMBER of beds installed or set up in all rooms on 12/31/14 Number of employees as of 12/31/14. Enter each employee only in the major category in which he of functions. If a registered professional nurse or a licensed practical nurse functions as an administra enter on administrator line and indicate whether an R.N. or L.P.N. A consultant should be counted a part-time. CATEGORY FULL-TIME PART-TIME FULL-TIME PART-TIME ADMINISTRATOR(s) DIETITIAN (ADA) CLERICAL FOOD SERVICE SUPERVISOR R.N.'s COOKS & FOOD WORKERS L.P.N.'s PHYSICAL THERAPIST AIDES & ORDERLIES PHARMACIST HOUSEKEEPERS & MAIDS OTHER WORKERS	CII I	ZII	COUNTT	FAX N	ιονε νο Ο.
Classification of License 12/31/14	NAME OF LICENSEE:				
Ownership of Facility 12/31/14 Public Public Leased Non-profit Proprie Medicare Certified Beds Medicaid Certified Beds Total Licensed Beds Bed count-number of beds installed or set up for patients or residents on 12-31-13 (total number of b should not exceed bed capacity shown on license). Number of rooms with one bed on 12/31/14 ; Number of beds Number of rooms with 2 beds on 12/31/14 ; Number of beds Number of rooms with 3 beds on 12/31/14 ; Number of beds Number of rooms with 4 beds on 12/31/14 ; Number of beds Number of rooms with 5 or more beds on 12/31/14 ; Number of beds Number of beds Souther accommodations (specify) ; Number of beds Souther Souther of beds Souther Southe	NAME OF ADMINISTRATOR:				
Ownership of Facility 12/31/14 Public Public Leased Non-profit Proprie Medicare Certified Beds Medicaid Certified Beds Total Licensed Beds Bed count-number of beds installed or set up for patients or residents on 12-31-13 (total number of b should not exceed bed capacity shown on license). Number of rooms with one bed on 12/31/14 ; Number of beds Number of rooms with 2 beds on 12/31/14 ; Number of beds Number of rooms with 3 beds on 12/31/14 ; Number of beds Number of rooms with 4 beds on 12/31/14 ; Number of beds Number of rooms with 5 or more beds on 12/31/14 ; Number of beds Number of beds Souther accommodations (specify) ; Number of beds Souther Souther of beds Souther Southe	Classification of License 12/31/1	4 SNF	ICF-IID	PSY/RES	Personal Care
Medicare Certified Beds Medicaid Certified Beds Total Licensed Beds	Ownership of Facility 12/31/14	Public	Public Leased	Non-profi	t Proprietar
should not exceed bed capacity shown on license). Number of rooms with one bed on 12/31/14; Number of beds	Medicare Certified Beds	Medicaid Certif	ried Beds	Total Licen	sed Beds
Number of rooms with one bed on 12/31/14; Number of beds			ients or residents	on 12-31-13 (to	tal number of beds
Number of rooms with 2 beds on 12/31/14 ; Number of beds Number of rooms with 3 beds on 12/31/14 ; Number of beds Number of rooms with 4 beds on 12/31/14 ; Number of beds Number of rooms with 5 or more beds on 12/31/14 ; Number of beds Other accommodations (specify) ; Number of beds TOTAL NUMBER of beds installed or set up in all rooms on 12/31/14 . Sumber of beds TOTAL NUMBER of beds installed or set up in all rooms on 12/31/14 . Sumber of beds Installed or set up in all rooms on 12/31/14 . Sumber of beds Installed or set up in all rooms on 12/31/14 . Sumber of beds Installed or set up in all rooms on 12/31/14 . Sumber of beds Installed or set up in all rooms on 12/31/14 . Sumber of beds Installed or set up in all rooms on 12/31/14 . Sumber of beds Installed or set up in all rooms on 12/31/14 . Sumber of beds Installed Inst	should not exceed bed capacity s	hown on license).			
Number of rooms with 2 beds on 12/31/14 ; Number of beds Number of rooms with 3 beds on 12/31/14 ; Number of beds Number of rooms with 4 beds on 12/31/14 ; Number of beds Number of rooms with 5 or more beds on 12/31/14 ; Number of beds Other accommodations (specify) ; Number of beds TOTAL NUMBER of beds installed or set up in all rooms on 12/31/14 Number of employees as of 12/31/14. Enter each employee only in the major category in which he of functions. If a registered professional nurse or a licensed practical nurse functions as an administra enter on administrator line and indicate whether an R.N. or L.P.N. A consultant should be counted a part-time. CATEGORY FULL-TIME PART-TIME FULL-TIME PART-TIME ADMINISTRATOR(s) DIETITIAN (ADA) CLERICAL FOOD SERVICE SUPERVISOR R.N.'s COOKS & FOOD WORKERS L.P.N.'s PHYSICAL THERAPIST AIDES & ORDERLIES PHARMACIST HOUSEKEEPERS & MAIDS OTHER WORKERS	Number of rooms with one bed o	n 12/31/14	; Nur	mber of beds $_$	
Number of rooms with 4 beds on 12/31/14 ; Number of beds Number of rooms with 5 or more beds on 12/31/14 ; Number of beds Other accommodations (specify) ; Number of beds TOTAL NUMBER of beds installed or set up in all rooms on 12/31/14 Number of employees as of 12/31/14. Enter each employee only in the major category in which he of functions. If a registered professional nurse or a licensed practical nurse functions as an administrate enter on administrator line and indicate whether an R.N. or L.P.N. A consultant should be counted a part-time. CATEGORY FULL-TIME PART-TIME FULL-TIME PART-TIME ADMINISTRATOR(s) DIETITIAN (ADA) CLERICAL FOOD SERVICE SUPERVISOR COOKS & FOOD WORKERS R.N.'s COOKS & FOOD WORKERS L.P.N.'s PHYSICAL THERAPIST AIDES & ORDERLIES PHARMACIST HOUSEKEEPERS & MAIDS OTHER WORKERS			; Nur	nber of beds	
Other accommodations (specify); Number of beds			; Nur	nber of beds	
Other accommodations (specify); Number of beds	Number of rooms with 4 beds on	12/31/14	; Nur	nber of beds	
Number of employees as of 12/31/14. Enter each employee only in the major category in which he of functions. If a registered professional nurse or a licensed practical nurse functions as an administrate enter on administrator line and indicate whether an R.N. or L.P.N. A consultant should be counted a part-time. CATEGORY FULL-TIME PART-TIME FULL-TIME PART-TIME ADMINISTRATOR(s) DIETITIAN (ADA) CLERICAL FOOD SERVICE SUPERVISOR R.N.'s COOKS & FOOD WORKERS L.P.N.'s PHYSICAL THERAPIST AIDES & ORDERLIES PHARMACIST HOUSEKEEPERS & MAIDS OTHER WORKERS		beds on 12/31/14	· N111	mber of beds	
Number of employees as of 12/31/14. Enter each employee only in the major category in which he of functions. If a registered professional nurse or a licensed practical nurse functions as an administrate enter on administrator line and indicate whether an R.N. or L.P.N. A consultant should be counted a part-time. CATEGORY FULL-TIME PART-TIME FULL-TIME PART-TIME ADMINISTRATOR(s) DIETITIAN (ADA) CLERICAL FOOD SERVICE SUPERVISOR R.N.'s COOKS & FOOD WORKERS L.P.N.'s PHYSICAL THERAPIST AIDES & ORDERLIES PHARMACIST HOUSEKEEPERS & MAIDS OTHER WORKERS	Number of rooms with 5 or more		,		
ADMINISTRATOR(s) CLERICAL FOOD SERVICE SUPERVISOR COOKS & FOOD WORKERS L.P.N.'s PHYSICAL THERAPIST PHARMACIST HOUSEKEEPERS & MAIDS OTHER WORKERS	Other accommodations (specify) TOTAL NUMBER of beds instandard Number of employees as of 12/3 functions. If a registered profesenter on administrator line and in	lled or set up in all all 1/14. Enter each en sional nurse or a lice	; Nurrooms on 12/31/1 mployee only in the censed practical n	nber of beds 4 ne major categor curse functions a	ry in which he or sl
CLERICAL FOOD SERVICE SUPERVISOR R.N.'s COOKS & FOOD WORKERS L.P.N.'s PHYSICAL THERAPIST AIDES & ORDERLIES PHARMACIST HOUSEKEEPERS & MAIDS OTHER WORKERS	Other accommodations (specify) TOTAL NUMBER of beds instandant Number of employees as of 12/3 functions. If a registered professenter on administrator line and in part-time.	lled or set up in all all all all all all all all all al	rooms on 12/31/1 nployee only in the censed practical nR.N. or L.P.N. A	mber of beds	ry in which he or sl as an administrator, ald be counted as
CLERICAL FOOD SERVICE SUPERVISOR R.N.'s COOKS & FOOD WORKERS L.P.N.'s PHYSICAL THERAPIST AIDES & ORDERLIES PHARMACIST HOUSEKEEPERS & MAIDS OTHER WORKERS	Other accommodations (specify) TOTAL NUMBER of beds instandant Number of employees as of 12/3 functions. If a registered professenter on administrator line and in part-time.	lled or set up in all all all all all all all all all al	rooms on 12/31/1 nployee only in the censed practical name. A.N. or L.P.N. A	mber of beds	ry in which he or sl as an administrator, ald be counted as
L.P.N.'s PHYSICAL THERAPIST AIDES & ORDERLIES PHARMACIST HOUSEKEEPERS & MAIDS OTHER WORKERS	Other accommodations (specify) TOTAL NUMBER of beds instated in the Number of employees as of 12/3 functions. If a registered professenter on administrator line and in part-time. CATEGORY FULL-TIME	lled or set up in all all all all all all all all all al	rooms on 12/31/1 nployee only in the censed practical nr. N. or L.P.N. A	nber of beds	ry in which he or sl as an administrator, ald be counted as
AIDES & ORDERLIES PHARMACIST HOUSEKEEPERS & MAIDS OTHER WORKERS	Other accommodations (specify) TOTAL NUMBER of beds instate Number of employees as of 12/3 functions. If a registered profestenter on administrator line and inspart-time. CATEGORY FULL-TIME ADMINISTRATOR(s)	lled or set up in all all all all all all all all all al	; Nurrooms on 12/31/1 nployee only in the censed practical nR.N. or L.P.N. A	mber of beds	ry in which he or sl as an administrator, ald be counted as PART-TIME
HOUSEKEEPERS & MAIDSOTHER WORKERS	Other accommodations (specify) TOTAL NUMBER of beds instate Number of employees as of 12/3 functions. If a registered profestenter on administrator line and inspart-time. CATEGORY FULL-TIME ADMINISTRATOR(s) CLERICAL	lled or set up in all all all all all all all all all al	; Nurrooms on 12/31/1 nployee only in the censed practical nr. N. or L.P.N. A DIETITIAN (A FOOD SERVICE)	nber of beds	ry in which he or sl as an administrator, ald be counted as PART-TIME
HOUSEKEEPERS & MAIDSOTHER WORKERS	Other accommodations (specify) TOTAL NUMBER of beds instate Number of employees as of 12/3 functions. If a registered profestenter on administrator line and inspart-time. CATEGORY FULL-TINADMINISTRATOR(s) CLERICAL R.N.'s L.P.N.'s	lled or set up in all all all all all all all all all al	mployee only in the censed practical in R.N. or L.P.N. A DIETITIAN (A FOOD SERVICE COOKS & FOOD	nber of beds	ry in which he or slas an administrator, ald be counted as PART-TIME
LAUNDRY WORKERS TOTAL EMPLOYEES	Other accommodations (specify) TOTAL NUMBER of beds instated Number of employees as of 12/3 functions. If a registered professenter on administrator line and inspart-time. CATEGORY FULL-TIME ADMINISTRATOR(s) CLERICAL R.N.'s L.P.N.'s AIDES & ORDERLIES	lled or set up in all all all all all all all all all al	mployee only in the censed practical in R.N. or L.P.N. A DIETITIAN (A FOOD SERVICE COOKS & FOOD PHYSICAL THE	nber of beds	ry in which he or slas an administrator, ald be counted as PART-TIME
	Other accommodations (specify) TOTAL NUMBER of beds instate Number of employees as of 12/3 functions. If a registered profesenter on administrator line and in part-time. CATEGORY FULL-TIME ADMINISTRATOR(s) CLERICAL R.N.'s L.P.N.'s AIDES & ORDERLIES HOUSEKEEPERS & MAIDS	lled or set up in all all all all all all all all all al	DIETITIAN (A FOOD SERVIC COOKS & FOO PHYSICAL THE PHARMACIST OTHER WORK	mber of beds	ry in which he or slas an administrator, ald be counted as PART-TIME
List as of 12/31/14 ALL R.N.'s by name, registration number and shift worked and all L.P.N.'s by nat license number and shift worked. List only those who function as a nurse.	Other accommodations (specify) TOTAL NUMBER of beds instate Number of employees as of 12/3 functions. If a registered profesenter on administrator line and in part-time. CATEGORY FULL-TIME ADMINISTRATOR(s) CLERICAL R.N.'s L.P.N.'s AIDES & ORDERLIES HOUSEKEEPERS & MAIDS	lled or set up in all all all all all all all all all al	DIETITIAN (A FOOD SERVIC COOKS & FOO PHYSICAL THE PHARMACIST OTHER WORK	mber of beds	ry in which he or slas an administrator, ald be counted as PART-TIME
	Other accommodations (specify) TOTAL NUMBER of beds instate Number of employees as of 12/3 functions. If a registered profesenter on administrator line and inspart-time. CATEGORY FULL-TIN ADMINISTRATOR(s) CLERICAL R.N.'s L.P.N.'s AIDES & ORDERLIES HOUSEKEEPERS & MAIDS LAUNDRY WORKERS List as of 12/31/14 ALL R.N.'s b	Illed or set up in all all all all all all all all all al	mployee only in the censed practical in R.N. or L.P.N. A DIETITIAN (A FOOD SERVICE COOKS & FOOD PHYSICAL THE PHARMACIST OTHER WORLD TOTAL EMPLE in number and shift	nber of beds	ry in which he or slas an administrator, ald be counted as PART-TIME
	Other accommodations (specify) TOTAL NUMBER of beds instated Number of employees as of 12/3 functions. If a registered profesenter on administrator line and impart-time. CATEGORY FULL-TIME ADMINISTRATOR(s) CLERICAL R.N.'s L.P.N.'s AIDES & ORDERLIES HOUSEKEEPERS & MAIDS LAUNDRY WORKERS List as of 12/31/14 ALL R.N.'s b	lled or set up in all all all all all all all all all al	mployee only in the censed practical in R.N. or L.P.N. A DIETITIAN (A FOOD SERVIC COOKS & FOO PHYSICAL THE PHARMACIST OTHER WORK TOTAL EMPLE in number and shift no function as a new process.)	mber of beds	ry in which he or slas an administrator, ald be counted as PART-TIME R L.P.N.'s by name.

SECTION A. NUMBER OF	PATIENTS	BY RACE A	AND SEX			
	BLACK	WHITE	OTHER	BLACK	WHITE	OTHER
	MALES	MALES	MALES	FEMALES	FEMALES	FEMALES
1. Total Patients 12/31/13						
2. New admissions 2014						
3. Live discharges 2014						
4. Died						
5. TOTAL patients 12/31/15						
SECTION B. SOURCE OF F	EES AT TI	ME OF	SECTIO			
ADMISSION FOR PATIENT			3_3_3			
			TOTAL	days of patient of	are rendered	
1. Medicare				ty during 2014 _		
2. Medicaid						
 Medicaid Patients and/or relatives 						
4. VA sponsored			SECTIO	N F. AMBULA	TION STATU	JS OF
5. Welfare only				TS IN HOME A		
5. Welfare only 6. Welfare and other sources			1. Ambı	ılant		
7. Other (specify) 8. TOTAL admissions in 2014			2. Non-a	umbulant AL patients 12/3		
8. TOTAL admissions in 201	4		3. TOTA	AL patients 12/3	1/14	
SECTION C. PLACE FROM	WHICH PA	ATIENTS	SECTIO	N G. DISPOSIT	TON OF LIVE	3
WERE ADMITTED IN 2014.			DISCHA	RGES IN 2014.		
1. Hospital			1. Retur	ned to own or re	lative's home	
Hospital Another nursing home			2. Trans	ferred to a hospi	ital	
3. Own or relative's home			3. Trans	ferred to anothe	r nursing home	e
4. Other (specify)			4. Other	r (specify)		
4. Other (specify)5. TOTAL admissions in 201	4		5. TOTA	AL live discharg	es in 2014	
SECTION D. NUMBER OF	PATIENTS	SERVED D	URING 2014 E	BY AGE GROU	P:	
1. Under 18 years			5. 75 - 8	34 years		
2. 18 - 44 years			6. 85 ye	34 years ears and older		
3 45 - 64 years			7. TOT.	AL patients serv	ed	
4. 65 - 74 years				g 2014		
Minimum Rate \$	nor me	onth: maxim	um roto \$		nor month	Dlagga attach
current rate schedule.	per inc	mui. maxim	um rate \$		per monun.	r lease attach
Remarks:						
I certify that the above inform						
Date		Signed	l			

Table I

Nursing Homes, Bed Count, Patient Census, Patients Served,
And New Admissions by Type of Nursing Home and Year
All as of December 31, 1961-2011

Item and Type of Institution	1961	1962	1963	1964	1965
Counties with Institutions on December 31	36	36	39	39	39
Institutions on December 31:	96	97	102	99	93
Intensive Nursing Care	*	*	*	*	*
Skilled Nursing Care	*	*	*	*	*
Intermediate Nursing Care	*	*	*	*	*
Bed Count on December 31:	2,626	2,699	2,797#	2,811#	2,853
Intensive Nursing Care	*	*	*	*	*
Skilled Nursing Care	*	*	*	*	*
Intermediate Nursing Care	*	*	*	*	*
Patients on December 31:	1,958	2,107	2,221#	2,349	2,382
Intensive Nursing Care	*	*	*	*	*
Skilled Nursing Care	*	*	*	*	*
Intermediate Nursing Care	*	*	*	*	*
Patients Served during Year:	3 , 702	4,025	4,063#	4,259#	4,234
Intensive Nursing Care	*	*	*	*	*
Skilled Nursing Care	*	*	*	*	*
Intermediate Nursing Care	*	*	*	*	*
New Admissions During Year:	2,002	2,081	1,977#	2,084#	1,981
Intensive Nursing Care	*	*	*	*	*
Skilled Nursing Care	*	*	*	*	*
Intermediate Nursing Care	*	*	*	*	*

^{*} Institutions were not classified by type until 1966.

[#] Excludes beds or patients in one home for which no information was available.

Table I 1961-2011 Continued

Item and Type of Institution	1966	1967	1968	1969	1970
Counties with Institutions					
on December 31:	37	40	42	47	51
Institutions on December 31:	64	69	83	94	104
Intensive Nursing Care	2	2	2	3	2
Skilled Nursing Care	19	33	51	63	72
Intermediate Nursing Care	43	34	30	28	30
Bed Count on December 31:	2,838	3 , 230	4,314	5 , 334	6,126
Intensive Nursing Care	140	141	171	275	167
Skilled Nursing Care	957	1,848	3,008	3 , 954	4,736
Intermediate Nursing Care	1,741	1,241	1,135	1,105	1,223
Patients on December 31:	2,202	2,809	3,642	4,064	4,995
Intensive Nursing Care	47	98	115	160	91
Skilled Nursing Care	648	1,631	2 , 592	2,971	3,861
Intermediate Nursing Care	1 , 507	1,080	935	933	1,043
Patients Served during Year:	3,846	5,610	7 , 759	9,806	11,059
Intensive Nursing Care	90	302	527	590	450
Skilled Nursing Care	1,138	3 , 502	5 , 756	7,791	9,012
Intermediate Nursing Care	2,618	1,806	1,476	1,425	1,597
New Admissions During Year:	1,894	3 , 455	4,956	6,194	7,016
Intensive Nursing Care	67	249	429	475	379
Skilled Nursing Care	620	2,497	4,029	5 , 198	6 , 089
Intermediate Nursing Care	1,207	709	498	521	548

Table I 1961-2011 Continued

Item and Type of Institution	1971	1972	1973	1974	1975
Counties with Institutions					
Counties with Institutions	52	53	54	60	61
on December 31:	32	33	34	60	0.1
Institutions on December 31:	109	112	114	126	130
Intensive Nursing Care	1	1	1	1	1
Skilled Nursing Care	73	79	84	99	102
Intermediate Nursing Care	35	32	29	26	27
Bed Count on December 31:	6,710	7,072	7,346	8,159	8,821
Intensive Nursing Care	63	64	64	64	41
Skilled Nursing Care	4,925	5,426	5 , 901	6 , 792	7,308
Intermediate Nursing Care	1,722	1,582	1,381	1,303	1,472
Patients on December 31:	5 , 859	5 , 866	6,980	7,737	8,384
Intensive Nursing Care	37	31	32	30	36
Skilled Nursing Care	4,263	4,953	5 , 667	6 , 502	6 , 968
Intermediate Nursing Care	1 , 559	1,444	1,281	1,205	1,380
Patients Served During Year:	11,775	11,460	12,382	13,572	14,130
Intensive Nursing Care	82	55	64	65	64
Skilled Nursing Care	9,348	9,222	10,441	11,728	12,032
Intermediate Nursing Care	2,345	2,183	1,877	1,779	2,034
New Admissions During Year:	6,898	5 , 667	5 , 923	6 , 345	6 , 559
Intensive Nursing Care	43	18	33	33	34
Skilled Nursing Care	6,020	4,868	5 , 260	5 , 751	5 , 600
Intermediate Nursing Care	835	781	630	561	925

Table I 1961-2011 Continued

Item and Type of Institution	1976	1977	1978	1979	1980
Counties with Institutions on December 31:	63	66	67	67	68
Institutions on December 31: Intensive Nursing Care Skilled Nursing Care Intermediate Nursing Care	146 1 110 35	151 0 116 35	0 126	163& 0 130 32	0
Bed Count on December 31: Intensive Nursing Care Skilled Nursing Care Intermediate Nursing Care	8,046	8,763	12,399 0 9,946 2,453	10,920	11,032
Patients on December 31: Intensive Nursing Care Skilled Nursing Care Intermediate Nursing Care	7 , 665	0	11,760+ 0 9,531 2,229	0	0 10,631
Patients Served During Year: Intensive Nursing Care Skilled Nursing Care Intermediate Nursing Care	12,790			0 16,724	0 16,319
New Admissions During Year: Intensive Nursing Care Skilled Nursing Care Intermediate Nursing Care	15	7,478 0 6,156 1,322	0 7 , 180	8,148 0 6,970 1,178	5 , 867

[&]amp; Excludes patients in three facilities for which no information was available.

⁺ In the original 1979 report four facilities which closed during the year were inadvertently included.

^{*} Excludes patients in two facilities for which no information was available.

[#] Includes patients from one facility which closed during the year.

Table I 1961-2011 Continued

19	01 2011 00	IICIIIucu		
Item and Type of Nursing Home	1981	1982	1983	1984
Counties with Nursing Homes on December 31:	72	72	72	72
Nursing Homes on December 31:	163	165	167	170
Skilled Nursing Care	32	32	32	35
Intermediate Nursing Care	29	27	28	31
Skilled/Intermediate	102	106	107	104
Bed Count on December 31: Skilled Nursing Care Intermediate Nursing Care Skilled/Intermediate	13,455	13,793	14,091	14,171
	2,122	2,285	2,290	2,435
	1,730	1,659	1,778	2,021
	9,603	9,849	10,023	9,715
Patients on December 31: Skilled Nursing Care Intermediate Nursing Care Skilled/Intermediate	12,961	13,456	13,807	13,796
	1,998	2,236	2,227	2,356
	1,636	1,586	1,640	1,906
	9,327	9,634	9,940	9,534
Patients Served During the Year:	19,753	19,866	19,813	20,904
Skilled Nursing Care	3,401	3,524	3,348	3,927
Intermediate Nursing Care	2,453	2,387	2,361	2,945
Skilled/Intermediate	13,899	13,955	14,104	14,032
New Admissions During the Year: Skilled Nursing Care Intermediate Nursing Care Skilled/Intermediate	7,573 1,408 904 5,261	6,831 1,315 853 4,663	•	1,700

Table I 1961-2011 Continued

Item and Type of Nursing Home	1985	1986	1987	1988	1989
Counties with Nursing Homes					
on December 31:	71	72	72	73	74
Nursing Homes on December 31:	174	182	189	163	172
Skilled Nursing Care	37	47	65	35	38
Intermediate Nursing Care	36	44	47	21	21
Skilled/Intermediate	101	91	77	107	113
Bed Count on December 31:	14,472	14,613	14,763	14,949	15,450
Skilled Nursing Care	2,637	3,281	4,813	4,451	4,012
Intermediate Nursing Care	2,216	2,990	2,736	2,816	2,408
Skilled/Intermediate	9,619	8,342	7,214	7 , 682	9,030
Patients on December 31:	14,047	14,128	14,303	14,524	14,867
Skilled Nursing Care	2,522	3,122	4,668	4,310	3 , 779
Intermediate Nursing Care	2,063	2,831	2,586	2,740	2,319
Skilled/Intermediate	9,462	8,175	7,049	7,474	8 , 769
Patients Served During the Year:	21,142	21,680	21,695	21,684	22,220
Skilled Nursing Care	4,423	5 , 649	8,120	7,327	6 , 518
Intermediate Nursing Care	3 , 089	4,295	3,638	3,842	3,162
Skilled/Intermediate	13,630	11,736	9,937	10,515	12,540
New Admissions During the Year:	7 , 324	7 , 683	7 , 614	7 , 475	7,696
Skilled Nursing Care	1,949	2,487	3,173	3,019	2,806
Intermediate Nursing Care	1,126	1,526	1,419	1,163	871
Skilled/Intermediate	4,249	3 , 670	3,022	3 , 293	4,019

Table I 1961-2011 Continued

Item and Type of Nursing Home	1990	1991	1992	1993
Counties with Nursing Homes on December 31:	74	77	77	78
Nursing Homes on December 31:	166	170	173	173
Bed Count on December 31:	15,322	15 , 768	16,051	16,251
Patients on December 31:	15,000	15,374	15,693	15 , 781
Patients Served During the Year:	21,923	22,126	22,084	23,007
New Admissions During the Year:	7,344	7,121	6,713	7,361
Live Discharges During the Year:	3,864	3,842	3,486	4,140
Deaths During the Year:	3,059	2,910	2,905	3,086
Patient Days During the Year:	5,397,817	5,512,559	5,682,504	5,703,676

Table I 1961-2011 Continued

Item and Type of Nursing Home	1994	1995	1996	1997
Counties with Nursing Homes on December 31:	79	79	79	79
Nursing Homes on December 31:	174	175,	179	179
Bed Count on December 31:	16,371	16,531	17,208	17,335
Patients on December 31:	15,942	15 , 897	16,326	16,576
Patients Served During the Year:	23,717	24,402	25 , 352	27,211
New Admissions During the Year:	8,008	8,545	9,423	10,957
Live Discharges During the Year:	4,568	5 , 285	5 , 677	7,144
Deaths During the Year:	3,207	3,220	3,349	3,491
Patient Days During the Year:	5,728,105	5,763,387	5,870,540	5,967,856

Patient Days During the Year: 5,728,105 5,763,387 5,870,540 5,967,856

 $^{{}^{\}star}\mathrm{The}$ Myrtles in Marion County did not submit a 1995 annual report.

Table I 1961-2011 Continued

Item and Type of Nursing Home	1998	1999	2000	2001
Counties with Nursing Homes on December 31:	79	79	80	81
Nursing Homes on December 31:	179*	181	189	193
Bed Count on December 31:	17,376	17,631	18,161	18,566
Patients on December 31:	16,508	16,588	16,504	16,720
Patients Served During the Year:	27 , 798	28,003	28,384	29,131
New Admissions During the Year:	11,280	11,460	11,798	12,632
Live Discharges During the Year:	7,670	7 , 729	7,923	8,532
Deaths During the Year:	3,620	3,686	3 , 957	3,879
Patient Days During the Year: 5	,991,645	6,026,899	6,033,737	6,039,511
*Crawford Nursing Home in Hinds C	county is	not includ	ded.	

Crawford Nursing Home in Hinds County is not included.

Table I 1961-2011 Continued

Item and Type of Nursing Home	2002	2003	2004	2005
Counties with Nursing Homes on December 31:	81	81	81	81
Nursing Homes on December 31:	199	198	200	200
Bed Count on December 31:	18,896	18,961	19,099	18,888
Patients on December 31:	16,619	16,827	16,893	16,907
Patients Served During the Year:	29,465	29,803	30,247	32,023
New Admissions During the Year:	12,767	13,192	13,445	15,389
Live Discharges During the Year:	8,801	8,883	9,348	10,881
Deaths During the Year:	4,045	4,093	4,006	4,235
Patient Days During the Year:	6,039,599	6,121,195	6,169,105	6,025,420

Table I 1961-2011 Continued

	0.000	0000	0.000	0.000
Item and Type of Nursing Home	2006	2007	2008	2009
Counties with Nursing Homes	0.1	0.1	0.1	0.1
on December 31:	81	81	81	81
Nursing Homes on December 31:	199	203	201	202
Bed Count on December 31:	18,989	19,141	19,021	19,156
Patients on December 31:	17,035	17,026	16,981	17 , 078
Patients Served During the Year:	32 , 037	33,040	34,488	35 , 459
New Admissions During the Year:	15,181	16,020	17,664	18,489
Live Discharges During the Year:	11,053	12,125	13,491	14,493
Deaths During the Year:	3,949	3,889	4,016	3,888
Patient Days During the Year: 6,	,179,443	6,192,813	6,151,056	6,204,423

Table I 1961-2011 Continued

Item and Type of Nursing Home	2010	2011
Counties with Nursing Homes on December 31:	81	81
Nursing Homes on December 31:	203	205
Bed Count on December 31:	19,146	19,221
Patients on December 31:	16,975	16,901
Patients Served During the Year:	36,209	36,591
New Admissions During the Year:	19,105	19,630
Live Discharges During the Year:	15,361	15,809
Deaths During the Year:	3,873	3,881
Patient Days During the Year:	6,198,522	6,186,326

Table II

ICF-IID, Bed Count, Patient Census, Patients Served,
And New Admissions as of December 31, 1981-2011

Item and Type of Nursing Home	1981	1982	1983	1984
Counties with ICF-IIDs on December 31:	10	10	10	10
ICF-IIDs on December 31:	13	14	14	14
Bed Count on December 31:	1,338	1,577	1,582	1,582
Patients on December 31:	1,294	1,518	1,553	1,556
Patients Served During the Year:	1,503	1,791	1,812	1,771
New Admissions During the Year:	511	497	289	218

Table II
1981-2011 Continued

	1985	1986	1987	1988
Counties with ICF-IIDs on December 31:	9	9	9	9
ICF-IIDs on December 31:	13	13	12	12
Bed Count on December 31:	1 , 565	1,572	1,622	1,622
Patients on December 31:	1,526	1,546	1,559	1,570
Patients Served During the Year:	1 , 759	1,824	1,832	1,820
New Admissions During the Year:	225	297	286	260

Table II
1981-2011 Continued

	1989	1990	1991	1992
Counties with ICF-IIDs on December 31:	9	9	9	9
ICF-IID Facilities on December 31:	12	12	12	12
Bed Count on December 31:	1,622	1 , 876	1,856	1,856
Patients on December 31:	1,587	1,820	1,798	1,815
Patients Served During the Year:	1,850	2,110	2,025	1,977
New Admissions During the Year:	280	292	205	179
Live Discharges During the Year:		281	215	143
Deaths During the Year:		9	12	19
Patient Days During the Year:		655 , 672	644,383	656,806

Table II
1981-2011 Continued

	1993	1994	1995	1996
Counties with ICF-IIDs on December 31:	9	9	9	9
ICF-IID Facilities on December 31	: 12	12	12	12
Bed Count on December 31:	1,970	2,065	2,131	2,225
Patients on December 31:	1,931	2,020	2,109	2,190
Patients Served During the Year:	2,124	2,202	2,321	2,394
New Admissions During the Year:	309	271	301	285
Live Discharges During the Year:	176	164	186	174
Deaths During the Year:	19	18	26	30
Patient Days During the Year:	690,919	717,814	757,021	772 , 670

Table II 1981-2011 Continued

	1997	1998	1999	2000
Counties with ICF-IIDs on December 31:	9	9	9	9
ICF-IID Facilities on December 31	: 13	13	13	13
Bed Count on December 31:	2,409	2,480	2,538	2,611
Patients on December 31:	2,335	2,409	2,484	2,484
Patients Served During the Year:	2 , 775	2,665	2,740	2,881
New Admissions During the Year:	271	329	331	397
Live Discharges During the Year:	406	218	223	279
Deaths During the Year:	34	39	33	52
Patient Days During the Year:	834,604	862 , 708	893,381	925 , 759

Table II
1981-2011 Continued

	2001	2002	2003	2004	
Counties with ICF-IIDs on December 31:	9	9	9	9	
ICF-IID Facilities on December 31	: 13	13	13	13	
Bed Count on December 31:	2,639	2,639	2 , 709	2,724	
Patients on December 31:	2,581	2,584	2 , 651	2 , 652	
Patients Served During the Year:	2,930	2,843	2,984	2,946	
New Admissions During the Year:	380	262	400	295	
Live Discharges During the Year:	307	213	286	246	
Deaths During the Year:	42	46	47	48	
Patient Days During the Year:	936,510	947,384	956,344	968,455	

Table II 1981-2011 Continued

	2005	2006	2007	2008
Counties with ICF-IIDs on December 31:	9	9	9	9
ICF-IID Facilities on December 31	: 13	13	14	14
Bed Count on December 31:	2,724	2,745	2,765	2,765
Patients on December 31:	2,683	2,622	2,643	2,622
Patients Served During the Year:	2,983	2,938	2,892	2,926
New Admissions During the Year:	331	255	270	283
Live Discharges During the Year:	300	276	203	252
Deaths During the Year:	35	40	46	52
Patient Days During the Year:	976 , 771	964,428	952 , 586	955 , 073

Table II
1981-2011 Continued

	2009	2010	2011
Counties with ICF-IIDs on December 31:	9	9	9
ICF-IID Facilities on December 31	: 14	15	16
Bed Count on December 31:	2,745	2,784	2,832
Patients on December 31:	2,643	2,670	2 , 677
Patients Served During the Year:	2,901	2,880	2,900
New Admissions During the Year:	279	194	207
Live Discharges During the Year:	213	165	181
Deaths During the Year:	45	45	42
Patient Days During the Year:	965 , 087	977 , 455	982 , 478

Table III

Psychiatric Residential Treatment Facility Bed count, Patient Census,
Patients Served, and New Admissions as of December 31, 1994-2011

	1994	1995	1996	1997
Counties with Psy/Res Treatment Fac. on December 31:	2	4	4	5
Psy/Res Treatment Fac. on December 31:	2	4	4	5
Bed Count on December 31:	88	158	147	177
Patients on December 31:	107	111	98	135
Patients Served During the Year:	170	234	385	480
New Admissions During the Year:	73	147	274	382
Live Discharges During the Year:	63	123	287	345
Deaths During the Year:	0	0	0	0
Patient Days During the Year:	8,038	35,103	40,344	44,965

Table III
1994-2011 Continued

	1998	1999	2000	2001
Counties with Psy/Res Treatment Fac. on December 31:	5	4	5	4
Psy/Res Treatment Fac. on December 31	: 5	4	5	4
Bed Count on December 31:	196	166	203	174
Patients on December 31:	160	142	184	165
Patients Served During the Year:	758	476	575	546
New Admissions During the Year:	391	332	433	382
Live Discharges During the Year:	367	334	391	381
Deaths During the Year:	0	0	0	0
Patient Days During the Year:	58 , 569	51,160	61 , 928	60,549

Table III
1994-2011 Continued

	2002	2003	2004	2005
Counties with Psy/Res Treatment Fac. on December 31:	5	6	7	7
Psy/Res Treatment Fac. on December 31:	5	6	7	7
Bed Count on December 31:	208	256	310	330
Patients on December 31:	195	221	247	276
Patients Served During the Year:	626	653	729	857
New Admissions During the Year:	448	475	534	611
Live Discharges During the Year:	431	432	482	532
Deaths During the Year:	0	0	0	0
Patient Days During the Year:	67 , 826	67 , 871	76,816	98,422

Table III
1994-2011 Continued

	2006	2007	2008	2009
Counties with Psy/Res Treatment Fac. on December 31:	7	7	7	7
Psy/Res Treatment Fac. on December 33	1: 7	7	7	7
Bed Count on December 31:	330	330	330	346
Patients on December 31:	277	300	303	346
Patients Served During the Year:	921	965	981	974
New Admissions During the Year:	644	671	681	671
Live Discharges During the Year:	627	667	678	653
Deaths During the Year:	4	0	0	0
Patient Days During the Year:	102,840	109,251	109,893	111,940

Table III
1994-2011 Continued

	2010	2011
Counties with Psy/Res Treatment Fac. on December 31:	7	7
Psy/Res Treatment Fac. on December 31	L: 7	7
Bed Count on December 31:	346	346
Patients on December 31:	333	336
Patients Served During the Year:	1,033	1,057
New Admissions During the Year:	712	724
Live Discharges During the Year:	700	721
Deaths During the Year:	0	0
Patient Days During the Year:	119,475	121,497

Table IV

Personal Care Homes, Bed Count, Patient Census, Patients Served,
And New Admissions as of December 31, 1966-2011

	1966	1967	1968	1969
Counties with Personal Care Homes on December 31:	14	13	12	12
Institutions on December 31:	22	18	16	15
Bed Count on December 31:	324	277	223	207
Patients on December 31:	280	235	197	175
Patients Served during Year:	597	510	476	248
New Admissions During Year:	314	294	277	74
Live Discharges During Year:	92	51	44	65
Deaths During Year:	24	28	9	8
Inpatient Days During Year:	103,270	72 , 283	60,085	63,003

Table IV
1966-2011 Continued

	1970	1971	1972	1973
Counties with Personal Care Homes on December 31:	11	12	12	11
Institutions on December 31:	12	13	13	12
Bed Count on December 31:	165	266	272	252
Patients on December 31:	150	208	201	168
Patients Served During Year:	187	263	243	221
New Admissions During Year:	43	43	36	29
Live Discharges During Year:	35	42	31	42
Deaths During Year:	2	13	11	11
Inpatient Days During Year:	52,363	74 , 455	74 , 052	66,930

Table IV
1966-2011 Continued

	1974	1975	1976	1977
Counties with Institutions on December 31:	N/A	N/A	9	7
Institutions on December 31:	8	9	9	9
Bed Count on December 31:	167	189	187	199
Patients on December 31:	105	111	110	121
Patients Served During Year:	130	137	135	159
New Admissions During Year:	19	16	24	39
Live Discharges During Year:	19	21	21	35
Deaths During Year:	6	5	4	3
Inpatient Days During Year:	N/A	N/A	N/A	N/A

Table IV
1966-2011 Continued

	1978	1979	1980	1981
Counties with Institutions on December 31:	8	N/A	8	6
Institutions on December 31:	9	9	11	14
Bed Count on December 31:	161	155	177	193
Patients on December 31:	107	112	139	168
Patients Served During Year:	135	130	188	N/A
New Admissions During Year:	22	20	54	N/A
Live Discharges During Year:	27	11	40	N/A
Deaths During Year:	4	3	1	N/A
Inpatient Days During Year:	40,528	39,064	47,006	N/A

Table IV
1966-2011 Continued

	1982	1983	1984	1985
Counties with Personal Care Homes on December 31:	7	11	15	16
Personal Care Homes on December 31:	18	33	41	48
Bed Count on December 31:	293	509	617	782
Patients on December 31:	240	421	493	605
Patients Served During the Year:	294	586	720	936
New Admissions During the Year:	152	337	296	452
Live Discharges During the Year:	52	155	217	318
Deaths During the Year:	2	12	10	15
Inpatient Days During Year:	60,376	113,243	171,367	199,945

Table IV
1966-2011 Continued

	1986	1987	1988	1989
Counties with Personal Care Homes				
on December 31:	24	24	26	28
Personal Care Homes on December 31:	65	70	76	79
Bed Count on December 31:	1,064	1,206	1,339	1,476
Patients on December 31:	732	906	974	1,041
Patients Served During the Year:	1,173	1,415	1,510	1,610
New Admissions During the Year:	572	733	626	713
Live Discharges During the Year:	425	471	504	542
Deaths During the Year:	17	39	32	27
Patient Days During Year:	234,613	291,609	332,713	359,511

Table IV
1966-2011 Continued

1900	2011 COII	Jinaea		
	1990	1991	1992	1993
Counties with Personal Care Homes on December 31:	33	36	37	40
Personal Care Homes on December 31:	89	102	111	124
Bed Count on December 31:	1,745	2,005	2,302	2,477
Patients on December 31:	1,229	1,420	1,665	1,859
Patients Served During the Year:	1,907	2,285	2 , 567	2,825
New Admissions During the Year:	890	1,036	1,123	1,227
Live Discharges During the Year:	636	795	824	873
Deaths During the Year:	44	70	78	93
Patient Days During the Year:	401,147	486,542	563,430	608,894

Table IV
1966-2011 Continued

	1994	1995	1996	1997
Counties with Personal Care Homes on December 31:	39	43	50	51
Personal Care Homes on December 31:	128	140	153	159
Bed Count on December 31:	2,490	2,710	2,856	3,392
Patients on December 31:	1,798	1,976	1,821	2,242
Patients Served During the Year:	2,910	3,090	2,950	3,439
New Admissions During the Year:	1,273	1,353	1,229	1,544
Live Discharges During the Year:	990	1,014	990	1,040
Deaths During the Year:	122	100	139	158
Patient Days During the Year:	592,642	657 , 255	620,742	643,081

Table IV
1966-2011 Continued

	1998	1999	2000	2001
Counties with Personal Care Homes on December 31:	33	56	53	57
Personal Care Homes on December 31:	89	194	203	190
Bed Count on December 31:	1,745	4,710	5,013	4,826
Patients on December 31:	1,229	3,074	3,360	3,191
Patients Served During the Year:	1,907	4,569	5,028	5,174
New Admissions During the Year:	890	2,115	2,045	1,983
Live Discharges During the Year:	636	1,265	1,413	1,462
Deaths During the Year:	44	230	260	334
Patient Days During the Year:	401,147	713,486	789 , 382	917,944

Table IV
1966-2011 Continued

	2002	2003	2004	2005
Counties with Personal Care Homes on December 31:	56	56	56	57
Personal Care Homes on December 31:	194	180	173	175
Bed Count on December 31:	4,783	4,700	4,731	4,842
Patients on December 31:	3 , 552	3,473	3 , 582	3,761
Patients Served During the Year:	5,349	5 , 275	5,316	5,594
New Admissions During the Year:	1,976	1,879	1,990	2,172
Live Discharges During the Year:	1,423	1,388	1,346	1,369
Deaths During the Year:	374	378	388	464
Patient Days During the Year:	956,586	995,100	1,072,666	1,149,543

Table IV
1966-2011 Continued

	2006	2007	2008	2009
Counties with Personal Care Homes on December 31:	57	58	60	60
Personal Care Homes on December 31	178	162	165	162
Bed Count on December 31:	5,054	4,824	5 , 090	5,078
Patients on December 31:	3,892	3,738	3,724	3,812
Patients Served During the Year:	5 , 791	5,478	5 , 590	5,608
New Admissions During the Year:	2,066	1,869	1,910	2,015
Live Discharges During the Year:	1,461	1,365	1,391	1,372
Deaths During the Year:	438	375	475	424
Patient Days During the Year:	1,239,690	1,262,449	1,269,066	1,274,982

Table IV
1966-2011 Continued

	2010	2011
Counties with Personal Care Homes on December 31	59	61
Personal Care Homes on December 31	: 166	173
Bed Count on December 31:	5 , 393	5,545
Patients on December 31:	4,098	4,240
Patients Served During the Year:	5 , 921	6,244
New Admissions During the Year:	2,114	2,220
Live Discharges During the Year:	1,390	1,553
Deaths During the Year:	433	471
Patient Days During the Year:	1,203,390	1,275,720

Appendix C

Facility	2004	2014
Total	19,099	19,139
Adams County Adams County Nursing Center Crown Health & Rehab of Natchez Glenburney Healthcare & Rehab	259 105 58 96	254 100 58 96
Alcorn County Cornerstone Health & Rehab Corinth Mississippi Care Center of Alcorn County Whitfield Nursing Home	264 125 95 44	264 95 125 44
Amite County Liberty Community Living Center	80	80
Attala County Attala County Nursing Center Mississippi State Veterans Home Kosciusko	270 120 150	270 120 150
Benton County Ashland Health & Rehab	60	60
Bolivar County Bolivar Medical Center LTC Cleveland Nursing & Rehab Center Joy Health & Rehab of Cleveland Oak Grove Retirement Home Shelby Nursing & Rehab Center	410 35 120 75 60 120	350 35 120 75 60
Calhoun County Bruce Community Living Center Calhoun Health Services Nursing Home	155 35 120	155 35 120
Carroll County Vaiden Community Living Center	60	60
Chickasaw County Floy Dyer Manor Shearer Richardson Memorial Nursing Home	139 66 73	139 66 73
Choctaw County Choctaw Nursing Center	73	60
Claiborne County Claiborne County Senior Care	77	77
Clarke County Lakeside Living Center H.C. Watkins Memorial Hospital	135 120 15	120

2004 - 2014 Nursing Facility Licensed Beds by County Continued

Facility	2004	2014
Clay County	180	160
Dugan Memorial Home	60	60
West Point Community Living Center	120	100
1 3		
Coahoma County	186	178
Clarksdale Nursing Center	120	112
Greenbough Nursing Center	66	66
Copiah County	180	180
Copiah Living Center	60	60
Pine Crest Guest Home	120	120
Covington County	210	270
Covington County	210	270
Arrington Living Center	60	60 60
Covington County Nursing Center	60 150	
Mississippi State Veterans Home Collins	130	150
DeSoto County	320	320
DeSoto Healthcare Center	120	120
Landmark of DeSoto	60	60
Golden Living Center Southaven	140	140
Forrest County	556	476
Bedford Alzheimers Care Center	330	20
Bedford Care Center of Hattiesburg	192	152
Bedford Care Center Monroe Hall	120	60
Bedford Care Center of Petal	60	60
Hattiesburg Health & Rehab	184	184
nacerossary nearen a nenas	101	101
Franklin County		
Meadville Convalescent Home	60	60
George County		79
George Regional Health & Rehab Center		19
GlenOaks Nursing Center	60	60
Croons County	120	120
Greene County Greene Rural Health Center	120 60	60
Leakesville Rehab & Nursing Center	60	60
leakesville Kenab & Nuising Center	00	00
Grenada County	257	247
Grace Health & Rehab of Grenada	137	137
Grenada Living Center	120	110
Hancock County	231	202
Dunbar Village Terrace	99	70
Woodland Village Nursing Center	132	132
٠ ر	-	- -

2004 - 2014 Nursing Facility Licensed Beds by County Continued

Facility	2004	2014
Harrison County	856	782
Biloxi Community Living Center	240	180
Boyington Health Care Facility	120	180
Dixie White House Nursing Home	60	60
Driftwood Nursing Center	151	151
Greenbriar Nursing Center		106
Lakeview Nursing Center	105	105
Miramar Lodge Nursing Home	180	
Hinds County	1,577	1,563
Belhaven Senior Care	60	60
Chadwick Nursing & Rehab	102	102
Clinton Healthcare	121	121
Community Place	60	60
Compere's Nursing Home	60	60
Cottage Grove Nursing Home	120	120
Forest Hill Nursing Center	87	87
Hinds County Nursing & Rehab Center	119	105
Lakeland Nursing & Rehab Center	105	105
Magnolia Senior Care	60	60
Manhannan Nursing & Rehab Center	180	180
Mississippi State Veterans Home Jackson	150	150
Pleasant Hills Community Center	120	120
Trinity Mission Health & Rehab	145	145
Willow Creek Retirement Center	88	88
Holmes County	148	138
Holmes County Long Term Care	80	70
Lexington Manor Senior Care	68	68
Humphreys County		
Humphreys County Nursing Center	60	60
Itawamba County	196	196
Courtyards Community Living Center	66	66
The Meadows	130	130
Jackson County	528	601
Ocean Springs Nursing Center	115	115
Plaza Community Living Center	120	120
River Chase Village	60	60
Singing River Rehab & Nursing	160	160
Sunplex	73	73
Jasper County		
Jasper County Nursing Home	110	110
Jefferson County		
Jefferson County Nursing Home	60	59

2004 - 2014 Nursing Facility Licensed Beds by County Continued

Facility	2004	2014
Jeff Davis County		
Jefferson Davis Community Hospital	60	60
Jones County	438	428
Care Center of Laurel	130	120
ComfortCare Nursing Center	126	126
Jones County Rest Home	122	122
Lauralwood Community Living Center	60	60
Kemper County	81	
Mississippi Care Center of DeKalb	60	60
Kemper Home Place Nursing Center	21	
Lafayette County	330	330
Graceland Care Center of Oxford	180	180
Mississippi State Veterans Home Oxford	150	150
Lamar County	170	180
Lamar Healthcare & Rehab Center	120	120
Windham House of Hattiesburg	50	60
Lauderdale County	808	840
Bedford Care Center of Marion	128	120
Golden Living Center Meridian	120	120
James T Champion Nursing Facility	5.0	105
Meridian Community Living Center	58	58
North Pointe Health & Rehab	110	60 91
Poplar springs Nursing Center Queen City Nursing Center	84	84
Reginald P White Nursing Facility	226	120
The Oaks Rehab & Healthcare	82	82
Lawrence County		
Lawrence County Nursing Center	60	60
Leake County	143	143
Baptist Leake Extended Care Facility	44	44
Golden Living Center Carthage	99	99
Lee County	487	487
Baldwyn Nursing Facility	107	107
Cedars Health Center	140	140
Golden Living Center Eason	120	120
Tupelo Nursing & Rehab Center	120	120
Leflore County	410	402
Crystal Health & Rehab of Greenwood	110	110
Golden Age Nursing Home	180	180
Riverview Nursing & Rehab Center	120	112

2004 - 2014 Nursing Facility Licensed Beds by County Continued

Facility	2004	2014
Lincoln County	320	320
Countrybrook Living Center	121	121
Golden Living Center Brook Manor	58	58
Haven Hall Healthcare Center	81	81
Silver Cross Health & Rehab	60	60
Lowndes County	380	380
Aurora Health & Rehab	120	120
Trinity Healthcare Center	60	60
Vineyard Court Nursing Center	60	60
Windsor Place Nursing & Rehab	140	140
Madison County	455	455
Highland Home	120	120
Madison County Nursing Home	95	95
St Catherine's Village Siena Center	120	120
The Arbor The Nichols Center	60 60	60 60
The Nichols Center	00	00
Marion County	297	297
Song Health & Rehab of Columbia	119	119
The Grove	80	80
The Myrtles Nursing Center	98	98
Marshall County		180
Trinity Mission Health & Rehab of Great Oaks		60
Trinity Mission Health & Rehab of Holly Springs	120	120
Monroe County	332	332
Care Center of Aberdeen	120	120
Golden Living Center Amory	152	152
River Place Nursing Center	60	60
Montgomery County		
Winona Manor Healthcare & Rehab	120	120
Neshoba County	328	340
Choctaw Residential Center	120	120
Hilltop Manor Health & Rehab	60	60
Neshoba County Nursing Home	148	160
Newton County		180
Bedford Care Center of Newton	120	120
J.G. Alexander Nursing Center		60
Noxubee County		
Noxubee County Nursing Home	60	60
Oktibbeha County	179	179
The Carrington Nursing Center	60	60
Starkville Manor Helthcare	119	119

2004 - 2014 Nursing Facility Licensed Beds by County Continued

Facility	2004	2014
Panola County Golden Living Center Batesville Sardis Community Nursing Home	190 130 60	190 130 60
Pearl River County Covenant Health & Rehab of Picayune Pearl River County Nursing Home	246 120 126	246 120 126
Perry County Perry County Nursing Center	60	60
Pike County Camellia Estates Courtyard Rehab & Healthcare McComb Nursing & Rehab Center	315 30 145 140	315 30 145 140
Pontotoc County Graceland Care Center Pontotoc Health Services Sunshine Health Care	164 60 44 60	164 60 44 60
Prentiss County Landmark Nursing & Rehab Center Longwood Community Living Center	144 80 64	144 80 64
Quitman County Quitman County Nursing Home	60	60
Rankin County Brandon Court Brandon Nursing & Rehab Center Briar Hill Rest Home Jaquith Nursing Home Adams Inn Jaquith Nursing Home Jaquith Inn Jaquith Nursing Home Jefferson Inn Jaquith Nursing Home Madison Inn Jaquith Nursing Home Monroe Inn Methodist Specialty Care Center Wisteria Gardens Jaquith Nursing Home Washington Inn	929 100 230 60 59 87 86 85 88 60	981 100 230 60 133 87 86 85 88 60 52
Scott County Lackey Convalescent Home Mississippi Care Center of Morton Sharkey County	150 30 120	140 20 120
Heritage Manor of Rolling Fork Simpson County Bedford Care Center of Mendenhall Hillcrest Nursing Center	54 180 60 120	54 180 60 120

2004 - 2014 Nursing Facility Licensed Beds by County Continued

Facility	2004	2014
Smith County Rolling Acres Retirement Center	121	121
Stone County Azalea Gardens Nursing Center Stone County Nursing & Rehab Center	208 149 59	162 103 59
Sunflower County Liberty Health & Rehab of Indianola Walter B Crook Nursing Facility Ruleville Nursing & Rehab Center	236 75 52 109	244 75 60 109
Tallahatchie County Tallahatchie General Hospital ECF	68	98
Tate County Senatobia Convalescent Center	120	120
Tippah County Golden Living Center Ripley Rest Haven Health & Rehab Tippah County Nursing Home	250 150 60 40	240 140 60 40
Tishomingo County Tishomingo Community Living Center Tishomingo Manor	178 73 105	178 73 105
Tunica County Tunica Nursing Home	60	60
Union County Graceland Care Center of New Albany Union County Health & Rehab Center	120	180 120 60
Walthall County Billdora Senior Care Golden Living Center Tylertown	137 77 60	137 77 60
Warren County Covenant Health & Rehab of Vicksburg Heritage House Nursing Center Shady Lawn Health & Rehab Vicksburg Convalescent Center River Region Skilled Nursing	411 120 60 100 100 31	380 120 60 100 100
Washington County Arbor Walk Healthcare Center Legacy Manor Nursing & Rehab Mississippi Care Center of Greenville River Heights Healthcare Center Washington Care Center	296 60 60 116 60	356 60 60 116 60

2004 - 2014 Nursing Facility Licensed Beds by County Continued

<u>Facility</u>	2004	2014
Wayne County Pine View Health Care Center	90	90
Webster County Golden Living Center Eupora Webster Health Services Nursing	154 119 35	154 119 35
Wilkinson County Wilkinson County Senior Care	105	105
Winston County Louisville Healthcare Winston County Nursing Home	180 60 120	180 60 120
Yalobusha County Yalobusha County Nursing Home	77	122
Yazoo County Martha Coker Green House Home Oasis Health & Rehab of Yazoo	221 41 180	240 60 180

2004 - 2014 ICF-IID Licensed Beds by County

	2004	2014
Total	2,724	2,653
Coahoma County		
Delta Manor	132	132
Harrison County		
South Mississippi Regional Center	260	240
Jones County	712	632
Alexander Milne Home for Women		45
Clover Circle ICF-IID	197	159
Hillside ICF-IID	138	106
Paul D Cotten ICF-IID	94	94
Pecan Grove ICF-IID	283	228
Lafayette County		
Woodlane ICF-IID	470	485
Lincoln County		172
Lincoln Residential Center	140	140
Mississippi Adolescent Center		32
Madison County		152
Canton Manor	132	132
Son Valley		20
Oktibbeha County		
Rolling Hills Developmental Court	140	140
Rankin County		
Hudspeth Regional Center	415	415
Simpson County	323	285
Millcreek ICF-IID	125	125
W L Jaquith ICF-IID	198	160
-		

2004 - 2014 Psy/Res Treatment Facility Licensed Beds by County

	2004	2014
Total	310	346
DeSoto County Parkwood Behavoral Health System	40	40
Harrison County Specialized Treatment Facility	48	48
Hinds County CARES Center	44	60
Lauderdale County The Crossings	40	60
Pontotoc County Millcreek of Pontotoc	51	51
Simpson County Millcreek Psy/Res Treatment Facility	57	57
Winston County Diamond Grove Center	30	30

	2004	2014
Total	4,731	6,424
Adams County Magnolia House Arnold's Avenue Personal Care	61 46 15	46
Alcorn County Country Cottage Dogwood of Corinth	69 29 40	69 29 40
Attala County Atwood Personal Care Home #2 Atwood Personal Care Home #1	40 31 9	30
Benton County Oak Hill Personal Care Home		
Bolivar County Cleveland Personal Care Community Indywood Estate Personal Care Home Lawson Personal Care Home Cornerstone Personal Care Home	145 78 38 13 16	137 85 39 13
Calhoun County Bruce Community Living Center	20	20
Carroll County Shady Glen Retirement Village		15
Chickasaw County Fern Brooke Personal Care Home Langford's Magnolia Personal Care Home	24	18
Choctaw County Brooklyn Hall Personal Care Home		14
Claiborne County Paradise Personal Care Home		5
Clarke County Wisteria Manor Personal Care Home Golden Meadow Rest Haven	20	60 30 15 15
Clay County Waverly Care Home Fondern's Personal Care Home	28 21 7	21
Coahoma County Flowers Glen	36	36

2004 - 2014 Personal Care Home Licensed Beds by County

	2004	2014
Covington County		
Covington Ridge	29	36
DeSoto County	95	431
Affordable Senior Care Hermitage Gardens of Southaven Life Pointe	65	15 65
Olive Grove Terrace		101 94
Silvercreek Retirement Community Wesley Meadows Retirement Community	30	118 38
Forrest County	182	248
Country Comfort Personal Care Home	16	15
Emeritus at Forrest Park	90	90
Emeritus at Pine Meadow Falcon Crest Personal Care Home	56	56 15
Hartford Place	20	20
The Claiborne at Hattiesburg	20	72
George County	59	81
Amelia's Garden		15
Eva's Place		25
Smith Manor	14	15
Sparrow Hills		26
Benndale Personal Care	11	
Golden Age Home	10	
Ramsey Springs Village	15	
Silvercrest Personal Care Home	9	
Grenada County	65	
Graceland of Grenada	38	63
Graceland of Grenada North	20	
Stanford House Personal Care	7	
Hancock County	26	32
Dunbar Village Courtyard	24	10
EZ Living Residential Services	0	20
Woodland Village Nursing Center	2	2
Harrison County	275	390
Chapman Oaks	15	15
Emeritus at Biloxi	105	105
Lakeview Nursing Center Personal Care Home		10
Lemoyne Place Assisted Living		48 60
One Magnolia Place		142
Residence at Bay Cove Seashore Oaks Assisted Living	50	42
Serenity Springs Personal Care Home	50	42
The Cove at Seashore Highlands		65
Alpha Personal Care Home	14	0.0
A Connecting Heart	8	
11 John County Heart	9	

2004 - 2014 Personal Care Home Licensed Beds by County

	2004	2014
Westchester Personal Care Home Rebekah's House	20 8	
Hinds County Alpha Omega Personal Care Home Autumn Light Personal Care Home	344 13 23	569 13 23
Eldercare Personal Care Home Emeritus at Trace Pointe Erie Street Personal Care Home Fondern Cove Assisted Living Genesis Personal Care Home Harmony Court Assisted Living House of Faith	11 88 11	11 108 11 18 19 105
Love & Gracious Personal Care Home McAllister's Personal Care Home Methodist Home Road Living Center Mississippi Cares Residental Home	11	11 11 15 24
North Grove Assisted Living Paradise Cove Assisted Living Parker's Personal Care Home Riggs Manor Retirement Community St David Personal Care Home Shanell's Assisted Living Silas Personal Care Home Sincere Home Care Utopia Assisted Living Campbell's Personal Care Home	34 16 32 8	34 6 16 56 8 15 16 14 20
Central Mississippi Personal Care Gena's Four Seasons Personal Care Home Genesis Assisted Living Hope Personal Care Home Izora's Personal Care Home Lou's Personal Care Home Peach Orchid Assisted Living Pope Personal Care Home Ramsey's Personal Care Home Stricklands Personal Care Home T S Personal Care Home Wells Personal Care Home	13 8 13 18 12 6 29 6 12 6 10 5	
Holmes County Miss Bernices Personal Care Home		18
Itawamba County Charleston Place Countrywood Manor Dogwood of Fulton Phillips Personal Care Home	62 16 32 14	140 44 46 36 14

2004 - 2014 Personal Care Home Licensed Beds by County

	2004	2014
Jackson County	177	82
Settlers Pointe Personal Care Home	Ι,,	10
The Gardens		72
Alternative Personal Care Home	12	
Casa De Lola Assisted Living	15 49	
Dorcester Arms, Inc. The Gardens	36	
The Gardens at Bay Springs	49	
Majestic Personal Care Home	20	
A New Beginning Care Center	11	
Jasper County		4.0
Summerland Manor		48
Jones County	118	188
ComfortCare Assisted Living	12	12
Cottonwood Manor	24	24
Extra Care		10
Lynnwood Senior Care		12
Magnolia Gardens Assisted Living of Ellisville		20
Magnolia Gardens Assisted Living of Laurel Northview Villa Personal Care	54	56 54
Magnolia Gardens Assisted Living	28	Jª
Lafayette County	99	145
Emeritus at Oxford	35	90
Hermitage Gardens of Oxford	64	55
Lamar County	34	163
Alden Pointe		45
Magnolia Place	18	18
Provision Living at Hattiesburg	1.6	100
Windham House	16	
Lauderdale County	155	208
Aldersgate Personal Care	60	58
Bee Hive Homes of Marion		16
Emeritus at Silverleaf Manor	80	97
Fisher Care	1 -	8
McCoy Personal Care Home Magnolia Home	15	15 14
Lawrence County		
Heritage Manor	12	10
Leake County		40
Bee Hive Homes of Carthage		16
Madden Lighthouse		24

2004 - 2014 Personal Care Home Licensed Beds by County

	2004	2014
Lee County Avonlea Assisted Living Magnolia Manor at Tupelo Mitchell Center Riverbirch Residence Rosewood Residence Saltillo Assisted Living Samaritan Garden Personal Care Home	348 56 60 30 75 63 32	454 72 122 60 30 75
Homeplace Assisted Living Homeplace of Saltillo Meadow Hills Personal Care Home	7 72 16	32
Leflore County Country Meadow Personal Care Home Indywood Glen Personal Care Home	60	80 18 62
Lincoln County Haven Hall Assisted Living New Dawn Retirement Center Serenity Personal Care Home Shady Oaks Personal Care Home	42 15 8 9 10	15
Lowndes County Collegeview Personal Care Home New Horizon Residential Living Trinity Place Personal Care The Arrington Cherub's Personal Care Home Golden Age Care Home Home Place of Columbus Home Place of New Hope Lakewood Personal Care	205 6 62 55 13 9 62 16 7	150 6 12 62 70
Madison County Christian Care Assisted Living Emeritus at Ridgeland Pointe Old Ladies Home St Catherine's Village Campbell St Catherine's Village Marion Hall Seasons The Blake at Township The Orchard Personal Care Home Willard F Bond Home	311 31 100 20 36 60 3	490 31 100 20 36 60 10 115 78 40
Marion County Haven House The Grove Bar Sel Personal Care Sandy Hook Estate Personal Care Home Star B Rest Personal Care Home	56 8 11 14 23	22 14 8

2004 - 2014 Personal Care Home Licensed Beds by County

	2004	2014
Marshall County		
Christopher's Personal Care Home	46	46
Monroe County	141	83
Garden Suites Assisted Living	22	22
Oak Tree Manor Assisted Living	34	51
Pressicare		10
Monroe County Rest Home	12	
Pillars of Aberdeen	73	
Neshoba County	36	50
Atwood Personal Care Home		34
Bee Hive Homes of Philadelphia	14	16
Neshoba County Nursing Home	22	
Newton County	99	74
Bee Hive Homes of Newton		12
River Birch Estate Assisted Living		21
Woodland Court Personal Care	24	41
Central Mississippi Residential Center	48	
Magnolia Regional Personal Care	27	
Noxubee County	25	33
Elderly Care Center	15	15
Oakwood Manor		18
Brooksville Assisted Living Home	10	
Oktibbeha County	55	54
Montgomery Gardens Senior Living		36
Vicker's Personal Care Home		18
Cantrell's Personal Care Home	15	
O'Brian's East Personal Care Home	22	
Scribner Personal Care Home	18	
Panola County		
Fairfield of Batesville	46	54
Pearl River County	144	65
Blueberry Hill Personal Care Home		9
In Loving Arms		15
New Country Living Personal Care Home	14	14
Our Place Personal Care Home	12	12
Timeless Grace Assisted Living		15
Magnolia Personal Care Home	78	
Our Place II	9	
Shady Oaks of Carriere	11	
Southern Pines Personal Care Home	20	

2004 - 2014 Personal Care Home Licensed Beds by County

	2004	2014
Perry County Community Development Assisted Living Community Development Assisted Living II	22	42 13 17
Community Development Assisted Living III Friend's Personal Care Home	12 10	12
Pike County Aston Court Retirement Community Camellia Estates McComb Nursing & Rehab Center	108 50 48 10	98 50 48
Pontotoc County Church Street Manor Church Street Personal Care Home	14	40
Prentiss County The Landmark Community Booneville Assisted Living	40	76 40 36
Rankin County Brandon Court Briar Hill Rest Home Personal Care Home Emeritus at Heritage House Peach Tree Village Plain View Assisted Living Center The Blake at Flowood Villa South Assisted Living Wisteria Gardens	200 6 2 110 71	430 6 2 110 71 55 130 50
O'McDougle's Love & Care Home	11	O .
Scott County Bee Hive Homes of Forrest Magnolia Manor Assisted Living	26 14 12	28 13 15
Simpson County Lakeview Place Strong River Villa Bryant's Residential Care Facility La Dora Acres Assisted Living	33 21 12	30 15 15
Stone County Stone County Nursing & Rehab Center	1	1
Sunflower County Indywood Personal Care Home Ruleville Nursing & Rehab Shirlely's Personal Care Home	43 32 11	52 29 11 12

2004 - 2014 Personal Care Home Licensed Beds by County

	2004	2014
Tate County Buckman Enrichment Home Providence PCC of Senatobia		90 20 70
Tippah County Beverly Helathcare Ripley	10	
Tishomingo County Carrington House Southern Magnolia Estates Personal Care 1 Southern Magnolia Estates Personal Care 2 Southern Magnolia Estates Personal Care 3	70 18 34 18	117 25 37 18 37
Union County Dogwood Plantation of New Albany Magnolia Place of New Albany The Sunshine Inn Green Oak Manor	106 24 50 20 12	84 24 40 20
Warren County Belmont Gardens Personal Care Home Heritage House Assisted Living Belmont Place Personal Care Home	77 25 41 11	73 32 41
Washington County Destiny Manor Magnolia Gardens of Greenville Restoration Assisted Living Center Wellington Place	103 48 55	129 11 48 15 55
Wayne County Brookwood Villa Personal Care Home Southern Living Speciality Care Pine View Helath Care Center	57 24 30 3	61 36 25
Webster County Vicker's Personal Care Home	13	13
Winston County Atwood Personal Care Home Noxapater Bee Hive Homes of Louisville JRS & J Adult Care Center	27 15 12	37 17 20
Yalobusha County Yalobusha County Assisted Living	2	

Licensed and Certified Long-Term Care Facilities

Adams County

Adams County Nursing Center 587 John R. Junkin Drive Natchez, Mississippi 39120 Phone: 601-446-8426 Fax: 601-446-8474 Adams Community Care Center, Licensee Judy Massey, Administrator For-profit Medicaid/Medicare Capacity: 100

Crown Health & Rehab of Natchez 344 Arlington Avenue Natchez, Mississippi 39120 Phone: 601-443-2344 Fax: 601-443-9862 Crown Health & Rehab of Natchez, SarahJ. Whitfield, Licensee & Licensee Sandra Hall, Administrator Proprietary Medicaid/Medicare Capacity: 58

Glenburney Health Care & Rehab 555 John R. Junkin Drive Natchez, Mississippi 39120 Phone: 601-442-4396 Fax: 601-442-0321 Glenburney Healthcare, Licensee James Freeman, Administrator Proprietary Medicaid/Medicare Capacity: 96

Alcorn County

Cornerstone Health & Rehab of Corinth 302 Alcorn Drive Corinth, Mississippi 38834 Phone: 662-286-2286 Fax: 662-286-2289 Cornerstone Health & Rehab of Corinth, Licensee Robin C. Skelton, Administrator Ricky Foster, Administrator Proprietary Medicaid/Medicare Capacity: 95

Mississippi Care Center of Alcorn County 3701 Joanne Drive Corinth, Mississippi 38834 Phone: 662-287-8071 Fax: 662-287-2564 Alcorn County Long Term Care, Licensee Ray Jones, Administrator Proprietary Medicaid/Medicare Capacity: 125

Whitfield Nursing Home 2101 East Proper Street P.O. Drawer 1425 Corinth, Mississippi 38834 Phone: 662-286-3331 Fax: 662-286-0026 Administrator Proprietary Medicaid Capacity: 44

Amite County

Liberty Community Living Center 323 Industrial Park Drive P.O. Box 676 Liberty, Mississippi 39645 Phone: 601-657-1000 Fax: 601-657-1008 Community Living Center of Liberty, Licensee Charlotte Carnova, Administrator Proprietary Capacity: 80

Attala County

Attala County Nursing Center 326 Highway 12 West Kosciusko, Mississippi 39090 Phone: 662-289-1200 Fax: 662-289-3070 Attala Community Care Center, Licensee Proprietary Medicaid/Medicare Capacity: 120

310 Autumn Ridge Drive Kosciusko, Mississippi 39090 Phone: 662-289-7809 Fax: 662-289-7824 Randy Reeves, Licensee Shawn Hardin, Administrator Public State Capacity: 150

Benton County

Ashland Health & Rehab 16056 Boundary Drive P.O. Box 490 Ashland, Mississippi 38603 Phone: 662-224-6196 Fax: 662-224-6899 Vanguard of Ashland, Licensee Jessica M. Windham, Administrator Proprietary Medicaid/Medicare Capacity: 60

Bolivar County

Bolivar Medical Center Long Term Care Facility 901 East Sunflower Road P.O. Box 1380 Cleveland, Mississippi 38732 Phone: 662-846-2520 Fax: 662-846-2521 Robert L. Marshall, Jr., Licensee Patricia D. Rowe, Administrator Proprietary Medicaid Capacity: 35

Cleveland Nursing and Rehab. Center 4036 Highway 8, East P.O. Box 1688 Cleveland, Mississippi 38732 Phone: 662-843-4014 Fax: 662-843-5401 Cleveland Nursing & Rehab Center, Licensee Scott Matthews, Administrator Proprietary Medicaid/Medicare Capacity: 120

200 Martin L. King Jr. Drive Cleveland, Mississippi 38732 Phone: 662-843-5347 Fax: 662-846-0633 Joy Health & Rehab of Cleveland, Licensee Wanda Matthews, Administrator Proprietary Medicaid/Medicare Capacity: 75

Oak Grove Retirement Home 209 Oak Circle P.O. Box 198 Duncan, Mississippi 38740 Phone: 662-395-2576 Fax: 662-395-2568 Charles E. Smith, Licensee Todd L. Jones, Administrator Proprietary Medicaid Capacity: 60

Shelby Nursing and Rehab Center 1108 Church Street Shelby, Mississippi 38774 Phone: 662-398-5117 Fax: 662-398-7766 MS Shelby, LLC, Licensee Zakiyo Fields, Administrator Proprietary Medicaid Capacity: 60

Calhoun County

Bruce Community Living Center 176 Highway 9 South P.O. Box 1280 Bruce, Mississippi 38915 Phone: 662-412-5100 Fax: 662-412-5122 CLC of Bruce, Licensee Chris Weaver, Administrator Proprietary Medicaid/Medicare Capacity 35

Calhoun Nursing Home 152 Burke Road

Calhoun City, Mississippi 38916

Phone: 662-628-6611
Fax: 662-628-6300
Rita Parker, Licensee
James Franklin, Administrator
Public

Medicaid Capacity: 120

Carroll County

Vaiden Community Living Center 868 Mulberry Street Vaiden, Mississippi 39176 Phone: 662-464-7714 Fax: 662-464-7741 CLC of Vaiden, Licensee Jerry South, Administrator Medicare/Medicaid Capacity: 60

Chickasaw County

Medicaid Capacity: 73

Floy Dyer Manor
1000 East Madison Street
Houston, Mississippi 38851
Phone: 662-456-1101
Fax: 662-456-1106
Robert M. Thornton, Jr. Licensee
Diana Platt, Administrator
Proprietary
Medicaid/Medicare
Capacity: 66

Shearer Richardson Memorial Nursing
Home
512 Rockwell Drive
P.O. Box 420
Okolona, Mississippi 38860
Phone: 662-447-3311
Fax: 662-447-3856
Aileen Holt, Licensee &
Administrator
Non-profit

Choctaw County

Choctaw Nursing & Rehab
311 West Cherry Street
P.O. Box 1039
Ackerman, Mississippi 39735
Phone: 662-285-1946
Fax: 662-285-2725
Choctaw Nursing & Rehab Center,
Licensee
Judy Irby Maddux, Acting
Administrator
Proprietary
Medicaid
Capacity: 60

Claiborne County

Claiborne County Senior Care
2124 Old Highway 61 North
P.O. Box 1018
Port Gibson, Mississippi 39150
Phone: 601-437-8737
Fax: 601-437-8724
Claiborne County Senior Care,
 Licensee
Eugene Prater, Administrator
Proprietary
Medicaid/Medicare
Capacity: 73

Clarke County

Lakeside Health & Rehab Center
191 Highway 511 East
P.O. Drawer 10
Quitman, Mississippi 39355
Phone: 601-776-2141
Fax: 601-776-5505
MS Lakeside, LLC, Licensee
Kenyatta Pearson, Administrator
Proprietary
Medicaid/Medicare
Capacity: 120

Clay County

Dugan Memorial Home 804 East Main Street

P.O. Box 698

West Point, Mississippi 39773

Phone: 662-494-3640 Fax: 662-494-3641

Dugan Memorial Home, Licensee Shelley Tuggle, Administrator

Non-profit

Medicaid/Medicare
Capacity: 60

West Point Community Living Center

1122 North Eshman Avenue

P.O. Box 817

West Point, Mississippi 39773

Phone: 662-494-6011 Fax: 662-494-6926

Community Living Center of West

Point, Licensee

Jerry South, Administrator

Proprietary

Medicaid/Medicare Capacity: 100

Coahoma County

Clarksdale Nursing Center 1120 Ritchie Avenue

P.O. Box 1304

Clarksdale, Mississippi 38614

Phone: 662-627-2591
Fax: 662-624-6233
Care Givers, Licensee

Jo Ellen Hillman, Administrator

Proprietary Medicaid/Medicare

Capacity: 112

Greenbough Health & Rehab Center

340 DeSoto Avenue, Extended Clarksdale, Mississippi 38614

Phone: 662-627-3486

Fax: 662-627-5654

MS Greenbough, LLC, Licensee

Joshua Bryon, Administrator

Proprietary

Medicaid/Medicare

Capacity: 66

Copiah County

Copiah Living Center

806 West Georgetown Street

Crystal Springs, Mississippi 39059

Phone: 601-892-1880 Fax: 601-892-8739 Copiah CCC, Licensee

Jacqueline Thompson, Administrator

Non-profit

Medicare/Medicaid

Capacity: 60

Pine Crest Guest Home

133 Pine Street

Hazlehurst, Mississippi 39083

Phone: 601-894-1411
Fax: 601-894-3282
Pinecrest, Licensee

Ellis Stuart, Administrator

Proprietary

Medicaid/Medicare

Capacity: 120

Covington County

Arrington Living Center

701 South Holly Avenue

Collins, Mississippi 39428

Phone: 601-698-0400

Fax: 601-765-9326 Covington County Hospital, Licensee

Joshua Clayton, Administrator

Public

Capacity: 60

Covington County Nursing Center

1207 South Fir Avenue

P.O. Box 1089

Collins, Mississippi 39428

Phone: 601-765-8262

Fax: 601-765-0080

Collins Community CC, Licensee Brenda J. Leone, Administrator

Proprietary

Medicaid/Medicare

Capacity: 60

Mississippi State Veterans Home
3261 Highway 49 South
Collins, Mississippi 39261
Phone: 601-765-0403
Fax: 601-765-5045
Randy Reeves, Licensee
Tommie C. Carr, Administrator
Public
Non-Profit
Capacity: 150

DeSoto County

DeSoto HealthCare Center
7805 Southcrest Parkway
Southaven, Mississippi 38671
Phone: 662-349-7500
Fax: 662-349-2069
DeSoto Healthcare, Licensee
Donald K. Scipper, Administrator
Proprietary
Medicaid/Medicare
Capacity: 120

GoldenLiving Center Southaven
1730 Dorchester Drive
Southaven, Mississippi 38671
Phone: 662-393-0050
Fax: 662-393-5179
GGNSC Southaven, LLC
Cyndi Dughetti, Administrator
Proprietary
Medicaid/Medicare
Capacity: 140

Landmark of DeSoto

3068 Nail Road West

Horn Lake, Mississippi 38637

Fax: 662-280-1219

Fax: 662-280-4668

DeSoto Community Care Center,
Licensee

John B. Falkner, Sr., Administrator

Proprietary

Miedicaid/Medicare

Capacity: 60

Medicaid/Medicare

Capacity: 60

Forrest County

Bedford Alzheimer's Care Center
300 B Cahal Street
Hattiesburg, Mississippi 39401
Phone: 601-582-9157
Fax: 601-582-9337
Bedford Alzheimer's Care Center,
Licensee
Pamela Kelly, Administrator
Proprietary
Medicaid
Capacity: 20

Bedford Care Center of Hattiesburg
#10 Medical Boulevard
Hattiesburg, Mississippi 39401
Phone: 601-264-3709
Fax: 601-264-1144
Bedford Care Center of Hattiesburg,
Licensee
Carl L. Young, Administrator
Proprietary
Medicaid/Medicare
Capacity: 152

Bedford Care Center - Monroe Hall
300 Cahal Street
Hattiesburg, Mississippi 39401
Phone: 601-582-9157
Fax: 601-582-2639
Bedford Care Center Monroe Hall,
Licensee
Robert M. Perry, Administrator
Proprietary
Medicaid/Medicare
Capacity: 60
30 beds in abeyance

Bedford Care Center of Petal
908 South George Street
Petal, Mississippi 39465
Phone: 601-544-7441
Fax: 601-582-7510
Bedford Care Center Petal, Licensee
Lisa Woodall, Administrator
Proprietary
Medicaid/Medicare
Capacity: 60

Hattiesburg Health & Rehab 514 Bay Street Hattiesburg, Mississippi 39401 Greene Rural Health Center Phone: 601-544-4230 Fax: 601-544-4234 Hattiesburg Health & Rehab, Licensee Cherry L. Jones, Administrator Proprietary Medicaid

Franklin County

Capacity: 184

Meadville Convalescent Home 300 Highway 556 Meadville, Mississippi 39653 Phone: 601-384-5861 Fax: 601-384-5862 Meadville LLC, Licensee Rebecca Rylee, Administrator Proprietary Medicaid/Medicare Capacity: 60

George County

George Regional Health & Rehab 859 Winter Street Lucedale, Mississippi 39452 Phone: 601-947-3161 Fax: 601-766-4294 George Reg Health & Rehab Center, Licensee Joy Turner, Administrator Non-Profit Medicaid/Medicare Capacity: 41

GlenOaks Nursing Center 55 Susanne Street Lucedale, Mississippi 39452 Phone: 601-947-2783 Fax: 601-947-6182 Delco, Licensee Theresa Crabtree, Administrator Proprietary Medicaid/Medicare Capacity: 60

Greene County

1017 Jackson Avenue P.O. Box 819 Leakesville, Mississippi 39451 Phone: 601-394-2371 Fax: 601-394-5495 George County Hospital, Licensee Lisa Crager, Administrator Non-Profit Medicaid/Medicare Capacity: 60

Leakesville Rehab & Nursing Center 1300 Melody Lane P.O. Box 640 Leakesville, Mississippi 39451 Phone: 601-394-2331 Fax: 601-394-2738 Leakesville Rehab & Nursing Center, Licensee Shelli Brewer, Administrator Proprietary Medicaid/Medicare Capacity: 60

Grenada County

Grace Health & Rehab of Grenada 1966 Hill Drive Grenada, Mississippi 38901 Phone: 662-226-2442 Fax: 662-226-9567 Grace Health & Rehab of Grenada, Licensee Sandra Lott, Administrator Proprietary Medicaid/Medicare Capacity: 137

Grenada Living Center 1950 Grandview Drive Grenada, Mississippi 38901 Phone: 662-226-9554 Fax: 662-226-5537 Community Care Center of Grenada, Licensee Bobbie Methvin, Administrator Proprietary Medicaid/Medicare Capacity: 110

Hancock County

Capacity: 70

Dunbar Village Terrace
725 Dunbar Avenue
Bay St Louis, Mississippi 39520
Phone: 228-466-3099
Fax: 228-466-3994
Dunbar Village Terrace, Licensee
Amy Lee Ivey, Administrator
Proprietary
Medicaid/Medicare

Woodland Village Nursing Center
5427 Gex Road
Diamondhead, Mississippi 39525
Phone: 228-255-4832
Fax: 228-255-4833
Woodland Village Nursing Center,
Licensee
Holly Ford, Administrator
Proprietary
Medicaid/Medicare
Capacity: 132

Harrison County

Biloxi Community Living Center
2279 Atkinson Road
Biloxi, Mississippi 39531
Phone: 228-388-1805
Fax: 228-388-9617
Community Living Center Biloxi,
Licensee
Angelia Powell, Administrator
Public
Medicaid/Medicare
Capacity: 180

The Boyington Health Care Facility
1530 Broad Avenue
Gulfport, Mississippi 39501
Phone: 228-864-6544
Fax: 228-868-8544
MS HUD Boyington, Licensee
Misty Linder, Administrator
Proprietary
Medicaid/Medicare
Capacity: 180

Dixie White House Nursing Home
538 Menge Avenue
Pass Christian, Mississippi 39571
Phone: 228-452-4344
Fax: 228-452-2264
MS Hud Dixie White House, Licensee
Dennis S. Forsythe, Jr.,
Administrator
Proprietary
Medicaid/Medicare
Capacity: 60

Driftwood Nursing Center
1500 Broad Avenue
Gulfport, Mississippi 39501
Phone: 228-868-1314
Fax: 228-863-8966
Strategic Healthcare, Licensee
Alicia D. Johnson, Administrator
Proprietary
Medicaid/Medicare
Capacity: 151

Greenbriar Nursing Center
4347 West Gay Road
D'Iberville, Mississippi 39540
Phone: 228-392-8484
Fax: 228-392-6262
Greenbriar Nursing Center, Licensee
Shelia M. Bachtel, Administrator
Proprietary
Medicaid/Medicare
Capacity: 106

Gulfport Care Center
11240 Canal Road
Gulfport, Mississippi 39503
Phone: 228-539-9943
Fax: 228-539-9954
Harrison County Properties, Licensee
Keri Ladner, Administrator
Proprietary
Capacity: 90
Licensed 8/14/14

Lakeview Nursing Center
16411 Robinson Road
Gulfport, Mississippi 39503
Phone: 228-831-3001
Fax: 228-831-0408
Brian Cain, Licensee
Crisper Stanford, Administrator
Proprietary
Medicaid/Medicare
Capacity: 105

Hinds County

Belhaven Senior Care 1004 North Street

Jackson, Mississippi 39202

Phone: 601-355-0763 Fax: 601-355-9775

Belhaven Senior Care, Licensee Joshua Eakes, Administrator

Proprietary

Medicaid/Medicare
Capacity: 60

Chadwick Nursing & Rehab Center

1900 Chadwick Drive

Jackson, Mississippi 39204

Phone: 601-372-0231 Fax: 601-372-0868

Chadwick Nursing & Rehab Center,

Licensee

O. J. Steverson, Administrator

Proprietary

Medicaid/Medicare
Capacity: 102

Clinton Healthcare 1251 Pinehaven Road

Clinton, Mississippi 39056

Phone: 601-924-2996 Fax: 601-924-6447

Clinton Healthcare, Licensee Donnie Barlow, Administrator

Proprietary

Medicaid/Medicare

Capacity: 121

Community Place

1129 Langley Avenue

Jackson, Mississippi 39204

Phone: 601-355-0617

Fax: 601-948-7506

Community Place, Licensee

Tonya L. Gillespie, Administrator

Non-profit

Medicaid/Medicare

Capacity: 60

Compere's Nursing Home

865 North Street

Jackson, Mississippi 39202

Phone: 601-948-6531

Fax: 601-948-6166

North Street Healthcare, Licensee

Judy Massey, Administrator

Proprietary

Medicaid/Medicare

Capacity: 60

Cottage Grove Nursing Home

1116 Forest Avenue

Jackson, Mississippi 39206

Phone: 601-366-6461
Fax: 601-362-4041

Cottage Grove Nursing Home, Licensee

Juadine Cleveland, Administrator

Proprietary

Medicaid/Medicare

Capacity: 120

Forrest Hill Nursing Center

927 Cooper Road

Jackson, Mississippi 39212

Phone: 601-372-8662

Fax: 601-372-0931

Forrest Hill Nursing Center,

Licensee

Tyson Meador, Administrator

Proprietary

Medicaid/Medicare

Capacity: 87

Hinds County Nursing & Rehab Center

3454 Albermarle Road

Jackson, Mississippi 39213

Phone: 601-362-5394

Fax: 601-366-9276

Hinds Co. Nursing & Rehab Ctr, LLC,

Licensee

Eric McMillan, Administrator

Proprietary

Medicaid/Medicare

Capacity: 85

Lakeland Nursing & Rehab Center

3680 Lakeland Lane

Jackson, Mississippi 39216

Phone: 601-982-5505

Fax: 601-362-1883

Lakeland Nursing & Rehab Center,

Licensee

Abby Little, Administrator

Proprietary

Medicaid/Medicare

Capacity: 105

Magnolia Senior Care

3701 Peter Quinn Drive

Jackson, Mississippi 39213

Phone: 601-366-1712

Fax: 601-366-1715

Magnolia Senior Care, Licensee

Christopher Turner, Administrator

Proprietary

Medicaid/Medicare

Capacity: 60

Manhattan Nursing & Rehab Center 4540 Manhattan Road Jackson, Mississippi 39206 Phone: 601-982-7421 Fax: 601-366-7121 Manhattan Nursing & Rehab Center, Licensee Bobbie Blackard, Administrator Proprietary Medicaid/Medicare Capacity: 180

Mississippi State Veterans Home 4607 Lindbergh Drive Jackson, Mississippi 39209 Phone: 601-354-7205 Fax: 601-354-6060 Randy Reeves, Licensee Gerald McCarty-Johnson, Administrator Public Non-Profit Capacity: 150

Pleasant Hills Community Living Center 1600 Raymond Road Jackson, Mississippi 39204 Phone: 601-371-1700 Fax: 601-371-1006 Community Living Center of Jackson, Licensee Douglas Dailey, Administrator Proprietary Medicaid/Medicare Capacity: 120

Trinity Mission Health & Rehab of Clinton 102 Woodchase Park Drive Clinton, Mississippi 39056 Phone: 601-924-7043 Fax: 601-924-8633 Trinity Mission of Clinton, Licensee Humphreys Community Care Center, Craig Hill, Administrator Proprietary Medicaid/Medicare Capacity: 145

Willow Creek Retirement Center 49 Willow Creek Lane Byram, Mississippi 39272 Phone: 601-863-4201 Fax: 601-863-4202 WCRC, Licensee Helene Youngblood, Administrator Proprietary Medicaid/Medicare Capacity: 88

Holmes County

Holmes County LTC Center - Durant 15481 Bowling Green Road Durant, Mississippi 39063 Phone: 662-653-4106 Fax: 662-653-3940 Durant Healthcare, Licensee Amy Hood, Administrator Proprietary Medicaid/Medicare Capacity: 80

Lexington Manor Senior Center 56 Rockport Road Lexington, Mississippi 39095 Phone: 662-834-3021 Fax: 662-834-4848 Lexington Manor Senior Ctr, LLC, Licensee Alisa Williams, Administrator Proprietary Medicaid/Medicare Capacity: 68

Humphreys County

Humphreys County Nursing Center 500 C.C.C. Road Belzoni, Mississippi 39038 Phone: 662-247-1821 Fax: 662-247-2078 Licensee Linda Yarborough, Administrator Proprietary Medicaid/Medicare Capacity: 60

Itawamba County

Courtyards Community Living Center
907 East Walker Street
P.O. Box 69
Fulton, Mississippi 38843
Phone: 662-862-6140
Fax: 662-862-6143
CLC of Fulton, Licensee
Tammy Martin, Administrator
Proprietary
Medicaid/Medicare
Capacity: 66

The Meadows of Fulton
1905 South Adams Street
P.O. Drawer 127
Fulton, Mississippi 38843
Phone: 662-862-2165
Fax: 662-862-2167
Daniel Health Care, Licensee
Stacy Seay, Administrator
Proprietary
Medicaid/Medicare
Capacity: 130

Jackson County

Ocean Springs Nursing Center
1199 Ocean Springs Road
Ocean Springs, Mississippi 39564
Phone: 228-875-9363
Fax: 228-872-4500
MS HUD Ocean Springs, Licensee
Roxann Davidson, Administrator
Proprietary
Medicaid/Medicare
Capacity: 115

Plaza Community Living Center
4403 Hospital Road
Pascagoula, Mississippi 39581
Phone: 228-762-8960
Fax: 228-769-1810
Community Living Center of
Pascagoula, Licensee
Teri Reynolds, Administrator
Proprietary
Medicaid/Medicare
Capacity: 120

River Chase Village
5090 Gautier Vancleave Road
Gautier, Mississippi 39553
Phone: 228-522-6700
Fax: 228-522-3383
Sentry-Gautier, Licensee
James N. Payne, Administrator
Proprietary
Medicaid/Medicare
Capacity: 60

Singing River Rehab & Nursing Center 3401 Main Street

Moss Point, Mississippi 39563
Phone: 228-762-7451
Fax: 228-769-2294
Mississippi Singing, Licensee
William S. Trevvett, Administrator
Proprietary
Medicaid/Medicare
Capacity: 160

Sunplex Subacute Center
6520 Sun Scope Drive
Ocean Springs, Mississippi 39564
Phone: 228-875-1177
Fax: 228-875-1149
CLC Ocean Springs, LLC, Licensee
James Williams, Administrator
Proprietary
Medicare/Medicaid
Capacity: 73

Jasper County

Jasper County Nursing Home
15 A South Sixth Street
Bay Springs, Mississippi 39422
Phone: 662-764-2101
Fax: 662-764-2930
James Knotts, Licensee
Marshall Kenneth Posey,
Administrator
Public
Medicaid
Capacity: 110

Jefferson County

Jefferson County Nursing Home 910 Main Street P.O. Box 1089 Fayette, Mississippi 39069 Phone: 601-786-3888 Fax: 601-786-9400 Jeanette Travis, Licensee Jay Massey, Administrator Non-Profit Medicaid/Medicare Capacity: 59

Jefferson Davis County

Jefferson Davis Community Hospital
1320 Winfield Street
P.O. Drawer 1288
Prentiss, Mississippi 39474
Phone: 601-792-1172
Fax: 601-792-1171
Forrest General Hospital, Licensee
Joyce Fikes, Administrator
Non-Profit
Medicaid/Medicare
Capacity: 60

Jones County

Care Center of Laurel
935 West Drive
Laurel, Mississippi 39440
Phone: 601-649-8006
Fax: 601-426-6366
Community Care Center of Laurel,
Licensee
Paula Hazel, Administrator
Proprietary
Medicaid/Medicare
Capacity: 120

Comfort Care Nursing Center

1100 West Drive

Laurel, Mississippi 39440

Phone: 601-422-0022

Fax: 601-428-7138

South Central Regional Medical
Center, Licensee

Heather Gilbert, Administrator

Public

Medicaid/Medicare

Capacity: 126

Jones County Rest Home
683 County Home Road
Ellisville, Mississippi 39437
Phone: 601-477-3334
Fax: 601-477-2172
South Central Regional Medical
Center, Licensee
Geraldine Scott, Administrator
Proprietary
Medicaid/Medicare
Capacity: 122

Laurelwood Community Living Center 1036 West Drive
Laurel, Mississippi 39440
Phone: 601-425-3191
Fax: 601-428-1164
CLC of Laurel, LLC, Licensee
Rene' B. Read, Administrator
Proprietary
Medicaid/Medicare
Capacity: 60

Kemper County

Mississippi Care Center of DeKalb
220 Willow Avenue
P.O. Box 577
DeKalb, Mississippi 39328
Phone: 601-743-5888
Fax: 601-743-4506
Kemper County Long Term Care,
Licensee
Ruby Bolen, Administrator
Proprietary
Medicaid/Medicare
Capacity: 60

Lafayette County

Oxford Health & Rehab Center
1301 Belk Blvd.
Oxford, Mississippi 38655
Phone: 662-234-7821
Fax: 662-234-9554
Lafayette Long Term Care, Licensee
Joshua Bryan, Administrator
Proprietary
Medicaid/Medicare
Capacity: 180

Mississippi State Veterans Home 120 Veterans Drive 120 Veterans Drive Oxford, Mississippi 38655 Phone: 662-236-7641 Fax: 662-236-7863 Randy Reeves, Licensee Amanda S. May, Administrator Non-Profit Capacity: 150

Lamar County

Lamar Healthcare & Rehab Center 6428 Highway 11 South Lumberton, Mississippi 39455 Phone: 601-794-8566 Fax: 601-794-8859 Academy Health Center, Licensee Patricia B. Lee, Administrator Non-Profit Medicaid/Medicare Capacity: 120

Windham House of Hattiesburg 37 Hillcrest Drive Hattiesburg, Mississippi 39402 Phone: 601-264-0058 Fax: 601-264-7329 Lamar Community Care Center, Licensee Landa Oglesby, Administrator Non-Profit Capacity: 60

Lauderdale County

Bedford Care Center of Marion 6434 -A Dale Drive P.O. Box 307 Marion, Mississippi 39342 Phone: 601-294-3515 Fax: 601-693-3198 Bedford Care of Marion, Licensee Poplar Springs Nursing Center Charlotte Donald, Administrator 6615 Poplar Springs Drive Proprietary Medicaid/Medicare Capacity: 120

James T Champion Nursing Facility 1455 North Lakeland Drive Meridian, Mississippi 39307 Phone: 601-581-8450 Fax: 601-581-8446 Diana S. Mikula, Licensee Judd Nance, Administrator Public Capacity: 105

Golden Living Center Meridian 4728 Highway 39 North Meridian, Mississippi 39301 Phone: 601-482-8151 Fax: 601-482-5206 Golden Living Center, Licensee Janet Wise, Administrator Proprietary Medicaid/Medicare Capacity: 120

Meridian Community Living Center 517 33rd Street Meridian, Mississippi 39305 Phone: 601-482-3916 Fax: 601-484-6770 CLC of Meridian, Licensee Pat Hill, Administrator Proprietary Medicaid/Medicare Capacity: 58

North Pointe Health & Rehab 211 Windmill Drive Meridian, Mississippi 39305 Phone: 601-486-2525 Fax: 601-486-2415 Meadowbrook HMR, Licensee Gail Kimery, Administrator Proprietary Capacity: 60 Licensed 7/14/15

Meridian, Mississippi 39305 Phone: 601-483-5256 Fax: 601-483-7081 Poplar Springs Nursing Center, LLC, Brentin Ramsey, Administrator Proprietary Medicare/Medicaid Capacity: 91

Queen City Nursing Center
1201 28th Avenue
Meridian, Mississippi 39301
Phone: 601-483-1467
Fax: 601-483-1483
Lakeview Health Care, Licensee
Barbara Howard, Administrator
Proprietary
Medicaid/Medicare
Capacity: 84

The Oaks Rehabilitation & Healthcare Center
3716 Highway 39 North
Meridian, Mississippi 39301
Phone: 601-482-7164
Fax: 601-482-5305
Riley Healthcare, Licensee
Scott Smith, Administrator
Proprietary
Medicaid/Medicare
Capacity: 82

Reginald P. White Nursing Facility
1451 North Lakeland Drive
P.O. Box 4128, West Station
Meridian, Mississippi 39307
Phone: 601-581-8500
Fax: 601-581-8443
Diana S. Mikula, Licensee
Steve Swogetinsky, Administrator
Public
Medicaid
Capacity: 105

Lawrence County

Lawrence County Nursing Center
700 Jefferson Street
P.O. Box 398
Monticello, Mississippi 39654
Phone: 601-587-2593
Fax: 601-587-5352
Monticello Community Care Center,
Licensee
Lisa Haskins, Administrator
Proprietary
Medicaid/Medicare
Capacity: 60

Leake County

Golden Living Center Carthage
1101 East Franklin Street
Carthage, Mississippi 39051
Phone: 601-267-4551
Fax: 601-267-7242
Golden Living Center Carthage,
Licensee
Dana Johnson, Administrator
Proprietary
Medicaid/Medicare
Capacity 99

Baptist Medical Center Leake 310 Ellis Street
Carthage, Mississippi 39051
Phone: 601-267-1352
Fax: 601-267-1358
Baptist Leake ECF, Licensee
Debra Ward, Administrator
Non-Profit
Medicaid
Capacity: 44

Lee County

Cedars Health Center
2800 West Main Street
Tupelo, Mississippi 38801
Phone: 662-844-1441
Fax: 662-841-8769
United Methodist Senior Services,
Licensee
Jon Stirewalt, Administrator
Non-profit
Medicaid/Medicare
Capacity: 140

Golden Living Center Eason Blvd.
2273 South Eason Boulevard
Tupelo, Mississippi 38804
Phone: 662-842-2461
Fax: 662-841-2884
Golden Living Center Eason Blvd,
Licensee
Tina Alsup, Administrator
Proprietary
Medicaid/Medicare
Capacity: 120

North Mississippi Medical Center Baldwyn Nursing Facility 739 4th Street South Baldwyn, Mississippi 38824 Phone: 662-365-4091 Fax: 662-365-4142 Steve Altmiller, Licensee Rhonda Saunders, Administrator Non-Profit Medicaid/Medicare Capacity: 107

Tupelo Nursing & Rehab Center 1901 Briar Ridge Road Tupelo, Mississippi 38804 Phone: 601-844-0675 Fax: 662-842-6838 Tupelo Nursing & Rehab Center, Licensee Lisa C. Hosford, Administrator Proprietary Medicaid/Medicare Capacity: 120

Leflore County

Crystal Health & Rehab of Greenwood GoldenLiving Center Brook Manor 902 Sqt John Pittman Drive Greenwood, Mississippi 38930 Phone: 662-453-9173 Fax: 662-455-4933 Crystal Health & Rehab of Greenwood, GGNSC Brook Manor, LLC, Licensee LLC, Licensee Debbie Spence, Administrator Proprietary Medicaid/Medicare Capacity: 110

Golden Age Nursing Home 2901 Highway 82 East Greenwood, Mississippi 38930 Phone: 662-453-6323 Fax: 662-455-9686 Golden Age Nursing Home, Licensee Margie Gurthrie, Administrator Nay Reed, Administrator Non-profit Medicaid/Medicare Capacity: 180

Riverview Nursing & Rehabilitation Center 1600 West Claiborne Avenue Extended Greenwood, Mississippi 38930 Phone: 662-453-8140 Fax: 662-455-3973 Magnolia Healthcare, Inc., Licensee Kelly Mann, Administrator Non-Profit Medicaid/Medicare Capacity: 120

Lincoln County

Countrybrook Living Center 525 Brookman Drive Brookhaven, Mississippi 39601 Phone: 601-833-2330 Fax: 601-835-2358 SSC Brookhaven Operating Co, Licensee Stacy Morgan, Administrator Proprietary Medicaid/Medicare Capacity: 121

519 Brookman Drive Brookhaven, Mississippi 39601 Phone: 601-833-2881 Fax: 601-833-2360 Stephanie Burton, Administrator Proprietary Medicaid/Medicare Capacity: 58

101 Mill Street Brookhaven, Mississippi 39601 Phone: 601-833-5608 Fax: 601-833-5285 Magnolia Health Care, Licensee Non-Profit Medicaid/Medicare Capacity: 81

Haven Hall Healthcare Center

Silver Cross Home 503 Silver Cross Drive Brookhaven, Mississippi 39601 Phone: 601-833-2361 Fax: 601-833-3115 Lincoln LTC, Licensee Scott Kelly, Administrator Proprietary Medicaid/Medicare Capacity: 60

Lowndes County

Aurora Health & Rehab 310 Emerald Drive Columbus, Mississippi 39702 Phone: 662-327-8021 Fax: 662-329-3088 Aurora Australis, Licensee Iraj Alipour, Administrator Proprietary Medicaid/Medicare Capacity: 120

Trinity Healthcare Center 230 Airline Road Columbus, Mississippi 39702 Phone: 662-327-9404 Fax: 662-328-1445 United Methodist Senior Services of Fax: 601-853-0515 Golden Triangle, Licensee Craig Hill, Administrator Non-Profit Medicaid/Medicare Capacity: 60

Vineyard Court Nursing Center 2002 5th Street North Columbus, Mississippi 39705 Phone: 662-328-1133 Fax: 662-328-0774 VCNC, Licensee Carrie Whitlow, Administrator Proprietary Medicaid/Medicare Capacity: 60

Windsor Place Nursing and Rehab Center 81 Windsor Blvd. Columbus, Mississippi 39702 Phone: 662-241-5518 Fax: 662-241-5590 Windsor Place Nursing & Rehab, Licensee Ken Phillips, Administrator Medicaid/Medicare Capacity: 140

Madison County

The Arbor Skilled Nursing Facility 600 South Pear Orchard Road Ridgeland, Mississippi 39157 Phone: 601-856-2205 Fax: 601-856-8755 The Orchard, Licensee Diane W. Bates, Administrator Proprietary Capacity: 60 Non-participating

Highland Home 638 Highland Colony Parkway Ridgeland, Mississippi 39157 Phone: 601-853-0415 Madison Community Care Center, Licensee Kathy Watkins, Administrator Proprietary Medicare/Medicaid Capacity: 120

Madison County Nursing Home 1421 A East Peace Street P.O. Box 488 Canton, Mississippi 39046 Phone: 662-855-5760 Fax: 662-855-5781 Madison County Nursing Home, Licensee Daniel Logan, Administrator Public Medicaid/Medicare Capacity: 95

The Nichols Center
1308 Highway 51 North
P.O. Drawer 720
Madison, Mississippi 39110
Phone: 601-853-4343
Fax: 601-853-9691
The Nicholas Center, Licensee
Joseph Cokely, Administrator
Proprietary
Medicaid/Medicare
Capacity: 60

St. Catherine's Village-Siena Center
200 Dominican Drive
Madison, Mississippi 39110
Phone: 601-856-0114
Fax: 601-856-0118
Claude W. Harbarger, Licensee
Shelia McGruder-Simpson,
 Administrator
Non-Profit
Non-Participating
Capacity: 120

Marion County

The Grove Nursing Home

11 Pecan Drive

Columbia, Mississippi 39429

Phone: 601-736-4747

Fax: 601-736-4073

Poneration Healthcare, Licensee

Michael Bradshaw, Administrator

Proprietary

Medicaid

Columbia, Mission Healthcare, Licensee

Phone: 662-252-1141

Fax: 662-252-4836

Trinity Mission Healthcare

Licensee

Capacity: 80

Slymece Bennett, Administrator

The Myrtles Nursing Center
1018 Alberta Avenue
Columbia, Mississippi 39429
Phone: 601-731-1745
Fax: 601-736-3886
Columbia Community Care Center,
Licensee
Gail Whittington, Administrator
Proprietary
Medicaid/Medicare
Capacity: 98

Song Health & Rehab of Columbia
1506 North Main Street
Columbia, Mississippi 39429
Phone: 601-736-9557
Fax: 601-736-7523
Song Health & Rehab of Columbia,
Licensee
Marquita Milaick, Administrator
Proprietary
Medicaid/Medicare
Capacity: 119

Marshall County

Trinity Mission Health & Rehab of Great Oaks

111 Chase Street

Byhalia, Mississippi 38611

Phone: 662-838-3670

Fax: 662-838-3740

Trinity Mission Health & Rehab of Great Oaks, Licensee

Denise Stacks, Administrator

Proprietary

Medicaid/Medicare

Capacity: 60

Trinity Mission Health & Rehab of
Holly Springs
1315 Highway 4 East
Holly Springs, Mississippi 38635
Phone: 662-252-1141
Fax: 662-252-4836
Trinity Mission Health & Rehab,
Licensee
Slymece Bennett, Administrator
Proprietary
Medicaid/Medicare
Capacity: 120

Monroe County

Care Center of Aberdeen
505 Jackson Street
P.O. Box 211
Aberdeen, Mississippi 39730
Phone: 662-369-6431
Fax: 662-369-6473
Community Care Center of Aberdeen,
Ltd, Licensee
Mark Clay, Administrator
Proprietary
Medicaid/Medicare
Capacity: 120

Golden Living Center - Amory 1215 Earl Frye Blvd. Amory, Mississippi 38821 Phone: 662-256-9344 Fax: 662-256-9991 GGNSC Amory, LLC, Licensee Margaret Deaton, Administrator Proprietary Medicaid/Medicare Capacity: 152

River Place Nursing Center 1126 Earl Frye Blvd. Amory, Mississippi 38821 Phone: 662-257-9919 Fax: 662-257-9530 River Place Nursing Center, Licensee John David Seay, Jr., Administrator Oliver Jolly, Licensee Proprietary Capacity: 60

Montgomery County

Winona Manor Health Care & Rehab Center 627 Middleton Road Winona, Mississippi 38967 Phone: 662-283-1260 Fax: 662-283-3452 Winona Manor Healthcare, Licensee Fax: 601-774-5535 Elizabeth Anderson, Administrator Newton County LTC Proprietary Medicaid/Medicare Capacity: 120

Neshoba County

Choctaw Residential Center 135 Hospital Circle Philadelphia, Mississippi 39350 Phone: 601-656-2582 Fax: 601-656-0670 Mississippi Band of Choctaw Indians, Licensee Wendy Moran, Administrator Proprietary Medicaid Capacity: 120

Hilltop Manor Health & Rehab Center 101 Kirkland Street Union, Mississippi 39365 Phone: 601-774-8233 Fax: 601-774-5177 Hilltop MS Healthcare Properties, Licensee Scott Smith, Administrator Proprietary Medicaid/Medicare Capacity: 60

Neshoba County Nursing Home 1001 Holland Avenue P.O. Box 648 Philadelphia, Mississippi 39350 Phone: 601-663-1200 Fax: 601-663-1351 Robert W. Cole, Administrator Public Medicaid/Medicare Capacity: 160

Newton County

J. G. Alexander Nursing Center 25112 Highway 15 Union, Mississippi 39365 Phone: 601-774-5065 Newton County LTC, Licensee Stephen Pace, Administrator Proprietary Medicaid/Medicare Capacity: 60

Bedford Care Center of Newton 1009 South Main Street Newton, Mississippi 39345 Phone: 601-683-6601 Fax: 601-683-3081 Bedford Care Center of Newton, Licensee Tamella Busby, Administrator Proprietary Medicaid/Medicare Capacity: 120

Noxubee County

Noxubee County Nursing Home 606 North Jefferson Street P.O. Box 480

Macon, Mississippi 39341 Phone: 662-726-2097

Fax: 6620726-9588

James Gillespie, Licensee Elizabeth Smith, Administrator

Public Medicaid Capacity: 60

Oktibbeha County

The Carrington Nursing Center 307 Reed Road P.O. Box 908 Starkville, Mississippi 39759 Phone: 662-323-2202 Fax: 662-323-2414 Carrington LLC, Licensee Nikki Williams, Administrator Proprietary Medicaid/Medicare Capacity: 60

Starkville Manor Nursing Home 1001 Hospital Road P.O. Box 1466 Starkville, Mississippi 39759 Fax: 601-795-9863 Phone: 662-323-6360 Fax: 662-323-4413 Starkville Manor Healthcare, Licensee Christiana Palmer, Administrator Capacity: 120 Proprietary Medicaid/Medicare Capacity: 119

Panola County

GoldenLiving Center - Batesville 154 Woodland Road Batesville, Mississippi 38606 Phone: 662-563-5636 Fax: 662-563-5815 GGNSC Batesville Licensee Ken Smith, Administrator Proprietary Medicaid/Medicare Capacity: 130

Sardis Community Nursing Home 613 East Lee Street Sardis, Mississippi 38666 Phone: 662-487-2720 Fax: 662-487-0040 Sardis Community Nursing Home, LLC, Licensee Brenda D. Riley, Administrator Non-profit Medicaid/Medicare Capacity: 60

Pearl River County

Covenant Health & Rehab of Picayune 1620 Read Road Picayune, Mississippi 39466 Phone: 601-798-1811 Fax: 601-798-2362 Covenant Health & Rehab of Picayune, LP, Licensee Shane McBeth, Administrator Proprietary Medicaid/Medicare Capacity: 120

Pearl River County Nursing Home 305 West Moody Street P.O. Box 392 Poplarville, Mississippi 39470 Phone: 601-795-4543 Steve Vaughan, Licensee & Administrator Public Medicaid

Perry County

Perry County Nursing Center 206 Bay Avenue P.O. Box 1620 Richton, Mississippi 39476 Phone: 601-788-2490 Fax: 601-788-2499 Perry Community Care Center, Licensee Brentin Ramsey Non-Profit Medicaid/Medicare Capacity: 60

Pike County

Camellia Estates 1714 White Street

McComb, Mississippi 39648

Phone: 601-250-0066 Fax: 601-250-0640

Pike Community Care Center, Licensee

Molly McDonough, Administrator

Proprietary Capacity: 30

Courtyard Rehab & Healthcare 501 South Locust Street McComb, Mississippi 39648 Phone: 601-684-8111 Fax: 601-250-4951

McComb Healthcare, Licensee Margaret Heggins, Administrator

Proprietary

Medicaid/Medicare Capacity: 145

McComb Nursing & Rehab Center Prentiss County 415 Marion Avenue

McComb, Mississippi, 39648

Phone: 601-684-8700 Fax: 601-249-2982

McComb Nursing & Rehab Center, LLC,

Licensee

Rhonda Smith, Administrator

Proprietary

Medicaid/Medicare Capacity: 140

Pontotoc County

Pontotoc Health & Rehab Center 278 Eight Street West

P.O. Box 547

Pontotoc, Mississippi 38863

Phone: 662-489-6411 Fax: 662-489-8498 Pontotoc LTC, Licensee

Donna K. Stewart, Administrator

Proprietary

Medicaid/Medicare Capacity: 60

Pontotoc Nursing Home 176 South Main Street

P.O. Box 790

Pontotoc, Mississippi 38863

Phone: 662-488-7640 Fax: 662-488-7675

Pontotoc Health Services, Licensee

Donna Wiggins, Administrator

Non-Profit

Medicaid/Medicare

Capacity: 44

Sunshine Rest Home 1677 Highway 9 North

Pontotoc, Mississippi 38863

Phone: 662-489-1189 Fax: 662-489-6634

Sunshine Health Care, Licensee

David Horn, Administrator

Proprietary

Medicaid/Medicare

Capacity: 60

The Landmark Nursing & Rehab Center

100 Lauren Drive

Booneville, Mississippi 38829

Phone: 662-720-0972 Fax: 662-720-1604

Travis Childers, Licensee Barbara Hester, Administrator

Proprietary Capacity: 80

Longwood Community Living Center

200 Long Street P.O. Box 326

Booneville, Mississippi 38829

Phone: 662-728-6234 Fax: 662-728-6944

CLC of Booneville, Licensee

Teresa W. Davis, Administrator

Proprietary

Medicaid/Medicare

Quitman County

Quitman County Nursing Home 350 Getwell Drive Marks, Mississippi 38646 Phone: 662-326-3690 Fax: 662-326-2717 Quitman County Nursing Home, Licensee Ronald Warrington, Administrator Proprietary Medicaid Capacity: 60

Rankin County

Brandon Court Nursing Home 100 Burhman Road Brandon, Mississippi 39042 Phone: 601-664-2259 Fax: 601-664-2270 Rankin Community Care Center, Licensee Joseph Cokely, Administrator Proprietary Medicaid/Medicare Capacity: 100

Brandon Nursing & Rehab Center 355 Crossgates Boulevard Brandon, Mississippi 39042 Phone: 601-825-3192 Fax: 601-825-6398 Brandon Nursing & Rehab Center, James G. Chastain, Licensee & Licensee Raymond Burgett, Administrator Proprietary Medicaid/Medicare Capacity: 230

Briar Hill Rest Home 1201 Gunter Road Florence, Mississippi 39073 Phone: 601-939-6371 Fax: 601-939-6228 Fax: 601-939-0220
Briar Hill Rest Home, Licensee Angela Whittington, Administrator Proprietary Medicaid/Medicare Capacity: 60

Jaquith Nursing Home - Adams Inn 3550 Highway 468 West P.O. Box 207 Building 31 & 48 Whitfield, Mississippi 39193 Phone: 601-351-8054 Fax: 601-351-8243 James G. Chastain, Licensee Doril Sanders, Administrator Public Medicaid Capacity: 86 Jaquith Nursing Home -Jaquith Inn

3550 Highway 468 West P.O. Box 207 Building 78 & 69 Whitfield, Mississippi 39193 Phone: 601-351-8220 Fax: 601-351-8243 James G. Chastain, Licensee Anita Davis, Administrator Non-Profit Medicaid Capacity: 87

Jaquith Nursing Home - Jefferson Inn 3550 Highway 468 West P.O. Box 207 Building 29 & 33 Whitfield, Mississippi 39193 Phone: 601-351-8081 Fax: 601-351-8158 Administrator Non-Profit Medicaid Capacity: 86

Jaquith Nursing Home - Madison Inn 3550 Highway 468 West P.O. Box 207 Building 28 & 34 Whitfield, Mississippi 39193 Phone: 601-351-8151 Fax: 601-351-8143 James G. Chastain, Licensee John Keith Grubbs, Administrator Non-Profit Medicaid Capacity: 85

3550 Highway 468 West P.O. Box 207 Building 40 & 41 Whitfield, Mississippi 39193 Phone: 601-351-8275 Fax: 601-351-8387 James G. Chastain, Licensee Lee Varner, Administrator Non-Profit Medicaid Capacity: 44

Methodist Specialty Care Center One Layfair Drive, Suite 500 Flowood, Mississippi 39232 Phone: 601-420-7760 Fax: 601-420-7770 Miss. Methodist Hospital Rehab Center, Licensee Jan Robertson, Administrator Non-Profit Medicaid Capacity: 60

Wisteria Gardens 5420 Highway 80 East Pearl, Mississippi 39208 Phone: 601-988-6800 Fax: 601-988-6801 Wisteria Gardens, LLC, Licensee Jimmy Foster, Administrator Proprietary Non-participating Capacity: 52

Scott County

S. E. Lackey Convalescent Home 266 First Avenue Forest, Mississippi 39074 Phone: 601-469-3951 Fax: 601-469-3681 Joseph S. McNulty, III, Licensee Donna G. Riser, Administrator Non-Profit Non-Participating Capacity: 20

Jaquith Nursing Home - Monroe Inn Mississippi Care Center of Morton 96 Old Highway 80 East Morton, Mississippi 39117 Phone: 601-732-6361 Fax: 601-732-2220 Scott County Long Term Care, Licensee Betty J. McCurdy, Administrator Proprietary Medicaid/Medicare Capacity: 120

Sharkey County

Sharkey Issaquena Nursing Home 431 West Race Street P.O. Box 279 Rolling Fork, Mississippi 39159 Phone: 662-873-6218 Fax: 662-873-6041 Sharkey Issaquena Community Hospital, Licensee Eva H. Pickle, Administrator Non-profit Medicaid/Medicare Capacity: 54

Simpson County

Bedford Care Center of Mendenhall 925 West Mangum Avenue Mendenhall, Mississippi 39114 Phone: 601-847-1311 Fax: 601-847-0857 Bedford Care Center of Mendenhall, LLC, Licensee Carolyn Davis, Administrator Proprietary Medicaid/Medicare Capacity: 60

Hillcrest Nursing Center 1401 First Avenue, N.E. Magee, Mississippi 39111 Phone: 601-849-0384 Fax: 601-849-9327 Magee Community Care Center, Licensee John Miles, Administrator Proprietary Medicaid/Medicare Capacity: 120

Smith County

Mississippi Care Center of Raleigh 309 Magnolia Drive P.O. Box 128

Raleigh, Mississippi 39153

Phone: 601-782-4244 Fax: 601-782-9616

Smith County LTC, Licensee Cleta Mullins, Administrator

Proprietary Medicaid Capacity: 121

Stone County

Azalea Gardens Nursing Center 530 Hall Street

Wiggins, Mississippi 39577

Phone: 601-928-5281 Fax: 601-928-9090 Avonna Cain, Licensee

Brandie Morace, Administrator

Proprietary

Medicaid/Medicare Capacity: 103

Stone County Nursing & Rehab Center

1436 East Central Avenue Wiggins, Mississippi 39577

Phone: 601-928-1889 Fax: 601-928-2335

Stone County Nursing & Rehab

Center, Licensee

John Miles, Administrator

Proprietary

Medicaid/Medicare

Capacity: 59

Sunflower County

Liberty Health & Rehab of Indianola

401 Highway 82 West

Indianola, Mississippi 38751 Senatobia Convalescent Center

Phone: 662-887-2682 Fax: 662-887-2622

Liberty Health & Rehab, Licensee

Marion Danna, Administrator

Proprietary

Medicaid/Medicare Capacity: 75

Ruleville Nursing & Rehab Center

800 Stansel Drive

P.O. Box 368

Ruleville, Mississippi 38771

Phone: 662-756-4361 Fax: 662-756-2788

Ruleville Nursing & Rehab Center,

Licensee

Tina Alexander, Administrator

Proprietary

Medicaid/Medicare

Capacity: 111

Walter B. Crook Nursing Facility

840 North Oak Avenue

P.O. Box 369

Ruleville, Mississippi 38771

Phone: 662-756-1609 Fax: 662-756-4114 H.T. Miller, Licensee Mary Rose, Administrator

Public

Medicaid/Medicare Capacity: 60

Tallahatchie County

Tallahatchie General Hospital

Extended Care Facility

201 South Market Street

P.O. Box 230

Charleston, Mississippi 38921

Phone: 662-647-5535 Fax: 662-647-0180

Tallahatchie General Hospital,

Licensee

Johnnie Darby, Administrator

Public Medicaid Capacity: 98

Tate County

& Rehab

402 Getwell Drive

Senatobia, Mississippi 38668

Phone: 662-562-5664 Fax: 662-562-0054

SCCR, Inc., Licensee

Donald Blunt, Administrator

Proprietary

Medicaid/Medicare

Tippah County

Golden Living Center - Ripley 101 Cunningham Street Ripley, Mississippi 38663 Phone: 662-837-3011 Fax: 662-837-1230 GLC - Ripley, Licensee Joyce Course, Administrator Proprietary Medicaid/Medicare Capacity: 140

Rest Haven Health & Rehabilitation 103 Cunningham Drive Ripley, Mississippi 38663 Phone: 662-837-3062 Fax: 662-837-1395 Vanguard of Ripley, Licensee Aileen Holt, Administrator Proprietary Medicaid/Medicare Capacity: 60

Tippah County Nursing Home 1005 City Avenue North P.O. Box 499 Ripley, Mississippi 38663 Phone: 662-837-9221 Fax: 662-837-2110 Ray Crawford, Licensee Paula Tutor, Administrator Non-Profit Medicaid/Medicare Capacity: 40

Tishomingo County

Tishomingo Community Living Center Union County Health & Rehab Center 1410 West Quitman Street P.O. Box 562 Iuka, Mississippi 38852 Phone: 662-423-3422 Fax: 662-423-5259 CLC of Iuka, Licensee Patricia Holmes, Administrator Proprietary Medicaid/Medicare Capacity: 73

Tishomingo Manor 230 Khaki Street Iuka, Mississippi 38852 Phone: 662-423-9112 Fax: 662-423-9121 Tishomingo Community Care Center, Licensee Tina Stevens, Administrator Non-Profit Medicaid/Medicare Capacity: 105

Tunica County

Tunica Nursing Home 1024 Highway 61 South Tunica, Mississippi 38676 Phone: 662-363-3164 Fax: 662-363-4191 Tunica Nursing Home, Licensee Barbara Lenard, Administrator Proprietary Medicaid Capacity: 60

Union County

New Albany Health & Rehab Center 118 South Glenfield Road New Albany, Mississippi 38652 Phone 662-534-9506 Fax: 662-534-2407 Union LTC, Licensee Karen L. Clayton, Administrator Proprietary Medicaid/Medicare Capacity: 120

1111 Bratton Road New Albany, Mississippi 38652 Phone: 662-539-0502 Fax: 662-539-0602 Union County Health & Rehab Ctr, Inc., Licensee Carolyn Wilson, Adminstrator Proprietary Medicare/Medicaid Capacity: 60

Walthall County

Billdora Senior Care
314 Enoch Street
Tylertown, Mississippi 39667
Phone: 601-876-2173

Fax: 601-876-6776

Billdora Senior Care, Licensee Nick Davis, Administrator

Proprietary Medicaid/Med

Medicaid/Medicare
Capacity: 77

Golden Living Center - Tylertown 200 Medical Circle P.O. Box 112

Tylertown, Mississippi 39667

Phone: 601-876-2107 Fax: 601-876-5990

GGNSC Tylertown, Licensee
Gayle Bullock, Administrator

Proprietary
Medicaid/Med

Medicaid/Medicare
Capacity: 60

Warren County

Covenant Health & Rehab of
Vicksburg
2850 Porters Chapel Road
Vicksburg, Mississippi 39180
Phone: 601-638-9211
Fax: 601-636-4986
Covenant Health & Rehab of
Vicksburg, Licensee
James Rife, Administrator
Proprietary
Medicaid/Medicare
Capacity: 120

Heritage House Nursing Center
3103 Wisconsin Avenue
P.O. Box 820485
Vicksburg, Mississippi 39180
Phone: 601-638-1514
Fax: 601-638-8738
Community Care Center of Vicksburg,
Licensee
Joyce Hubbard, Administrator
Proprietary
Medicaid/Medicare
Capacity: 60

Shady Lawn Nursing Home 60 Shady Lawn Place Vicksburg, Mississippi 39180

Phone: 601-636-1448
Fax: 601-636-8811

Shady Lawn Nursing Center, Licensee

Annie Puckett, Administrator

Proprietary

Medicaid/Medicare Capacity: 100

Vicksburg Convalescent Home 1708 Cherry Street Vicksburg, Mississippi 39180

Phone: 601-638-3632 Fax: 601-638-3998

Vicksburg Convalescent Home, Licensee

Amy U. Brown, Administrator

Proprietary

Medicaid/Medicare Capacity: 100

Washington County

Arbor Walk Healthcare Center 570 North Solomon Street Greenville, Mississippi 38701

Phone: 662-335-5863
Fax: 662-335-5874

Magnolia Healthcare, Inc, Licensee Glynn Standifer, Administrator

Non-profit

Medicaid/Medicare

Capacity: 60

Legacy Manor Nursing & Rehab Center 1935 North Theobald Street Extended Greenville, Mississippi 38703

Phone: 662-334-4501 Fax: 662-335-4989

American Legacy Properties, Licensee

Myra Lehman, Administrator

Proprietary

Medicaid/Medicare

Mississippi Care Center of Greenville

1221 East Union Street

Greenville, Mississippi 38703

Phone: 662-335-5811 Fax: 662-332-2551

Washington County LTC, Inc.,

Licensee

Tessa Cooper, Administrator

Proprietary

Medicaid/Medicare

Capacity: 116

River Heights Healthcare Center

402 Arnold Avenue

Greenville, Mississippi 38701

Phone: 662-332-0318 Fax: 662-335-7892

Magnolia Healthcare, Licensee

John McDaniel, Administrator

Non-Profit

Medicaid/Medicare

Capacity: 60

Washington Care Center 1920 Lisa Drive Ext.

Greenville, Mississippi 38703

Phone: 662-335-2897 Fax: 662-335-2130

Mid Delta Properties, Licensee

Diane Kelly, Administrator

Proprietary Capacity: 60

Wayne County

Pine View Health Care Center

1304 Walnut Street

Waynesboro, Mississippi 39367

Phone: 601-735-9025 Fax: 601-735-0813

HUD Pineview, Licensee

Joan B. Stanford, Administrator

Proprietary

Medicaid/Medicare

Capacity: 90

Webster County

Golden Living Center - Eupora

156 E Walnut Avenue

Eupora, Mississippi 39744

Phone: 662-258-8293

Fax: 662-258-2345

GGNSC Eupora, Licensee

Gerald Gary, Administrator

Proprietary

Medicaid/Medicare

Capacity: 119

Webster Health Services

70 Medical Plaza

Eupora, Mississippi 39744

Phone: 662-258-6221

Fax: 662-258-9291

John Heer, Licensee

Robin Mixon, Administrator

Non-Profit Medicaid

Capacity: 36

Wilkinson County

Wilkinson County Senior Care

116 South Lafayette Street

P.O. Box 310

Centreville, Mississippi 39631

Phone: 601-645-5253

Fax: 601-645-6389

Winston County Nursing Center, LLC,

Licensee

Beverly Donaldson, Administrator

Proprietary

Medicaid/Medicare

Capacity: 90

Winston County

Louisville Healthcare

543 East Main Street

P.O. Box 542

Louisville, Mississippi 39339

Phone: 662-773-8047

Fax: 662-773-2530

Louisville Healthcare, LLC, Licensee

Jeremy Cummins, Administrator

Proprietary

Medicaid/Medicare

Winston County Nursing Home 562 East Main Street
Louisville, Mississippi 39339
Phone: 662-773-6211
Fax: 662-773-5185
Lex Taylor, Licensee
Lacey J. Vowell, Administrator
Non-profit
Medicaid/Medicare
Capacity: 120

Yalobusha County

Yalobusha County Nursing Home
630 South Main Street
P.O. Box 728
Water Valley, Mississippi 38965
Phone: 662-473-1411
Fax: 662-473-4922
Gene Standridge, Licensee
Terry Varner, Administrator
Public
Medicaid
Capacity: 122

Yazoo County

Martha Coker Greenhouse Homes 2041 Grand Avenue Yazoo City, Mississippi 39194 Phone: 662-746-4621 Fax: 662-746-5709 Martha Coker Home, Licensee Julie M. Hoffman, Administrator Non-Profit Non-Participating Capacity: 60

Oasis Health & Rehab of Yazoo City
925 Calhoun Avenue
Yazoo City, Mississippi 39194
Phone: 662-746-7770
Fax: 662-746-4185
Oasis Health & Rehab of Yazoo City,
Licensee
James Williams, Administrator
Proprietary
Medicaid/Medicare
Capacity: 180

Licensed ICF-IIDs

Coahoma County

Delta Manor ICF-IID
701 Highway 322 West
Clarksdale, Mississippi 38614
Phone: 662-627-2212
Fax: 662-627-1727

Thomas D. Scott, Licensee Ginger Stringer, Administrator

Proprietary
Medicaid

Capacity: 132

Harrison County

South Mississippi Regional Center 1170 West Railroad Street Long Beach, Mississippi 39560

Phone: 228-868-2923
Fax: 228-865-9364

Diana S. Mikula, Licensee Lori Brown, Administrator

Public Medicaid Capacity: 240

Jones County

Clover Circle ICF-IID
Ellisville State School
1101 Highway 11 South
Ellisville, Mississippi 39437

Phone: 601-477-9384, Ext. 294

Fax: 601-477-5694

Diana S. Mikula, Licensee

Kenneth O'Neal, Ph.D., Administrator Pecan Grove ICF-IID Public Ellisville State Sc

Medicaid

Capacity: 131

Paul D. Cotton ICF-IID Ellisville State School 1101 Highway 11 South

Ellisville, Mississippi 39437

Phone: 601-477-9384
Fax: 601-477-5694

Diana S. Mikula, Licensee Cindy Cooley, Administrator

Public Medicaid

Capacity: 94

Hillside ICF-IID Ellisville State School 1101 Highway 11 South

Ellisville, Mississippi 39437

Phone: 601-477-9384
Fax: 601-477-5694

Diana S. Mikula, Licensee Eric Caples, Administrator

Public Medicaid Capacity: 95

Alexander Milne Home for Women 616 East 19th Street

Laurel, Mississippi 39440

Phone: 601-399-0700 Fax: 601-399-0603

Alexander Milne Home for Women, Licensee

Frank D. Lamier, Administrator

Non-Profit
Capacity: 45

Pecan Grove ICF-IID Ellisville State School 1101 Highway 11 South

Ellisville, Mississippi 39437

Phone: 601-477-9384 Fax: 601-477-5694

Diana S. Mikula, Licensee Amy Furr, Administrator

Public Medicaid

Lafayette County

Woodlane ICF-IID North Mississippi Regional Center Phone: 601-859-2100 967 Regional Center Drive Oxford, Mississippi 38655 Phone: 662-234-1476

Fax: 662-234-1699 Diana S. Mikula, Licensee James Ivy, Administrator Public

Medicaid Capacity: 485

Lincoln County

Lincoln Residential Center 524 Brookman Drive Brookhaven, Mississippi 39601 Phone: 601-835-1884 Fax: 601-833-0430 Thomas Scott, Licensee

Ginger Stringer, Administrator Proprietary Medicaid

Capacity: 110

Mississippi Adolescent Center 760 Brookman Dr. Ext

Brookhaven, Mississippi 39601

Phone: 601-823-5700 Fax: 601-823-5769 Diana S. Mikula, Licensee

Donna Horton, Administrator

Public Medicaid Capacity: 32

Madison County

Canton Manor 1145 East Tisdale Avenue Canton, Mississippi 39046

Phone: 601-859-6712 Fax: 601-859-2355

Thomas D. Scott, Licensee Teresa Mitchell, Administrator

Proprietary Medicaid

Capacity: 132

Son Valley

461 Goodloe Road

Canton, Mississippi 39046

Fax: 601-859-2105

Baptist Homes, Licensee

William F. McCormack, Administrator

Non-Profit Medicaid Capacity: 20

Oktibbeha County

Rolling Hills Development Center

200 Womack Road

Starkville, Mississippi 39759

Phone: 662-323-9183 Fax: 662-323-1089

Thomas D. Scott, Licensee Patrick Parker, Administrator

Proprietary Medicaid

Capacity: 140

Rankin County

Hudspeth Regional Center

Highway 475 South

P.O. Box 127-B

Whitfield, Mississippi 39193

Phone: 601-664-6000

Fax: 601-664-6304

Diana S. Mikula, Licensee

Michael E. Harris, Administrator

Public Medicaid

Capacity: 415

Simpson County

Millcreek, ICF-IID

900 First Avenue, Northeast

Magee, Mississippi 39111

Phone: 601-849-4221 Fax: 601-849-5646

Rehabilitation Centers, Licensee

Margaret F. Stept, Administrator

Proprietary Medicaid

W. L. Jaquith ICF-IID
Boswell Regional Center
1049 Highway 149
P.O. Box 128
Magee, Mississippi 39111
Phone: 601-867-5000
Fax: 601-867-5280
Diana S. Mikula, Licensee
Cindy Womack, Administrator
Public

Medicaid

Licensed Psychiatric Residential Facilities

DeSoto County

Parkwood Behavioral Health System 8135 Goodman Road

Olive Branch, Mississippi 38654

Phone: 662-895-4900
Fax: 662-895-4403
Coleby Wright, Licensee & Administrator

Proprietary Medicaid Capacity: 40

Harrison County

Specialized Treatment Facility

14426 James Bond Road

Gulfport, Mississippi 39503

Phone: 228-328-6000 Fax: 228-328-6035

Anastasia G. Miller, Licensee &

Administrator

Public

Capacity: 48

Hinds County

Cares Center

402 Wesley Avenue

Jackson, Mississippi 39202

Phone: 601-352-7784
Fax: 601-355-3703

Sherribeth Farmer, Licensee Arthur Ring, Administrator

Non-profit Capacity: 60

Lauderdale County

The Crossings

5000 Highway 39 North

Meridian, Mississippi 39301

Phone: 601-483-5452

Fax: 601-581-9944

Alliance Health Center, Licensee

Stacy Rae Andreacchio, Administrator

Public

Capaciaty: 60

Pontotoc County

Millcreek of Pontotoc 1814 Highway 15 North

P.O. Box 619

Pontotoc, Mississippi 38863

Phone: 662-488-8878
Fax: 662-488-8767

Rehab Centers, Licensee Ed Hood, Administrator

Proprietary
Medicaid
Capacity: 51

Simpson County

Millcreek Psychiatric Residential

Treatment Facility

900 First Avenue, Northeast

P.O. Box 1160

Magee, Mississippi 39111

Phone: 601-849-4221
Fax: 601-849-5646

Rehab Centers, Licensee

Margaret F. Stept, Administrator

Proprietary Medicaid Capacity: 57

Winston County

Diamond Grove Center

2311 Highway 15 South

P.O. Box 848

Louisville, Mississippi 39339

Phone: 601-779-0119
Fax: 601-779-0126

Diamond Grove Center, Licensee

Patrick R. Swoopes, Administrator

Proprietary
Capacity: 30

Licensed Personal Care Homes

Adams County

Magnolia Village
311 Highland Boulevard
Natchez, Mississippi 39120
Phone: 601-446-5097
Fax: 601-442-5930
Sentry -Natchez, Licensee
Lisa Welch, Administrator
Proprietary
Capacity: 46

Alcorn County

Country Cottage Assisted Living 3002 North Polk Street
Corinth, Mississippi 38834
Phone: 662-287-7811
Fax: 662-287-7765
Wade C. White, Licensee
Dawn Owens, Administrator
Proprietary
Capacity: 29

Dogwood of Corinth
1101 Levee Road
Corinth, Mississippi 38834
Phone: 662-286-7021
Fax: 662-286-7074
HSL Holdings, Licensee
Louanna Montgomery, Administrator
Proprietary
Capacity: 40

Attala County

Atwood Personal Care Home #2
328 Goodman Street
Kosciusko, Mississippi 39090
Phone: 662-289-2547
Fax: 662-289-3334
Debra F. Atwood, Licensee
& Administrator
Proprietary
Capacity: 30

Bolivar County

Cleveland Personal Care Community
800 Third Street
Cleveland, Mississippi 38732
Phone: 662-846-6160
Fax: 662-846-6164
Cleveland Personal Care Home
Residential Living, Licensee
Madison Harris, Administrator
Proprietary
Capacity: 85
Assisted Living

Indywood Estate Personal Care Home 216 Ronaldman Road Cleveland, Mississippi 38732 Phone: 662-843-7885 Fax: 662-843-7985 Indywood Estate, Licensee Mary Van Daley, Administrator Proprietary Capacity: 39

Lawson Personal Care Home
407 Old Highway 61
Shaw, Mississippi 38773
Phone: 662-754-3278
Helen F. Lawson, Licensee &
Administrator
Proprietary
Capacity: 13

Calhoun County

Bruce Community Living Center 176 Highway 9 North P.O. Box 1280 Bruce, Mississippi 38915 Phone: 662-412-5100 Fax: 662-412-5122 CLC of Bruce, Licensee Chris Weaver, Administrator Proprietary Capacity: 20 Assisted Living

Carroll County

Shady Glen Retirement Village
27473 Highway 82
McCarley, Mississippi 38943
Phone: 662-392-7225
Shady Glen Retirement Village,
Licensee
Mark A. Stiles, Administrator
Proprietary
Capacity: 15
Assisted Living

Chickasaw County

FernBrooke Personal Care Home
127 Country Road 31
Houston, Mississippi 38851
Phone: 662-456-9400
Fax: 662-628-4018
Alexander Care, Licensee
Mary Netterville, Administrator
Proprietary
Capacity: 18

Choctaw County

Brooklyn Hall Personal Care Home 23283 Highway 15 South Mathiston, Mississippi 39752 Phone: 662-263-8001 Fax: 662-263-8002 Lynn McClelland, Licensee Brooke Salley, Administrator Proprietary Capacity: 14

Claiborne County

Paradise Personal Care Home
20114 Highway 18
Hermanville, Mississippi 39086
Phone: 601-535-2495
Gloria Jean Shoulders, Licensee & Administrator
Proprietary
Capacity: 5

Clarke County

Golden Meadow Specialty Care
4043 Country Road 110
Shubuta, Mississippi 39360
Phone: 601-776-2019
Fax: 601-735-4806
Stan Trigg, Licensee & Administrator
Proprietary
Capacity: 15

Rest Haven
686 CR 370
Enterprise, Mississippi 39330
Phone: 601-670-5502
Melvin Moncrief, Licensee
& Administrator
Proprietary
Capacity: 15

Wisteria Manor Personal Care Home
421 CR 280
Shubuta, Mississippi 39360
Phone: 601-776-0426
Fax: 601-776-5711
Rosemary H. Gipson, Licensee &
Administrator
Proprietary
Capacity: 30

Clay County

Waverly Care Home

Heavenly Angels
1031 East Broad Avenue
West Point, Mississippi 39773
Phone: 662-295-3257
Angela Walker, Licensee
& Administrator
Proprietary
Capacity: 7

315 West Broad Street
P.O. Box 797
West Point, Mississippi 39773
Phone: 662-494-0074
Fax: 662-494-7189
Robin B. Foster, Licensee &
Administrator
Proprietary
Capacity: 21

Coahoma County

Evans & Allen Assisted Living Center Southaven, Mississippi 38672 600 Ohio Avenue Clarksdale, Mississippi 38614 Phone: 662-592-4167 Diah Washington, Licensee & Administrator Proprietary Capacity: 27

Flowers Glen 1251 Lee Drive Clarksdale, Mississippi 38614 Phone: 662-627-2222 Fax: 662-627-1703 United Methodist Senior Services, Mary Wilkinson, Administrator Non-profit Capacity: 36

Covington County

Covington Ridge 100 Covington Ridge Place #30 Collins, Mississippi 39428 Phone: 601-765-1100 Fax: 601-765-6133 Kevin Cooksey, Licensee Melinda Lott, Administrator Proprietary Capacity: 36

DeSoto County

Affordable Senior Care 9080 Lacy Drive Southaven, Mississippi 38671 Phone: 662-253-8905 Sonal Bhakta Patel, Licensee Donna Taylor, Administrator Proprietary

Capacity: 15

Hermitage Gardens of Southaven 108 Clarington Drive Southaven, Mississippi 38671 Phone: 662-349-9043 Fax: 662-349-7053 Five Star Quality Care, Licensee Laura Hicks, Administrator Proprietary Capacity: 65

Assisted Living/Alzehimer's

Life Point Village Assisted Living 2782 Starlanding Road East Phone: 662-429-7672 Fax: 662-429-1647 LPV Southaven, Licensee Rebecca Kellick, Administrator Proprietary Capacity: 101

Olive Grove Terrace 9684 Goodman Road Olive Branch, Mississippi 38654 Phone: 662-895-7609 Fax: 662-895-3501 Olive Branch Residential, Licensure Donna Noe, Administrator Capacity: 94

Silvercreek Senior Living Community 6630 Crumpler Blvd Olive Branch, Mississippi 38654 Phone: 662-895-8952 Fax: 662-895-8966 Silvercreek Retirement Community, Licensee Jerry Peoples, Administrator Proprietary Capacity: 118

Wesley Meadows Personal Care 1325 McIngvale Road P.O. Box 487 Hernando, Mississippi 38632 Phone: 662-429-2070 Fax: 662-429-2496 United Methodist Senior Services of DeSoto, Licensee Terri Turman, Administrator Non-Profit Capacity: 101 Assisted Living

Forrest County

Brookdale Hattiesburg I 103 Fox Chase Drive Hattiesbsurg, Mississippi 39402 Phone: 601-271-2177 Fax: 601-271-2411 Emeritus Corp, Licensee Tanya Newby, Administrator Proprietary Capacity: 90 Assisted Living

Brookdale Hattiesburg II 107 Fox Chase Drive

Hattiesburg, Mississippi 39402

Phone: 601-271-8480
Fax: 601-271-2510

Emeritus Corp, Licensee Tanya Newby, Administrator

Proprietary Capacity: 56

Assisted Living/ Alzheimer's

The Claiborne at Hattiesburg 200 Whispering Pines Blvd Hattiesburg, Mississippi 39401

Phone: 601-909-2385 Fax: 601-602-6677

Whispering Pines, Licensee Victor Robinson, Administrator

Proprietary Capacity: 72 Assisted Living

Country Comfort Personal Care Home

330 Pop Runnels Road
Petal, Mississippi 39465
Phone: 601-545-7603

Fax: 601-583-4412

Jo Ann Rushing, Licensee & Administrator
Proprietary
Capacity: 15

Falcon Crest Personal Care Home 4 Falcon Lane

4 Falcon Lane

Hattiesburg, Mississippi 39401

Phone: 601-336-4590 Fax: 601-336-4598

Thomas Oswalt, Sr, Licensee

& Administrator Proprietary

Capacity: 15
Assisted Living

George County

Amelia's Garden
145 Mill Street Ext.

Lucedale, Mississippi 39452

Phone: 601-508-2493

Audrey Smith, RN, Licensee &

Administrator Proprietary

Capacity: 15

Eva's Place 258 Vestry Road

Perkinston, Mississippi 39573

Phone: 61-945-5053
Fax: 601-945-5054

Haidee Sheffield, Licensee

& Administrator

Proprietary Capacity: 31

Smith Manor

15255 Highway 613

Lucedale, Mississippi 39452

Phone: 601-947-7796
Fax: 601-947-7228

Amy Bounds, Licensee & Administrator

Proprietary Capacity: 15

Sparrow Hills

4285 Beaver Dam Road

Lucedale, Mississippi 39452

Phone: 601-766-9106 Fax: 601-766-0462

Nancy Hilburn, RN, Licensee

& Administrator

Proprietary Capacity: 25

Grenada County

Graceland of Grenada 1855 Hill Drive

Grenada, Mississippi 38901

Phone: 662-226-8556

Fax: 662-229-0556

Providence PCC of Grenada, Licensee Debbie Mitchell, Administrator

Proprietary Capacity: 63

Hancock County

Dunbar Village Courtyard

725 Dunbar Avenue

Bay St Louis, Mississippi 39520

Phone: 228-466-3099
Fax: 228-466-3994

Dunbar Village Courtyard, Licensee

Amy Lee Ivey, Administrator

Proprietary
Capacity: 10
Assisted Living

-156-

EZ Living Residential Services 16076 Fire Dept Road Kiln, Mississippi 39556 Phone: 228-493-3024 Fax: 228-586-2307 Michael Henley, Licensee Loretta Necaise, Administrator Proprietary Capacity: 20

Woodland Village Nursing Center One Magnolia Place Personal Care Home 5427 Gex Road Diamondhead, Mississippi 39525 Phone: 228-255-4832 Fax: 228-255-4833 Woodland Village Nursing Center, Lisa H. Robinson, Administrator Licensee Holly Ford, Administrator Proprietary Capacity: 2 Assisted Living

Harrison County

Chapman Oaks 210 Roberts Street Long Beach, Mississippi 39560 Phone: 228-868-7199 Fax: 228-868-9769 Chapman Oaks, Licensee Brenda Chapman, Administrator Proprietary Capacity: 15

Brookdale at Biloxi 2120 Enterprise Drive Biloxi, Mississippi 39531 Phone: 228-388-0946 Fax: 228-388-8951 Emeritus Corp, Licensee Theresa Lynn Smith, Administrator Proprietary Capacity: 105 Assisted Living

Lakeview Nursing Center 16411 Robinson Road Gulfport, Mississippi 39503 Phone: 228-831-3001 Fax: 228-831-0408 Brian Cain, Licensee Crisper Stanford, Administrator Proprietary Capacity: 10

Lemoyne Place Assisted Living 14306 Lemoyne Blvd Biloxi, Mississippi 39532 Phone: 228-396-1998 Fax: 228-396-2907 Seniors on the Go, Licensee Melinda Smith, Administrator Proprietary Capacity: 48

16391 Robinson Road Gulfport, Mississippi 39503 Phone: 228-831-3001 Fax: 228-832-9493 Brian K. Cain, Licensee Proprietary Capacity: 60 Assisted Living

Residence at Bay Cove 680 Bay Cove Drive Biloxi, Mississippi 39532 Phone: 228-702-0142 Fax: 228-702-0145 Bay Cove, Licensee David Schonberg, Administrator Proprietary Capacity: 142 Assisted Living

Seashore Oaks Assisted Living 1450 B Beach Blvd Biloxi, Mississippi 39530 Phone: 228-207-5225 Fax: 228-207-0349 Seashore Oaks Assisted Living, Licensee Shannon Spooner, Administrator Proprietary Capacity: 42

Serenity Springs Personal Care Home 9405 Tucker Road Biloxi, Mississippi 39530 Phone: 228-872-3373 Natasha Barkley, Licensee & Administrator Proprietary Capacity: 8

The Cove at Seashore Highlands
12170 Highland Way
Gulfport, Mississippi 39503
Phone: 228-831-7000
Fax: 228-831-7099
Seashore Campgrounds Retirement
Home, Licensee
Beth Joachim, Administrator
Non-profit
Capacity: 75

Hinds County

Alpha & Omega Personal Care Home
131 South Prentiss Street
Jackson, Mississippi 39203
Phone: 601-354-0783
Arthur Brown, Licensee &
Administrator
Non-Profit
Capacity: 13

Autumn Light Personal Care Home
1458 Moncure Marble Road
Terry, Mississippi 39170
Phone: 601-878-9684
Jerome Talbert, Licensee
& Administrator
Proprietary
Capacity: 23

Brookdale at Trace Pointe
501 East Northside Drive
Clinton, Mississippi 39056
Phone: 601-926-1224
Fax: 601-926-2070
Emeritus Corp, Licensee
Gary L. Fraiser, Administrator
Proprietary
Capacity: 108

Eldercare Personal Care Home
232 Moss Avenue
Jackson, Mississippi 39209
Phone: 601-969-2273
Donyale Robbins, Licensee &
Administrator
Non-Profit
Capacity: 11

Erie Street Personal Care Home 606 Erie Street
Jackson, Mississippi 39203
Phone: 601-354-9186
Teresa Warner, Licensee
Tommy Warner, Administrator
Non-Profit
Capacity: 11

Fondern Cove Assisted Living
4500 North State Street
Jackson, Mississippi 39206
Phone: 601-987-5583
Cammie E. Kitchens, Licensee &
Administrator
Non-profit
Capacity: 18

Genesis Personal Care Home
2227 Old Vicksburg Road
Clinton, Mississippi 39056
Phone: 601-925-0095
Zebbie Williams, Licensee &
Administrator
Proprietary
Capacity: 19

Harmony Court Assisted Living
5411 I-55 North
Jackson, Mississippi 39206
Phone: 769-51-2098
Kevin T. Wright, Licensee
Angelia L. Wright, Administrator
Proprietary
Capacity: 105

Horizons Personal Care Home
438 Clifton Street
Jackson, Mississippi 39203
Phone: 601-592-6174
Wanda George, Licensee
& Administrator
Proprietary
Capacity: 15

House of Faith
1160 McLean Street
Jackson, Mississippi 39209
Phone: 601-720-6692
Fax: 484-401-3257
Faith Hadley, Licensee &
Administrator
Proprietary
Capacity: 15

Love & Gracious Personal Care Home Paradise Cove Personal Care Home 1625 Westhaven Blvd. Jackson, Mississippi 39209 Phone: 601-487-8875 Fax: 601-708-4016 Dora Hair-Jones, Licensee Kenya R. McMullin, Administrator Proprietary Capacity: 11

McAllister's Personal Care Home 425 Earle Street Jackson, Mississippi 39203 Phone: 601-354-2171 Arthur Brown, Licensee & Administrator Non-Profit Capacity: 11

4560 Methodist Home Road Jackson, Mississippi 39213 Phone: 601-918-4486 Pebla Wright, Licensee & Administrator Proprietary Capacity: 15 Assisted Living

Mississippi Cares Residential Home Assisted Living 432 Clifton Street Jackson, Mississippi 39203 Phone: 601-948-8923 Alisa Q. Brown, Licensee & Administrator Proprietary Capacity: 24

North Grove Assisted Living 641 Flag Chapel Road Jackson, Mississippi 39209 Phone: 601-922-2008 Fax: 601-922-2718 Freddie L. Davis, Licensee Audrey B. Wiley, Administrator Non-Profit Capacity: 34

Open Arms Personal Care Home 539 Claiborne Avenue Jackson, Mississippi 39209 Phone: 601-715-9911 Open Arms PCH, Licensee Bettie Robinson, Administrator Proprietary Capacity: 6

1874 Longwood Drive Jackson, Mississippi 39212 Phone: 601-201-2985 Fax: 769-257-5219 Paradise Cove, Licensee Mary Johnson, Administrator Proprietary Capacity: 6

Parker's Personal Care Home 532 Earle Street Jackson, Mississippi 39203 Phone: 601-355-2030 Ruby T. Parker, Licensee & Administrator Proprietary Capacity: 16

Methodist Home Road Living Center Riggs Manor Retirement Community 2300 Seven Springs Road Raymond, Mississippi 39154 Phone: 601-857-5011 Fax: 601-855-8455 United Methodist Senior Services, Licensee Marilyn Norwood, Administrator Non-Profit Capacity: 56

> St. David's Personal Care Home 685 Woody Drive Jackson, Mississippi 39212 Phone: 601-354-0690 Fax: 601-35400695 Joyce Morgan, Licensee & Administrator Proprietary Capacity: 8

Shanell's Assisted Living 4022 California Avenue Jackson, Mississippi 39213 Phone: 601-362-4549 Carnell Kitchens, Licensee & Administrator Proprietary Capacity: 15

Silas Personal Care Home 532 Burns Street Jackson, Mississippi 39203 Phone: 601-960-7426 Robert Silas, Licensee & Administrator Proprietary Capacity: 16

Sincere Home Care 5911 Holmes Court Jackson, Mississippi 39212 Phone: 601-321-9653 Deborah D. Wright, Licensee & Administrator Proprietary Capacity: 14

Utopia Assisted Living 3811 W Northside Jackson, Mississippi 39209 Phone: 601-209-7990 Fax: 601-366-5949 Patricia Magee, Licensee & Administrator Proprietary Capacity: 20

Holmes County

Miss Bernice's Personal Care House Jackson County 50 Patton Place Lexington, Mississippi 39095 Phone: 662-834-3344 Fax: 662-834-3314 Zelpha M. Whatley, Licensee & Administrator Non-Profit Capacity: 18

Itawamba County

Charleston Place 804 South Adams Street P.O. Drawer 127 Fulton, Mississippi 38843 Phone: 662-862-2465 Fax: 662-862-5170 James C. Holland, Licensee Lori D. Hughes, Administrator Capacity: 10 Proprietary Capacity: 44

Countrywood Manor 145 Watson Drive Mantachie, Mississippi 38855 Phone: 662-282-7808 Fax: 662-282-7738 Ken Long, Licensee & Administrator Proprietary Capacity: 78 Assisted Living

Dogwood of Fulton 201 West Pierce Town Road Fulton, Mississippi 38843 Phone: 662-862-6120 Fax: 662-862-6146 HSL Holdings, Licensee Courtney Gasaway, Administrator Proprietary Capacity: 36

Phillips Personal Care Home 1207 Sandlin Road Fulton, Mississippi 38843 Phone: 662-862-2665 Dwight Phillips, Licensee Edna Phillips, Administrator Proprietary Capacity: 14

The Gardens 1260 Ocean Springs Road Ocean Springs, Mississippi 39564 Phone: 228-818-0650 Fax: 228-818-4856 NIC 18 Gardens Leasing, Licensee Jody Ellis, Administrator Proprietary Capacity: 72

Settler's Pointe 13625 Wilfred Seymour Road Ocean Springs, Mississippi 39565 Phone: 228-872-1746 Fax: 228-762-4498 Haidee Oppie Sheffield, Licensee Proprietary

Jasper County

Summerland Manor

12 Summerland Road

Bay Springs, Mississippi 39422

Phone: 601-794-2130

Fax: 601-764-3121

James Knotts, Licensee

Kenneth Posey, Administrator

Public

Capacity: 48

Jones County

ComfortCare Assisted Living Facility
1100 West Drive
Laurel, Mississippi 39440
Phone: 601-422-0022
Fax: 601-428-7138
South Central Regional Med Ctr,
Licensee
Heather Gilbert, Administrator
Public
Capacity: 12

Cottonwood Manor
3147 Old Amy Road
Laurel, Mississippi 39443
Phone: 601-425-0095
Fax: 601-425-9902
Robert Hall, Licensee &
Administrator
Proprietary
Capacity: 24

Extra Care
354 Trace Road
Laurel, Mississippi 39440
Phone: 601-425-5599
Yvonne J. Clark, Licensee
Amanda Whigham, Administrator
Proprietary
Capacity: 10

Lynnwood Senior Care

12 Victory Road

Laurel, Mississippi 39443

Phone: 601-342-2502

Fax: 601-651-6148

Nila Conn, Licensee & Administrator

Proprietary

Capacity: 12

Magnolia Gardens Assisted Living of Ellisville
303 East Ivy Street
Ellisville, Mississippi 39437
Phone: 601-477-9041
Fax: 601-477-9004
Deborah Darlene Steverson, Licensee & Administrator
Proprietary
Capacity: 20

Magnolia Gardens Assisted Living of
Laurel
945 West Drive
Laurel, Mississippi 39440
Phone: 601-428-4685
Fax: 601-477-9041
Deborah Darlene Steverson, Licensee
& Administrator
Proprietary
Capacity: 56

Northview Villa Personal Care
625 Northview Drive
Laurel, Mississippi 39440
Phone: 601-426-6488
Fax: 601-426-2644
Barbara R. Hancock, Licensee
& Administrator
Proprietary
Capacity: 54

Lafayette County

The Blake at Oxford
110 Ed Perry Blvd
Oxford, Mississippi 38655
Phone: 662-234-5050
The Blake at Oxford, Licensee
James L. McArthur, Administrator
Proprietary
Capacity: 115

Brookdale at Oxford
100 Azalea Drive
Oxford, Mississippi 38655
Phone: 662-234-9600
Fax: 662-234-9670
Emeritus Corp, Licensee
Sandra Enfinger, Administrator
Proprietary
Capacity: 90

Hermitage Gardens of Oxford

1488 Belk Blvd.

Oxford, Mississippi 38655

Phone: 662-234-8244

Fax: 662-236-3043

Five Star Quality Care-MS, LLC,
 Licensee

Kerri A. Harrison, Administrator

Proprietary

Capacity: 55

Assisted Living/Alzheimer's

Lamar County

Alden Pointe Assisted Living
2 Courtland Drive
Hattiesburg, Mississippi 39402
Phone: 601-296-9711
Fax; 601-296-9152
David Schonberg, Licensee
Kathy McPhail, Administrator
Proprietary
Capacity: 45

Magnolia Place
4901 Highway 589
Sumrall, Mississippi 39482
Phone: 601-758-0600
Fax: 601-765-6133
Kevin Cooksey, Licensee
Melinda Lott, Administrator
Proprietary
Capacity: 18

Provision Living at Hattiesburg
217 Methodist Blvd
Hattiesburg, Mississippi 39402
Phone: 601-329-2030
Fax: 601-268-6979
PVL Tenant Hattiesburg, Licensee
Dennis Barnett, Administrator
Proprietary
Capacity: 100
Assisted Living/Alzheimer's

Lauderdale County

Aldersgate Personal Care Home
6600 Poplar Springs Drive
Meridian, Mississippi 39305
Phone: 601-485-9484
Fax: 601-485-6638
Aldersgate Personal Care, Licensee
Lawona Broadfoot, Administrator
Non-Profit
Capacity: 58

Bee Hive Homes of Marion 5750 Dale Drive Marion, Mississippi 39342 Phone: 601-482-8800 Fax: 601-482-8804 John M. Mayfield, Licensee Angela Gray, Administrator Proprietary Capacity: 16

Brookdale at Meridian
4555 35th Avenue
Meridian, Mississippi 39305
Phone: 601-483-4566
Fax: 601-483-1447
Emeritus Corp, Licensee
Dee Dee Crane, RN, Administrator
Proprietary
Capacity: 110
Assisted Living/Alzheimer's

Fisher Care
5207 Fisher Road
Meridian, Mississippi 39305
Phone: 601-693-9619
Fisher Care, LLC, Licensee
Dwayne Fisher, Administrator
Proprietary
Capacity: 8

Magnolia Home
1900 24th Avenue
Meridian, Mississippi 39307
Phone: 601-938-2435
Fax: 601-453-5207
Shelia D. Powe, Licensee
& Administrator
Proprietary
Capacity: 14

McCoy Personal Care Home 919 35th Avenue Meridian, Mississippi 39301 Phone: 601-693-4104 Mary Cleo McCoy, Licensee & Administrator Proprietary Capacity: 15

Leake County

Bee Hive Homes of Carthage 704 Highway 16 East Carthage, Mississippi 39051 Phone: 601-267-8222 John M. Mayfield, Licensee Lynn Fioramonti, Administrator Proprietary Capacity: 16

Madden Lighthouse 242 Thaggard Road Carthage, Mississippi 39051 Phone: 601-298-9888 Fax: 601-298-2001 Cindy Jones, Licensee & Administrator Proprietary Capacity: 24

Lee County

Avonlea Assisted Living & Retirement Saltillo Assisted Living Community 2429 Lawndale Drive Tupelo, Mississippi 38801 Phone: 662-840-6163 Fax: 662-840-5147 James C. Landers, Licensee Lori Baxter, Administrator Proprietary Capacity: 72

Magnolia Manor at Tupelo 1514 CR 41 Tupelo, Mississippi 38801 Phone: 662-842-6776 Fax - 662-842-6512 HSL Holdings, Licensee Debra Haynes, Administrator Proprietary Capacity: 122 Assisted Living

Mitchell Center Personal Care Home 2800 West Main Street P.O. Box 1567 Tupelo, Mississippi 38802 Phone: 662-844-1441 Fax: 662-841-9516 Methodist Senior Services of Tupelo, Licensee John Stirewalt, Administrator Non-Profit Capacity: 60

Riverbirch Residence 2554 Main Street P.O. Box 159 Plantersville, Mississippi 38862 Phone: 662-844-3451 Fax: 662-844-3450 Robert J. Lemmons, Licensee & Administrator Properitary Capacity: 30 Assisted Living

Rosewood Personal Care Home 2441 McCullough Blvd. Belden, Mississippi 38826 Phone: 662-844-5856 Fax: 662-844-5323 HSL Holdings, Licensee Mandy Easterling, Administrator Proprietary Capacity: 75 Assisted Living

200 Knight Drive Saltillo, Mississippi 38866 Phone: 662-416-5000 Fax: 662-869-7891 Donna Carter, Licensee & Administrator Proprietary Capacity: 54

Samaritan Garden Personal Care Home 2603 South Gloster Street Tupelo, Mississippi 38801 Phone: 662-566-9974 Fax: 662-566-9921 George R. Pulliam, Licensee & Administrator Proprietary Capacity: 32 Assisted Living

Leflore County

Country Meadow Personal Care Home 4100 CR 164 Greenwood, Mississippi 38930 Phone: 662-453-4533 Fax: 662-453-4534 Danny F. Edwards, Licensee & Administrator Proprietary Capacity: 18

Indywood Glen Personal Care
1416 Erie Street
Greenwood, Mississippi 38930
Phone: 662-455-3878
Fax: 662-455-6171
Indywood Glen, Licensee
Sharon Harvey, Administrator
Proprietary
Capacity: 62

Lincoln County

Haven Hall Healthcare Center
101 Mills Street
Brookhaven, Mississippi 39601
Phone: 601-833-5608
Fax: 601-833-5285
Magnolia Healthcare, Licensee
Margie Guthrie, Administrator
Non-Profit
Capacity: 15

Lowndes County

The Arrington 608 Steed Ro
234 Windsor Blvd. Ridgeland, M
Columbus, Mississippi 39702 Phone: 601-5
Phone: 662-241-0001 Fax: 601-607
Fax: 662-241-0091 SHI township
Arrington LLC, Licensee Victor O. Sm
Kenneth A. Phillips, Administrator Proprietary
Proprietary Capacity: 11
Capacity: 70 Assisted Livensee Livens

Collegeview Personal Care Home
1323 College Street
Columbus, Mississippi 39701
Phone: 662-327-9463
Fax: 662-327-1419
Carolyn P. Reed, Licensee &
Administrator
Proprietary
Capacity: 6

New Horizon Residential Living
Facility
200 Molly Lane
P.O. Box 5046
Columbus, Mississippi 39702
Phone: 662-328-8880
Fax; 662-327-3642
Shellie Holmes, Licensee &
Administrator
Proprietary
Capacity: 12

Trinity Personal Care Center
250 Airline Road
Columbus, Mississippi 39702
Phone: 662-327-6795
Fax: 662-327-3039
Methodist Senior Services of Golden
Triangle, Licensee
Stanley C. Maynard, Administrator
Non-Profit
Capacity: 62

Madison County

Beau Ridge
650 Highland Colony Parkway
Ridgeland, Mississippi 39157
Phone: 601-605-9494
Ridgeland Place, Licensee
David Schonberg, Administrator
Proprietary
Capacity: 47
Assisted Living/Alzheimer's

The Blake at Township
608 Steed Road, Suite A
Ridgeland, Mississippi 39157
Phone: 601-500-7955
Fax: 601-607-1298
SHI township, Licensee
Victor O. Smith, Administrator
Proprietary
Capacity: 115
Assisted Living/Alzheimer's

Brookdale at Ridgeland Point
410 Orchard Park
Ridgeland, Mississippi 39157
Phone: 601-957-0727
Fax: 601-957-0756
Emeritus Corp, Licensee
Michael Ryan, Administrator
Proprietary
Capacity: 100
Assisted Living/Alzheimer's

Christian Care Personal Care Home
399 Cauthen Street
Canton, Mississippi 39046
Phone: 601-859-0634
Richard Johnson, Licensee
& Administrator
Proprietary
Capacity: 3

Old Ladies Home 7521 Old Canton Road Madison, Mississippi 39110 Phone: 601-856-1085 Fax: 601-856-1270 Jane Roper, Licensee J. Anne Thompson, Administrator Non-Profit Capacity: 20

The Orchard Personal Care Home 600 South Pear Orchard Road Ridgeland, Mississippi 39157 Phone: 601-856-2205 Fax: 601-856-8905 The Orchard, Ltd., Licensee Sharon Sullivan, Administrator Proprietary Capacity: 78 Assisted Living/Alzheimer's

St. Catherine's Village/Campbell 200 Dominican Drive Madison, Mississippi 39110 Phone: 601-856-0114 Fax: 601-856-0118 Claude W. Harbarger, Licensee Liz Avenmarg, Administrator Non-Profit Capacity: 36 Assisted Living/Alzehimer

200 Dominican Drive Madison, Mississippi 39110 Phone: 601-856-0100 Fax: 601-856-0109 Claude W. Harbarger, Licensee Mary Margaret Judy, Administrator Non-profit Capacity: 60 Assisted Living

Seasons Assisted Living 1421-A East Peace Street P.O. Box 488 Canton, Mississippi 39046 Phone: 601-855-5760 Fax: 601-855-5781 Madison County Nursing Home Board of Phone: 662-319-2051 Trustees, Licensee Daniel Logan, Administrator Non-profit Capacity: 10

Willard F. Bond Home 7521 Old Canton Road Madison, Mississippi 39110 Phone: 601-856-8041 William Cook, Sr, MD, Licensee Lucille Nichols, Administrator Non-profit Capacity: 40

Marion County

The Grove Personal Care Home 11 Pecan Drive Columbia, Mississippi 39429 Phone: 601-736-4747 Fax: 601-736-4073 2nd Generation Healthcare, Licensee Michael Bradshaw, Administrator Capacity: 8

Haven House 1448 North Main Street Columbia, Mississippi 39429 Phone: 601-736-8143 Fax: 601-736-4809 Pine Belt Mental Health Resources, Licensee Sonia Woodard, Administrator Non-profit Capacity: 14

Marshall County

St. Catherine's Village/Marian Hall Christopher's Personal Care Home 885 Highway 178 East Holly Springs, Mississippi 38635 Phone: 662-551-1122 Fax: 662-551-1635 Gail M. Houck, Licensee & Administrator Proprietary Capacity: 46 Assisted Living

Monroe County

Garden Suites Assisted Living 400 South Chestnut Street P.O. Box 747 Aberdeen, Mississippi 39730 Fax: 662-319-2125 Harley Smith, Licensee & Administrator Non-Profit Capacity: 22

Oak Tree Manor
60139 Cotton Gin Port Road
Amory, Mississippi 38821
Phone: 662-256-8406
Fax: 662-256-8883
Ken Long, Licensee
& Administrator
Proprietary
Capacity: 51
Assisted Living

Pressicare Personal Care Home
20434 Old Houston Road
Aberdeen, Mississippi 39730
Phone: 662-369-0070
Fax: 662-369-1727
China Danette Johnson, Licensee & Administrator
Proprietary
Capacity: 10

Neshoba County

Atwood Personal Care Home

101 Pilot Street

Philadelphia, Mississippi 39350

Phone: 601-656-7394

Fax: 601-656-7396

Mark Atwood, Licensee &
Administrator

Proprietary

Capacity 38

Bee Hive Homes of Philadelphia
708 Columbus Avenue
Philadelphia, Mississippi 39350
Phone: 601-656-0220
John M. Mayfield, Licensee
Dana Parker, Administrator
Proprietary
Capacity: 16

Newton County

Bee Hive Homes of Newton 601 South Main Street Newton, Mississippi 39345 Phone: 601-683-0000 Fax: 601-683-6166 John M. Mayfield, Licensee Betty McGee, Administrator Proprietary Capacity: 12 River Birch Estate Assisted Living 606 East Jackson Road
Union, Mississippi 39365
Phone: 601-562-3402
Fax: 601-774-9151
Alisa Burkes, Licensee &
Administrator
Proprietary
Capacity: 21

Woodland Court Personal Care
260 Northside Drive
Newton, Mississippi 39345
Phone: 601-683-2330
Fax: 601-683-3043
Anita Ezelle Nettles, Licensee
& Administrator
Proprietary
Capacity: 41

Noxubee County

Elderly Care Center
496 Magnolia Drive
Macon, Mississippi 39341
Phone: 662-726-2630
Fax: 662-726-2229
Carol Pruitt, Licensee &
Administrator
Proprietary
Capacity: 15

Oakwood Manor
218 Oakwood Drive
P.O. Box 325
Brooksville, Mississippi 39739
Phone: 662-738-4866
Fax: 662-738-4966
Joe D. Johnson, Licensee
Harvey D. Nickel, Administrator
Non-Profit
Capacity: 18
Assisted Living

Oktibbeha County

Beehive Homes of Starkville
2156 Old West Point Road
Starksville, Mississippi 39759
Phone: 662-338-4949
Audrey Trulove, Licensee
& Administrator
Proprietary
Capacity: 16

The Claiborne at Adelaide
74 Claiborne Way
Starkville, Mississippi 39759
Phone: 662-268-9555
The Claiborne at Adelaide, Licensee
Dorothy W. Jennette, Administrator
Proprietary
Capacity: 75

Montgomery Gardens Senior Living
4348 Old Highway 12 West
Starkville, Mississippi 39759
Phone: 662-323-4663
Fax: 662-323-5001
William Bell Montgomery, Licensee
Michelle Leigh Fulgham,
Administrator
Proprietary
Capacity: 36

Vickers Personal Care Home
114 North Montgomery Street
Starkville, Mississippi 39759
Phone: 662-323-4617
Fax: 662-323-7483
Dawn Vickers, RN, Licensee &
Administrator
Proprietary
Capacity: 18

Panola County

Fairfield of Batesville
640 Keating Road
P.O. Box 1632
Batesville, Mississippi 38606
Phone: 662-563-2345
Fax: 662-563-5678
Providence PCC, Licensee
Charlotte E. Anderson, Administrator
Proprietary
Capacity: 54
Assisted Living

Pearl River County

Blueberry Hills Personal Care Home 1005 South Shivers Street Poplarville, Mississippi 39470 Phone: 601-403-8177 Fax: 601-795-8029 Brad Greer, Licensee & Administrator Proprietary Capacity: 9 In Loving Arms
83 White Chapel Road
Carriere, Mississippi 39426
Phone: 601-798-4440
Fax: 601-798-4474
Marvene Augustus, Licensee
Lategra McMillan, Administrator
Proprietary
Capacity: 15

New Country Living Personal Care
Home
258 George Ford Road
Carriere, Mississippi 39426
Phone: 601-798-5673
Marion Fletcher, Licensee &
Administrator
Proprietary
Capacity: 14

Our Place Personal Care Home 27 Alsobrooks Road Picayune, Mississippi 39466 Phone: 601-799-3303 Patricia A. Carnes, Licensee & Administrator Proprietary Capacity: 12

Timeless Grace Assisted Living
424 Jake Smith Road
Carriere, Mississippi 39426
Phone: 601-799-1600
Fax: 601-799-2689
Timeless Grace Assisted Living,
Licensee
Pam Booda, Administrator
Proprietary
Capacity: 15

Perry County

Community Development Assisted
Living
109 Elm Avenue
Richton, Mississippi 39476
Phone: 601-788-5799
Fax: 601-788-6702
Oma Hibbler, Licensee & Adminstrator
Non-profit
Capacity: 13

Community Development Assisted Living I 200 North Front Street Richton, Mississippi 39476

Phone: 601-788-2599 Fax: 601-788-6702

Oma Hibbler, Licensee

Shirlette Malone, Administrator

Non-profit Capacity: 17

Community Development Assisted Living II

116 Front Street

Richton, Mississippi 39476

Phone: 601-788-2834 Fax: 601-788-6702 Oma Hibbler, Licensee Erick Hibbler, Administrator Non-profit

Friend's Personal Care Home 367 Corinth Church Road Petal, Mississippi 39465 Phone: 601-545-9545 Fax: 601-545-7877 Robert Lee Friend, Licensee & Administrator Proprietary

Capacity: 12

Capacity: 12

Pike County

Aston Court Retirement Community 222 Aston Avenue

McComb, Mississippi 39648

Phone: 601-249-0023 Fax: 601-249-3106

Aston Court Retirement Community,

Licensee

Staci Ann Lock Hamilton,

Administrator Proprietary Capacity: 50

Camellia Estates Assisted Living

1714 White Street

McComb, Mississippi 39648

Phone: 601-250-0066 Fax: 601-250-0640

Pike Community Care Center, Licensee

Molly McDonough, Administrator

Proprietary Capacity: 48 Assisted Living

Pontotoc County

Church Street Manor 36 Elm Lane P.O. Box 249 Ecru, Mississippi 38841 Phone 662-489-6462 Fax: 662-489-6491 Kenneth Long, Licensee & Administrator Proprietary Capacity: 40

Prentiss County

The Landmark Community Personal Care Home

701 West Church Street

Booneville, Mississippi 38829

Phone: 662-728-3539 Fax: 662-728-3508

Travis W. Childers, Licensee Tami Childers, Administrator

Proprietary Capacity: 40

Booneville Assisted Living 1101 West Chambers Drive Booneville, Mississippi 38829

Phone: 662-720-9593 Fax: 662-720-9594

Booneville Assisted Living, Licensee

Alicia Prentiss, Administrator

Proprietary Capacity: 36

Rankin County

Brandon Court Personal Care Home 100 Burnham Road

Brandon, Mississippi 39042

Phone: 601-664-2259 Fax: 601-664-2270

Rankin Community Care Center,

Licensee

Joseph Cokely, Administrator

Proprietary Capacity: 6

Assisted Living

The Blake at Flowood
350 Town Center Way, Suite A
Flowood, Mississippi 39232
Phone: 769-345-2202
Fax: 601-510-2287
The Blake at Flowood, Licensee
Scott Stanford, Administrator
Proprietary
Capacity: 130
Assisted Living/Alzheimer's

Briar Hill Rest Home
1201 Gunter Road
Florence, Mississippi 39073
Phone: 601-939-6371
Fax: 601-939-6228
Briar Hill Rest Home, Licensee
Angelia Whittlington, Administrator
Proprietary
Capacity: 2

Brookdale at Brandon
140 Castlewoods Blvd.
Brandon, Mississippi 39047
Phone: 601-919-1208
Fax: 601-919-1174
Emeritus Corp, Licensee
Mike Lalo, Administrator
Proprietary
Capacity: 110
Assisted Living/Alzheimers

Peach Tree Village Assisted Living
6100 Old Brandon Road
Brandon, Mississippi 39042
Phone: 601-933-1100
Fax: 601-933-1113
Sentry Brandon, Licensee
Lanette Williams, Administrator
Proprietary
Capacity: 71

Plain View Assisted Living
214 Spell Drive
Richland, Mississippi 39218
Phone: 601-664-1966
Fax: 601-664-1967
Sidney P. Scarbrough, Jr., Licensee
Jerry Don Johnson, Administrator
Proprietary
Capacity: 55

Villa South Assisted Living
271 College Street
Florence, Mississippi 39073
Phone: 601-845-1888
Fax: 601-845-2448
Villa South, Licensee
Beth Scarbrough, Administrator
Proprietary
Capacity: 50

Wisteria Gardens
5420 Highway 80 E
Pearl, Mississippi 39208
Phone: 601-988-6800
Fax: 601-988-6801
Wisteria Gardens, LLC, Licensee
Jimmy Foster, Administrator
Proprietary
Capacity: 6

Scott County

Bee Hive Homes of Forest
410 Townsend Road
Forest, Mississippi 39074
Phone: 601-469-9476
John M. Mayfield, Licensee
Tammy Massey, Administrator
Proprietary
Capacity: 13

Magnolia Manor
410 East First Street
Forest, Mississippi 39074
Phone: 601-469-4389
Fax: 601-732-5655
Robert Hall, Licensee
& Administrator
Proprietary
Capacity: 15
Assisted Living

Simpson County

Chateau Jorja
219 Bass Road
Florence, Mississippi 39073
Phone: 601-845-6519
Fax: 601-845-8585
Ruth Christine Howard, Licensee & Administrator
Proprietary
Capacity: 15
Assisted Living

Christopher's Court

219 Bass Road

Florence, Mississippi 39073

Phone: 601-845-5619

Ruth Christine Howard, Licensee &

Administrator Proprietary

Capacity: 15
Assisted Living

Strong River Villa 2994 Highway 13

Mendenhall, Mississippi 39114

Phone: 601-214-8296 Fax: 601-675-7019

C. Faith Kennedy, Licensee

& Administrator Proprietary

Capacity: 15

Lakeview Place

1116 Frances Avenue NW Magee, Mississippi 39111

Phone: 601-849-1920 Fax: 601-849-1950

C. Faith Kennedy, Licensee &

Administrator

Proprietary Capacity: 15

Assisted Living

Stone County

Stone County Nursing & Rehab Center

1436 East Central Avenue

Wiggins, Mississippi 39577

Phone: 601-928-1889 Fax: 601-928-2335

Stone County Nursing & Rehab Center,

Licensee

Dennis Barnett, Administrator

Proprietary Capacity: 1

Assisted Living

Sunflower County

Elise's Place

924 Broadmoore Street

Indianola, Mississippi 38751

Phone: 662-635-9066

Jacqueline Hannah, Licensee

& Administrator

Proprietary Capacity: 12

Indywood Personal Care Home

541 Dorsett Drive

Indianola, Mississippi 38751

Phone: 662-887-3005 Fax: 662-887-7084

Indywood, Licensee
Sharon Harvey, Administrator

Proprietary Capacity: 29 Assisted Living

Ruleville Nursing & Rehab Center

800 Stansel Drive

P.O. Box 368

Ruleville, Mississippi 38771

Phone: 662-756-4361
Fax: 662-756-2788

Ruleville Nursing & Rehab Center,

Licensee

Tina Alexander, Administrator

Proprietary
Capacity: 9
Assisted Living

Shirley's Personal Care Home

1000 B.B. King Drive

Indianola, Mississippi 38751

Phone: 662-887-3000 Fax: 662-887-3055

Shirley Monroe, Licensee &

Administrator Proprietary Capacity: 12

Assisted Living

Tate County

Buckman Enrichment Home

102 Enrichment Cove

Senatobia, Mississippi 38668

Phone: 662-366-6945 Fax: 662562-6171

Parke Pepper, Licensee

Tricia Melvin, Administrator

Non-profit Capacity: 20 Assisted Living

Providence PCC of Senatobia

700 Moore's Crossing

Senatobia, Mississippi 38668

Phone: 662-562-9229
Fax: 662-562-9202

Providence of Senatobia, Licensee Candice B. Sorrells, Administrator

Tishomingo County

Carrington House
1670 Whitehouse Road
Iuka, Mississippi 38852
Phone: 662-423-3307
Fax: 662-423-3308
Rebecca Cummings, Licensee
Lauren Stacy, Administrator
Proprietary
Capacity: 25

Southern Magnolia Estates I
1308 North Pearl Street
Iuka, Mississippi 38852
Phone: 662-424-0023
Fax: 662-424-0199
HSL Holdings, Licensee
Carolyn Busby, Administrator
Proprietary
Capacity: 37

Southern Magnolia Estates, II 1308 North Pearl Street Iuka, Mississippi 38852 Phone: 662-424-0023 Fax: 662-424-0199 HSL Holdings, Licensee Carolyn Busby, Administrator Proprietary Capacity: 18

Southern Magnolia Estates II
Belmont Golden
267 Front Street/Highway 366
Golden, Mississippi 38847
Phone: 662-454-0544
Fax: 662-454-0576
HSL Holdings, Licensee
Sherry Buckles, Administrator
Proprietary
Capacity: 37

Union County

Dogwood Plantation of New Albany 250 Fairfield Drive New Albany, Mississippi 38652 Phone: 662-534-7331 Fax: 662-534-7335 HSL Holdings, Licensee Michelle Walker, Administrator Proprietary Capacity: 24 Magnolia Place of New Albany
1515 Munsford Drive
New Albany, Mississippi 38652
Phone: 662-534-0046
Fax: 662-534-0393
HSL Holdings, Licensee
Pan Denham, Administrator
Proprietary
Capacity: 40

Sunshine Inn Assisted Living Home 1645 Highway 178
P.O. Box 378
Myrtle, Mississippi 38650
Phone: 662-988-3959
Fax: 662-988-3989
Michael Hale, Licensee
Jeff Galloway, Adminstrator
Proprietary
Capacity: 20

Warren County

Belmont Gardens Personal Care Home 3201 Wisconsin Avenue P.O. Box 820874 Vicksburg, Mississippi 39180 Phone: 601-636-8006 Fax: 601-636-0953 Joe M. Ross, Jr., MD, Licensee Yolanda Segree, Administrator Proprietary Capacity: 32

Heritage House Assisted Living
Center
3101 Wisconsin Avenue
P.O. Box 820485
Vicksburg, Mississippi 39180
Phone: 601-638-1514
Fax: 601-638-8738
First Warren Corporation, Licensee
Robert Greer, Administrator
Proprietary
Capacity: 41

Washington County

Broad Manor Residential Care Home 515 North Broad Street Greenville, Mississippi 38701 Phone: 662-702-5007 Broadway Manor Licensee J.H. Thompson, Administrator Proprietary Capacity: 11

Brookdale of Greenville 1880 Fairground Road

Greenville, Mississippi 38703

Phone: 662-334-4646 Fax: 662-334-4691

BLC Wellington- Greenville, Licensee

Dotti Briggs, Administrator

Proprietary Capacity: 55

Assisted Living/Alzheimers's

Destiny Manor 104 Martin Luther King Road Arcola, Mississippi 38722 Phone: 662-827-7500 Clifton Harris, Licensee Maxine Harris, Administrator

Proprietary Capacity: 11

Magnolia Gardens of Greenville 1644 South Colorado Street Greenville, Mississippi 38703

Phone: 662-335-9699
Fax: 662-335-9693

Magnolia Gardens of Greenville,

Licensee

Joe Ann Fava, Administrator

Proprietary Capacity: 48

Nelson's Personal Care Facility $103 \ B \ West \ 2^{nd} \ Street$

Leland, Mississippi 38756

Phone: 662-771-5090

Percy Kenneth Nelson, Licensee

& Administrator

Proprietary Capacity: 12

Restorations Residential Living

Facility

1766 Old Leland Road

Greenville, Mississippi 38703

Phone: 662-537-4976 Fax: 662-537-4977

Joann Wilson, Licensee

& Administrator

Proprietary Capacity: 15

Wayne County

Brookwood Villa Personal Care Home

915 Wayne Street

Waynesboro, Mississippi 39367

Phone: 601-735-0264
Fax: 601-735-0277

Renee Grimes, Licensee &

Administrator Proprietary Capacity: 36

Southern Living Specialty Care

511 Gray Drive

Waynesboro, Mississippi 39367

Phone: 601-735-0120
Fax: 601-735-5180

Stan Trigg, Licensee & Administrator

Proprietary Capacity: 25

Webster County

Vicker's Personal Care Home

238 Spring Valley Road

Mathiston, Mississippi 39752

Phone: 662-263-4685 Fax: 662-323-7483

Rhea Dawn Vickers, RN, Licensee &

Administrator Proprietary Capacity: 13

Winston County

Awood Personal Care Home

8862 Highway 15 South

Louisville, Mississippi 39339

Mail: P.O. Box 401

Noxapater, Mississippi 39346

Phone: 662-724-2500 Fax: 662-724-2501

Mark P. Atwood, Licensee

Katelin Atwood Adams, Administrator

Proprietary Capacity: 17

Bee Hive Homes of Louisville

541 A East Main Street

Louisville, Mississippi 39339

Phone: 662-773-0000 John Mayfield, Licensee

Melba Reed, Adminstrator Proprietary