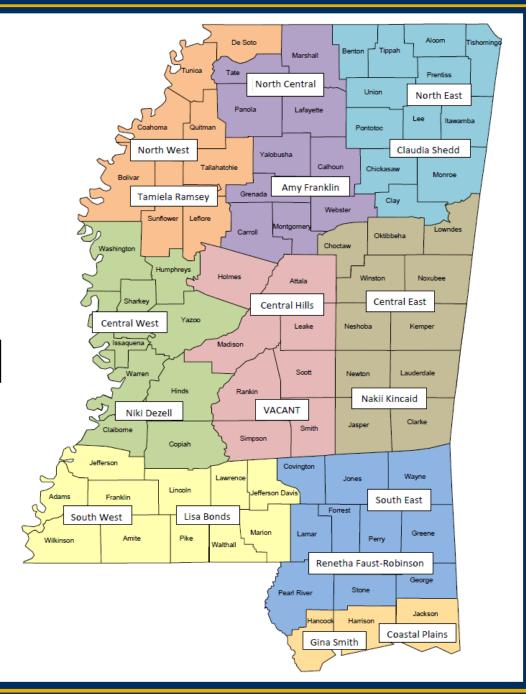
# Annual Performance Report (APR) Local El Programs FFY 2021



# Annual Performance Report (APR) FFY 2021 Local El Programs

MS First Steps Early Intervention Program Updates



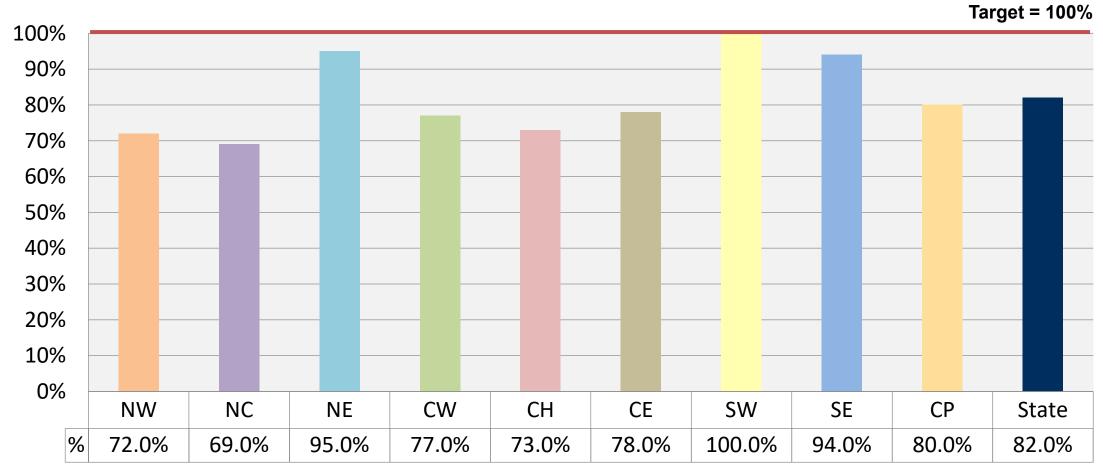
# Understanding the Annual Performance Report (APR)

- The APR is completed each year to summarize performance on indicators using data from the past FFY (Federal Fiscal Year)
  - Federal Fiscal Years run from July 1 to June 30.
  - Federal Fiscal Years are named for the calendar year in which they start (i.e., FFY2021 covers July 1, 2021 through June 30, 2022.)
- The key indicators focus on:
  - <u>Compliance</u> with timelines in IDEA (i.e., timely IFSP development, timely services, and timely transition). Targets are 100%.
  - <u>Results</u> on important outcomes for children and families (e.g., services in natural environments, child outcomes, family outcomes). Targets are set by the state, with stakeholder input.

# **Indicator 1: Timely Services**

**COMPLIANCE** 

Percent of infants and toddlers with Individual Family Service Plans (IFSPs) who receive the early intervention services on their IFSPs in a timely manner

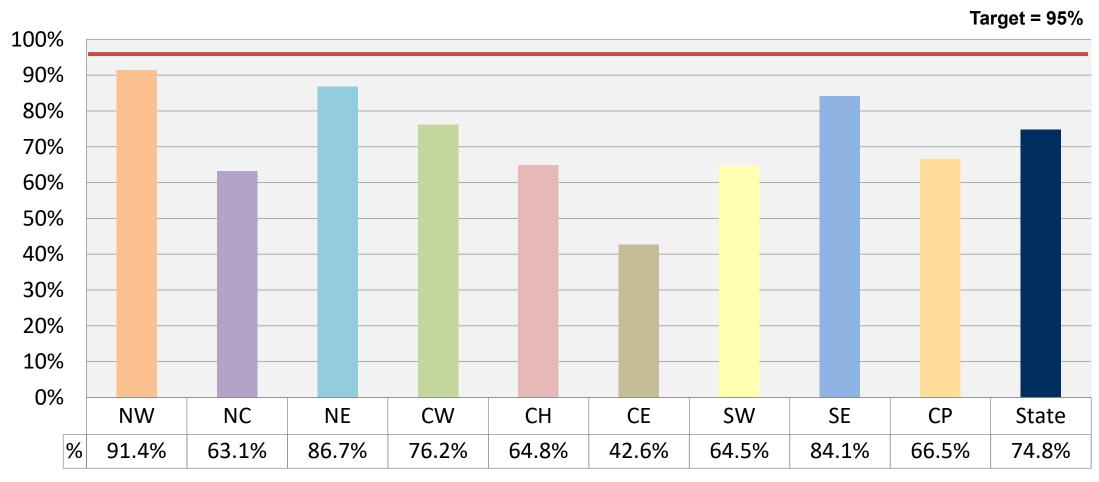


FFY 2021 Local Early Intervention Program Data

#### **Indicator 2: Natural Environments**



Percent of infants and toddlers with IFSPs who primarily receive their early intervention services in their home or community-based settings

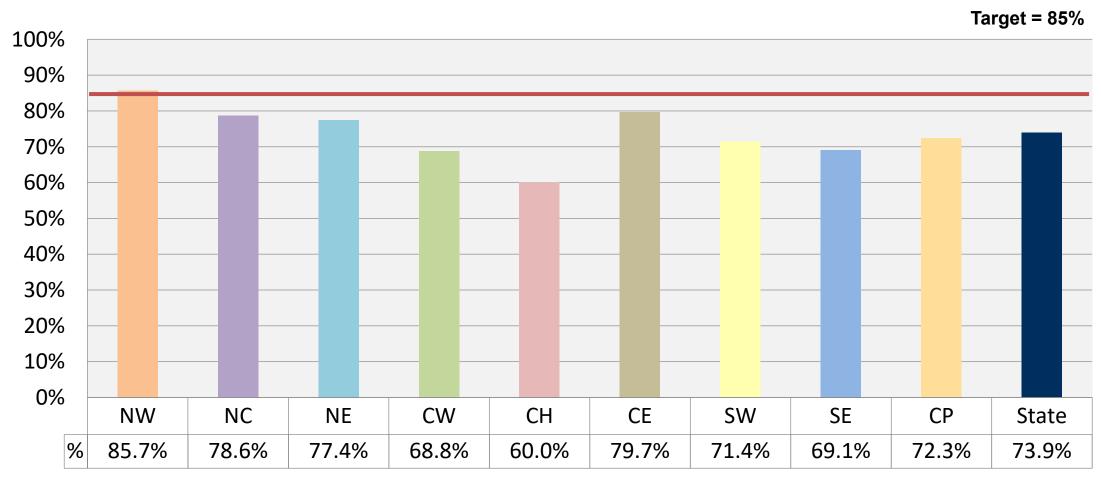


FFY 2021 Local Early Intervention Program Data

#### **Indicator 3A1: Child Outcomes**



Percent of infants and toddlers with IFSPs who demonstrate growth on their positive social-emotional skills (social relationships)

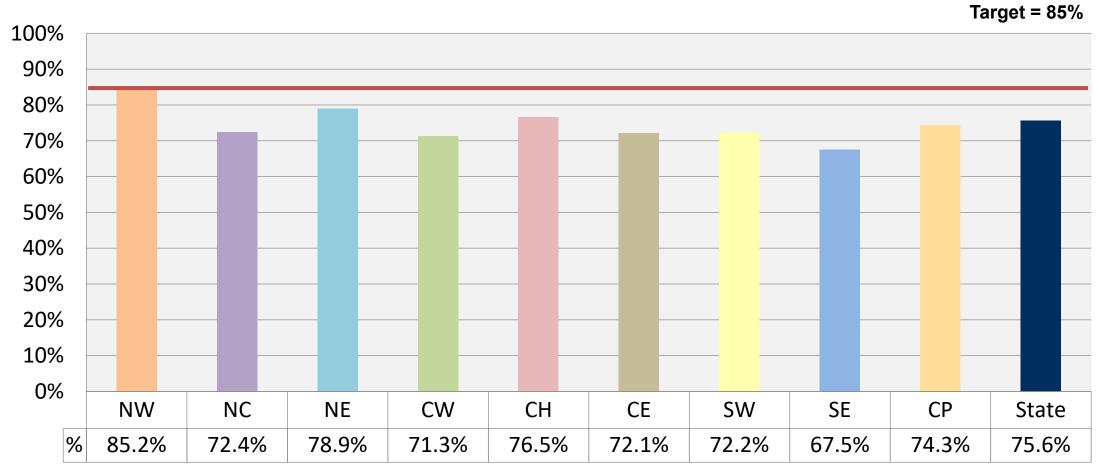


FFY 2021 Local Early Intervention Program Data

#### **Indicator 3B1: Child Outcomes**



Percent of infants and toddlers with IFSPs who demonstrate growth on their acquisition and use of knowledge and skills (early language/communication)

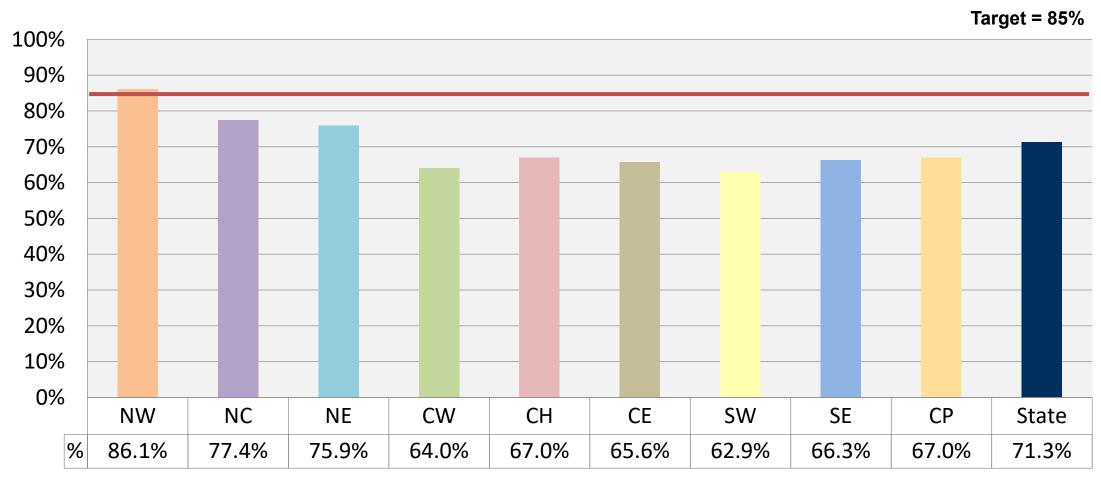


FFY 2021 Local Early Intervention Program Data

#### **Indicator 3C1: Child Outcomes**



Percent of infants and toddlers with IFSPs who demonstrate growth on their use of appropriate behaviors to meet their needs

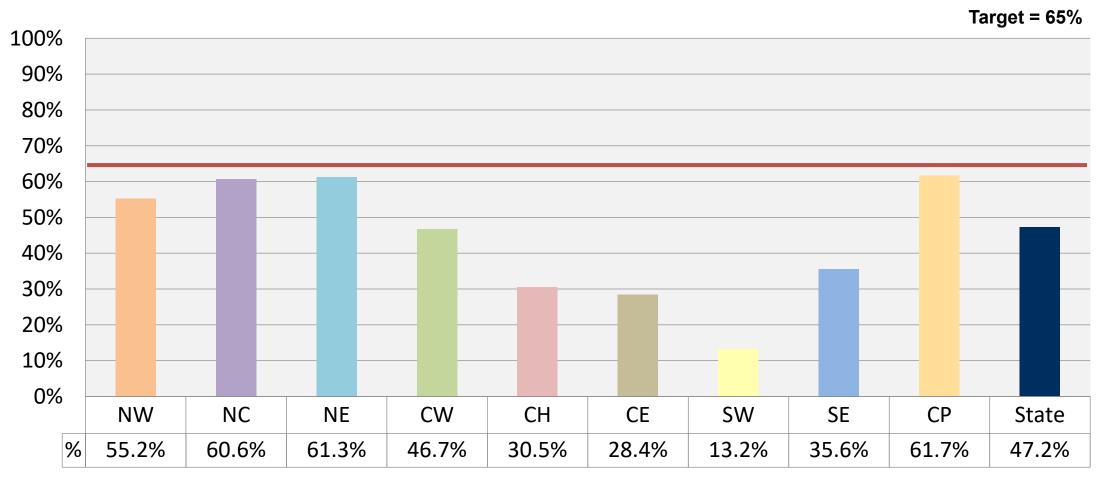


FFY 2021 Local Early Intervention Program Data

#### **Indicator 3A2: Child Outcomes**



Percent of infants and toddlers with IFSPs who exited at/near age expectations on their positive social-emotional skills (social relationships)

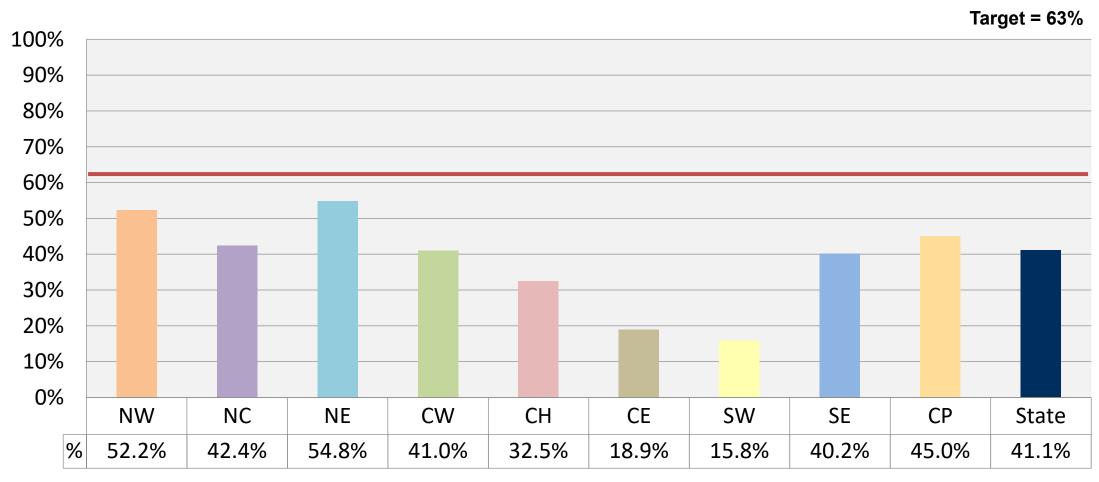


FFY 2021 Local Early Intervention Program Data

#### **Indicator 3B2: Child Outcomes**



Percent of infants and toddlers with IFSPs who exited at/near age expectations on their acquisition and use of knowledge and skills (early language/communication)

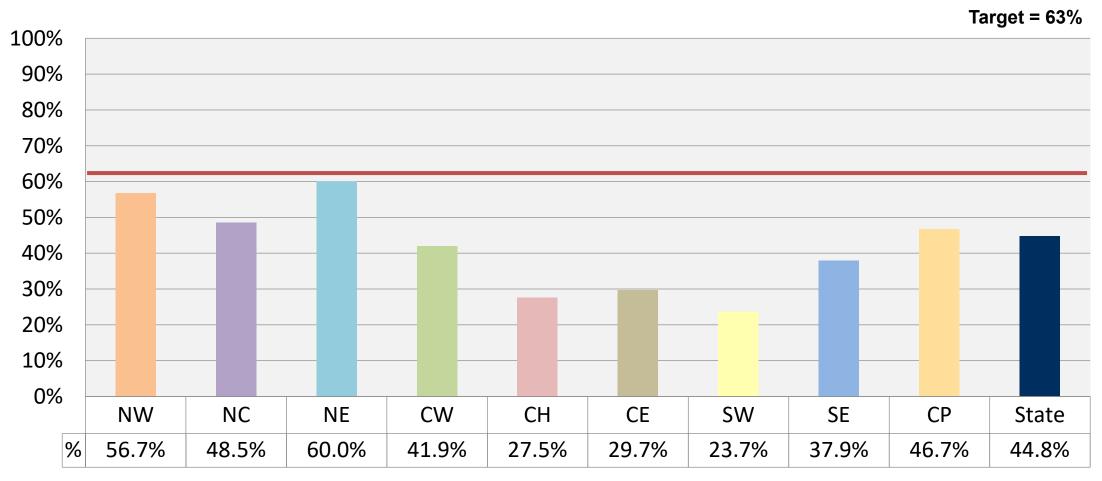


FFY 2021 Local Early Intervention Program Data

#### **Indicator 3C2: Child Outcomes**



Percent of infants and toddlers with IFSPs who exited at/near age expectations on their use of appropriate behaviors to meet their needs

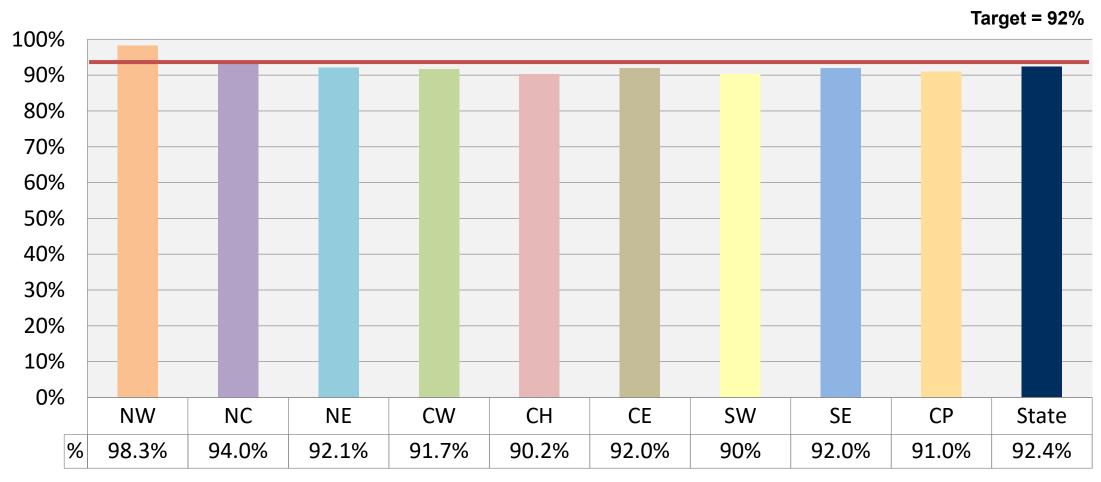


FFY 2021 Local Early Intervention Program Data

## **Indicator 4A: Family Outcomes**



Percent of families participating in Part C who report that early intervention services have helped the family know their rights

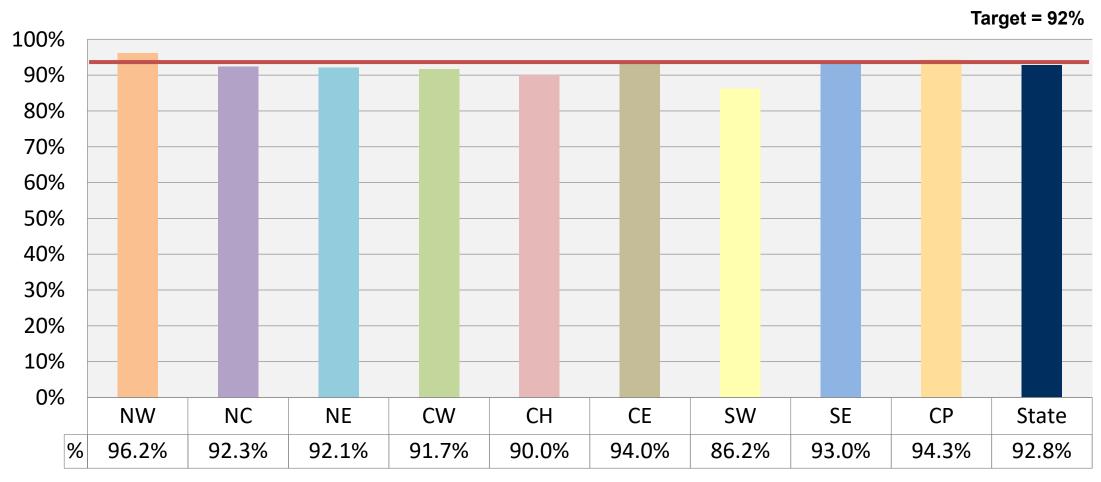


FFY 2020 Local Early Intervention Program Data

#### **Indicator 4B: Family Outcomes**



Percent of families participating in Part C who report that early intervention services have helped the family <u>effectively communicate their children's needs</u>

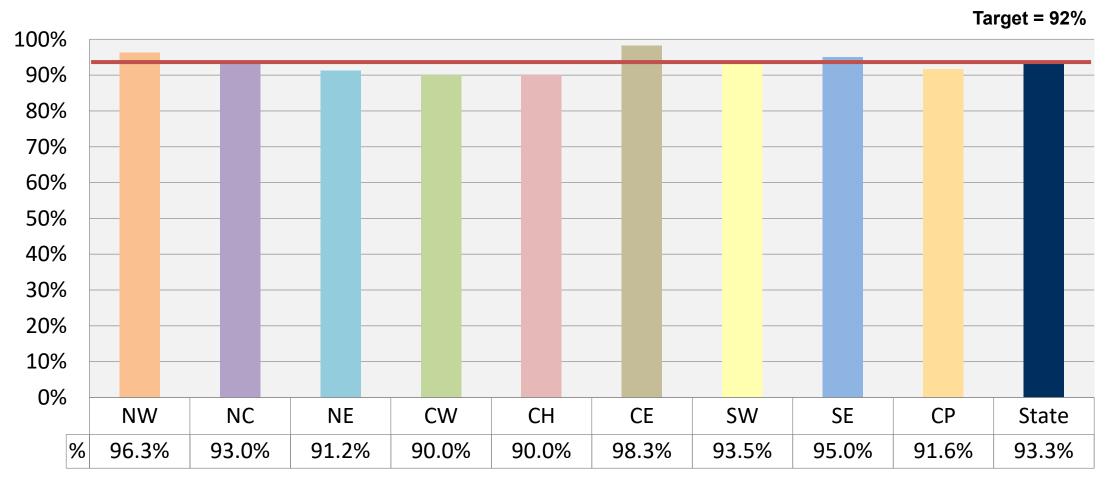


FFY 2020 Local Early Intervention Program Data

## **Indicator 4C: Family Outcomes**



Percent of families participating in Part C who report that early intervention services have helped the family <u>help their children develop and learn</u>

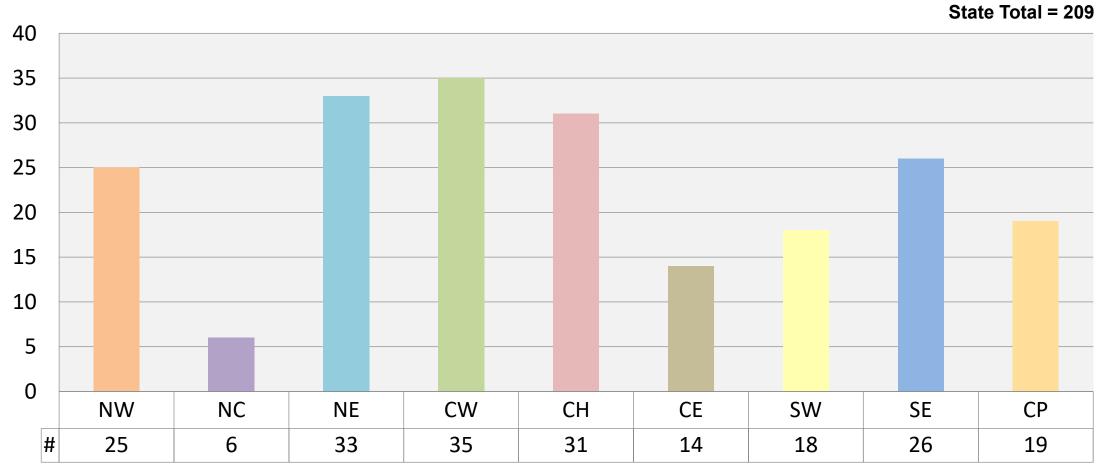


FFY 2020 Local Early Intervention Program Data

#### Indicator 5: Child Find Birth to 1

**RESULTS** 

Number of infants and toddlers with Individual Family Service Plans (IFSPs) who receive the early intervention services

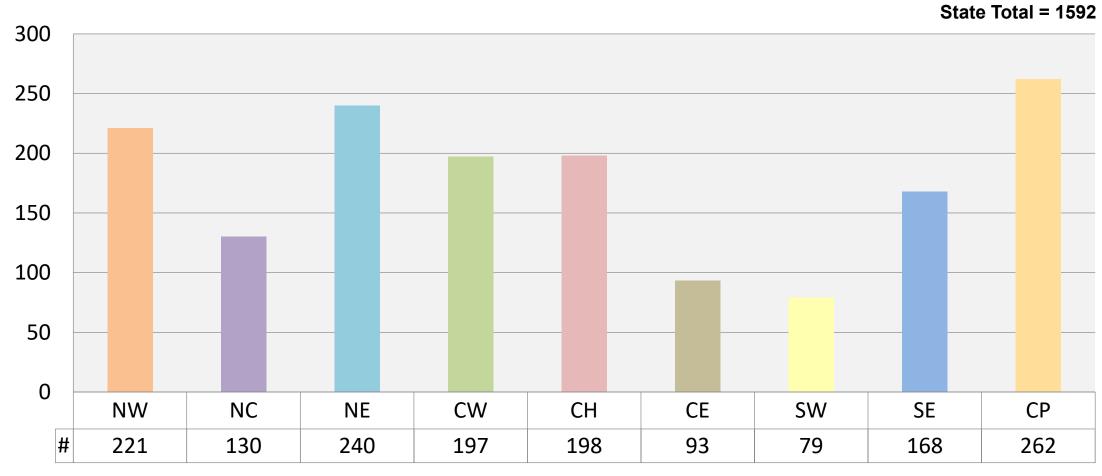


FFY 2021 Local Early Intervention Program Data

#### Indicator 6: Child Find Birth to 3



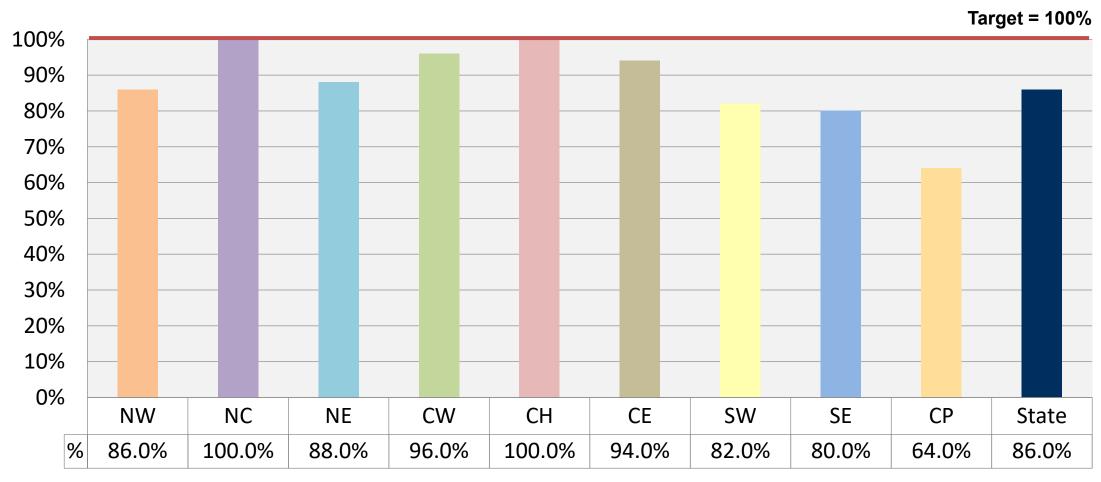
Number of infants and toddlers with Individual Family Service Plans (IFSPs) who receive the early intervention services



FFY 2021 Local Early Intervention Program Data

# Indicator 7: Timely Referral to IFSP COMPLIANCE

Percent of eligible infants and toddlers with IFSPs for whom an initial evaluation/ assessment and initial IFSP meeting were conducted within the 45-day timeline

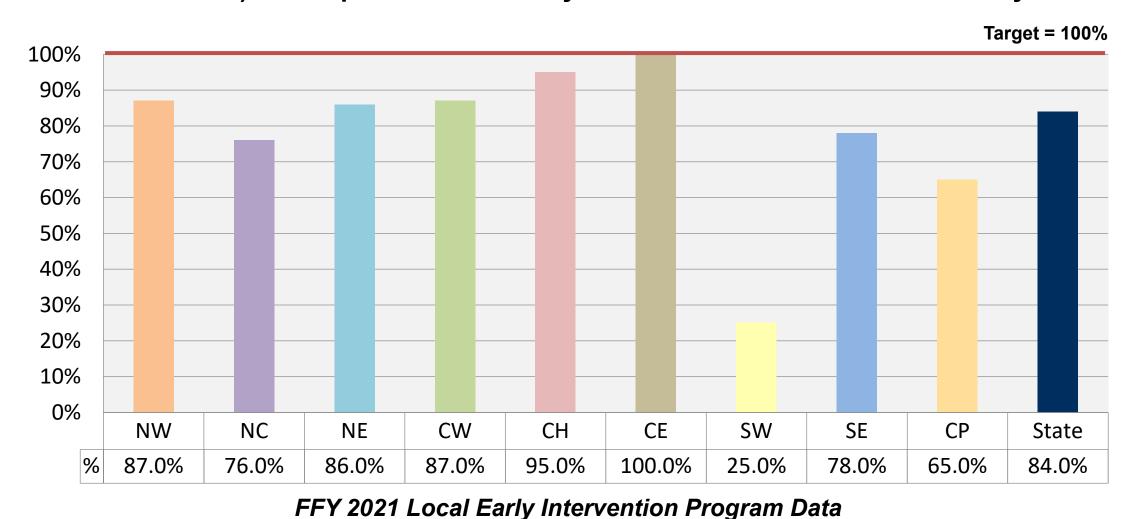


FFY 2021 Local Early Intervention Program Data

#### **Indicator 8A: Transition Plan**

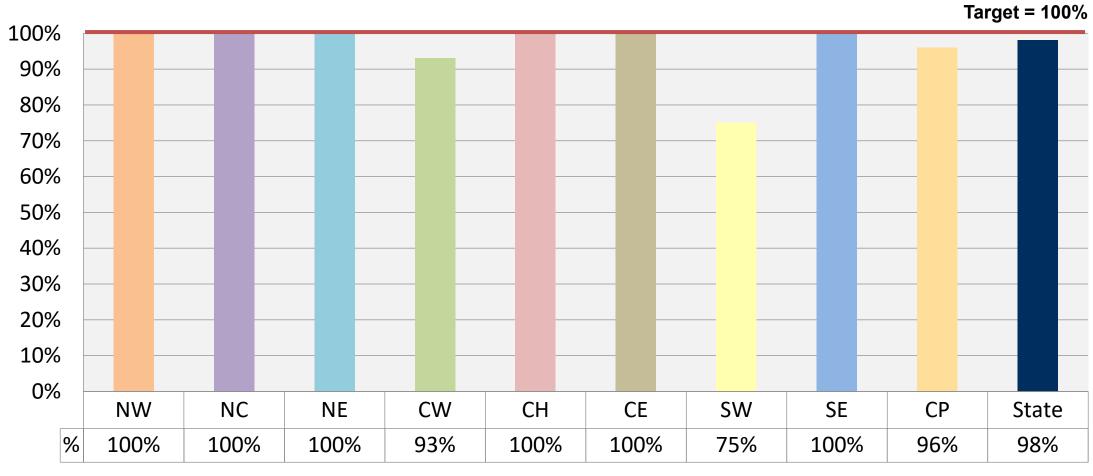


Percent of toddlers with disabilities exiting Part C with a transition plan (steps and services on IFSP) developed at least 90 days before the toddler's third birthday



#### Indicator 8B: Transition Notification COMPLIANCE

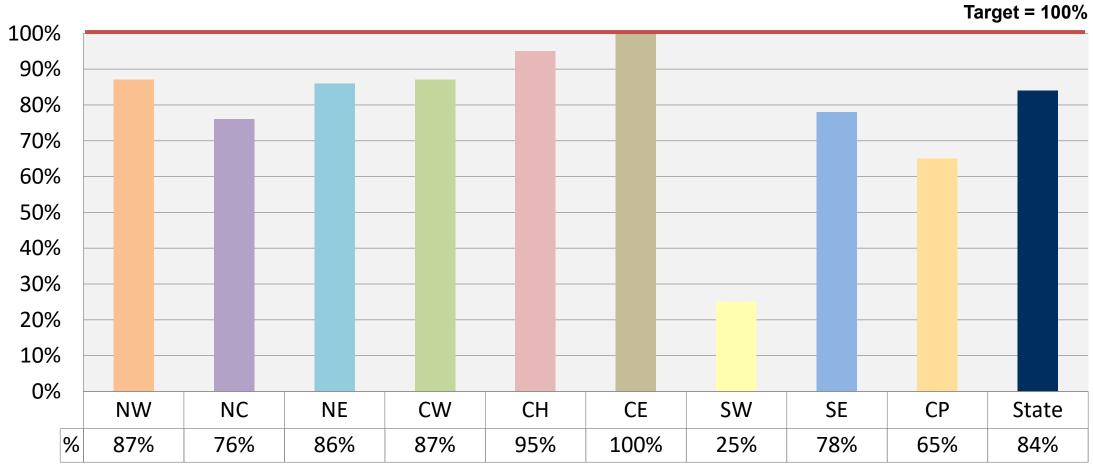
Percent of toddlers with disabilities exiting Part C for whom the SEA and LEA where the toddler resides was notified at least 90 days before the toddler's third birthday



FFY 2021 Local Early Intervention Program Data

#### Indicator 8C: Transition Conference COMPLIANCE

Percent of toddlers with disabilities exiting Part C for whom a transition conference was conducted (invited parties) at least 90 days before the toddler's third birthday



FFY 2021 Local Early Intervention Program Data