## 1999 Report

# on Home Health Agencies

Licensed by Mississippi State Department of Health
Division of Health Facilities Licensure and
Certification

January 2001

1999

Annual Report on

Home Health Agencies

Li censed by

Mississippi State Department of Health P. O. Box 1700

Jackson, Mississippi 39216

Published January 2001

Health Facilities Licensure and Certification Vanessa Phipps, Director

and

Public Health Statistics Nita Gunter, Director

## Table of Contents

Overvi ew	
Definitions	
Map I	Location of Home Health Agencies1
Table I	Home Health Agencies by Ownership and Percentage Distribution as of December 31, 19992
Table II	Home Health Agency Referrals by Source and Number of Patients Served During 1999
Table III-A	Services Provided by Hospital-based Home Health Agencies and Percentage Distribution by Number of Home Health Agencies as of December 31, 1999
Table III-B	Services Provided by Health Department Home Health Agencies and Percentage Distribution by Number of Home Health Agencies as of December 31, 1999
Table III-C	Services Provided by Free-standing Home Health Agencies and Percentage Distribution by Number of Home Health Agencies as of December 31, 19996
Table III-D	Services Provided by Home Health Agencies and Percentage Distribution by Number of Home Health Agencies as of December 31, 1999
Map II	Number of Home Health Agencies Serving Counties7
Table IV	Number of Home Health Patients Served During Calendar Year 1999 by Source of Payment8
Chart I	Percent of Home Health Patients Served by Type of Agency8
Table V-A	Hospital-based Home Health Agency Patients Served by Agency During Calendar Year 1999 by Source of Payment9
Table V-B	Health Department Home Health Agency Patients Served by Agency During Calendar Year 1999 by Source of Payment10
Table V-C	Free-standing Home Health Agency Patients Served by Agency During Calendar Year 1999 by Source of Payment11
Chart II	Percent of 1999 Home Health Patients by Method of Payment12
Table VI-A	Hospital-based Home Health Agency Patients Served by Agency by County During Calendar Year 199913
Table VI-B	Health Department Home Health Agency Patients Served by Agency by County During Calendar Year 199921

## Table of Contents Continued

Table VI-C	Free-standing Home Health Agency Patients Served by Agency by County During Calendar Year 199924
Table VII-A	Hospital-based Home Health Agency Patients Served During Calendar Year 1999 by Type of Services Provided31
Table VII-B	Health Department Home Health Agency Patients Served During Calendar Year 1999 by Type of Services Provided31
Table VII-C	Free-standing Home Health Agency Patients Served During Calendar Year 1999 by Type of Services Provided32
Table VII-D	Total Home Health Agency Patients Served During Calendar Year 1999 by Type of Services Provided32
Table VIII-A	Hospital-based Home Health Agency Patients by County of Residence and Type of Service Provided for the Year Ending December 31, 1999
Table VIII-B	Health Department Home Health Agency Patients by County of Residence and Type of Service Provided for the Year Ending December 31, 1999
Table VIII-C	Free-standing Home Health Agency Patients by County of Residence and Type of Service Provided for the Year Ending December 31, 1999
Table VIII-D	Total Home Health Agency Patients by County of Residence and Type of Service Provided for the Year Ending December 31, 1999
Chart III	Total Home Health Agency Patients Served During Calendar Year 1999 by Type of Services Provided41
Map III	Public Health Districts and Home Health Region42
Table IX	Home Health Agency Patients Served by Home Health Region During 199943
Table X	Total Home Health Agency Patients Served During Calendar Years 1985-1999 by Type of Services Provided44
Table XI-A	Hospital-based Home Health Agency Visits by Source of Payment During 199945
Table XI-B	Health Department Home Health Agency Visits by Source of Payment During 199945
Table XI-C	Free-standing Department Home Health Agency Visits by Source of Payment During 199946
Table XI-D	Total Home Health Agency Visits by Source of Payment During 199946

## Table of Contents Continued

Chart IV	Percent of Home Health Agency Visits by Method of Payment47
Table XII-A	Hospital-based Home Health Agency Visits by Agency During Calendar Year 1999 by Source of Payment48
Table XII-B	Health Department Home Health Agency Visits by Agency During Calendar Year 1999 by Source of Payment49
Table XII-C	Free-standing Home Health Agency Visits by Agency During Calendar Year 1999 by Source of Payment50
Table XIII-A	Hospital-based Home Health Agency Visits by Agency By County During Calendar Year 199951
Table XIII-B	Health Department Home Health Agency Visits by Agency by County During Calendar Year 199959
Table XIII-C	Free-standing Home Health Agency Visits by Agency by County During Calendar Year 199962
Table XIV-A	Hospital-based Home Health Agency Patient Visits During Calendar Year 1999 by Type of Services
Table XIV-B	Health Department Home Health Agency Patient Visits During Calendar Year 1999 by Type of Services
Table XIV-C	Free-standing Home Health Agency Patient Visits During Calendar Year 1999 by Type of Services69
Table XIV-D	Total Home Health Agency Patient Visits During Calendar Year 1999 by Type of Services69
Table XV-A	Hospital-based Home Health Agency Visits by County of Residence and Type of Service Provided for the Year Ending December 31, 1999
Table XV-B	Health Department Home Health Agency Visits by County of Residence and Type of Service Provided for the Year Ending December 31, 1999
Table XV-C	Free-standing Home Health Agency Visits by County of Residence and Type of Service Provided for the Year Ending December 31, 1999
Table XV-D	Total Home Health Agency Visits by County of Residence and Type of Service Provided for the Year Ending December 31, 1999
Chart V	Percent of Home Health Visits by Type of Service
Table XVI	Home Health Visits by Home Health Region During 199979

## Table of Contents Continued

Table XVII	Total Home Health Agency Patient Visits During Calendar Years 1985-1999 by Type of Services80
Table XVIII-A	Hospital-based Home Health Agency Admissions During Calendar Year 1999 by County81
Table XVIII-B	Health Department Home Health Agency Admissions During Calendar Year 1999 by County89
Table XVIII-C	Free-standing Home Health Agency Admissions During Calendar Year 1999 by County92
Table XIX-A	Hospital-based Home Health Agency Census by County for the Year Ending December 31, 199998
Table XIX-B	Health Department Home Health Agency Census by County for the Year Ending December 31, 1999100
Table XIX-C	Free-standing Home Health Agency Census by County for the Year Ending December 31, 1999102
Table XIX-D	Total Home Health Agency Census by County for the Year Ending December 31, 1999104
Table XX-A	Hospital-based Home Health Employees as of December 31, 1999106
Table XX-B	Health Department Home Health Employees as of December 31, 1999107
Table XX-C	Free-standing Home Health Employees as of December 31, 1999108
Table XX-D	Total Home Health Employees as of December 31, 1999109
Appendi x A	Alphabetical Listing of Home Health Agencies by Type110
Appendi x B	Home Health Agencies by County as of December 31, 1999113
Appendi x C	1999 Home Health Questionnaire125

#### Overvi ew

Sixty-six home health agencies responded to the 1999 survey; 24 free-standing, 27 hospital-based, and 15 health department home health agencies. Winston Home Healt is not included in the report. That agency changed ownership and was renamed Able Home Health during the reporting period.

Three agencies changed names; Methodist Home Care Services changed to Central Miss Home Care, Alexander's Home Health of Calhoun City and Columbus changed to Gilbert Home Health Agency, and Olsten Health Services was renamed Gentiva Health Services

East Central Home Health Agency Region B, a health department home health agency, closed.

Map I shows the location of home health agencies by type in 1999.

Table I shows that 53% of home health agencies reported non-profit status. Approximately 58% of the agencies were controlled by corporations, 22.7% were controlled by state government, 18.2% were controlled by local government and the remaining 1.5% were controlled by sole proprietorship.

Referrals by type of home health agency are shown in Table II. Of the 63,977 total referrals, 58,611 or 91.6% were accepted. Reasons for denied service are shown in Table II. Besides the category 'other', not meeting home health service eligibility was the main reason patients were denied service. Most referrals, 95.7% were from physicians and hospitals.

For this report, data from hospital-based home health agencies are shown in tables ending in an A, health department home health agencies are shown in tables ending in a B, free-standing home health agencies are shown in tables ending in a C, and tables ending in a D represent state totals.

#### Patients Served

There were 60,924 patients served during 1999. This is a non-duplicate count of people. Total number of patients served during 1998 was 69,105.

Table III shows type of services provided by home health agencies. Skilled nursing and home health aides are provided by all home health agencies. Fifty-five agencies provided physical therapy services, 55 agencies provided speech/audiservices, 53 agencies provided social services, 54 agencies provided occupational therapy services, 18 agencies provided nutrition and 5 agencies provided respirate therapy. Appliance/equipment data is no longer being captured.

Map II displays number of agencies serving each county. Counties in central, coastal and southeastern areas are served by more home health agencies. Included in the count are total number of agencies authorized to serve counties.

Table IV shows home health patients served by source of payment. The majority of patients, 63,969 or 82.3% were covered by Medicare, followed by 6,300 or 8.1% by Medicaid. The remaining 7,442 patients were covered by private insurance, self pay, or charity.

Chart I displays percent of home health agency patients served by type of agency.

Table V displays number of patients served by agency during calendar year 1999 by source of payment. Of hospital-based home health agencies, South Mississippi Home Health Region I served the most patients, 5,421, followed by North Mississippi Medical Center Home Health with 5,127 patients served. Southwest Home Health Agency Region C and Northeast Home Health Agency Region B served the most health department patients, 271 and 224 respectively. Of free-standing agencies, Sta-Home Health Agency in Jackson served the most patients, 4,440.

Chart II displays number and percent of patients served, and Table VI provides number of patients served by agency by county. Table VII shows number of patients served by type of service. Skilled nursing services had the greatest number of patients, 69,019 followed by home health aides, 36,754.

Patients served during calendar year 1999 by type of services provided by county may be found in Table VIII. Hospital-based agencies served 38,222 patients, a decrease of 5,856 patients or -13.3% of change from 1998.

There was a decrease of 516 health department patients served, or -20.7% of change from 1998. Reported health department home health patients totaled 2,030 in 1999 compared to 2,546 in 1998.

Free-standing home health agency patients decreased by 3, 155 from 1998.

Chart III displays total home health agency patients served during calendar year 1999 by type of services provided.

Map III shows home health regions within public health districts. At the present time there are no agencies in Districts III or  $V_{\cdot}$ 

Table IX shows home health patients served by Region. Region V served the most patients, 12,932 or 16.6%, followed by Region IX with 11,920 or 15.3%.

Home health patients served during calendar years 1985-1999 by type of service are shown in Table X. Patients served increased from 41,923 in 1985 to 54,448 in 1990 to 77,711 in 1999.

#### Vi si ts

Table XI displays home health agency visits by source of payment. The majority of visits, 3,674,641 or 89.5%, were paid by Medicare, followed by Medicaid which paid for 294,673 or 7.2%. Private insurance, self pay and charity made up the other 3.3%.

Chart IV shows percent of home health visits by method of payment. For example, of the total Medicare 3,674,641 visits, 50.6% or 2,076,597 were free-standing agency visits. Approximately 37% or 1,505,740 were hospital-based visits. Health department visits accounted for the remaining 92,304 visits.

Home health agency visits by agency during calendar year 1999 by source of payment may be found in Table XII. Of the hospital-based agencies, North

Mississippi Medical Center reported the most visits, 333,828, followed by South Mississippi Home Health Region I with 238,553. Northeast Home Health Agency Region B reported the most health department visits with 17,181. Sta-Home Health Agency Carthage reported the most free-standing visits with 268,001 followed by Sta-Home Health Agency with 218,832 visits. Home Health Agency visits by agency most be found in Table XIII.

Table XIV shows number of patient visits by type of service. County data is shown in Table XV. Home health aide visits accounted for almost one-half of the 4,105,282 visits. Skilled nursing comprised 41% and physical therapy 6.7%. Social services, speech/audio, occupational therapy, nutrition and respiratory therapy visits made up the other 112,150 visits.

Chart V shows percent of home health visits by type of service.

Table XVI shows home health visits by home health regions. Region V reported the most visits with 671,789, followed by Region IX with 614,885, and Region III with 545,318.

Total home health agency visits during calendar years 1985-1999 are shown in Table XVII. Home health agency visits increased from 1,418,855 in 1985 to 3,024,143 in 1990 to 4,105,282 visits in 1999.

Home health agency admissions by agency by county are reported in Table XVIII.

Total home health agency patient census decreased by 3,686 patients. Table XIX shows that the beginning census was 19,974 and ending census was 16,288.

Employee data are shown in Table XX. Nurses and aides constitute the largest group of employees, 3,477 or 66.5% of the total. Home health employees decreased from 5,979 in 1998 to 5,232 in 1999.

An alphabetical listing of home health agencies can be found in Appendix A.

There is a list of home health agencies by classification by county in Appendix B. Counties served by each agency are indicated. A copy of the survey instrument and instructions may be found in Appendix C.

#### Definitions

Branch Office shall mean a location or site from which a home health agency provides services within a portion of the total geographic area served by the parent agency. The branch office is part of the home health agency and is located sufficiently close (within a fifty (50) mile radius) to share administration, supervision and services in a manner that renders it unnecessary to obtain a separate license as a home health agency. A branch office shall be staffed with at least one (1) registered nurse on a full-time basis.

Directly shall mean providing home health services through salaried employees of the home health agency or through personnel under hourly or per visit contracts or the equivalent. Where an hourly or per visit contract is made, Part V Section H must be followed to ensure adequate control and supervision by the home health agency.

Geographic Area shall mean the land area, for which the agency shall be licensed, consisting of not more than a fifty (50) mile radius surrounding the home health agency's office location. The geographic area shall be expressed in Mississippi counties.

Home Health Agency shall mean a public or privately owned agency or organization, or a subdivision of such an agency or organization, properly authorized to conduct business in Mississippi, which is primarily engaged in providing to individuals at the written direction of a licensed physician, in the individual's place of residence, skilled nursing services provided by or under the supervision of a Registered Nurse licensed to practice in Mississippi, and one or more of the following part-time or intermittent services or items:

- a. physical, occupational or speech therapy
- b. medical social services
- c. home health aide services
- d. other services as approved by the licensing agency
- e. medical supplies, other than drugs and biologicals, and the use of medical appliances
- f. medical services provided by a resident in training at a hospital under a teaching program of such hospital.

Parent Home Health Agency shall mean the agency that develops and maintains administrative control of sub-units and/or branches.

Patient's Residence shall mean the place where the patient makes his home, such as his own apartment or house, a relative's home but shall not include a hospital, nursing home or other extended care facility with the exception of services provided through outpatient therapy in a nursing home.

Skilled Nursing Services shall mean patient care services pertaining to the curative, restorative, and preventive aspects of nursing performed by or under the supervision of a registered nurse pursuant to the plan of treatment established in consultation with appropriate members of the care team. Skilled nursing service is nursing care emphasizing a high level of nursing direction, observation and skill.

Sub-Unit shall mean a semi-autonomous organization which serves patients in a geographic area different from that of the parent agency. A sub-unit shall be licensed separately from the parent agency and shall not have a branch office.

Map I Location of Home Health Agencies As of December 31, 1999

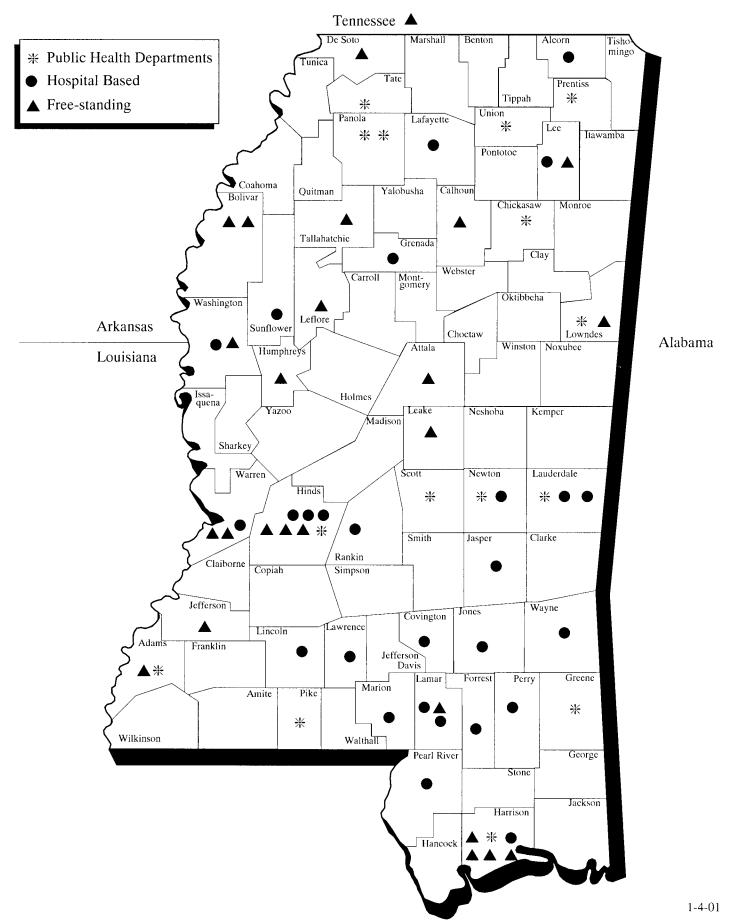


Table I.

Home Health Agencies by Ownership and Percentage Distribution as of December 31, 1999

Number	Percent
66	100. 00
24 27* 0 15	36. 36 40. 91 0. 00 22. 73
35 31	53. 03 46. 97
38 1 0 15 12 0	57. 58 1. 52 0. 00 22. 73 18. 18 0. 00
	66  24 27* 0 15  35 31  38 1 0 15 15

<sup>\*</sup>Does not include Winston Home Health.

Table II.

Home Health Agency Referrals by Source and Number of Patients Served During 1999

Heal th Total Referrals by Source Hospital-based Department Total Referrals by Source 770 21, 095 Physi ci ans Family 207 170 Fri ends 60 26 492 Hospi tals 11, 061 Long Term Care Facilities 74 0 1, 067 0thers 0 Total 33, 564 1, 458 Accepted Referrals 1, 411 30, 531 Deni ed 47 3, 033 Not Meeting Home Health Service Eligibility 936 47 Needed Service Unavailable 26 0 Patient Lived Outside Licensed Service Area 105 0 Inability to Pay 86 0 1, 880 0ther 0 Total Number of Patients Served During 1999 30,538 1,891

<sup>\*</sup>Non-duplicate count of people. If one person was admitted and served three separate times, then that person would be counted as one.

Table II. Continued

Home Health Agency Referrals by Source and Number of Patients Served During 1999

Total Referrals by Source	Free-standi ng	Total
Physicians Family Friends Hospitals Long Term Care Facilities Others	22, 004 496 76 5, 820 59 500	43, 869 873 162 17, 373 133 1, 567
Total	28, 955	63, 977
Accepted Referrals	26, 669	58, 611
Deni ed	2, 286	5, 366
Not Meeting Home Health Service Eligibility Needed Service Unavailable Patient Lived Outside Licensed Service Area Inability to Pay Other	1, 139 67 148 74 858	2, 122 93 253 160 2, 738
Total Number of Patients Served During 1999	28, 495	60, 924

<sup>\*</sup>Non-duplicate count of people. If one person was admitted and served three separate times, then that person would be counted as one.

Table III-A.

Services Provided by Hospital-based Home Health Agencies and Percentage Distribution by Number of Home Health Agencies as of December 31, 1999

Servi ces Provi ded	Number	Percent
Total	27	100. 00
Skilled Nursing Services Home Health Aide Services Social Services Physical Therapy Services Speech, Audio Services Occupational Therapy Services Nutrition Services Respiratory Therapy Services	27 27 25 27 25 25 12 3	100. 00 100. 00 92. 59 100. 00 92. 59 92. 59 44. 44 11. 11

Table III-B.

Services Provided by Health Department Home Health Agencies and Percentage Distribution by Number of Home Health Agencies as of December 31, 1999

Servi ces Provi ded	Number	Percent
Total Home Health Agencies	15	100. 00
Skilled Nursing Services Home Health Aide Services Social Services Physical Therapy Services Speech, Audio Services Occupational Therapy Services Nutrition Services Respiratory Therapy Services	15 15 5 14 8 9 0	100. 00 100. 00 33. 33 93. 33 53. 33 60. 00 0. 00

Table III-C.

Services Provided by Free-standing Home Health Agencies and Percentage Distribution by Number of Home Health Agencies as of December 31, 1999

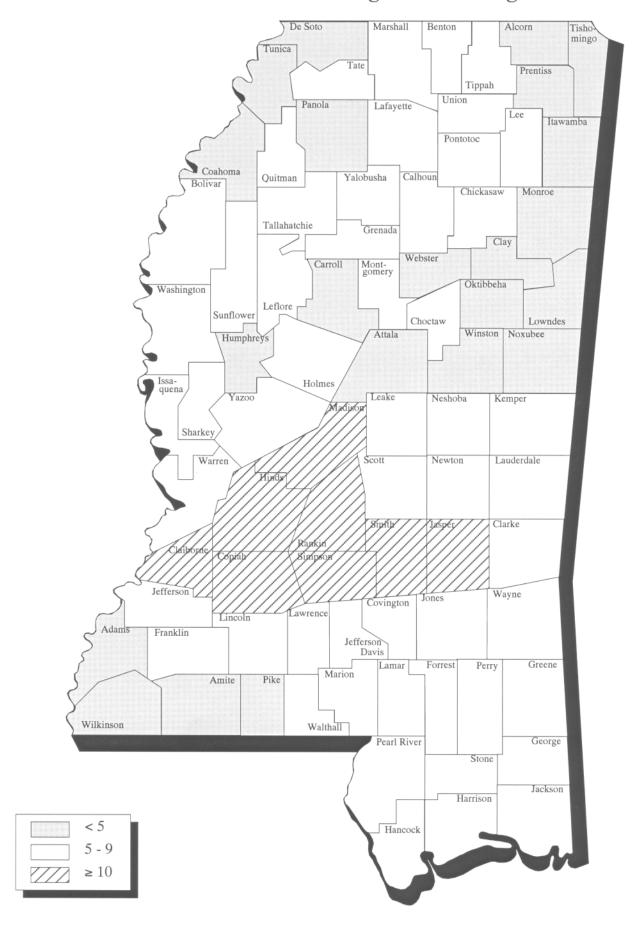
Servi ces Provi ded	Number	Percent
Total Home Health Agencies	24	100. 00
Skilled Nursing Services Home Health Aide Services Social Services Physical Therapy Services Speech, Audio Services Occupational Therapy Services Nutrition Services Respiratory Therapy Services	24 24 23 22 22 20 6 2	100. 00 100. 00 95. 83 91. 67 91. 67 83. 33 25. 00 8. 33

Table III-D.

Services Provided by Home Health Agencies and Percentage Distribution by Number of Home Health Agencies as of December 31, 1999

Servi ces Provi ded	Number	Percent
Total Home Health Agencies	66	100.00
Skilled Nursing Services Home Health Aide Services Social Services Physical Therapy Services Speech, Audio Services Occupational Therapy Services Nutrition Services Respiratory Therapy Services	66 66 53 63 55 54 18	100. 00 100. 00 80. 30 95. 45 83. 33 81. 82 27. 27 7. 58

Map II Number of Home Health Agencies Serving Counties



1-4-01

Table IV.

Number of Home Health Patients Served
During Calendar Year 1999 by Source of Payment

	Hospital -based	Health Department	Free- standing	Total
Total	38,222	2,030	37,459	77,711
Medicaid Medicare Private Insurance Self Paid Charity	2,944 30,744 3,623 235 676	375 1,563 72 8 12	2,981 31,662 2,487 197 132	6,300 63,969 6,182 440 820

Chart I
Percent of Home Health Patients Served
by Type of Agency

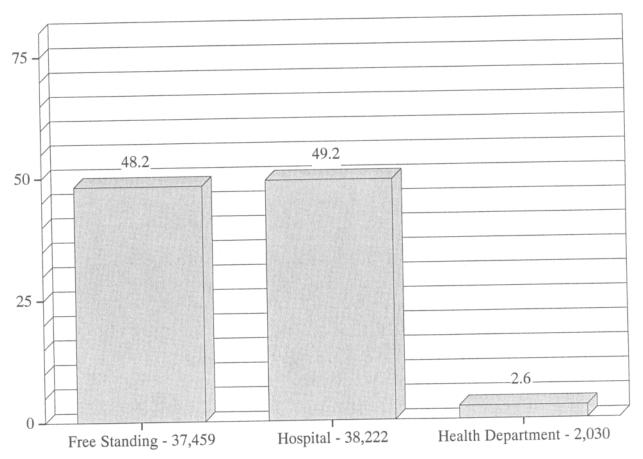


Table V-A.

Number of Hospital-based Patients Served by Agency
During Calendar Year 1999 by Source of Payment

Home Health Agency	Medi cai d	Medi care	Pri vate Insurance		Chari ty
Total	2, 944	30, 744	3, 623	235	676
Baptist Home Health Services Baptist Memorial Home Care Central Miss. Home Care ComfortCare Home Health Covington County Hospital Home Health Crosby Memorial Hospital Home Health Delta Regional Medical Ctr Home Health Forrest General Home Health Grenada Lake Medical Center Home Health Home Health Care of Mississippi Laird Hospital Home Health Agency Lawrence County Hospital Home Health Magna Home Health Marion General Hospital Home Health Miss. Methodist Rehab Center North Miss Medical Center Home Health North Sunflower County Hospital Home Health Pro-Care Home Health Professional Home Health Riley Home Health Service River Region Home Care South Miss. Home Health Region II South Miss. Home Health & Hospice	229 110 10 61 28 4 92 342 33 46 127 42 143 38 151 406 th 9 12 50 94 87 455 142 86	2, 504 1, 144 86 1, 025 250 301 572 2, 175 529 712 1, 348 916 2, 164 364 1, 005 4, 119 177 166 399 765 1, 034 664 4, 189 1, 518 1, 227	426 438 14 72 15 4 102 386 54 40 40 38 154 27 176 501 5 4 111 102 42 502 129 115	68 0 0 0 1 27 0 3 4 1 5 9 1 7 67 0 0 14 3 6 10 2 6	49 28 2 7 11 1 0 71 2 4 5 7 31 0 26 34 4 0 1 55 6 6 265 51 0
Wayne General Hospital Home Health Agency Wesley Medical Center Home Health Care	58 75	535 856	28 94	0	0 10

Table V-B.

Health Department Home Health Patients Served by Agency During Calendar Year 1999 by Source of Payment

Table V-C.

Number of Free-standing Patients Served Agency
During Calendar Year 1999 by Source of Payment

Home Health Agency	Medi cai d	Medi care	Pri vate I nsurance	Sel f Pai d	Chari ty
Total	2, 981	31, 662	2, 487	197	132
Alliance Home Care	10	223	134	4	2
Continue Care Home Health, Inc.	167	1, 003	58	3	8
Continue Care Home Health II	107	1, 758	108	5	4
Delta Community Home Health Agency	67	656	18	20	Ο
Gentiva Health Services	7	324	38	17	1
Gilbert's HHA of Calhoun City	101	536	21	7	7
Gilbert's HHA of Columbus	447	1, 741	143	25	11
Gilbert's Home Health Agency Tupelo	346	2, 417	47	3	18
Haworth Home Health Agency of Vicksburg	76	1, 335	80	0	0
Home Health Care Systems	104	834	26	1	2
Kare-In-Home Health Services, Inc.	53	1, 366	34	0	1
Medgar Evers Home Health Agency	64	427	16	1	6
Medshares Home Care of Southwest Tenn.	112	1, 664	170	0	3
Mid-Delta Home Health	205	1, 223	44	60	0
Mid Delta of Charleston	71	678	34	23	0
Quality Home Health Care of the Gulf	305	2, 526	462	8	18
Saad's Heal thcare Services of Miss.	38	522	65	8	4
Serve-U Home Health Agency	9	292	2	0	1
Serve-U Home Health Outpatient & Rehab	0	42	0	0	0
Sta-home Health Agency Carthage	151	3, 466	226	0	8
Sta-home Health Agency Greenwood	94	2, 327	146	3	16
Sta-home Health Agency Jackson	306	3, 836	277	6	15
Unicare Home Health	50	1, 325	282	2	1
Van Winkle Home Health Care, Inc.	91	1, 141	56	1	6

## Chart II Percent of 1999 Home Health Patients by Method of Payment

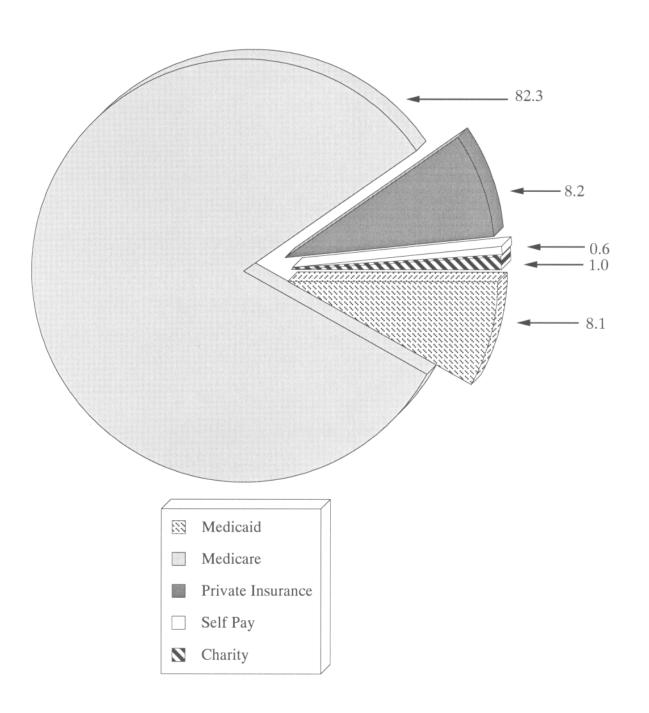


Table VI-A.

Hospital-based Home Health Agency Patients Served by Agency by County During Calendar Year 1999

Home Health Agency	County	Total Patients Serv
Total		38, 222
Baptist Home Health	CI ai borne Copi ah Hi nds Leake Madi son Ranki n Scott Si mpson Smi th Warren Yazoo	3, 276 2 140 1, 040 31 585 915 51 90 13 3
Baptist Memorial Regional Home Health	Benton Cal houn Desoto Grenada Lafayette Lee Marshal I Panol a Pontotoc Qui tman Tal I ahatchi e Tate Ti ppah Uni on Yal obusha	1, 720 25 17 632 3 296 1 197 307 11 18 6 133 5 16 53
Central Miss. Home Care	Copi ah Hi nds Leake Madi son Ranki n Si mpson	112 7 62 1 13 28 1

Table VI-A. Continued

Hospital-based Home Health Agency Patients Served by Agency by County During Calendar Year 1999

		Total
Home Health Agency	County	Patients Serv
ComfortCare Home Health Agency	Clarke Covington Forrest Greene Jasper Jeff Davis Jones Lamar Marion Newton Perry Smith Wayne	1, 165 2 12 26 2 90 2 977 7 1 1 3 25 17
Covington County Hospital Home Health	Covington Forrest Jeff Davis Jones Lamar Simpson Smith	304 253 1 18 11 5 2
Crosby Memorial Hospital Home Health	Hancock Pearl River	311 6 305
Delta Regional Medical Center Home Health	Bolivar Issaquena Sharkey Sunflower Washington	793 43 7 3 24 716

Table VI-A. Continued

Hospital-based Home Health Agency Patients Served by Agency by County During Calendar Year 1999

		Total
Home Health Agency	County	Patients Serv
Forrest General Home Care	Covington Forrest George Greene Jasper Jeff Davis Jones Lamar Lawrence Marion Pearl River Perry Smith Stone Walthall Wayne	2, 974 164 1, 092 7 63 28 202 327 377 30 168 139 173 50 80 42 32
Grenada Lake Medical Center Home Health	Carroll Grenada Montgomery Tallahatchie Yalobusha	621 16 426 65 73 41
Home Health Care of Miss	Copi ah Hi nds Leake Madi son Ranki n Scott Si mpson Smi th Yazoo	806 12 119 2 74 202 55 267 71

Table VI-A. Continued

Hospital-based Home Health Agency Patients Served by Agency by County During Calendar Year 1999

Home Health Agency	County	Total Patients Serv
Laird Hospital Home Health	Attala Clarke Jasper Kemper Lauderdale Leake Neshoba Newton Noxubee Scott Smith Winston	1, 521 2 78 6 111 343 115 303 446 35 69 7
Lawrence County Hospital Home Health	Copi ah Franklin Jeff Davis Lawrence Lincoln Marion Pike Walthall	1, 008 21 2 4 280 408 8 19 266
Magna Home Health	Clarke Jasper Kemper Lauderdale Neshoba Newton Scott	2, 501 114 77 116 893 718 549 34
Marion General Hospital	Covington Forrest Jeff Davis Jones Lamar Lawrence Marion Walthall	430 12 1 22 32 1 1 346 15

Table VI-A. Continued

Hospital-based Home Health Agency Patients Served by Agency by County During Calendar Year 1999

Home Health Agency	County	Total Patients Ser
Miss. Methodist Rehab Center Home Health	Claiborne Copiah Hinds Holmes Issaquena Jeff Davis Lawrence Leake Madison Rankin Scott Sharkey Simpson Smith Walthall Yazoo	1, 365 41 63 352 14 2 19 23 18 74 108 71 3 112 24 373 68
North Mississippi Medical Center Home Health	Al corn Benton Cal houn Chi ckasaw Choctaw Cl ay I tawamba Lafayette Lee Monroe Okti bbeha Pontotoc Prenti ss Ti ppah Ti shomi ngo Uni on Webster	5, 127 43 26 33 358 173 191 596 32 1, 314 297 267 541 261 252 76 321 346
North Sunflower County Hospital Home Health	Bol i var Lefl ore Qui tman Sunfl ower Tal l ahatchi e	200 9 2 2 2 185 2

Table VI-A. Continued

Hospital-based Home Health Agency Patients Served by Agency by County During Calendar Year 1999

Home Health Agency	County	Total Patients Ser
Perry County General Hospital Home Health	Forrest Greene Jones Perry Wayne	179 6 32 9 127 5
Pro-care Home Health	Clarke Covington Jasper Jones Simpson Smith Wayne	416 2 1 299 13 1 99
Professional Home Health Agency	George Hancock Harri son Jackson Pearl Ri ver	995 10 81 733 161 10
Riley Home Health Services, Inc.	Clarke Jasper Kemper Lauderdale Neshoba Newton Scott Wayne	1, 239 331 29 120 650 49 56 2
River Region Home Care	CI ai borne Hi nds I ssaquena Jefferson Sharkey Warren Yazoo	805 84 54 6 3 2 652 4

Table VI-A. Continued

Hospital-based Home Health Agency Patients Served by Agency by County During Calendar Year 1999

Home Health Agency	County	Total Patients Serv
South Miss. Home Health, Inc. Region I	Clarke Covington Forrest George Greene Hancock Harrison Jackson Jasper Jeff Davis Jones Lamar Lawrence Marion Pearl River Perry Simpson Smith Stone Walthall Wayne	5, 421 199 92 363 230 75 211 1, 073 563 137 161 662 278 104 153 345 49 208 84 27 59 348
South Miss. Home Health, Inc. Region II	Adams Ami te Clai borne Copi ah Franklin Hinds Jefferson Lincoln Pike	1, 842 635 254 8 28 74 246 63 216 318
Superior Home Health & Hospice	Al corn Benton I tawamba Lee Prenti ss Ti ppah Ti shomi ngo Uni on	1, 434 739 2 8 4 229 155 287

Table VI-A. Continued

Hospital-based Home Health Agency Patients Served by Agency by County During Calendar Year 1999

Total
Patients Serv
621
51
24
545
1, 036
346
2
6
22
5
170
12
216
55
202

Table VI-B.

Health Department Home Health Agency Patients Served by Agency by County During Calendar Year 1999

by County During Calendar Year 1999		<b>T</b>
Home Health Agency	County	Total Patients Serv
Total		2, 030
Coastal Plains Home Health Region A	George Hancock Harri son Jackson Pearl Ri ver	136 1 17 77 39 2
East Central Home Health Region A	Leake Rankin Scott Simpson Smith	113 2 3 78 2 28
East Central Home Health Region B	Jasper Neshoba Newton	53 15 4 34
East Central Home Health Region C	Choctaw Jasper Kemper Lauderdal e Neshoba Newton	129 11 9 6 74 7 22
Metro Home Health Agency	Cl ai borne Copi ah Hi nds Madi son Ranki n Warren	24 1 1 18 2 1
Northeast Home Health Region B	Al corn I tawamba Lee Prenti ss Ti ppah Ti shomi ngo	224 17 14 7 37 31 118

Table VI-B. Continued

Health Department Home Health Agency Patients Served by Agency by County During Calendar Year 1999

Home Health Agency	County	Total Patients Serv
Northeast Home Health Region C	Benton Lafayette Marshall Pontotoc Union	131 11 2 20 25 73
Northwest Home Health Region A	Desoto Tate Tuni ca	83 34 44 5
Northwest Home Health Region B	Coahoma Panola Quitman	127 3 114 10
Northwest Home Health Region C	Grenada Leflore Montgomery Tallahatchie Yalobusha	36 5 1 2 21 7
Southeast Home Health Region C	Greene Perry	142 126 16
Southwest Home Health Region A	Adams Amite Franklin Jefferson Wilkinson	167 51 7 11 3 95
Southwest Home Health Region C	Ami te Franklin Lawrence Lincoln Pike Walthall	271 77 2 2 24 156 10

Table VI-B. Continued

Health Department Home Health Agency Patients Served by Agency by County During Calendar Year 1999

Home Health Agency	County	Total Patients Serv
Tombi gbee Home Heal th Region B	Cal houn Chi ckasaw Cl ay Monroe Webster	204 37 78 46 16 27
Tombigbee Home Health Region C	Choctaw Lowndes Noxubee Okti bbeha Wi nston	190 3 73 53 55 6

Table VI-C.

Free-standing Home Health Agency Patients Served by Agency by County During Calendar Year 1999

Home Health Agency	County	Total Patients Ser
Total		37, 459
Alliance Home Care	Benton Desoto Marshall Tate Tuni ca	373 5 274 36 30 28
Continue Care Home Health Care, Inc.	Hol mes Humphreys Issaquena Sharkey Sunflower Washington Yazoo	1, 239 4 123 22 85 181 822 2
Continue Care Home Health Care II, Inc.	Bolivar Coahoma Grenada Leflore Quitman Sunflower Tallahatchie	1, 982 643 438 294 210 146 112 139
Delta Community Home Health Agency	Bolivar Coahoma Leflore Quitman Sunflower Tallahatchie Washington	761 406 176 2 7 70 2 98
Gentiva Health Services	CI ai borne Hi nds Madi son Ranki n Warren	387 27 26 2 7 325

Table VI-C. Continued

Free-standing Home Health Agency Patients Served by Agency by County During Calendar Year 1999

Home Health Agency	County	Total Patients Serv
Gilbert's Home Health Calhoun City	Cal houn Carrol I Chi ckasaw Grenada Lafayette Lee Montgomery Pontotoc Uni on Webster Yal obusha	672 390 6 9 130 6 12 38 5 4 4
Gilbert's Home Health of Columbus	Chi ckasaw Choctaw Cl ay Kemper Lowndes Monroe Noxubee Okti bbeha Webster Wi nston	2, 367 134 63 193 12 880 668 179 157 37 44
Gilbert's Home Health Tupelo	Al corn Benton Cal houn Chi ckasaw Cl ay I tawamba Lafayette Lee Marshal I Monroe Pontotoc Prenti ss Ti ppah Ti shomi ngo Uni on	2, 831 191 94 66 130 17 85 95 431 120 104 124 390 373 259 352

Table VI-C. Continued

Free-standing Home Health Agency Patients Served by Agency by County During Calendar Year 1999

Home Health Agency	County	Total Patients Serv
Haworth Home Health Agency, Inc.	CI ai borne Copi ah Hi nds I ssaquena Jefferson Sharkey Warren Yazoo	1, 491 242 64 159 28 157 99 524 218
Home Health Care Systems	Covington Forrest George Greene Jasper Jeff Davis Jones Lamar Marion Pearl River Perry Smith Stone Walthall Wayne	967 19 147 1 4 7 60 80 60 251 278 3 6 9 41
Kare-In-Home Health	George Hancock Harri son Jackson Stone	1, 454 30 46 338 1, 035 5
Medgar Evers Home Health Agency	Adams Ami te Clai borne Copi ah Franklin Jefferson Lincoln Wilkinson	514 176 36 4 1 119 167 3

Table VI-C. Continued

Free-standing Home Health Agency Patients Served by Agency by County During Calendar Year 1999

Home Health Agency	County	Total Patients Serv
nome hear th Agency	County	Tatrents serv
Medshares Home Care of Southwest Tenn.	Benton Desoto Marshall Panola Tate Tunica	1, 949 98 674 699 82 335 61
Mid-Delta Home Health Agency	Bolivar Carroll Holmes Humphreys Issaquena Leflore Madison Sharkey Sunflower Washington Yazoo	1, 532 78 21 395 210 1 206 86 57 176 82 220
Mid Delta Home Health of Charleston	Cal houn Coahoma Grenada Lafayette Montgomery Panol a Qui tman Tallahatchi e Tate Tuni ca Yal obusha	806 1 278 22 10 35 134 43 192 49 25 17
Quality Home Health Care of the Gulf Coast	George Hancock Harri son Jackson Pearl Ri ver Stone	3, 319 170 791 1, 145 704 363 146

Table VI-C. Continued

Free-standing Home Health Agency Patients Served by Agency by County During Calendar Year 1999

Home Health Agency	County	Total Patients Serv
Saad's Home Nursing Service of Mississippi	George Hancock Harrison Jackson Pearl River Perry Stone	637 24 25 373 206 1 2
Serve-U Home Health Jackson	Hinds Madison Simpson Unaccounted for	304 155 56 29 64
Serve-U Home Health Natchez	Adams Claiborne Jefferson	42 23 2 17
Sta-Home Health Agency, Carthage	Attal a Jasper Lauderdal e Leake Madi son Neshoba Newton Ranki n Scott Si mpson Smi th Wi nston	3, 851 537 16 258 939 63 370 170 77 802 1 49 569

Table VI-C. Continued

Free-standing Home Health Agency Patients Served by Agency by County During Calendar Year 1999

		Total
Home Health Agency	County	Patients Serv
Sta-Home Health Agency, Greenwood	Attal a Bolivar Carroll Grenada Holmes Humphreys Leflore Montgomery Sunflower Tallahatchie Washington	2, 586 32 75 320 356 3 226 378 482 284 74 38 318
Sta-Home Health Agency, Jackson	Claiborne Copiah Hinds Holmes Leake Madison Rankin Scott Simpson Warren Yazoo	4, 440 6 29 1, 694 827 29 746 714 50 31 82 232
Unicare Home Health of Mississippi, Inc.  Unable to separate by county.	George Hancock Harri son Jackson Stone	1, 660 0 0 0 0

Table VI-C. Continued

Free-standing Home Health Agency Patients Served by Agency by County During Calendar Year 1999

Home Health Agency	County	Total Patients Serv
Van Winkle Home Health, Inc.	County  Copi ah Frankl i n Hi nds Jeff Davi s Lawrence Li ncol n Pi ke Ranki n Si mpson	1, 295 259 10 298 4 12 132 533 16 31
	<u>'</u>	

Table VII-A.

Hospital Based Home Health Agency Patients Served
During Calendar Year 1999 by Type of Services Provided

Type of Services	Number	Percent
Total Number of Patients*	38, 222	100. 00
Skilled Nursing Services Home Health Aide Services Social Services Physical Therapy Services Speech, Audio Services Occupational Therapy Services Nutrition Services Respiratory Therapy Services	34, 277 17, 005 5, 573 12, 173 1, 693 2, 249 391 3	89. 68 44. 49 14. 58 31. 85 4. 43 5. 88 1. 02 0. 01

Table VII-B.

Health Department Home Health Agency Patients Served During Calendar Year 1999 by Type of Services Provided

Type of Services	Number	Percent
Total Number of Patients*	2, 030	100.00
Skilled Nursing Services Home Health Aide Services Social Services Physical Therapy Services Speech, Audio Services Occupational Therapy Services Nutrition Services Respiratory Therapy Services	2, 024 1, 257 18 267 37 27 0	99. 70 61. 92 0. 89 13. 15 1. 82 1. 33 0. 00 0. 00

<sup>\*</sup> If one person is admitted and served on two different occasions, that would count as two patients served. If the patient receives two or more services, he would be counted in each service rendered but would only be counted once in 'total' regardless of the number of services received. 'Total' is not a cumulative total of the service categories

Table VII-C.

Free-standing Home Health Agency Patients Served During Calendar Year 1999 by Type of Services Provided

Type of Services	Number	Percent
Total Number of Patients*	37, 459	100.00
Skilled Nursing Services Home Health Aide Services Social Services Physical Therapy Services Speech, Audio Services Occupational Therapy Services Nutrition Services Respiratory Therapy Services Unaccounted for	32, 718 18, 492 7, 031 9, 891 1, 322 2, 311 201 0 1, 724	87. 34 49. 37 18. 77 26. 40 3. 53 6. 17 0. 54 0. 00 4. 60

Table VII-D.

Total Home Health Agency Patients Served During Calendar Year 1999 by Type of Services Provided

Type of Services	Number	Percent
Total Number of Patients*	77, 711	100.00
Skilled Nursing Services Home Health Aide Services Social Services Physical Therapy Services Speech, Audio Services Occupational Therapy Services Nutrition Services Respiratory Therapy Services Unaccounted for	69, 019 36, 754 12, 622 22, 331 3, 052 4, 587 592 3 1, 724	88. 81 47. 30 16. 24 28. 74 3. 93 5. 90 0. 76 0. 00 2. 22

<sup>\*</sup> If one person is admitted and served on two different occasions, that would count as two patients served. If the patient receives two or more services, he would be counted in each service rendered but would only be counted once in 'total' regardless of the number of services received. 'Total' is not a cumulative total of the service categories

Table VIII-A.

Hospital-based Home Health Agency Patients by County of Residence and Type of Service Provided for the Year Ending December 31, 1999

County	Total	Skilled Nursing Services	Home Heal th Ai de Services	Soci al Servi ces	Physi cal Therapy Servi ces	Speech Audi o Servi ces	Occupa- ti onal Therapy Servi ces	Nutrition Services
Total	38, 222	34, 277	17, 005	5, 573	12, 173	1, 693	2, 249	391
Adams Al corn Ami te Attal a Benton Bol i var Cal houn Carrol I Chi ckasaw Choctaw Cl ai borne Cl arke Cl ay Copi ah	635 782 254 2 53 52 50 16 358 173 135 777 191 271	526 676 193 2 51 44 45 15 321 152 132 711 165 264	279 429 135 2 18 16 21 2 149 73 48 301 80 214	114 105 30 1 3 2 14 1 78 40 27 68 59 45	118 260 64 1 10 15 20 2 109 55 42 153 62 191	0 49 0 0 2 2 3 0 20 15 11 14 16 30	0 84 0 0 2 0 2 1 29 10 8 20 18 41	0 0 0 0 0 1 0 0 0 0 0 7
Covington Desoto Forrest Franklin George Greene Grenada Hancock Harrison Hinds Holmes Issaquena Itawamba	534 632 1, 835 76 249 202 429 320 1, 811 1, 873 14 15 604	474 561 1, 604 70 215 194 345 283 1, 687 1, 609 14 14 532	209 163 728 31 150 124 123 145 750 1, 284 14 3 255	26 45 199 7 18 13 74 60 373 536 6 0	175 245 674 7 49 47 129 87 541 1, 085 14 5	25 34 29 0 2 4 19 13 58 170 12 0 50	6 51 55 0 0 9 17 4 61 353 14 1 62	43 0 21 0 1 1 0 0 0 0 0
Jackson Jasper Jefferson Jeff Davis Jones Kemper Lafayette Lamar Lauderdal e Lawrence Leake Lee	724 666 66 428 2, 032 347 328 838 1, 886 438 167 1, 319	592 614 61 391 1, 892 305 301 735 1, 621 409 160 1, 175	252 359 28 213 956 151 125 337 721 232 55	41 39 8 41 163 34 50 137 254 19 31	240 106 10 184 605 63 168 314 523 78 43	6 18 0 12 104 5 19 28 64 4 8	23 28 0 15 65 12 17 46 100 13 5	0 7 0 8 7 17 0 12 81 1 0

Table VIII-A. Continued

Hospital-based Home Health Agency Patients by County of Residence and Type of Service Provided for the Year Ending December 31, 1999

County	Total	Skilled Nursing Services	Home Heal th Ai de Servi ces	Soci al Servi ces	Physi cal Therapy Servi ces	Speech Audi o Servi ces	Occupa- ti onal Therapy Servi ces	Nutrition Services
Lefl ore	2	2	O	0	O	0	0	0
Li ncol n	624	580	259	31	49	0	1	0
Madi son	746	622	300	121	313	34	98	0
Mari on	688	667	331	42	192	25	14	3
Marshall	197	170	53	15	61	8	5	0
Monroe	297	261	125	72	90	24	26	0
Montgomery	65	48	18	13	18	1	2	0
Neshoba	1, 070	936	329	127	441	11	46	100
Newton	1, 052	966	423	91	204	13	38	49
Noxubee	35	35	21	1	4	0	0	0
Okti bbeha	267	237	115	62	85	23	13	0
Panol a	307	295	109	22	174	20	15	0
Pearl River	1, 015	923	265	83	222	34	19	5
Perry	407	389	258	22	93	7	10	1
Pi ke	337	310	142	33	121	0	0	0
Pontotoc	552	480	231	129	165	34	48	0
Prentiss	490	425	225	100	151	35	54	0
Qui tman	20	18	4	0	8	2	0	0
Ranki n	1, 253	1, 140	572	212	481	58	119	0
Scott	282	270	161	82	105	27	26	4
Sharkey	8	6	1	0	4	0	0	0
Si mpson	681	636	442	170	310	64	45	0
Smi th	387	355	205	47	116	8	16	4
Stone	309	299	230	45	73	6	4	2
Sunflower	209	201	73	16	31	0	3	1
Tal I ahatchi e	81	54	16	6	22	3	6	0
Tate	133	119	39	8	71	11	7	0
Ti ppah	412	367	207	80	121	31	36	0
Ti shomi ngo	363	314	196	35	122	17	31	0
Uni on	347	309	142	84	116	36	33	0
Wal thall	755	739	495	155	277	95	57	2
Warren	655	640	176	131	190	37	76	0
Washi ngton	716	564	244	99	268	33	35	12
Wayne	950	892	422	48	123	8	10	1
Webster	346	314	141	84	99	33	18	0
Wi nston	6	6	2	2	0	0	0	0
Yal obusha	94	76	28	11	43	7	3	0
Yazoo	482	457	275	89	119	35	39	0

<sup>\*</sup> If one person is admitted and served on two different occasions, that would count as patients served. If the patient receives two or more services, he would be counted in service rendered but would only be counted once in 'total' regardless of the number of received. 'Total' is not a cumulative total of the service categories.

Table VIII-B.

Health Department Home Health Agency Patients by County of Residence and Type of Service Provided for the Year Ending December 31, 1999

			Home				Occupa-	
		Skilled	Heal th		Physi cal	Speech	ti onal	
	<b>-</b>	Nursi ng	Ai de	Soci al	Therapy	Audio	Therapy	Nutrition
County	Total	Servi ces						
Total	2, 030	2, 024	1, 257	18	267	37	27	0
Adams	51	51	27	0	11	0	0	0
Al corn	17	17	16	0	6	0	2	0
Ami te	84	84	37	0	18	1	1	0
Benton	11	11	11	0	2	0	0	0
Cal houn	37	37	30	0	0	0	0	0
Chi ckasaw	78	78	56	0	0	0	0	0
Choctaw	14	14	6	0	1	0	0	0
CI ai borne	1	1	0	0	0	0	0	0
CI ay	46	46	32	1	0	0	0	0
Coahoma	3	3	0	1	0	0	0	0
Copi ah	1	1	0	0	0	0	0	0
Desoto	34	29	20	1	8	0	2	0
Franklin	13	13	10	0	1	1	0	0
George	1	1	0	0	0	0	Ō	0
Greene	126	125	91	0	14	0	1	0
Grenada	5	5	5	Ö	O	Ö	Ö	0
Hancock	17	17	4	0	1	0	0	0
Harri son	77	77	36	0	13	Ō	0	0
Hi nds	18	18	11	Ö	2	Ö	1	0
Itawamba	14	14	11	Ö	2	Ö	Ö	0
Jackson	39	39	24	0	1	Ö	0	Ō
Jasper	24	24	12	Ö	Ö	0	0	0
Jefferson	3	3	1	0	0	0	0	0
Kemper	6	6	1	0	0	0	0	0
Lafayette	2	2	2	0	0	0	0	0
Lauderdal e	74	74	37	1	10	2	0	0
Lawrence	2	2		0	0	0	0	0
Leake	2	2	0	0	0	0	0	0
	7	7	7	0				
Lee					1	0	0	0
Left ore	1	1	1 7	0	0	1	0	0
Li ncol n	24	24		0	6	0	0	0
Lowndes	73	73	43	2	7	0	0	0
Madi son	2	2	1	0	1	0	0	0
Marshall	20	20	7	0	1	0	0	0
Monroe	16	16	13	1	0	0	0	0
Montgomery	2	2	1	0	0	0	0	0
Neshoba	11	11	8	0	0	1	0	0
Newton	56	56	43	0	2	1	1	0

Table VIII-B. Continued

Health Department Home Health Agency Patients by County of Residence and Type of Service Provided for the Year Ending December 31, 1999

County	Total	Skilled Nursing Services	Home Heal th Ai de Servi ces	Soci al Servi ces	Physi cal Therapy Servi ces	Speech Audi o Servi ces	Occupa- ti onal Therapy Servi ces	Nutri ti on Servi ces
Noxubee	53	53	44	0	2	0	0	0
Okti bbeha	55	55	34	0	1	0	0	0
Panol a	114	114	71	9	32	10	5	0
Pearl River	2	2	0	0	0	0	Ō	Ō
Perry	16	16	13	0	0	0	0	0
Pi ke	156	156	76	0	31	7	7	0
Pontotoc	25	25	18	0	2	Ο	Ο	0
Prentiss	37	37	33	0	7	0	0	0
Qui tman	10	10	4	0	3	0	Ο	0
Ranki n	4	4	4	0	0	0	0	0
Scott	78	78	38	0	10	0	0	0
Si mpson	2	2	0	0	0	0	0	0
Smi th	28	28	11	0	2	0	0	0
Tal I ahatchi e	21	21	11	0	1	0	Ο	0
Tate	44	44	24	2	12	4	3	0
Ti ppah	31	31	22	0	8	0	Ο	0
Ti shomi ngo	118	118	77	0	11	0	Ο	0
Tuni ca	5	5	5	0	0	1	O	0
Uni on	73	73	71	0	9	2	1	0
Walthall	10	10	3	0	4	2	1	0
Warren	1	1	1	0	0	0	0	0
Webster	27	27	25	0	0	0	0	0
Wilkinson	95	95	49	0	22	2	1	0
Wi nston	6	6	5	0	0	O	Ο	0
Yal obusha	7	7	6	0	2	2	1	0

If one person is admitted and served on two different occasions, that would count as to patients served. If the patient receives two or more services, he would be counted in service rendered but would only be counted once in 'total' regardless of the number of received. 'Total' is not a cumulative total of the service categories.

Table VIII-C.

Free-standing Home Health Agency Patients by County of Residence and Type of Service Provided for the Year Ending December 31, 1999

County	Total	Skilled Nursing Services	Home Heal th Ai de Servi ces	Soci al Servi ces	Physi cal Therapy Servi ces	Speech Audi o Servi ces	Occupa- ti onal Therapy Servi ces	Nutrition Services
Total	37, 459*	32, 718	18, 492	7, 031	9, 891	1, 322	2, 311	201
Adams	199	189	168	24	28	4	0	0
Al corn	191	162	133	15	82	2	9	0
Ami te	36	36	25	8	0	0	0	0
Attala	569	542	359	110	117	9	21	0
Benton	197	196	88	18	56	7	13	0
Bolivar	1, 202	1, 026	542	460	322	76	62	124
Cal houn	457	429	340	130	191	41	10	0
Carrol I	347	317	201	74	61	7	5	0
Chi ckasaw	273	251	116	3	54	8	11	0
Choctaw	63	63	73	18	50	4	6	0
CI ai borne	281	271	115	102	73	23	101	0
CI ay	210	185	115	42	98	7	10	0
Coaĥoma	892	782	414	301	286	50	57	58
Copi ah	353	306	130	68	92	9	1	0
Covi ngton	19	19	7	8	5	0	0	0
Desoto	948	912	490	148	300	43	94	0
Forrest	147	136	81	62	53	4	0	0
Franklin	129	127	50	5	6	0	0	0
George	225	209	117	44	73	13	7	0
Greene	4	3	3	2	0	0	0	0
Grenada	802	689	395	321	182	12	46	Ō
Hancock	862	859	330	179	270	21	61	Ō
Harri son	1, 856	1, 729	974	270	578	111	125	0
Hi nds	2, 332	2, 146	1, 210	426	652	62	177	0
Hol mes	1, 229	1, 186	745	253	234	37	58	0
Humphreys	559	446	325	113	98	16	25	0
Issaquena	51	42	15	3	6	0	3	Ō
Itawamba	85	85	41	6	38	1	21	0
Jackson	1, 945	1, 908	1, 073	220	741	75	237	Ö
Jasper	23	23	16	6	4	1	2	Ö
Jefferson	341	328	126	66	42	7	24	Ō
Jeff Davis	64	63	46	30	16	2	0	Ö
Jones	80	60	59	18	19	1	Ö	Ö
Kemper	12	11	4	4	5	0	Ō	Ö
Lafayette	111	110	48	11	47	2	7	Ö
Lamar	60	58	29	22	15	4	Ó	Ö
Lauderdal e	258	242	101	28	71	4	8	Ö
Lawrence	12	9	2	4	5	0	0	0
Leake	968	929	512	117	136	17	22	0
Lee	443	443	244	36	183	38	73	0
Lefl ore	796	705	440	249	226	26	34	0
Li ncol n	135	111	63	25	39	5	4	0
LITICUITI	133	1 1 1	US	20	39	S	4	U

Table VIII-C. Continued

Free-standing Home Health Agency Patients by County of Residence and Type of Service Provided for the Year Ending December 31, 1999

County   Skilled   Home   Health   Nursing   Scrvices   Services   Services									
Madi son         953         874         411         116         214         21         44         0           Mar shal I         855         855         474         108         89         4         0         0           Monroe         772         699         489         132         362         41         109         0           Monroe         772         699         489         132         362         41         109         0           Monroe         772         699         489         132         362         41         109         0           Nexton         370         356         186         49         64         2         6         0           Newton         170         155         80         21         35         7         12         0           Noxubee         179         138         90         31         77         2         7         0           Oktibbeha         157         133         90         16         88         6         6         0           Panol a         216         214         86         58         52         11         16         0	County	Total	Nursi ng	Heal th Ai de		Therapy	Audi o	ti onal Therapy	
Madi son         953         874         411         116         214         21         44         0           Mar shal I         855         855         474         108         89         4         0         0           Monroe         772         699         489         132         362         41         109         0           Monroe         772         699         489         132         362         41         109         0           Monroe         772         699         489         132         362         41         109         0           Nexton         370         356         186         49         64         2         6         0           Newton         170         155         80         21         35         7         12         0           Noxubee         179         138         90         31         77         2         7         0           Oktibbeha         157         133         90         16         88         6         6         0           Panol a         216         214         86         58         52         11         16         0	Lowndes	880	702	392	86	415	53	71	0
Marshall         855         855         474         108         153         25         43         0           Monroe         772         699         489         132         362         41         109         0           Montgomery         555         505         327         121         98         9         4         0           Neshoba         370         356         186         49         64         2         6         0           Newton         170         155         80         21         35         7         12         0           Noxubee         179         138         90         31         77         2         7         0           Noxubee         179         138         90         16         88         6         6         0           Panol a         216         214         86         58         52         11         16         0           Pearl River         642         548         375         169         248         71         64         0           Perry         5         5         2         1         1         1         0         0     <						214		44	0
Monroe         772         699         489         132         362         41         109         0           Montgomery         555         505         327         121         98         9         4         0           Neshoba         370         356         186         49         64         2         6         0           Newton         170         155         80         21         35         7         12         0           Noxubee         179         138         90         31         77         2         7         0           Oktibbeha         157         133         90         16         88         6         6         0           Panol a         216         214         86         58         52         11         16         0           Pearl River         642         548         375         169         248         71         64         0           Perry         5         5         2         1         1         0         0         0           Pike         533         447         261         152         178         26         42         0 <td>Mari on</td> <td>251</td> <td>233</td> <td>203</td> <td>116</td> <td>89</td> <td>4</td> <td>Ο</td> <td>0</td>	Mari on	251	233	203	116	89	4	Ο	0
Montgomery         555         505         327         121         98         9         4         0           Neshoba         370         356         186         49         64         2         6         0           Newton         170         155         80         21         355         7         12         0           Noxubee         179         138         90         31         77         2         7         0           Okti boeha         157         133         90         16         88         6         6         0           Panol a         216         214         86         58         52         11         16         0           Pearl Ri ver         642         548         375         169         248         71         64         0           Perry         5         5         2         1         1         0         0         0           Pike         533         447         261         152         178         26         42         0           Pontotoc         129         129         73         8         16         11         13         0 <td>Marshall</td> <td>855</td> <td>855</td> <td>474</td> <td>108</td> <td>153</td> <td>25</td> <td>43</td> <td>0</td>	Marshall	855	855	474	108	153	25	43	0
Neshoba   370   356   186   49   64   2   6   0     Newton   170   155   80   21   35   7   12   0     Noxubee   179   138   90   31   77   2   7   0     Oktibbeha   157   133   90   16   88   6   6   0     Panol a   216   214   86   58   52   11   16   0     Pearl River   642   548   375   169   248   71   64   0     Perry   5   5   5   2   1   1   0   0   0     Pike   533   447   261   152   178   26   42   0     Pontotoc   129   129   73   8   16   11   13   0     Prentiss   390   390   238   27   103   8   16   0     Qui tman   196   163   89   59   53   6   7   2     Rankin   814   731   389   102   227   9   32   0     Scott   852   814   492   149   146   10   16   0     Sharkey   241   188   102   57   49   6   30   0     Simpson   92   85   40   8   18   1   5   0     Smith   55   55   53   3   13   12   0   2   0     Stone   166   149   60   20   48   11   4   0     Sunflower   823   674   385   200   203   24   32   8     Tal lahatchi e   407   367   175   123   102   7   12   0     Tippah   373   373   269   30   150   18   17   0     Tippah   373   373   269   30   150   18   17   0     Tinica   114   49   88   24   44   6   5   0     Uni on   356   345   200   19   36   20   37   0     Wal thall   41   39   23   11   20   2   0   0     Warren   931   806   310   147   214   41   153   0     Washington   1,040   829   453   389   259   52   29   9     Wayne   1   1   0   1   0   0   0   0     Winston   613   567   332   74   136   6   26   0     Wal shound   403   383   264   96   99   10   1   0	Monroe	772	699	489	132	362	41	109	0
Newton	Montgomery	555	505	327		98	9	4	0
Noxubee         179         138         90         31         77         2         7         0           Okti bbeha         157         133         90         16         88         6         6         0           Panol a         216         214         86         58         52         11         16         0           Pearl River         642         548         375         169         248         71         64         0           Perry         5         5         2         1         1         0         0         0           Pike         533         447         261         152         178         26         42         0           Pontotoc         129         129         73         8         16         11         13         0           Prentiss         390         390         238         27         103         8         16         0           Qui tman         196         163         89         59         53         6         7         2         Rankin         18         16         0         0         0         0         0         0         0         0 <td>Neshoba</td> <td></td> <td></td> <td></td> <td></td> <td></td> <td></td> <td></td> <td>0</td>	Neshoba								0
Okti bbeha         157         133         90         16         88         6         6         0           Panol a         216         214         86         58         52         11         16         0           Pearl Ri ver         642         548         375         169         248         71         64         0           Perry         5         5         2         1         1         0         0         0           Pike         533         447         261         152         178         26         42         0           Pontotoc         129         73         8         16         11         13         0           Prentiss         390         390         238         27         103         8         16         0           Qui tman         196         163         89         59         53         6         7         2         Rankin         314         492         149         146         10         16         0         Sharkey         241         188         102         57         49         6         30         0         Simpson         92         85         40 <td>Newton</td> <td></td> <td></td> <td></td> <td></td> <td></td> <td></td> <td></td> <td>0</td>	Newton								0
Panol a         216         214         86         58         52         11         16         0           Pearl River         642         548         375         169         248         71         64         0           Perry         5         5         5         2         1         1         0         0         0           Pike         533         447         261         152         178         26         42         0           Pontotoc         129         129         73         8         16         11         13         0           Prentiss         390         390         238         27         103         8         16         0           Quitman         196         163         89         59         53         6         7         2           Rankin         814         731         389         102         227         9         32         0           Scott         852         814         492         149         146         10         16         0           Sharkey         241         188         102         57         49         6         30								7	
Pearl River         642         548         375         169         248         71         64         0           Perry         5         5         2         1         1         0         0         0           Pike         533         447         261         152         178         26         42         0           Pontotoc         129         129         73         8         16         11         13         0           Prentiss         390         390         238         27         103         8         16         0           Qui tman         196         163         89         59         53         6         7         2           Rankin         814         731         389         102         227         9         32         0           Scott         852         814         492         149         146         10         16         0           Sharkey         241         188         102         57         49         6         30         0           Simpson         92         85         40         8         18         1         5         0									
Perry         5         5         2         1         1         0         0         0           Pike         533         447         261         152         178         26         42         0           Pontotoc         129         129         73         8         16         11         13         0           Prentiss         390         390         238         27         103         8         16         0           Qui tman         196         163         89         59         53         6         7         2           Ranki n         814         731         389         102         227         9         32         0           Scott         852         814         492         149         146         10         16         0           Sharkey         241         188         102         57         49         6         30         0           Simpson         92         85         40         8         18         1         5         0           Smith         55         55         33         13         12         0         2         0									
Pi ke         533         447         261         152         178         26         42         0           Pontotoc         129         129         73         8         16         11         13         0           Prenti ss         390         390         238         27         103         8         16         0           Qui tman         196         163         89         59         53         6         7         2           Ranki n         814         731         389         102         227         9         32         0           Scott         852         814         492         149         146         10         16         0           Sharkey         241         188         102         57         49         6         30         0           Simpson         92         85         40         8         18         1         5         0           Smith         55         55         33         13         12         0         2         0           Stone         166         149         60         20         48         11         4         0									
Pontotoc         129         129         73         8         16         11         13         0           Prentiss         390         390         238         27         103         8         16         0           Qui tman         196         163         89         59         53         6         7         2           Rankin         814         731         389         102         227         9         32         0           Scott         852         814         492         149         146         10         16         0           Sharkey         241         188         102         57         49         6         30         0           Simpson         92         85         40         8         18         1         5         0           Smith         55         55         33         13         12         0         2         0           Stone         166         149         60         20         48         11         4         0           Sunfl ower         823         674         385         200         203         24         32         8						· · · · · · · · · · · · · · · · · · ·			
Prentiss         390         390         238         27         103         8         16         0           Qui tman         196         163         89         59         53         6         7         2           Ranki n         814         731         389         102         227         9         32         0           Scott         852         814         492         149         146         10         16         0           Sharkey         241         188         102         57         49         6         30         0           Si mpson         92         85         40         8         18         1         5         0           Smith         55         55         53         31         12         0         2         0           Stone         166         149         60         20         48         11         4         0           Sunfl ower         823         674         385         200         203         24         32         8           Tal lahatchi e         407         367         175         123         102         7         12         0 <td></td> <td></td> <td></td> <td></td> <td></td> <td></td> <td></td> <td></td> <td></td>									
Qui tman         196         163         89         59         53         6         7         2           Ranki n         814         731         389         102         227         9         32         0           Scott         852         814         492         149         146         10         16         0           Sharkey         241         188         102         57         49         6         30         0           Simpson         92         85         40         8         18         1         5         0           Smith         55         55         33         13         12         0         2         0           Stone         166         149         60         20         48         11         4         0           Sunfl ower         823         674         385         200         203         24         32         8           Tal Lahatchi e         407         367         175         123         102         7         12         0           Tate         414         409         145         65         100         16         24         0									
Rankin         814         731         389         102         227         9         32         0           Scott         852         814         492         149         146         10         16         0           Sharkey         241         188         102         57         49         6         30         0           Si mpson         92         85         40         8         18         1         5         0           Smi th         55         55         53         13         12         0         2         0           Stone         166         149         60         20         48         11         4         0           Sunfl ower         823         674         385         200         203         24         32         8           Tal l ahatchi e         407         367         175         123         102         7         12         0           Tate         414         409         145         65         100         16         24         0           Ti shomi ngo         259         249         112         10         61         11         11									
Scott         852         814         492         149         146         10         16         0           Sharkey         241         188         102         57         49         6         30         0           Si mpson         92         85         40         8         18         1         5         0           Smi th         55         55         53         33         13         12         0         2         0           Stone         166         149         60         20         48         11         4         0           Sunfl ower         823         674         385         200         203         24         32         8           Tal I ahatchi e         407         367         175         123         102         7         12         0           Tate         414         409         145         65         100         16         24         0           Ti shomi ngo         259         249         112         10         61         11         11         0           Tuni ca         114         98         88         24         44         6         5 </td <td></td> <td></td> <td></td> <td></td> <td></td> <td></td> <td></td> <td></td> <td></td>									
Sharkey         241         188         102         57         49         6         30         0           Si mpson         92         85         40         8         18         1         5         0           Smi th         55         55         33         13         12         0         2         0           Stone         166         149         60         20         48         11         4         0           Sunfl ower         823         674         385         200         203         24         32         8           Tal l ahatchi e         407         367         175         123         102         7         12         0           Tate         414         409         145         65         100         16         24         0           Ti ppah         373         373         269         30         150         18         17         0           Ti shomi ngo         259         249         112         10         61         11         11         0           Tuni ca         114         98         88         24         44         6         5         0 </td <td></td> <td></td> <td></td> <td></td> <td></td> <td></td> <td></td> <td></td> <td></td>									
Si mpson         92         85         40         8         18         1         5         0           Smi th         55         55         55         33         13         12         0         2         0           Stone         166         149         60         20         48         11         4         0           Sunfl ower         823         674         385         200         203         24         32         8           Tal l ahatchi e         407         367         175         123         102         7         12         0           Tate         414         409         145         65         100         16         24         0           Ti ppah         373         373         269         30         150         18         17         0           Ti shomi ngo         259         249         112         10         61         11         11         0           Tuni ca         114         98         88         24         44         6         5         0           Uni on         356         345         200         19         36         20         37<									
Smi th         55         55         33         13         12         0         2         0           Stone         166         149         60         20         48         11         4         0           Sunfl ower         823         674         385         200         203         24         32         8           Tal I ahatchi e         407         367         175         123         102         7         12         0           Tate         414         409         145         65         100         16         24         0           Ti ppah         373         373         269         30         150         18         17         0           Ti shomi ngo         259         249         112         10         61         11         11         0           Tuni ca         114         98         88         24         44         6         5         0           Uni on         356         345         200         19         36         20         37         0           Wal thal I         41         39         23         11         20         2         0	3								
Stone         166         149         60         20         48         11         4         0           Sunfl ower         823         674         385         200         203         24         32         8           Tal I ahatchi e         407         367         175         123         102         7         12         0           Tate         414         409         145         65         100         16         24         0           Ti ppah         373         373         269         30         150         18         17         0           Ti shomi ngo         259         249         112         10         61         11         11         0           Tuni ca         114         98         88         24         44         6         5         0           Uni on         356         345         200         19         36         20         37         0           Wal thal I         41         39         23         11         20         2         0         0           Warren         931         806         310         147         214         41         153							•		
Sunfl ower         823         674         385         200         203         24         32         8           Tal I ahatchi e         407         367         175         123         102         7         12         0           Tate         414         409         145         65         100         16         24         0           Ti ppah         373         373         269         30         150         18         17         0           Ti shomi ngo         259         249         112         10         61         11         11         0           Tuni ca         114         98         88         24         44         6         5         0           Uni on         356         345         200         19         36         20         37         0           Wal thal I         41         39         23         11         20         2         0         0           Warren         931         806         310         147         214         41         153         0           Wayne         1         1         0         1         0         0         0									
Tal I ahatchi e         407         367         175         123         102         7         12         0           Tate         414         409         145         65         100         16         24         0           Ti ppah         373         373         269         30         150         18         17         0           Ti shomi ngo         259         249         112         10         61         11         11         0           Tuni ca         114         98         88         24         44         6         5         0           Uni on         356         345         200         19         36         20         37         0           Wal thal I         41         39         23         11         20         2         0         0           Warren         931         806         310         147         214         41         153         0           Washi ngton         1,040         829         453         389         259         52         29         9           Wayne         1         1         0         1         0         0         0         <									
Tate         414         409         145         65         100         16         24         0           Ti ppah         373         373         269         30         150         18         17         0           Ti shomi ngo         259         249         112         10         61         11         11         0           Tuni ca         114         98         88         24         44         6         5         0           Uni on         356         345         200         19         36         20         37         0           Wal thal I         41         39         23         11         20         2         0         0           Warren         931         806         310         147         214         41         153         0           Washi ngton         1,040         829         453         389         259         52         29         9           Wayne         1         1         0         1         0         0         0         0           Wi I ki nson         8         8         4         2         0         0         0         0									
Ti ppah         373         373         269         30         150         18         17         0           Ti shomi ngo         259         249         112         10         61         11         11         0           Tuni ca         114         98         88         24         44         6         5         0           Uni on         356         345         200         19         36         20         37         0           Wal thal I         41         39         23         11         20         2         0         0           Warren         931         806         310         147         214         41         153         0           Washi ngton         1,040         829         453         389         259         52         29         9           Wayne         1         1         0         1         0         0         0         0           Wi I ki nson         8         8         4         2         0         0         0         0           Yal obusha         403         383         264         96         99         10         1         0									
Ti shomi ngo         259         249         112         10         61         11         11         0           Tuni ca         114         98         88         24         44         6         5         0           Uni on         356         345         200         19         36         20         37         0           Wal thal I         41         39         23         11         20         2         0         0           Warren         931         806         310         147         214         41         153         0           Washi ngton         1,040         829         453         389         259         52         29         9           Wayne         1         1         0         1         0         0         0         0           Webster         41         38         31         5         19         1         3         0           Wi I ki nson         8         8         4         2         0         0         0         0           Wi nston         613         567         332         74         136         6         26         0 <td></td> <td></td> <td></td> <td></td> <td></td> <td></td> <td></td> <td></td> <td></td>									
Tuni ca         114         98         88         24         44         6         5         0           Uni on         356         345         200         19         36         20         37         0           Wal thal I         41         39         23         11         20         2         0         0           Warren         931         806         310         147         214         41         153         0           Washi ngton         1,040         829         453         389         259         52         29         9           Wayne         1         1         0         1         0         0         0         0           Webster         41         38         31         5         19         1         3         0           Wi I ki nson         8         8         4         2         0         0         0         0           Wi nston         613         567         332         74         136         6         26         0           Yal obusha         403         383         264         96         99         10         1         0  <									
Uni on         356         345         200         19         36         20         37         0           Wal thal I         41         39         23         11         20         2         0         0           Warren         931         806         310         147         214         41         153         0           Washi ngton         1,040         829         453         389         259         52         29         9           Wayne         1         1         0         1         0         0         0         0           Webster         41         38         31         5         19         1         3         0           Wi I ki nson         8         8         4         2         0         0         0         0           Wi nston         613         567         332         74         136         6         26         0           Yal obusha         403         383         264         96         99         10         1         0									
Wal thal I         41         39         23         11         20         2         0         0           Warren         931         806         310         147         214         41         153         0           Washi ngton         1,040         829         453         389         259         52         29         9           Wayne         1         1         0         1         0         0         0         0           Webster         41         38         31         5         19         1         3         0           Wilki nson         8         8         4         2         0         0         0         0           Winston         613         567         332         74         136         6         26         0           Yal obusha         403         383         264         96         99         10         1         0									
Warren       931       806       310       147       214       41       153       0         Washington       1,040       829       453       389       259       52       29       9         Wayne       1       1       0       1       0       0       0       0         Webster       41       38       31       5       19       1       3       0         Wilkinson       8       8       4       2       0       0       0       0         Winston       613       567       332       74       136       6       26       0         Yal obusha       403       383       264       96       99       10       1       0									
Washington       1,040       829       453       389       259       52       29       9         Wayne       1       1       0       1       0       0       0       0         Webster       41       38       31       5       19       1       3       0         Will ki nson       8       8       4       2       0       0       0       0         Wi nston       613       567       332       74       136       6       26       0         Yal obusha       403       383       264       96       99       10       1       0									
Wayne         1         1         0         1         0         0         0         0           Webster         41         38         31         5         19         1         3         0           Will kinson         8         8         4         2         0         0         0         0           Winston         613         567         332         74         136         6         26         0           Yal obusha         403         383         264         96         99         10         1         0									9
Webster       41       38       31       5       19       1       3       0         Wilkinson       8       8       4       2       0       0       0       0         Winston       613       567       332       74       136       6       26       0         Yal obusha       403       383       264       96       99       10       1       0		1	1			0		Ο	0
Wi nston       613       567       332       74       136       6       26       0         Yal obusha       403       383       264       96       99       10       1       0		41	38	31	5	19	1	3	0
Yal obusha 403 383 264 96 99 10 1 0	Wilkinson	8	8	4		0	0	0	0
	Wi nston	613	567	332	74	136	6	26	0
Va-aa	Yal obusha					99			0
YaZOO 6/2 621 354 16/ 148 19 /8 0	Yazoo	672	621	354	167	148	19	78	0

<sup>\*1,724</sup> unaccounted for patients served

If one person is admitted and served on two different occasions, that would count as to patients served. If the patient receives two or more services, he would be counted in service rendered but would only be counted once in 'total' regardless of the number of received. 'Total' is not a cumulative total of the service categories.

Table VIII-D.

Total Home Health Agency Patients by County of Residence and Type of Service Provided for the Year Ending December 31, 1999

County	Total	Skilled Nursing Services	Home Heal th Ai de Servi ces	Soci al Servi ces	Physi cal Therapy Servi ces	Speech Audi o Servi ces	Occupa- ti onal Therapy Servi ces	Nutrition Services
Total	77, 711*	69, 019	36, 754	12, 622	22, 331	3, 052	4, 587	592
			36, 754  474 578 197 361 117 558 391 203 321 152 163 301 227 414 344 216 673 809 91 267 218 523 479 1, 760 2, 505 759 325					
I ssaquena I tawamba Jackson Jasper Jefferson Jeff Davis Jones Kemper Lafayette Lamar Lauderdal e Lawrence Leake Lee Lefl ore Li ncol n Lowndes	66 703 2, 708 713 410 492 2, 112 365 441 898 2, 218 452 1, 137 1, 769 799 783 953	56 631 2, 539 661 392 454 1, 952 322 413 793 1, 937 420 1, 091 1, 625 708 715 775	18 307 1, 349 387 155 259 1, 015 156 175 366 859 234 568 806 441 329 435	3 150 261 45 74 71 181 38 61 159 283 23 148 336 249 56 88	11 219 982 110 52 200 624 68 215 329 604 83 179 602 226 94	51 81 19 7 14 105 5 21 32 70 4 25 105 27 5	4 83 260 30 24 15 65 12 24 46 108 13 27 197 34 5	0 0 0 7 0 8 7 17 0 12 81 1 0 0

Table VIII-D. Continued

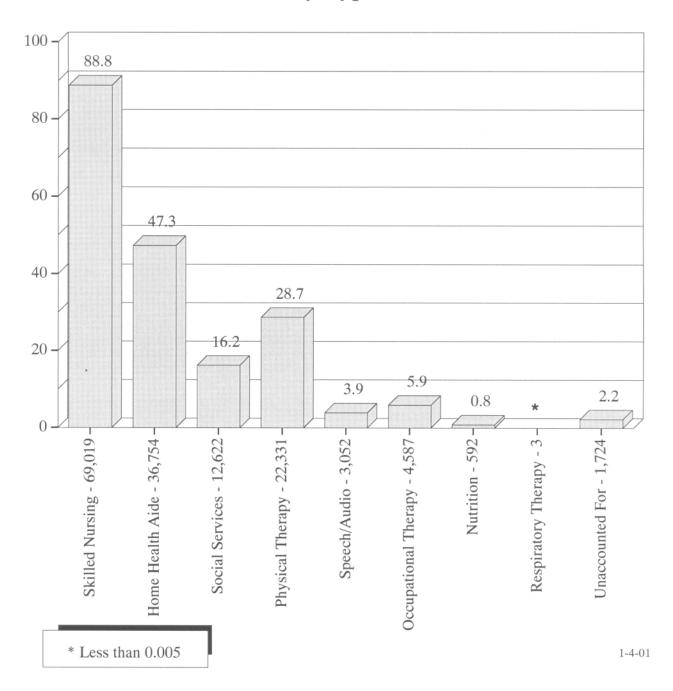
Total Home Health Agency Patients by County of Residence and Type of Service Provided for the Year Ending December 31, 1999

County	Total	Skilled Nursing Services	Home Health Aide Services	Soci al Servi ces	Physi cal Therapy Servi ces	Speech Audi o Servi ces	Occupa- ti onal Therapy Servi ces	Nutrition Services
Madi son	1, 701	1, 498	712	237	528	55	142	0
Mari on	939	900	534	158	281	29	14	3
Marshall	1, 072	1, 045	534	123	215	33	48	0
Monroe	1, 085	976	627	205	452	65	135	0
Montgomery	622	555	346	134	116	10	6	0
Neshoba	1, 451	1, 303	523	176	505	14	52	100
Newton	1, 278	1, 177	546	112	241	21	51	49
Noxubee	267	226	155	32	83	2	7	0
Okti bbeha	479	425	239	78	174	29	19	0
Panol a	637	623	266	89	258	41	36	0
Pearl River	1, 659	1, 473	640	252	470	105	83	5
Perry	428	410	273	23	94	7	10	1
Pi ke	1, 026	913	479	185	330	33	49	0
Pontotoc	706	634	322	137	183	45	61	0
Prentiss	917	852	496	127	261	43	70	0
Qui tman	226	191	97	59	64	8	7	2
Ranki n	2, 071	1, 875	965	314	708	67	151	0
Scott	1, 212	1, 162	691	231	261	37	42	4
Sharkey	249	194	103	57	53	6	30	0
Si mpson	775	723	482	178	328	65	50	0
Smi th	470	438	249	60	130	8	18	4
Stone	475	448	290	65	121	17	8	2
Sunflower	1, 032	875	458	216	234	24	35	9
Tal I ahatchi e	509	442	202	129	125	10	18	0
Tate	591	572	208	75	183	31	34	0
Ti ppah	816	771	498	110	279	49	53	0
Ti shomi ngo	740	681	385	45	194	28	42	0
Tuni ca	119	103	93	24	44	7	5	0
Uni on	776	727	413	103	161	58	71	0
Wal thall	806	788	521	166	301	99	58	2
Warren	1, 587	1, 447	487	278	404	78	229	0
Washi ngton	1, 756	1, 393	697	488	527	85	64	21
Wayne	951	893	422	49	123	8	10	1
Webster	414	379	197	89	118	34	21	0
Wilkinson	103	103	53	2	22	2	1	0
Wi nston	625	579	339	76	136	6	26	0
Yal obusha	504	466	298	107	144	19	5	0
Yazoo	1, 154	1, 078	629	256	267	54	117	0

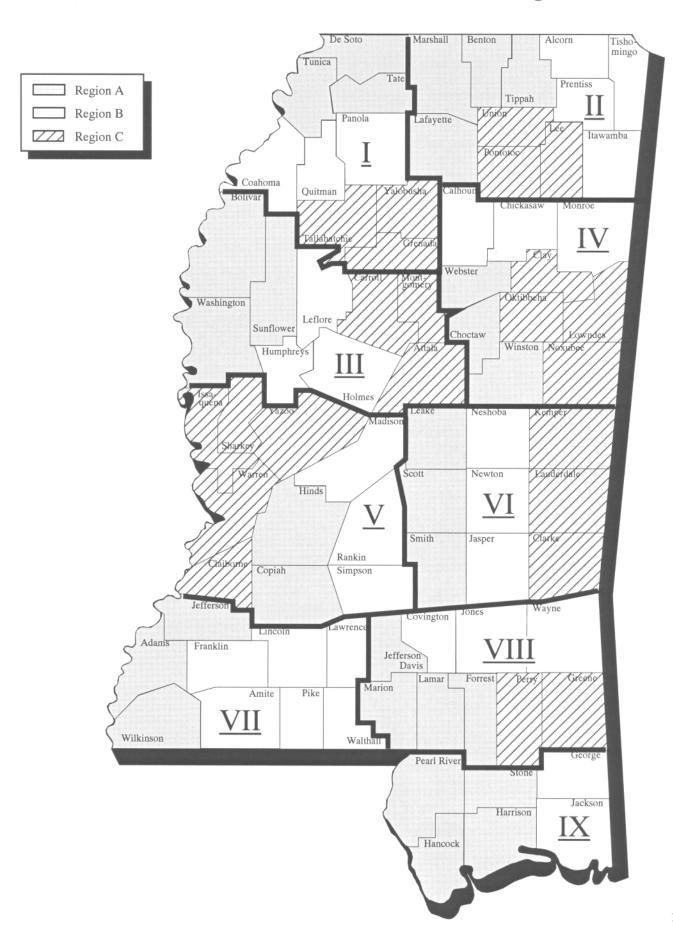
<sup>\*1,724</sup> unaccounted for patients served.

If one person is admitted and served on two different occasions, that would count as two patients served. If the patient receives two or more services, he would be counted in service rendered but would only be counted once in 'total' regardless of the number of received. 'Total' is not a cumulative total of the service categories.

Chart III
Total Home Health Agency Patients Served During
Calendar Year 1999 by Type of Services Provided



Map III **Public Health Districts and Home Health Regions** 



1-4-01

Table IX.

Home Health Agency Patients Served by Home Health Region During 1999

	Total	Regi on I	Region II	Region III	Regi on
Total	77, 711	6, 331	9, 191	8, 199	5, 773
Skilled Nursing Home Health Aide Social Services Physical Therapy Speech/Audio Occupational Therapy Nutrition Respiratory Therapy Unaccounted for	69, 019 36, 754 12, 622 22, 331 3, 052 4, 587 592 3 1, 724	5, 723 2, 774 1, 374 1, 968 274 372 60 0	8, 492 4, 631 1, 333 2, 745 493 759 0 0	7, 123 4, 148 2, 107 1, 967 305 325 155 0	5, 146 3, 083 953 2, 025 303 375 0
	Regi on V	Regi on VI	Region VII	Region VIII	Regi on
Total	12, 932	9, 621	5, 057	8, 687	11, 92

	Regi on V	Regi on VI	Region VII	Region VIII	Regi on
Total	12, 932	9, 621	5, 057	8, 687	11, 92
Skilled Nursing Home Health Aide Social Services Physical Therapy Speech/Audio Occupational Therapy Nutrition Respiratory Therapy	11, 619 6, 408 2, 527 4, 436 630 1, 405 0	8, 802 4, 280 1, 161 2, 251 213 360 269 0	4, 620 2, 533 694 1, 135 156 151 3	7, 957 4, 112 951 2, 619 257 231 97	9, 53 4, 78 1, 52 3, 18 42 60
Unaccounted for	64	0	0	0	1, 66

Table X

Total Home Health Agency Patients Served

During Calendar Years 1985-1999 by Type of Services Provided

Type of Services	1985	1986	1987	1988	1989
Total Number of Patients*	41, 923	40, 131	42, 739	44, 953	47, 267
Skilled nursing services Home health aide services Social services Physical therapy services Speech, audio services Occupational therapy services Nutrition services Respiratory therapy services Appliance, equipment services	39, 487 18, 826 1, 102 7, 501 1, 123 108 748 202 15, 305	37, 137 18, 093 822 7, 695 930 111 528 35 13, 688	38, 852 19, 665 733 7, 727 887 146 12 148 11, 497	41, 839 22, 657 1, 705 7, 729 1, 055 162 0 11 13, 400	44, 267 23, 718 1, 629 7, 846 937 293 0 12 13, 540
	1990	1991	1992	1993	1994
Total Number of Patients*	54, 448	60, 767	67, 133	75, 493	81, 297
Skilled nursing services Home health aide services Social services Physical therapy services Speech, audio services Occupational therapy services Nutrition services Respiratory therapy services Appliance, equipment services	50, 615 26, 592 2, 364 8, 674 931 290 0 10	56, 976 31, 042 3, 718 9, 716 1, 144 362 0 1	62, 481 33, 965 6, 619 11, 374 1, 417 537 0 2 4, 748	70, 240 39, 489 8, 474 12, 025 1, 586 640 5 0 9, 843	76, 868 43, 432 10, 937 13, 812 2, 042 1, 426 201 0 9, 983
	1995	1996	1997	1998	1999
Total Number of Patients*	89, 113	96, 847	99, 354	86, 416	77, 711
Skilled nursing services Home health aide services Social services Physical therapy services Speech, audio services Occupational therapy services Nutrition services Respiratory therapy services Appliance, equipment services Unaccounted for	87, 743 46, 526 16, 619 15, 815 2, 609 1, 553 420 4 10, 733	90, 842 51, 447 22, 292 20, 320 3, 400 2, 545 695 4 8, 377	91, 760 49, 419 21, 091 22, 571 3, 163 3, 113 825 8 N/A	77, 533 42, 482 15, 568 20, 928 2, 881 3, 505 881 4 N/A	69, 019 36, 754 12, 622 22, 331 3, 052 4, 587 592 3 N/A 1, 724

<sup>\*</sup> If one person is admitted and served on two different occasions, that would count as two patients served. If the patient receives two or more services, he would be counted in each service rendered but would only be counted once in 'total' regardless of the number of services received. 'Total' is not a cumulative total of the service categories.

Table XI-A.

Hospital-based Home Health Visits by Source of Payment During 1999

	Medi cai d	Medi care	Pri vate I nsurance	Sel f Pai d	Chari ty	
Total	136, 388	1, 505, 740	62, 811	5, 588	7, 321	1, 7
Skilled Nursing Home Health Aide Social Services Physical Therapy Speech/Audio Occupational Therapy Nutrition Respiratory Therapy	28, 040 101, 806 146 4, 695 1, 592 83 26	654, 147 695, 104 9, 962 113, 804 17, 011 15, 434 278	37, 365 9, 548 175 12, 039 1, 963 1, 717 4	3, 492 566 63 930 471 65 1	4, 129 1, 822 233 628 91 111 304	-

Table XI-B.

Health Department Home Health Visits by Source of Payment During 1999

	Medi cai d	Medi care	Pri vate I nsurance	Sel f Pai d	Chari ty	
Total	24, 278	92, 304	3, 570	89	136	1
Skilled Nursing Home Health Aide Social Services	3, 265 20, 587 0	30, 738 58, 085 19	1, 448 1, 734 1	51 35 0	75 58 3	
Physi cal Therapy Speech/Audi o	364 60	2, 916 365	291 76	0	0	
Occupational Therapy Nutrition	2	181	20	0	0	
Respiratory Therapy	U	U	U	U	U	

Table XI-C. Free-standing Home Health Visits by Source of Payment During 1999

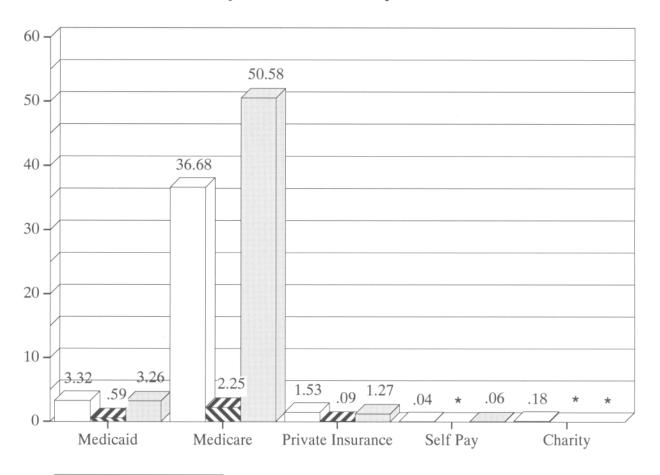
	Medi cai d	Medi care	Pri vate Insurance	Sel f Pai d	Chari ty	
Total	134, 007	2, 076, 597	51, 999	2, 430	2, 024	2, 2
Skilled Nurisng Home Health Aide Social Services Physical Therapy Speech/Audio Occupational Therapy Nutrition Respiratory Therapy Unavailable	21, 614 105, 734 7 3, 092 1, 354 93 29 0 2, 084	864, 766 1, 029, 687 19, 521 126, 694 14, 508 21, 263 158 0	23, 788 9, 186 146 7, 808 2, 939 1, 020 5 0 7, 107	1, 371 484 26 459 71 10 9 0	1, 283 288 69 309 55 20 0	9 1, 1 1

Table XI-D.

Total Home Health Agency Visits by Source of Payment During 1999

	Medi cai d	Medi care	Pri vate I nsurance	Self Paid	Chari ty	
Total	294, 673	3, 674, 641	118, 380	8, 107	9, 481	4, 1
Skilled Nursing Home Health Aide Social Services Physical Therapy Speech/Audio Occupational Therapy Nutrition Respiratory Therapy Unavailable	52, 919 228, 127 153 8, 151 3, 006 178 55 0 2, 084	1, 549, 651 1, 782, 876 29, 502 243, 414 31, 884 36, 878 436	62, 601 20, 468 322 20, 138 4, 978 2, 757 9 0 7, 107	4, 914 1, 085 89 1, 392 542 75 10	5, 487 2, 168 305 937 146 131 304	1, 6 2, 0 2

# Chart IV Percent of Home Health Agency Visits by Method of Payment





\* Less than 0.005

1-31-01

Table XII-A.

Number of Hospital-based Visits by Agency
During Calendar Year 1999 by Source of Payment

Home Health Agency	Medi cai d	Medi care	Pri vate I nsurance		Chari ty
Total	136, 388	1, 505, 740	62, 811	5, 588	7, 321
Baptist Home Health Services Baptist Memorial Home Care Central Miss. Home Care ComfortCare Home Health Covington County Hospital Home Health Crosby Memorial Hospital Home Health Delta Regional Medical Ctr Home Health Forrest General Home Health Grenada Lake Medical Center Home Health Home Health Care of Mississippi Laird Hospital Home Health Agency Lawrence County Hospital Home Health Magna Home Health Marion General Hospital Home Health MS Methodist Rehab Center North Miss Medical Center HHA North Sunflower County Hospital HHA Perry County Hospital Home Health Professional Home Health Riley Home Health Riley Home Health Service River Region Home Care South Miss. Home Health Region II	15, 094 4, 553 102 2, 067 1, 435 157 4, 533 9, 168 935 1, 196 3, 097 3, 317 6, 238 2, 212 7, 612 30, 869 113 558 293 1, 643 4, 220 1, 156 19, 555 8, 474	144, 908 51, 959 6, 770 39, 541 11, 651 10, 417 28, 649 73, 161 18, 758 33, 007 74, 239 40, 029 79, 397 17, 224 65, 254 290, 611 5, 779 8, 288 18, 612 48, 345 29, 845 24, 344 210, 735 74, 146	5, 297 5, 544 157 1, 217 482 171 2, 513 5, 861 554 869 487 375 3, 603 469 5, 555 9, 718 195 84 34 2, 906 1, 612 701 7, 857 2, 401	2, 556 0 0 0 13 426 0 21 72 19 10 325 15 78 1, 491 0 0 259 0 155 0	960 255 55 213 214 42 0 790 7 47 134 14 1, 550 0 93 1, 139 0 4 1, 075 24 18 406 123
Superior Home Health & Hospice Wayne General Hospital Home Health Wesley Medical Center Home Health Care	3, 697 2, 669 1, 425	48, 355 13, 428 38, 288	1, 928 269 1, 952	49 0 99	0 0 158

Table XII-B.

Health Department Home Health Visits by Agency During Calendar Year 1999 by Source of Payment

Home Health Agency	Medi cai d	Medi care	Pri vate Insurance	Sel f Pai d	Chari ty
Total	24, 278	92, 304	3, 570	89	136
Coastal Plains HHA Region A East Central HHA Region B East Central HHA Region C Metro Home Health Agency Northeast HHA Region B Northeast HHA Region C Northwest HHA Region A Northwest HHA Region B Northwest HHA Region B Southwest HHA Region C Southwest HHA Region C Southwest HHA Region C Tombigbee HHA Region B	1, 508 881 400 732 5 2, 244 3, 515 255 260 1, 566 1, 935 1, 008 3, 070 2, 360	6, 570 4, 100 1, 719 5, 031 1, 005 14, 135 6, 129 5, 676 11, 385 2, 412 4, 554 8, 717 7, 178 9, 068	129 30 20 23 114 728 29 763 662 51 17 244 599	3 0 8 16 2 12 0 0 0 9 0 0 39	3 0 3 8 0 72 6 0 19 0 17 8 0

Table XII-C.

Free-standing Home Health Visits by Agency
During Calendar Year 1999 by Source of Payment

Home Health Agency	Medi cai d	Medi care	Pri vate I nsurance		Chari ty
Total	134, 007	2, 076, 597	51, 999	2, 430	2, 024
Alliance Home Care Continue Care Home Health, Inc. Continue Care Home Health II Delta Community Home Health Agency Gentiva Health Services Gilbert's HHA of Calhoun City Gilbert's HHA of Columbus Gilbert's Home Health Agency Tupelo Haworth Home Health Agency of Vicksburg Home Health Care Systems Kare-In-Home Health Services, Inc. Medgar Evers Home Health Agency Medshares Home Care of Southwest Tenn. Mid-Delta Home Health Mid-Delta Home Health of Charleston Quality Home Health Care of the Gulf Saad's Healthcare Services of Miss. Serve-U Home Health Outpatient & Rehab Sta-home Health Agency Greenwood	183 12, 733 2, 611 1, 838 54 4, 642 27, 729 15, 934 1, 185 5, 180 2, 116 4, 648 7, 999 12, 445 1, 577 6, 907 978 448 0 4, 330 8, 168	8, 313 78, 389 138, 370 45, 069 21, 357 42, 787 94, 843 141, 257 103, 820 59, 585 68, 267 25, 273 75, 061 111, 254 42, 861 189, 803 42, 779 15, 158 120 260, 389 156, 012	1, 659 2, 006 2, 138 1, 005 625 308 3, 911 2, 693 2, 528 967 991 372 2, 835 1, 506 1, 429 9, 793 107 40 0 3, 111 2, 001	56 0 0 59 0 403 249 30 10 0 0	2 103 14 0 54 241 314 240 41 36 110 82 0 0 129 12 2 0 171 162
Sta-home Health Agency Jackson Unicare Home Health Van Winkle Home Health Care, Inc.	7, 874 2, 084 2, 344	206, 719 79, 193 69, 918	4, 049 7, 107 818	22 13 12	168 88 55

Table XIII-A.

Hospital-based Home Health Agency Visits by Agency by County During Calendar Year 1999

Home Health Agency	County	Tota Vi si t
Total		1, 717, 84
Baptist Home Health	CI ai borne Copi ah Hi nds Leake Madi son Ranki n Scott Si mpson Smi th Warren Yazoo	168, 81 9 11, 46 77, 67 67 19, 05 36, 50 1, 96 3, 38 29 23
Baptist Memorial Regional Home Health	Benton Cal houn Desoto Grenada Lafayette Lee Marshal I Panol a Pontotoc Qui tman Tal I ahatchi e Tate Ti ppah Uni on Yal obusha	62, 31 62 1, 35 17, 97 1 14, 64 11, 19 14 22 13 4, 79 42 2, 34
Central Miss. Home Care	Copi ah Hi nds Leake Madi son Ranki n Si mpson	7, 08 13 6, 38 13 41 1

Home Health Agency	County	Tota Vi si t
ComfortCare Home Health Agency	Clarke Covington Forrest Greene Jasper Jeff Davis Jones Lamar Marion Newton Perry Smith Wayne	43, 03 1 35 1, 62 2, 56 1 36, 36 21 3 6 31 72 53
Covington County Hospital Home Health	Covington Forrest Jeff Davis Jones Lamar Simpson Smith	13, 78 12, 03 1 90 28 7 5
Crosby Memorial Hospital Home Health	Hancock Pearl River	10, 80 22 10, 57
Delta Regional Medical Center Home Health	Bolivar Issaquena Sharkey Sunflower Washington	36, 12 1, 35 16 12 95 33, 52

Home Health Agency	County	Tota Vi si t
Forrest General Home Care	Covington Forrest George Greene Jasper Jeff Davis Jones Lamar Lawrence Marion Pearl River Perry Smith Stone Walthall Wayne	88, 98 5, 05 30, 98 14 2, 89 56 6, 10 9, 72 10, 57 1, 26 5, 10 4, 62 6, 30 2, 14 1, 98 1, 08 41
Grenada Lake Medical Center Home Health	Carroll Grenada Montgomery Tallahatchie Yalobusha	20, 27 32 14, 16 1, 99 1, 96 1, 83
Home Health Care of Miss	Copi ah Hi nds Leake Madi son Ranki n Scott Si mpson Smi th Yazoo	35, 1 1 3, 4 1, 8 9, 8 2, 4 13, 2 4, 0

Home Heal th Agency	County	Tota Vi si t
Laird Hospital Home Health	Attal a Clarke Jasper Kemper Lauderdal e Leake Neshoba Newton Noxubee Scott Smith Winston	77, 9 2 3, 7 5, 8 22, 4 6, 8 13, 0 21, 2 1, 3 2, 7
Lawrence County Hospital Home Health	Copi ah Franklin Jeff Davis Lawrence Lincoln Marion Pike Walthall	43, 7 6 11, 1 16, 5 3 1, 1 13, 6
Magna Home Health	Clarke Jasper Kemper Lauderdale Neshoba Newton Scott	91, 1 2, 8 2, 8 2, 3 26, 9 28, 4 26, 0 1, 6
Mari on General Hospi tal	Covington Forrest Jeff Davis Jones Lamar Lawrence Mari on Wal thal I	19, 9 2 1, 1 7 16, 9

Home Health Agency	County	Tota Vi si t
Miss. Methodist Rehab Center Home Health	Claiborne Copiah Hinds Holmes Issaquena Jeff Davis Lawrence Leake Madison Rankin Scott Sharkey Simpson Smith Walthall	78, 5 1, 7 4, 4 19, 5 1, 1 1, 5 3, 3 5, 8 4, 1 5, 3 24, 6 3, 9
North Mississippi Medical Center Home Health	Al corn Benton Cal houn Chi ckasaw Choctaw Cl ay I tawamba Lafayette Lee Monroe Okti bbeha Pontotoc Prenti ss Ti ppah Ti shomi ngo Uni on Webster	333, 8 1, 9 1, 9 24, 7 11, 2 11, 0 46, 4 1, 8 76, 9 17, 3 34, 8 16, 1 19, 1 5, 3 22, 4 22, 6
North Sunflower County Hospital Home Health	Bolivar Leflore Quitman Sunflower Tallahatchie	6, 0 3 1 5, 3

Home Health Agency	County	Tota Vi si t
Perry County General Hospital Home Health	Forrest Greene Jones Perry Wayne	8, 9 4 1, 5 5 6, 2
Pro-care Home Health	CI arke Covi ngton Jasper Jones Si mpson Smi th Wayne	18, 9 1 12, 7 3 5, 5
Professional Home Health Agency	George Hancock Harri son Jackson Pearl Ri ver	54, 2 2 4, 6 38, 2 10, 9
Riley Home Health Services, Inc.	Clarke Jasper Kemper Lauderdale Neshoba Newton Scott Wayne	35, 7 10, 8 1, 1 4, 4 16, 4 1, 3 1, 4
River Region Home Care	CI ai borne Hi nds I ssaquena Jefferson Sharkey Warren	26, 3 2, 6 1, 4 2

Home Heal th Agency	County	Tota Vi si t
South MS Home Health, Inc. Region I	Clarke Covington Forrest George Greene Hancock Harrison Jackson Jasper Jeff Davis Jones Lamar Lawrence Marion Pearl River Perry Simpson Smith Stone Walthall Wayne	238, 5 10, 5 4, 0 17, 3 11, 4 3, 6 7, 0 36, 9 5, 9 37, 9 8, 3 12, 9 9, 4 2, 5 10, 1 2, 8 17, 5
South MS Home Health, Inc. Region II	Adams Ami te Cl ai borne Copi ah Franklin Hinds Jefferson Lincoln Pike	85, 1 29, 9 11, 7 1 3, 8 13, 0 3, 2 8, 8 13, 3
Superior Home Health & Hospice	Alcorn Benton Itawamba Lee	54, 0 25, 2 1
	Prentiss Tippah Tishomingo Union	10, 2 8, 7 9, 1 1

Home Health Agency	County	lota Vi si t
Wayne General Hospital Home Health	CI arke Greene Jones	16, 3 1, 9 7
	Wayne	13, 6
Wesley Medical Center Home Health Care	Forrest George Greene Hancock Harri son Lamar Mari on Pearl Ri ver Perry Stone	41, 9 10, 3 1 1, 1 2, 4, 5 2, 0 13, 3

Table XIII-B.

Health Department Home Health Agency Visits by Agency by County During Calendar Year 1999

Home Health Agency	County	Tota Vi si t
Total		120, 3
Coastal Plains Home Health Region A	George Hancock Harri son Jackson Pearl Ri ver	8, 2 2 4, 4 3, 5
East Central Home Health Region A	Leake Rankin Scott Simpson Smith	5, 0 2 3, 6 1, 0
East Central Home Health Region B	Jasper Neshoba Newton	2, 1 3 2 1, 5
East Central Home Health Region C	Choctaw Jasper Kemper Lauderdal e Neshoba Newton	5, 8 7 4 2 2, 6 2 1, 3
Metro Home Health Agency	CI ai borne Copi ah Hi nds Madi son Ranki n Warren	1, 1 1, 0
Northeast Home Health Region B	Al corn I tawamba Lee Prentiss Ti ppah Ti shomi ngo	17, 1 2, 6 1, 0 2 3, 8 2, 6 6, 6

### Health Department Home Health Agency Visits by Agency by County During Calendar Year 1999

Home Health Agency	County	Tota Vi si t
Northeast Home Health Region C	Benton Lafayette Marshall Pontotoc Uni on	9, 6 9 5 1, 0 6, 6
Northwest Home Health Region A	Desoto Tate Tuni ca	6, 6 2, 7 3, 2 7
Northwest Home Health Region B	Coahoma Panola Quitman	12, 3 12, 0 2
Northwest Home Health Region C	Grenada Leflore Montgomery Tallahatchie Yalobusha	4, 0 5 1 2, 2 1, 1
Southeast Home Health Region C	Greene Perry	6, 5 5, 7 7
Southwest Home Health Region A	Adams Amite Franklin Jefferson Wilkinson	9, 9 2, 3 5 9 1 6, 1
Southwest Home Health Region C	Ami te Franklin Lawrence Lincoln Pike Walthall	10, 8 2, 3 1, 1 6, 9 2

## Table XIII-B. Continued Health Department Home Health Agency Visits by Agency by County During Calendar Year 1999

Home Health Agency	County	Vi si t
Tombigbee Home Health Region B	Cal houn Chi ckasaw Cl ay Monroe Webster	11, 4 1, 7 3, 6 3, 6 1, 0 1, 3
Tombigbee Home Health Region C	Choctaw Lowndes Noxubee Oktibbeha Winston	9, 3 3, 8 3, 2 1, 9 1

Table XIII-C.

Free-standing Home Health Agency Visits by Agency by County During Calendar Year 1999

Home Health Agency	County	Tota Vi si t
Total		2, 267, 0
Alliance Home Care	Benton Desoto Marshall Tate Tunica	10, 1 4 7, 8 5 1, 0
Continue Care Home Health Care, Inc.	Hol mes Humphreys I ssaquena Sharkey Sunfl ower Washi ngton Yazoo	93, 2 1 9, 2 2, 3 4, 5 15, 5 61, 4
Continue Care Home Health Care II, Inc.	Bolivar Coahoma Grenada Leflore Quitman Sunflower Tallahatchie	143, 2 43, 2 27, 1 24, 7 22, 2 6, 6 9, 5 9, 6
Delta Community Home Health	Bolivar Coahoma Leflore Quitman Sunflower Tallahatchie Washington	48, 3 26, 7 9, 8 1 3 4, 4
Gentiva Health Services	CI ai borne Hi nds Madi son Ranki n Warren	22, 4 4 1, 1 2 20, 5

Home Health Agency	County	Tota Vi si t
Gilbert's Home Health Calhoun City	Cal houn Carrol I Chi ckasaw Grenada Lafayette Lee Montgomery Pontotoc Uni on Webster Yal obusha	48, 0 34, 3 7 4, 6 3 7 2, 5 3 2
Gilbert's Home Health of Columbus	Chi ckasaw Choctaw Cl ay Kemper Lowndes Monroe Noxubee Okti bbeha Webster Wi nston	127, 1 4, 0 7, 6 8, 9 6 39, 9 44, 4 10, 1 5, 9 3, 1 2, 3
Gilbert's Home Health Tupelo	Al corn Benton Cal houn Chi ckasaw Cl ay I tawamba Lafayette Lee Marshal I Monroe Pontotoc Prenti ss Ti ppah Ti shomi ngo Uni on	160, 1 13, 3 6, 3 2, 3 4, 8 2, 5 3, 1 20, 8 4, 0 30, 5 30, 5 30, 4 9, 9 20, 2

Home Health Agency	County	Tota Vi si t
Haworth Home Health Agency, Inc.	Cl ai borne Copi ah Hi nds I ssaquena Jefferson Sharkey Warren Yazoo	107, 5 15, 6 5, 8 12, 1 9 11, 8 8, 5 33, 1
Home Heal th Care Systems	Covington Forrest George Greene Jasper Jeff Davis Jones Lamar Mari on Pearl River Perry Smi th Stone Wal thall	65, 7 7, 0 2 4 5, 0 4, 6 3, 8 26, 4 13, 7 1 2, 9
Kare-In-Home Health	George Hancock Harri son Jackson Stone	71, 4 8 1, 3 16, 2 52, 8
Medgar Evers Home Health Agency	Adams Ami te Clai borne Copi ah Franklin Jefferson Lincoln Wilkinson	30, 4 12, 9 1, 6 1 5, 6 9, 4

Home Health Agency	County	Tota Vi si t
Medshares Home Care of Southwest Tenn.	Benton Desoto Marshall Panola Tate Tunica	85, 9 3, 5 28, 9 32, 4 4, 3 13, 7 3, 0
Mid-Delta Home Health Agency	Bolivar Carroll Holmes Humphreys Issaquena Leflore Madison Sharkey Sunflower Washington Yazoo	125, 6 5, 5 9 31, 6 14, 9 12, 0 4, 4 3, 4 12, 4 3, 9 36, 2
Mid Delta Home Health of Charleston	Cal houn Coahoma Grenada Lafayette Montgomery Panol a Qui tman Tal I ahatchi e Tate Tuni ca Yal obusha	46, 1 19, 2 1, 0 1, 0 1, 2 6, 9 2, 7 8, 5 2, 8
Quality Home Health Care of the Gulf Coast	George Hancock Harri son Jackson Pearl Ri ver Stone	206, 6 11, 7 39, 7 64, 6 52, 8 28, 9

Home Health Agency	County	Tota Vi si t
Saad Home Nursing Service of Mississippi	George Hancock Harri son Jackson Pearl Ri ver Perry Stone	43, 8 3, 6 8 22, 5 16, 4
Serve-U Home Health Jackson	Hinds Madison Simpson Unaccounted for	15, 6 12, 0 2, 6 8
Serve-U Home Health Natchez	Adams Claiborne Jefferson	1
Sta-Home Health Carthage	Attal a Jasper Lauderdal e Leake Madi son Neshoba Newton Ranki n Scott Si mpson Smi th Wi nston	268, 0 45, 2 5 11, 2 76, 3 3, 1 24, 7 8, 2 3, 6 55, 6

Home Health Agency	County	Tota Vi si t
Sta-Home Heal th Greenwood	Attala Bolivar Carroll Grenada Holmes Humphreys Leflore Montgomery Sunflower Tallahatchie Washington Yalobusha	166, 4 2, 2 3, 1 17, 3 34, 4 2 14, 9 24, 2 26, 4 16, 3 2, 9 1, 5 22, 4
Sta-Home Heal th Jackson	Cl ai borne Copi ah Hi nds Hol mes Leake Madi son Ranki n Scott Si mpson Warren Yazoo	218, 8 73, 9 63, 1 1, 2 31, 2 27, 7 2, 6 1, 0 2, 1 14, 9
Unicare Home Health of Mississippi, Inc.	George Hancock Harri son Jackson Stone	88, 4 16, 2 38, 8 33, 3
Van Winkle Home Health Agency, Inc.	Copi ah Franklin Hinds Jeff Davis Lawrence Lincoln Pike Rankin	73, 1 12, 3 3 15, 1 3 6, 9 36, 0

Table XIV-A.

Hospital-based Home Health Agency Patient Visits
During Calendar Year 1999 by Type of Services

Type of Services	Number	Percent
Total Visits	1, 717, 848	100. 00
Skilled Nursing Services Home Health Aide Services Social Services Physical Therapy Services Speech, Audio Services Occupational Therapy Services Nutrition Services Respiratory Therapy Services	727, 173 808, 846 10, 580 132, 096 21, 127 17, 410 613 3	42. 33 47. 08 0. 62 7. 69 1. 23 1. 01 0. 04 0. 00

Table XIV-B.

Health Department Home Health Agency Patient Visits During Calendar Year 1999 by Type of Services

Type of Services	Number	Percent
Total Visits	120, 377	100. 00
Skilled Nursing Services Home Health Aide Services Social Services Physical Therapy Services Speech, Audio Services Occupational Therapy Services Nutrition Services Respiratory Therapy Services	35, 577 80, 499 254 3, 355 498 194 0	29. 55 66. 87 0. 21 2. 79 0. 41 0. 16 0. 00 0. 00

Table XIV-C.

Free-standing Home Health Agency Patient Visits
During Calendar Year 1999 by Type of Services

Type of Servi ces	Number	Percent
Total Visits	2, 267, 057	100. 00
Skilled Nursing Services Home Health Aide Services Social Services Physical Therapy Services Speech, Audio Services Occupational Therapy Services Nutrition Services Respiratory Therapy Services	918, 808 1, 147, 190 19, 812 139, 588 18, 984 22, 474 201 0	40. 53 50. 60 0. 87 6. 16 0. 84 0. 99 0. 01 0. 00

Table XIV-D.

Total Health Agency Patient Visits
During Calendar Year 1999 by Type of Services

Type of Services	Number	Percent
Total Visits	4, 105, 282 	100.00
Skilled Nursing Services Home Health Aide Services Social Services Physical Therapy Services Speech, Audio Services Occupational Therapy Services Nutrition Services Respiratory Therapy Services	1, 681, 558 2, 036, 535 30, 646 275, 039 40, 609 40, 078 814 3	40. 96 49. 61 0. 75 6. 70 0. 99 0. 98 0. 02 0. 00

Table XV-A

Hospital-based Home Health Agency Visits by County of Residence and Type of Service Provided for the Year Ending December 31, 1999

			Home				Occupa-	
		Skilled	Heal th		Physi cal	Speech	tional	
		Nursi ng	Ai de	Soci al	Therapy	Audi o	Therapy	Nutrition
County	Total	Servi ces	Servi ces	Servi ces	Servi ces			Servi ces
Total	1, 717, 848	727, 173	808, 846	10, 580	132, 096	21, 127	17, 410	613
10 tai	1,717,010	7277170	000,010	.0,000	102/070	2., .2,	177 110	0.10
Adams	29, 907	11, 552	16, 522	263	1, 570	0	0	0
Al corn	27, 113	10, 579	14, 224	129	1, 520	269	392	0
Ami te	11, 729	3, 392	7, 842	57	438	0	0	Ö
Attala	204	78	108	1	17	Ö	Ö	Ö
Benton	1, 649	841	738	3	39	17	11	0
Bolivar	1, 754	815	715	2	194	27	0	1
Cal houn	3, 311	1, 466	1, 616	19	160	34	16	Ö
			1, 010				38	
Carroll	326	127		4	46	0		0
Chi ckasaw	24, 746	10, 294	12, 944	156	917	262	173	0
Choctaw	11, 219	4, 213	6, 203	87	468	199	49	0
Cl ai borne	4, 629	2, 463	1, 447	50	488	89	92	0
Clarke	29, 951	12, 595	15, 612	111	1, 366	101	159	7
CI ay	11, 019	5, 317	4, 722	130	538	207	105	0
Copi ah	17, 779	8, 585	6, 914	72	1, 699	287	222	0
Covi ngton	21, 847	7, 988	10, 992	41	2, 296	441	39	47
Desoto	17, 974	8, 452	6, 455	80	2, 234	264	489	0
Forrest	60, 793	26, 523	26, 146	284	6, 957	283	513	87
Franklin	3, 907	1, 259	2, 573	14	61	0	Ο	0
George	11, 862	3, 222	8, 188	21	395	35	Ο	1
Greene	9, 250	3, 012	5, 677	16	416	54	73	2
Grenada	14, 178	6, 545	5, 412	196	1, 624	273	128	0
Hancock	13, 081	5, 194	6, 308	220	1, 105	179	75	0
Harri son	75, 499	32, 526	32, 834	1, 320	6, 807	932	1, 080	0
Hi nds	121, 531	51, 058	49, 349	838	14, 855	2, 469	2, 962	0
Hol mes	1, 180	436	278	7	216	113	130	0
Issaquena	469	323	120	0	21	0	5	0
Itawamba	46, 648	19, 567	23, 696	244	2, 089	667	385	Ō
Jackson	30, 845	10, 437	17, 128	139	2, 850	87	204	Ö
Jasper	25, 885	12, 158	11, 890	60	1, 335	197	236	9
Jefferson	3, 332	1, 178	2, 042	12	100	0	0	Ó
Jeff Davis	17, 690	6, 613	9, 028	48	1, 781	119	86	15
Jones	85, 673	32, 772	43, 778	216	6, 819	1, 293	750	45
	12, 698	5, 656	6, 174	48	606	1, 293	152	19
Kemper								
Lafayette	16, 461	6, 855	7, 188	93	2, 053	156	116	0
Lamar	28, 369	11, 883	12, 621	186	3, 133	265	256	25
Lauderdal e	65, 899	30, 375	29, 409	432	4, 259	611	726	87
Lawrence	20, 178	7, 824	11, 432	17	683	75	144	3

Table XV-A Continued

Hospital-based Home Health Agency Visits by County of Residence and Type of Service Provided for the Year Ending December 31, 1999

			Home				Occupa-	
		Skilled	Heal th		Physi cal	Speech	ti onal	
		Nursi ng	Ai de	Soci al	Therapy	Audi o	Therapy	Nutri ti on
County	Total	Servi ces	Servi ces	Servi ces	Servi ces	Servi ces	Servi ces	Servi ces
Leake	8, 553	4, 486	3, 427	63	421	126	30	0
Lee	77, 169	33, 874	37, 072	322	4, 321	865	715	0
Lefl ore	2	2	0	0	0	0	0	0
Li ncol n	25, 421	10, 103	14, 753	79	485	0	1	0
Madi son	24, 415	11, 554	8, 669	326	2, 935	420	511	0
Mari on	31, 851	11, 402	16, 321	56	3, 733	169	151	19
Marshall	8, 269	3, 753	3, 787	25	567	102	35	0
Monroe	18, 956	8, 316	9, 106	204	842	323	165	0
Montgomery	1, 994	1, 056	773	37	109	17	2	0
Neshoba	42, 804	24, 539	15, 285	263	2, 276	89	232	120
Newton	48, 794	22, 182	23, 859	215	2, 159	98	224	57
Noxubee	1, 304	495	770	12	27	0	0	0
Okti bbeha	17, 338	6, 510	9, 587	134	723	307	77	Ō
Panol a	11, 194	4, 422	4, 830	45	1, 591	176	130	0
Pearl River	34, 611	13, 864	14, 922	170	4, 680	523	433	19
Perry	17, 485	7, 025	9, 315	33	948	57	105	2
Pi ke	14, 556	5, 274	7, 839	79	1, 364	0	0	0
Pontotoc	35, 018	14, 452	18, 231	238	1, 431	403	263	0
Prenti ss	26, 410	11, 473	12, 739	162	1, 401	371	264	0
Qui tman	396	307	12, 739	0	58	12	0	0
Ranki n	52, 608	24, 408	21, 241	318	4, 945	906	790	0
Scott	13, 019	5, 515	5, 894	98	1, 039	208	261	4
Sharkey	253	148	22	0	83	0	0	0
9	32, 192	12, 602	16, 070	404	2, 457	416	243	0
Simpson Smith	18, 007	7, 686	8, 987	100	2, 43 <i>7</i> 1, 040	37	143	14
	16, 429	7, 000 5, 947	9, 551	54	800	31	35	11
Stone					374			
Sunflower	6, 331	3, 033	2, 878 722	19		0 E1	26 23	1
Tallahatchie	2, 231	1, 111		20	304	51		0
Tate	4, 790	2, 327	1, 580	15	608	147	113	0
Ti ppah	28, 006	11, 726	14, 209	164	1, 283	387	237	0
Ti shomi ngo	14, 501	5, 944	7, 593	51	681	123	109	0
Uni on	23, 026	9, 813	11, 298	163	1, 134	430	188	0
Wal thall	43, 044	18, 330	19, 409	197	2, 630	2, 176	297	5
Warren	22, 071	10, 662	5, 830	373	3, 655	676	875	0
Washi ngton	33, 528	16, 031	11, 385	152	4, 973	570	405	12
Wayne	32, 301	12, 299	18, 590	61	1, 105	92	153	1
Webster	22, 635	8, 425	12, 606	173	935	397	99	0
Winston	136	85	47	4	0	0	0	0
Yal obusha	4, 174	1, 967	1, 503	32	505	104	63	0
Yazoo	21, 441	9, 852	9, 691	103	1, 319	270	206	0

Table XV-B

Health Department Home Health Agency Visits by County of Residence and Type of Service Provided for the Year Ending December 31, 1999

Nursing   Skilled   Health   Social   Speech   Services   Servic									
County         Nursing Total         Ai de Services         Soci al Services         Therapy Services         Aiudi o Services         Therapy Services         Nutrition           Total         120, 377         35, 577         80, 499         23         3,574         501         203         0           Adams         2, 303         679         1, 402         0         222         0         0         0           Amit e         2, 630         551         2, 020         0         577         0         2         0           Benton         927         238         664         0         25         0         0         0           Cal houn         1, 784         545         1, 239         0									
Total 120, 377 35, 577 80, 499 23 3, 574 501 203 0  Adams 2, 303 679 1, 402 0 222 0 0 0  Ali corn 2, 630 551 2, 006 1, 549 0 276 12 9 0  Benton 927 238 664 0 25 0 0 0 0  Cal houn 1, 784 545 1, 239 0 0 0 0 0 0 0  Chickasaw 3, 647 1, 140 2, 507 0 0 0 0 0 0  Clai borne 5 5 5 0 0 0 0 0 0 0  Clai borne 5 5 5 0 0 0 0 0 0 0  Clai borne 5 5 5 0 0 0 0 0 0 0 0  Coshoma 20 177 0 33 0 0 0 0 0 0 0 0  Coshoma 20 177 0 33 0 0 0 0 0 0 0 0  Coshoma 20 177 0 33 0 0 0 0 0 0 0  Coshoma 20 177 0 30 0 0 0 0 0 0 0  Coshoma 20 177 0 0 0 0 0 0 0 0  Coshoma 20 177 0 0 0 0 0 0 0 0  Coshoma 20 177 0 0 0 0 0 0 0 0  Coshoma 20 177 0 0 0 0 0 0 0 0  Coshoma 20 177 0 0 0 0 0 0 0 0  Coshoma 20 177 0 0 0 0 0 0 0 0  Coshoma 20 177 0 0 0 0 0 0 0 0  Coshoma 20 177 0 0 0 0 0 0 0 0 0  Coshoma 20 177 0 0 0 0 0 0 0 0 0  Coshoma 20 177 0 0 0 0 0 0 0 0 0  Coshoma 20 177 0 0 0 0 0 0 0 0 0  Coshoma 20 177 0 0 0 0 0 0 0 0 0  Coshoma 20 177 0 0 0 0 0 0 0 0 0 0  Coshoma 20 177 0 0 0 0 0 0 0 0 0 0  Coshoma 20 177 0 0 0 0 0 0 0 0 0 0 0  Coshoma 20 177 0 0 0 0 0 0 0 0 0 0 0  Coshoma 20 177 0 0 0 0 0 0 0 0 0 0 0 0  Coshoma 20 177 0 0 0 0 0 0 0 0 0 0 0 0  Coshoma 20 177 0 0 0 0 0 0 0 0 0 0 0 0 0 0 0 0 0									
Total 120, 377 35, 577 80, 499 23 3, 574 501 203 0  Adams 2, 303 679 1, 402 0 222 0 0 0 0  Al corn 2, 630 551 2, 020 0 57 0 2 0  Benton 927 238 664 0 25 0 0 0 0  Cal houn 1, 784 545 1, 239 0 0 0 0 0 0  Choctaw 830 238 578 0 14 0 0 0 0  Choctaw 830 238 578 0 14 0 0 0 0  Clai borne 5 5 0 0 0 0 0 0  Clai borne 5 5 0 0 0 0 0 0 0  Clay 3, 653 778 2, 874 1 0 0 0 0 0 0  Copiah 47 31 16 0 0 0 0 0 0  Desoto 2, 749 892 1, 713 2 108 0 34 0  Frankli 1 1,014 250 743 0 20 1 0 0 0 0  Greene 5, 745 1, 794 3, 796 0 150 0 0 0 0  Greene 5, 745 1, 794 3, 796 0 150 0 0 0  Harri son 4, 414 1,050 3, 142 0 222 0 0 0  Harri son 4, 414 1,050 3, 142 0 222 0 0  Harri son 4, 414 1,050 3, 142 0 222 0 0  Harri son 1,065 187 849 0 29 0 0  Jasper 789 189 600 0 0 0 0  Jasper 789 189 600 0 0 0 0  Lafayette 540 82 458 0 0 0 0 0 0  Lafayette 540 82 458 0 0 0 0 0 0  Lafayette 540 82 458 0 0 0 0 0 0  Lafayette 540 82 458 0 0 0 0 0 0  Lafayette 540 82 458 0 0 0 0 0 0  Lafayette 540 82 458 0 0 0 0 0 0  Lafayette 540 82 458 0 0 0 0 0 0 0  Lafayette 540 82 458 0 0 0 0 0 0 0  Lafayette 540 82 458 0 0 0 0 0 0 0  Lafayette 540 82 458 0 0 0 0 0 0 0 0  Lafayette 540 82 458 0 0 0 0 0 0 0 0  Lafayette 540 82 458 0 0 0 0 0 0 0 0  Lafayette 540 82 458 0 0 0 0 0 0 0 0  Lafayette 540 82 458 0 0 0 0 0 0 0 0  Lafayette 540 82 458 0 0 0 0 0 0 0 0  Lafayette 540 82 458 0 0 0 0 0 0 0 0  Lafayette 540 82 458 0 0 0 0 0 0 0 0  Lafayette 540 82 458 0 0 0 0 0 0 0 0  Lafayette 540 82 458 0 0 0 0 0 0 0 0  Lafayette 540 82 458 0 0 0 0 0 0 0 0  Lafayette 540 82 458 0 0 0 0 0 0 0 0  Lafayette 540 82 458 0 0 0 0 0 0 0 0  Lafayette 540 82 458 0 0 0 0 0 0 0 0 0  Lafayette 540 82 458 0 0 0 0 0 0 0 0 0  Lafayette 540 82 458 0 0 0 0 0 0 0 0 0  Lafayette 540 82 5595 2 159 0 0 0 0 0  Marshall 580 60 514 0 6 6 0 0 0 0 0 0 0  Marshall 580 60 514 0 6 6 0 0 0 0 0 0 0 0 0 0 0 0 0 0 0 0									
Adams 2, 303 679 1, 402 0 222 0 0 0 0 Al corn 2, 630 551 2, 020 0 57 0 2 0 0 2 0 Amil te 2, 852 1, 006 1, 549 0 276 12 9 0 8enton 927 238 664 0 25 0 0 0 0 0 0 Cal houn 1, 784 545 1, 239 0 0 0 0 0 0 0 0 Chi ckasaw 3, 647 1, 140 2, 507 0 0 0 0 0 0 0 0 Chi ckasaw 3, 647 1, 140 2, 507 0 0 0 0 0 0 0 0 0 0 0 0 0 0 0 0 0 0	County	Total	Servi ces	Servi ces	Servi ces				
Adams 2, 303 679 1, 402 0 222 0 0 0 0 Al corn 2, 630 551 2, 020 0 57 0 2 0 0 2 0 Amil te 2, 852 1, 006 1, 549 0 276 12 9 0 8enton 927 238 664 0 25 0 0 0 0 0 0 Cal houn 1, 784 545 1, 239 0 0 0 0 0 0 0 0 Chi ckasaw 3, 647 1, 140 2, 507 0 0 0 0 0 0 0 0 Chi ckasaw 3, 647 1, 140 2, 507 0 0 0 0 0 0 0 0 0 0 0 0 0 0 0 0 0 0									
Adams 2, 303 679 1, 402 0 222 0 0 0 0 Al corn 2, 630 551 2, 020 0 57 0 2 0 0 2 0 Amil te 2, 852 1, 006 1, 549 0 276 12 9 0 8enton 927 238 664 0 25 0 0 0 0 0 0 Cal houn 1, 784 545 1, 239 0 0 0 0 0 0 0 0 Chi ckasaw 3, 647 1, 140 2, 507 0 0 0 0 0 0 0 0 Chi ckasaw 3, 647 1, 140 2, 507 0 0 0 0 0 0 0 0 0 0 0 0 0 0 0 0 0 0	<b>-</b>	100 077	05 577	00 400		0 574	<b>504</b>	000	
Al corn	Iotal	120, 377	35, 5//	80, 499	23	3, 5/4	501	203	O
Al corn	Adomo	2 202	470	1 400	0	222	0	0	0
Ami te         2,852         1,006         1,549         0         276         12         9         0           Bention         927         238         664         0         25         0         0         0           Cal houn         1,784         545         1,239         0         0         0         0         0           Chi ckasaw         3,647         1,140         2,507         0         0         0         0         0           Choctaw         830         238         578         0         14         0         0         0           Clay         3,653         778         2,874         1         0         0         0         0           Coahoma         20         17         0         3         0         0         0         0           Copiah         47         31         16         0							_		
Benton         927         238         664         0         25         0         0         0           Cal houn         1,784         545         1,239         0         0         0         0         0           Chickasw         3,647         1,140         2,507         0         0         0         0         0           Choctaw         830         238         578         0         14         0         0         0           Clay         3,653         778         2,874         1         0         0         0         0           Coahoma         20         17         0         3         0 </td <td></td> <td></td> <td></td> <td></td> <td>_</td> <td></td> <td>•</td> <td></td> <td>-</td>					_		•		-
Cal houn         1,784         545         1,239         0         0         0         0         0           Chi ckasaw         3,647         1,140         2,507         0         0         0         0         0           Choctaw         830         238         578         0         14         0         0         0           Cl ai borne         5         5         5         0         0         0         0         0           Cl ai borne         5         5         0         0         0         0         0         0           Coahoma         20         17         0         3         0					_			•	
Chi ckasaw         3, 647         1, 140         2, 507         0         0         0         0         0           Choctaw         830         238         578         0         14         0         0         0           Cl aly         3, 653         778         2, 874         1         0         0         0         0           Coahoma         20         17         0         3         0         0         0         0           Copiah         47         31         16         0         0         0         0         0           Desoto         2, 749         892         1, 713         2         108         0         34         0           Frankl in         1, 014         250         743         0         20         1         0         0           George         18         18         0					_		_	_	-
Choctaw         830         238         578         0         14         0         0           Cl al borne         5         5         0         0         0         0         0           Coahoma         20         17         0         3         0         0         0           Copi ah         47         31         16         0         0         0         0           Desoto         2,749         892         1,713         2         108         0         34         0           Frankl in         1,014         250         743         0         20         1         0         0           George         18         18         0         0         0         0         0         0           Greenee         5,745         1,794         3,796         0         150         0         5         0           Greenee         5,745         1,794         3,796         0         150         0         5         0           Greenee         5,745         1,794         3,796         0         150         0         0         0           Hancock         241         176					0		0	O	0
Clai borne         5         5         0					0	0	0	Ο	0
Clay         3,653         778         2,874         1         0         0         0         0           Coahoma         20         17         0         3         0         0         0         0           Copiah         47         31         16         0         0         0         0         0           Desoto         2,749         892         1,713         2         108         0         34         0           Frankl in         1,014         250         743         0         20         1         0         0           George         18         18         0         0         0         0         0         0           Greene         5,745         1,794         3,796         0         150         0         5         0           Greened         5,745         1,794         3,796         0         150         0         5         0           Greened         5,745         1,794         3,796         0         110         0         0         0           Harrison         4,14         1,050         3,142         0         222         0         0         0	Choctaw	830	238	578	0	14	0	0	0
Coahoma         20         17         0         3         0         0         0         0           Copi ah         47         31         16         0         0         0         0         0           Desoto         2,749         892         1,713         2         108         0         34         0           Franklin         1,014         250         743         0         20         1         0         0           George         18         18         0         0         0         0         0         0           Grenada         533         251         282         0         0         0         0         0           Hancock         241         176         54         0         11         0 </td <td>CI ai borne</td> <td>5</td> <td>5</td> <td>0</td> <td>0</td> <td>0</td> <td>0</td> <td>0</td> <td>0</td>	CI ai borne	5	5	0	0	0	0	0	0
Coahoma         20         17         0         3         0         0         0         0           Copi ah         47         31         16         0         0         0         0         0           Desoto         2,749         892         1,713         2         108         0         34         0           Franklin         1,014         250         743         0         20         1         0         0           George         18         18         0         0         0         0         0         0           Grenada         533         251         282         0         0         0         0         0           Hancock         241         176         54         0         11         0 </td <td>Clay</td> <td>3, 653</td> <td>778</td> <td>2,874</td> <td>1</td> <td>0</td> <td>0</td> <td>0</td> <td>0</td>	Clay	3, 653	778	2,874	1	0	0	0	0
Copi ah         47         31         16         0         0         0         0         0           Desoto         2,749         892         1,713         2         108         0         34         0           Franklin         1,014         250         743         0         20         1         0         0           George         18         18         0         0         0         0         0         0           Greene         5,745         1,794         3,796         0         150         0         5         0           Greenada         533         251         282         0         0         0         0         0         0           Hancock         241         176         54         0         11         0					3	0	0	0	0
Desoto         2,749         892         1,713         2         108         0         34         0           Franklin         1,014         250         743         0         20         1         0         0           George         18         18         0         0         0         0         0         0           Greene         5,745         1,794         3,796         0         150         0         5         0           Grenada         533         251         282         0         0         0         0         0           Hancock         241         176         54         0         11         0         0         0           Harrison         4,414         1,050         3,142         0         222         0         0         0           Hinds         1,008         569         396         0         25         0         18         0           I tawamba         1,065         187         849         0         29         0         0         0           Jasper         789         189         600         0         0         0         0         0 <td></td> <td></td> <td></td> <td></td> <td></td> <td>0</td> <td>0</td> <td>0</td> <td>0</td>						0	0	0	0
Franklin         1,014         250         743         0         20         1         0         0           George         18         18         0         0         0         0         0         0           Greenee         5,745         1,794         3,796         0         150         0         5         0           Grenada         533         251         282         0         0         0         0         0           Hancock         241         176         54         0         11         0         0         0           Harrison         4,414         1,050         3,142         0         222         0         0         0           Hinds         1,008         569         396         0         25         0         18         0           I tawamba         1,065         187         849         0         29         0         0         0           Jackson         3,536         666         2,867         0         3         0         0         0           Jasper         789         189         600         0         0         0         0         0 <td>•</td> <td></td> <td></td> <td></td> <td></td> <td>_</td> <td>· ·</td> <td>-</td> <td>-</td>	•					_	· ·	-	-
George         18         18         0         0         0         0         0         0           Greenee         5,745         1,794         3,796         0         150         0         5         0           Grenada         533         251         282         0         0         0         0         0           Hancock         241         176         54         0         11         0         0         0           Harri son         4, 414         1,050         3,142         0         222         0         0         0           Hinds         1,008         569         396         0         25         0         18         0           Harri son         4,414         1,050         3,142         0         222         0         0         0           Hinds         1,008         569         396         0         25         0         18         0           Jackson         3,536         666         2,867         0         3         0         0         0           Jackson         3,536         666         2,867         0         0         0         0         0 <td></td> <td></td> <td></td> <td></td> <td></td> <td></td> <td>1</td> <td></td> <td></td>							1		
Greene         5, 745         1,794         3,796         0         150         0         5         0           Grenada         533         251         282         0         0         0         0         0           Hancock         241         176         54         0         11         0         0         0           Harri son         4, 414         1,050         3,142         0         222         0         0         0           Hinds         1,008         569         396         0         25         0         18         0           I tawamba         1,065         187         849         0         29         0         0         0           Jackson         3,536         666         2,867         0         3         0         0         0           Jackson         3,536         666         2,867         0         3         0         0         0           Jackson         3,536         666         2,867         0         3         0         0         0           Jefferson         123         47         76         0         0         0         0         0 </td <td></td> <td></td> <td></td> <td></td> <td></td> <td></td> <td></td> <td></td> <td></td>									
Grenada         533         251         282         0         0         0         0         0           Hancock         241         176         54         0         11         0         0         0           Harri son         4, 414         1,050         3,142         0         222         0         0         0           Hinds         1,008         569         396         0         25         0         18         0           I tawamba         1,065         187         849         0         29         0         0         0           Jackson         3,536         666         2,867         0         3         0         0         0           Jasper         789         189         600         0 <td< td=""><td></td><td></td><td></td><td></td><td></td><td></td><td></td><td></td><td></td></td<>									
Hancock         241         176         54         0         11         0         0         0           Harri son         4, 414         1,050         3,142         0         222         0         0         0           Hi nds         1,008         569         396         0         25         0         18         0           I tawamba         1,065         187         849         0         29         0         0         0           Jackson         3,536         666         2,867         0         3         0         0         0           Jasper         789         189         600         0         0         0         0         0           Jefferson         123         47         76         0 <t< td=""><td></td><td></td><td></td><td></td><td></td><td></td><td></td><td></td><td></td></t<>									
Harri son         4,414         1,050         3,142         0         222         0         0         0           Hinds         1,008         569         396         0         25         0         18         0           I tawamba         1,065         187         849         0         29         0         0         0           Jackson         3,536         666         2,867         0         3         0         0         0           Jasper         789         189         600         0         0         0         0         0           Jefferson         123         47         76         0									
Hinds									
I tawamba         1,065         187         849         0         29         0         0         0           Jackson         3,536         666         2,867         0         3         0         0         0           Jasper         789         189         600         0         0         0         0         0           Jefferson         123         47         76         0         0         0         0         0           Kemper         221         105         116         0         0         0         0         0           Lafayette         540         82         458         0         0         0         0         0         0           Lauderdal e         2,688         1,099         1,454         1         119         15         0 <td< td=""><td></td><td></td><td></td><td></td><td></td><td></td><td></td><td></td><td></td></td<>									
Jackson         3,536         666         2,867         0         3         0         0         0           Jasper         789         189         600         0         0         0         0         0           Jefferson         123         47         76         0         0         0         0         0           Kemper         221         105         116         0         0         0         0         0           Lafayette         540         82         458         0         0         0         0         0           Lauderdal e         2,688         1,099         1,454         1         119         15         0         0           Lawrence         22         22         0         0         0         0         0         0           Leake         270         47         223         0         0         0         0         0           Lee         299         60         233         0         6         0         0         0           Lincol n         1,194         262         876         0         56         0         0         0							0	18	0
Jasper         789         189         600         0         0         0         0         0           Jefferson         123         47         76         0         0         0         0         0           Kemper         221         105         116         0         0         0         0         0           Lafayette         540         82         458         0         0         0         0         0           Lauderdal e         2,688         1,099         1,454         1         119         15         0         0           Lawrence         22         22         20         0         0         0         0         0           Leake         270         47         223         0         0         0         0         0           Lee         299         60         233         0         6         0         0         0           Lefl ore         114         29         54         0         0         31         0         0           Li ncol n         1,194         262         876         0         56         0         0         0	Itawamba		187	849	0	29	0	0	0
Jefferson         123         47         76         0         0         0         0         0           Kemper         221         105         116         0         0         0         0         0           Lafayette         540         82         458         0         0         0         0         0           Lauderdal e         2,688         1,099         1,454         1         119         15         0         0           Lawrence         22         22         20         0         0         0         0         0           Leake         270         47         223         0         0         0         0         0           Lee         299         60         233         0         6         0         0         0           Lefl ore         114         29         54         0         0         31         0         0           Li ncol n         1,194         262         876         0         56         0         0         0           Lowndes         3,811         1,055         2,595         2         159         0         0         0	Jackson	3, 536	666	2, 867	0	3	0	0	0
Jefferson         123         47         76         0         0         0         0         0           Kemper         221         105         116         0         0         0         0         0           Lafayette         540         82         458         0         0         0         0         0           Lauderdal e         2, 688         1, 099         1, 454         1         119         15         0         0           Lawrence         22         22         20         0         0         0         0         0           Leake         270         47         223         0         0         0         0         0           Lee         299         60         233         0         6         0         0         0           Lefl ore         114         29         54         0         0         31         0         0           Li ncol n         1, 194         262         876         0         56         0         0         0           Lowndes         3, 811         1, 055         2, 595         2         159         0         0         0	Jasper	789	189	600	0	0	0	Ο	0
Kemper         221         105         116         0         0         0         0         0           Lafayette         540         82         458         0         0         0         0         0           Lauderdal e         2,688         1,099         1,454         1         119         15         0         0           Lawrence         22         22         0         0         0         0         0         0           Leake         270         47         223         0         0         0         0         0           Lee         299         60         233         0         6         0         0         0           Lefl ore         114         29         54         0         0         31         0         0           Li ncol n         1,194         262         876         0         56         0         0         0           Lowndes         3,811         1,055         2,595         2         159         0         0         0           Marshal I         580         60         514         0         6         0         0         0		123	47	76	0	0	0	0	0
Lafayette       540       82       458       0       0       0       0       0         Lauderdal e       2,688       1,099       1,454       1       119       15       0       0         Lawrence       22       22       20       0       0       0       0       0       0         Leake       270       47       223       0       0       0       0       0         Lee       299       60       233       0       6       0       0       0         Lefl ore       114       29       54       0       0       31       0       0         Li ncol n       1, 194       262       876       0       56       0       0       0         Lowndes       3, 811       1, 055       2, 595       2       159       0       0       0         Madi son       51       33       16       0       2       0       0       0         Monroe       1, 056       230       825       1       0       0       0       0         Montgomery       61       29       32       0       0       0       0			105	116	0	0	0	0	0
Lauderdal e       2,688       1,099       1,454       1       119       15       0       0         Lawrence       22       22       0       0       0       0       0       0         Leake       270       47       223       0       0       0       0       0         Lee       299       60       233       0       6       0       0       0         Lefl ore       114       29       54       0       0       31       0       0         Li ncol n       1, 194       262       876       0       56       0       0       0         Lowndes       3, 811       1, 055       2, 595       2       159       0       0       0         Madi son       51       33       16       0       2       0       0       0         Marshal I       580       60       514       0       6       0       0       0         Monroe       1,056       230       825       1       0       0       0       0         Montgomery       61       29       32       0       0       0       0       0	•				0		0	0	
Lawrence         22         22         22         0         0         0         0         0         0           Leake         270         47         223         0         0         0         0         0           Lee         299         60         233         0         6         0         0         0           Left ore         114         29         54         0         0         31         0         0           Li ncol n         1, 194         262         876         0         56         0         0         0           Lowndes         3, 811         1, 055         2, 595         2         159         0         0         0           Madi son         51         33         16         0         2         0         0         0           Marshal I         580         60         514         0         6         0         0         0           Monroe         1, 056         230         825         1         0         0         0         0           Montgomery         61         29         32         0         0         0         0         0 <td></td> <td></td> <td></td> <td></td> <td>1</td> <td>_</td> <td>•</td> <td>_</td> <td></td>					1	_	•	_	
Leake       270       47       223       0       0       0       0       0         Lee       299       60       233       0       6       0       0       0         Left ore       114       29       54       0       0       31       0       0         Li ncol n       1, 194       262       876       0       56       0       0       0         Lowndes       3, 811       1, 055       2, 595       2       159       0       0       0         Madi son       51       33       16       0       2       0       0       0         Marshal I       580       60       514       0       6       0       0       0         Monroe       1, 056       230       825       1       0       0       0       0         Montgomery       61       29       32       0       0       0       0       0					Ô			_	
Lee       299       60       233       0       6       0       0       0         Leflore       114       29       54       0       0       31       0       0         Lincol n       1, 194       262       876       0       56       0       0       0         Lowndes       3, 811       1,055       2,595       2       159       0       0       0         Madi son       51       33       16       0       2       0       0       0         Marshal I       580       60       514       0       6       0       0       0         Monroe       1,056       230       825       1       0       0       0       0         Montgomery       61       29       32       0       0       0       0       0					_		_	_	-
Leflore       114       29       54       0       0       31       0       0         Lincol n       1, 194       262       876       0       56       0       0       0         Lowndes       3, 811       1,055       2,595       2       159       0       0       0         Madi son       51       33       16       0       2       0       0       0         Marshal I       580       60       514       0       6       0       0       0         Monroe       1,056       230       825       1       0       0       0       0         Montgomery       61       29       32       0       0       0       0       0					-		-	_	
Lincoln       1,194       262       876       0       56       0       0       0         Lowndes       3,811       1,055       2,595       2       159       0       0       0         Madison       51       33       16       0       2       0       0       0         Marshall       580       60       514       0       6       0       0       0         Monroe       1,056       230       825       1       0       0       0       0         Montgomery       61       29       32       0       0       0       0       0					_		· ·	_	
Lowndes       3,811       1,055       2,595       2       159       0       0       0         Madi son       51       33       16       0       2       0       0       0         Marshal I       580       60       514       0       6       0       0       0         Monroe       1,056       230       825       1       0       0       0       0         Montgomery       61       29       32       0       0       0       0       0									
Madison         51         33         16         0         2         0         0         0           Marshall         580         60         514         0         6         0         0         0           Monroe         1,056         230         825         1         0         0         0         0           Montgomery         61         29         32         0         0         0         0         0								_	
Marshall       580       60       514       0       6       0       0       0         Monroe       1,056       230       825       1       0       0       0       0         Montgomery       61       29       32       0       0       0       0       0							_	_	
Monroe       1,056       230       825       1       0       0       0       0         Montgomery       61       29       32       0       0       0       0       0					0	2	0	0	0
Montgomery 61 29 32 0 0 0 0 0					0	6	0	Ο	0
Montgomery 61 29 32 0 0 0 0 0	Monroe	1, 056	230	825	1	0	0	0	0
	Montgomery	61	29	32	0	0	0	Ο	0
		540			0	0	21	0	0

Table XV-B Continued

Health Department Home Health Agency Visits by County of Residence and Type of Service Provided for the Year Ending December 31, 1999

		Skilled Nursing	Home Health Aide	Soci al	Physi cal Therapy	Speech Audi o	Occupa- ti onal Therapy	Nutrition
County	Total	Servi ces	Servi ces	Servi ces	Servi ces	Servi ces	Servi ces	Servi ces
Newton	2, 920	928	1, 967	0	10	15	0	0
Noxubee	3, 298	532	2, 731	0	35	0	Ο	0
Okti bbeha	1, 960	436	1, 522	0	2	0	0	0
Panol a	12, 082	4, 248	7, 136	9	455	197	37	0
Pearl River	4	4	0	0	0	0	0	0
Perry	770	295	475	0	0	0	0	0
Pi ke	6, 953	2, 405	4, 126	0	343	47	32	0
Pontotoc	1, 016	167	838	0	11	0	0	0
Prentiss	3, 878	1, 035	2, 754	0	89	0	0	0
Qui tman	224	93	113	0	18	0	0	0
Ranki n	65	35	30	0	0	0	0	0
Scott	3, 622	1, 033	2, 494	0	95	0	0	0
Si mpson	13	13	0	0	0	0	0	0
Smi th	1, 065	437	613	0	15	0	0	0
Tal I ahatchi e	2, 204	889	1, 313	0	2	0	0	0
Tate	3, 221	1, 292	1, 691	4	185	19	30	0
Ti ppah	2, 666	767	1, 821	0	78	0	0	0
Ti shomi ngo	6, 643	2, 346	4, 208	0	89	0	0	0
Tuni ca	724	157	522	0	0	45	0	0
Uni on	6, 628	1, 484	4, 997	0	114	11	22	0
Walthall	257	70	126	0	41	19	1	0
Warren	5	3	2	0	0	0	0	0
Webster	1, 342	498	844	0	0	0	0	0
Wilkinson	6, 123	1, 503	4, 144	0	469	6	1	0
Winston	197	43	154	0	0	0	0	0
Yal obusha	1, 117	256	774	0	13	62	12	0

Table XV-C

Free-standing Home Health Agency Visits by County of Residence and Type of Service Provided for the Year Ending December 31, 1999

			Home				Occupa-	
		Skilled	Heal th		Physi cal	Speech	tional	
		Nursi ng	Ai de	Soci al	Therapy	Audi o	Therapy	Nutri ti on
County	Total	Servi ces	Servi ces	Servi ces	Servi ces	Servi ces		Servi ces
Total	2, 267, 057	918, 808	1, 147, 190	19, 812	139, 588	18, 984	22, 474	201
Adams	13, 025	4, 084	8, 251	157	462	71	0	0
Al corn	13, 341	5, 169	7, 296	32	804	14	26	0
Ami te	1, 681	555	1, 088	38	0	0	0	0
Attala	47, 465	15, 776	30, 017	538	934	33	167	0
Benton	10, 249	4, 473	5, 131	87	443	56	59	0
Bol i var	78, 712	37, 766	30, 048	775	7, 578	1, 656	765	124
Cal houn	36, 707	13, 023	20, 474	304	2, 344	519	43	0
Carrol I	18, 480	7, 223	10, 473	242	436	48	58	0
Chi ckasaw	9, 612	3, 172	5, 702	27	574	91	46	0
Choctaw	7, 606	1, 572	5, 023	24	881	50	56	0
CI ai borne	16, 408	5, 142	8, 178	173	1, 709	524	682	0
Clay	9, 664	3, 329	4, 254	82	1, 773	97	129	0
Coahoma	56, 192	26, 590	23, 241	518	4, 032	878	875	58
Copi ah	18, 719	9, 454	7, 910	154	1, 119	81	1	0
Covi ngton	748	517	158	22	51	0	0	0
Desoto	36, 754	16, 761	15, 971	734	2, 291	342	655	Ö
Forrest	7, 005	3, 110	3, 141	205	501	48	0	Ö
Franklin	6, 055	2, 666	3, 316	21	52	0	0	0
George	32, 474	15, 040	15, 912	175	1, 105	177	65	0
Greene	234	76	156	2	0	0	0	0
Grenada	64, 922	29, 338	31, 030	1, 028	2, 608	139	779	0
Hancock	42, 011	23, 178	13, 532	603	3, 940	200	558	0
Harri son	142, 163	59, 105	64, 805	1, 282	12, 615	2, 217	2, 139	0
Hi nds	114, 544	50, 636	56, 672	965	5, 194	463	614	0
Holmes	95, 115	36, 923	54, 166	666	2, 553	216	591	0
Humphreys	39, 150	12, 288	24, 575	313	1, 390	239	345	0
Issaquena	3, 358	1, 240	1, 921	13	170	0	14	0
Itawamba	2, 580	855	1, 120	10	505	19	71	0
Jackson	155, 439	58, 198	76, 173	617	14, 845	1, 484	4, 122	0
Jasper	1, 035	401	570	17	31	5	11	0
Jefferson	21, 285	8, 749	11, 334	305	728	114	55	0
Jeff Davis	5, 272	2, 117	2, 812	126	198	19	0	0
Jones	4, 621	1, 562	2, 832	66	152	9	0	0
Kemper	600	296	237	4	63	0	0	0
Lafayette	4, 465	1, 866	2, 055	30	455	14	45	0
Lamar	3, 875	1, 905	1, 685	84	126	75	0	0
Lauderdal e	11, 243	5, 574	4, 963	126	521	17	42	0
Lawrence	301	185	51	10	55	0	0	0

Table XV-C Continued

Free-standing Home Health Agency Visits by County of Residence and Type of Service Provided for the Year Ending December 31, 1999

County	Total	Skilled Nursing Services	Home Health Aide Services	Soci al Servi ces	Physi cal Therapy Servi ces	Speech Audi o Servi ces	Occupa- ti onal Therapy Servi ces	Nutrition Services
Leake	77, 594	32, 532	43, 718	326	792	83	143	0
Lee	21, 577	7, 323	12, 041	55	1, 681	219	258	0
Lefl ore	58, 629	22, 930	30, 066	632	4, 210	433	358	0
Li ncol n	6, 946	3, 125	3, 291	69	381	57	23	0
Lowndes	39, 966	11, 945	19, 371	120	7, 066	750	714	0
Madi son	41, 585	19, 469	19, 824	226	1, 687	122	257	0
Mari on	26, 447	8, 122	16, 057	517	1, 731	20	0	0
Marshall	36, 968	16, 342	18, 372	921	1, 050	153	130	0
Monroe	49, 371	12, 599	29, 386	259	5, 233	640	1, 254	0
Montgomery	30, 198	11, 903	17, 136	341	752 511	41	25 13	0
Neshoba Newton	24, 779 8, 214	10, 653 3, 835	13, 436 3, 959	159 77	511 263	7 19	61	0
Noxubee	10, 183	3, 033 1, 938	3, 939 7, 142	38	1, 041	2	22	0
Okti bbeha	5, 911	1, 936	2, 863	27	1, 339	121	52	0
Panol a	11, 236	6, 591	3, 760	249	407	101	128	0
Pearl River	42, 792	15, 914	19, 555	656	4, 310	1, 175	1, 182	0
Perry	125	72	15	1	37	0	0	Ö
Pi ke	36, 026	16, 449	16, 529	520	1, 910	276	342	Ö
Pontotoc	6, 362	2, 099	3, 302	16	705	175	65	Ō
Prenti ss	30, 551	14, 515	14, 898	55	961	73	49	Ō
Qui tman	9, 747	5, 297	3, 437	79	787	114	31	2
Ranki n	32, 560	15, 620	14, 675	199	1, 828	89	149	0
Scott	58, 238	22, 868	33, 728	413	1, 066	36	127	0
Sharkey	16, 471	6, 266	8, 959	113	908	98	127	0
Si mpson	2, 986	1, 533	1, 267	13	148	1	24	0
Smi th	3, 200	1, 414	1, 675	30	72	0	9	0
Stone	9, 466	4, 764	3, 964	58	331	343	6	0
Sunflower	58, 314	26, 460	26, 954	473	3, 533	553	333	8
Tal I ahatchi e	21, 132	10, 271	9, 099	233	1, 143	180	206	0
Tate	17, 715	8, 214	7, 953	349	902	134	163	0
Ti ppah	30, 406	10, 055	18, 515	60	1, 557	136	83	0
Ti shomi ngo	9, 926	3, 694	5, 391	14	667	126	34	0
Tuni ca	4, 992	2, 062	2, 384	82	399	33	32	0
Uni on	20, 541	7, 455 1, 207	11, 645	34	1, 115	128	164	0
Walthall	2, 900 FF 070	1, 397	1, 152	43	302	1 140	1 043	0
Warren Washi ngton	55, 970 73, 761	23, 416 30, 284	24, 260 35, 869	311 668	4, 952 5, 305	1, 168 1, 154	1, 863 472	0 9
•	101	30, 204 97	33, 609	4	0, 303	1, 134	472	0
Wayne Webster	3, 367	661	2, 358	7	324	4	13	0
Wilkinson	500	94	402	4	0	0	0	0
Winston	38, 539	15, 399	21, 439	199	1, 345	29	128	0
Yal obusha	27, 049	9, 876	15, 893	232	965	77	6	0
Yazoo	70, 606	21, 832	45, 177	355	2, 634	193	415	Ö
<del>-</del>	-, 500	, 502	. = ,	000	_,	.,5	0	ŭ

Table XV-D

Total Home Health Agency Visits by County of Residence and Type of Service Provided for the Year Ending December 31, 1999

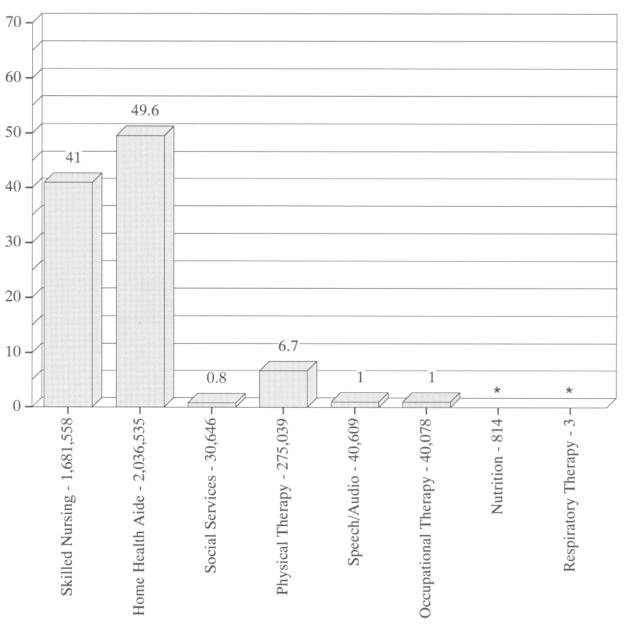
County	Total	Skilled Nursing Services	Home Health Aide Services	Soci al Servi ces	Physi cal Therapy Servi ces	Speech Audi o Servi ces	Occupa- ti onal Therapy Servi ces	Nutrition Services
Total	4, 105, 282	1, 681, 558	2, 036, 535	30, 415	275, 258	40, 612	40, 087	814
Adams	45, 235	16, 315	26, 175	420	2, 254	71	0	0
Alcorn	43, 084	16, 299	23, 540		2, 381	283	420	
Ami te	16, 262	4, 953	10, 479		714	12	9	
Attala	47, 669	15, 854	30, 125	539	951	33	167	
Benton	12, 825	5, 552	6, 533	90	507	73	70	
Bolivar	80, 466	38, 581	30, 763	777	7, 772	1, 683	765	
Cal houn	41, 802	15, 034	23, 329	323	2, 504	553	59	
Carrol I	18, 806	7, 350	10, 584	246	482	48	96	
Chi ckasaw	38, 005	14, 606	21, 153	183	1, 491	353	219	
Choctaw	19, 655	6, 023	11, 804	111	1, 363	249	105	
Cl ai borne	21, 042	7, 610	9, 625	223	2, 197	613	774	
Clarke	29, 951	12, 595	15, 612	111	1, 366	101	159	
CI ay	24, 336	9, 424	11, 850	213	2, 311	304	234	
Coahoma	56, 212	26, 607	23, 241	521	4, 032	878	875	
Copi ah	36, 545	18, 070	14, 840		2, 818	368	223	
Covi ngton	22, 595	8, 505	11, 150		2, 347	441	39	
Desoto	57, 477	26, 105	24, 139		4, 633	606	1, 178	
Forrest	67, 798	29, 633	29, 287		7, 458	331	513	
Franklin	10, 976	4, 175	6, 632	35	133	1	0	
George	44, 354	18, 280	24, 100		1, 500	212	65	1
Greene	15, 229	4, 882	9, 629		566	54	78	
Grenada	79, 633	36, 134	36, 724	1, 224	4, 232	412	907	0
Hancock	55, 333	28, 548	19, 894	823	5, 056	379	633	
Harri son	222, 076	92, 681	100, 781	2, 602	19, 644	3, 149	3, 219	
Hi nds	237, 083	102, 263	106, 417	1, 803	20, 074	2, 932	3, 594	
Hol mes	96, 295	37, 359	54, 444	673	2, 769	329	721	0
Humphreys	39, 150	12, 288	24, 575	313	1, 390	239	345	
Issaquena	3, 827	1, 563	2, 041	13	191	0	19	
Itawamba	50, 293	20, 609	25, 665	254	2, 623	686	456	0
Jackson	189, 820	69, 301	96, 168	756	17, 698	1, 571	4, 326	
Jasper	27, 709	12, 748	13, 060		1, 366	202	247	9
Jefferson	24, 740	9, 974	13, 452	317	828	114	55	0
Jeff Davis	22, 962	8, 730	11, 840	174	1, 979	138	86	
Jones	90, 294	34, 334	46, 610	282	6, 971	1, 302	750	
Kemper	13, 519	6, 057	6, 527	52	669	43	152	
Lafayette	21, 466	8, 803	9, 701	123	2, 508	170	161	0
Lamar	32, 244	13, 788	14, 306	270	3, 259	340	256	
Lauderdal e	79, 830	37, 048	35, 826	559	4, 899	643	768	87
Lawrence	20, 501	8, 031	11, 483	27	738	75	144	3
Leake	86, 417	37, 065	47, 368	389	1, 213	209	173	
Lee	99, 045	41, 257	49, 346		6, 008	1, 084	973	
Lefl ore	58, 745	22, 961	30, 120	632	4, 210	464	358	0

Table XV-D

Total Home Health Agency Visits by County of Residence and Type of Service Provided for the Year Ending December 31, 1999

County	Total	Skilled Nursing Services	Home Health Aide Services	Soci al Servi ces	Physi cal Therapy Servi ces	Speech Audi o Servi ces	Occupa- ti onal Therapy Servi ces	Nutrition Services
	22 5/1	12 400	10,000	140	000		24	
Li ncol n	33, 561	13, 490	18, 920	148	922	57 750	24	0
Lowndes Madi son	43, 777 66, 051	13, 000 31, 056	21, 966 28, 509	122 552	7, 225 4, 624	750 542	714 768	0
Mari on	58, 298	19, 524	32, 378	573	4, 024 5, 464	189	151	19
Marshall	45, 817	20, 155	22, 673	946	1, 623	255	165	0
Monroe	69, 383	20, 133	39, 317	464	6, 075	963	1, 419	0
Montgomery	32, 253	12, 988	17, 941	378	861	58	27	0
Neshoba	68, 123	35, 370	29, 062	422	2, 787	117	245	120
Newton	59, 928	26, 945	29, 785	292	2, 432	132	285	57
Noxubee	14, 785	2, 965	10, 643	50	1, 103	2	22	0
Okti bbeha	25, 209	8, 455	13, 972	161	2, 064	428	129	Ö
Panol a	34, 512	15, 261	15, 726	303	2, 453	474	295	Ö
Pearl River	77, 407	29, 782	34, 477	826	8, 990	1, 698	1, 615	19
Perry	18, 380	7, 392	9, 805	34	985	57	105	2
Pi ke	57, 535	24, 128	28, 494	599	3, 617	323	374	0
Pontotoc	42, 396	16, 718	22, 371	254	2, 147	578	328	0
Prentiss	60, 839	27, 023	30, 391	217	2, 451	444	313	0
Qui tman	10, 367	5, 697	3, 569	79	863	126	31	2
Ranki n	85, 233	40, 063	35, 946	517	6, 773	995	939	0
Scott	74, 879	29, 416	42, 116	511	2, 200	244	388	4
Sharkey	16, 724	6, 414	8, 981	113	991	98	127	0
Si mpson	35, 191	14, 148	17, 337	417	2, 605	417	267	0
Smi th	22, 272	9, 537	11, 275	130	1, 127	37	152	14
Stone	25, 895	10, 711	13, 515	112	1, 131	374	41	11
Sunflower	64, 645	29, 493	29, 832	492	3, 907	553	359	9
Tal I ahatchi e	25, 567	12, 271	11, 134	253	1, 449	231	229	0
Tate	25, 726	11, 833	11, 224	368	1, 695	300	306	0
Ti ppah	61, 078	22, 548	34, 545	224	2, 918	523	320	0
Ti shomi ngo	31, 070	11, 984	17, 192		1, 437	249	143	0
Tuni ca	5, 716	2, 219	2, 906	82	399	78	32	0
Uni on	50, 195	18, 752	27, 940	197	2, 363	569	374	0
Walthall	46, 201	19, 797	20, 687	240	2, 973	2, 201	298	5
Warren	78, 046	34, 081	30, 092	684	8, 607	1, 844	2, 738	0
Washi ngton	107, 289	46, 315	47, 254	820	10, 278	1, 724	877	21
Wayne	32, 402	12, 396	18, 590	65	1, 105	92	153	1
Webster	27, 344	9, 584	15, 808	180	1, 259	401	112	0
Wilkinson	6, 623	1, 597	4, 546	202	469	6	1 1 2 0	0
Winston	38, 872	15, 527	21, 640	203	1, 345	29	128 81	0
Yal obusha Yazoo	32, 340 92, 047	12, 099 31, 684	18, 170 54, 868	264 458	1, 483 3, 953	243 463	621	0
ιαζυυ	72, U4/	31,004	54, 606	400	5, 705	403	021	U

Chart V
Percent of Home Health Visits
by Type of Service



\* Less than 0.005

1-31-01

Table XVI
Home Health Agency Visits by Home Health Region During 1999

	Total	Regi on I	Region II	Region III	Regi on I
Total	4, 105, 282	327, 550	518, 108	545, 318	343, 168
Skilled Nursing Home Health Aide Social Services Physical Therapy Speech/Audio Occupational Therapy Nutrition Respiratory Therapy	1, 681, 558 2, 036, 535 30, 646 275, 039 40, 609 40, 078 814 3	148, 226 146, 833 3, 910 21, 239 3, 348 3, 934 60	209, 700 269, 897 2, 908 26, 966 4, 914 3, 723 0	223, 189 275, 638 4, 870 32, 620 5, 131 3, 715 155 0	115, 763 191, 482 2, 010 26, 740 4, 032 3, 141
	Regi on V	Regi on VI	Region VII	 Region VIII	 Regi on I
Total	671, 789	462, 628	261, 634	360, 202	614, 885
Skilled Nursing Home Health Aide Social Services Physical Therapy Speech/Audio Occupational Therapy Nutrition Respiratory Therapy	286, 952 308, 656 5, 006 52, 833 8, 272 10, 070 0	206, 781 230, 631 2, 543 18, 059 1, 728 2, 569 317 0	102, 460 140, 868 2, 116 12, 429 2, 857 896 8	139, 184 183, 595 1, 968 30, 134 2, 944 2, 131 243 3	249, 303 288, 935 5, 315 54, 019 7, 383 9, 899 31

Table XVII.

Total Home Health Agency Visits

During Calendar Years 1985-1999 by Type of Services

Type of Services	1985	1986	1987	1988	
Total Visits	1, 418, 855	1, 286, 359	1, 421, 556	1, 562, 036	1, 99
Skilled nursing services Home health aide services Social services Physical therapy services Speech, audio services Occupational therapy services Nutrition services Respiratory therapy services Appliance, equipment services	637, 335 626, 057 1, 735 100, 431 18, 744 1, 212 0 2, 526 30, 845	576, 765 561, 518 1, 735 95, 966 17, 904 1, 212 0 414 30, 845	1, 543 0	214	87 97 9 1
Type of Services	1990	1991	1992	1993	
Total Visits	3, 024, 143	3, 944, 520	4, 760, 355	5, 671, 652	6, 49
Skilled nursing services Home health aide services Social services Physical therapy services Speech, audio services Occupational therapy services Nutrition services Respiratory therapy services Appliance, equipment services	0 117	1, 550, 079 2, 163, 823 8, 063 136, 462 23, 424 3, 744 0 21 58, 904	4, 847	6 0	2, 41 3, 78 3 20 3 1
Type of Services	1995	1996	1997	1998	
Total Visits	7, 877, 635	8, 625, 803*	7, 993, 937	5, 265, 458	4, 10
Skilled nursing services Home health aide services Social services Physical therapy services Speech, audio services Occupational therapy services Nutrition services Respiratory therapy services Appliance, equipment services Unaccounted for	2, 937, 893 4, 570, 313 51, 099 248, 057 49, 553 19, 451 465 9	875	2, 932, 101 4, 627, 338 62, 324 290, 622 49, 765 30, 908 871 8	2, 079, 941 2, 809, 350 41, 847 261, 335 40, 374 31, 796 903 4	1, 68 2, 03 3 27 4 4

<sup>\*</sup>Includes 6,158 visits not reported by Mid-South Home Health Agency in Memphis.

Table XVIII-A

Hospital-based Home Health Agency Admissions
During Calendar Year 1999 by County

Home Heal th Agency	County	Admissions
Total		29, 636
Baptist Home Health Services	Claiborne Copiah Hinds Leake Madison Rankin Scott Simpson Smith Warren Yazoo	2, 460 1 67 662 25 475 762 42 79 10 3
Baptist Memorial Regional Home Health	Benton Cal houn Desoto Grenada Lafayette Lee Marshal I Panol a Pontotoc Qui tman Tal I ahatchi e Tate Ti ppah Uni on Yal obusha	1, 489 23 16 540 3 257 0 169 275 8 12 6 115 5
Central Miss Home Care	Copi ah Hi nds Leake Madi son Ranki n Si mpson	112 7 62 1 13 28 1

Home Health Agency	County	Admissions
ComfortCare Home Health	Clarke Covington Forrest Greene Jasper Jeff Davis Jones Lamar Marion Newton Perry Smith Wayne	987 2 9 18 1 75 2 840 3 1 1 1 20 14
Covington County Hospital Home Health	Covington Forrest Jeff Davis Jones Lamar Simpson Smith	242 203 1 14 7 4 1
Crosby Memorial Hospital Home Health	Hancock Pearl River	240 4 236
Delta Regional Medical Center Home Health	Bolivar Issaquena Sharkey Sunflower Washington	618 36 7 2 22 551

Home Health Agency	County	Admissions
Forrest General Home Care	Covington Forrest George Greene Jasper Jeff Davis Jones Lamar Lawrence Marion Pearl River Perry Smith Stone Walthall Wayne	2, 595 143 946 6 51 27 180 292 324 27 152 125 148 36 71 36 31
Grenada Lake Medical Center Home Health	Carroll Grenada Montgomery Tallahatchie Yalobusha	517 10 371 50 59 27
Home Heal th Care of Miss	Copi ah Hi nds Leake Madi son Ranki n Scott Si mpson Smi th Yazoo	661 12 95 1 72 162 30 231 55

Home Heal th Agency	County	Admissions
Laird Hospital Home Health	Attala Clarke Jasper Kemper Lauderdale Leake Neshoba Newton Noxubee Scott Smith Winston	1, 199 2 68 6 87 251 79 243 357 34 60 7
Lawrence County Hospital Home Health	Copi ah Franklin Jeff Davis Lawrence Lincoln Marion Pike Walthall	839 20 2 4 228 341 8 15 221
Magna Home Health	Clarke Jasper Kemper Lauderdale Neshoba Newton Scott	1, 866 76 48 83 707 519 411 22
Mari on General Hospi tal	Covington Forrest Jeff Davis Jones Lamar Lawrence Marion Walthall	336 9 1 15 27 1 1 272 10

Home Health Agency	County	Admissions
Miss. Methodist Rehab Center Home Health	Claiborne Copiah Hinds Holmes Issaquena Jeff Davis Lawrence Leake Madison Rankin Scott Sharkey Simpson Smith Walthall	990 34 39 253 11 1 12 15 12 68 89 60 2 77 18 244 55
North Mississippi Medical Center Home Health	Al corn Benton Cal houn Chi ckasaw Choctaw Cl ay I tawamba Lafayette Lee Monroe Okti bbeha Pontotoc Prenti ss Ti ppah Ti shomi ngo Uni on Webster	3, 650 37 25 28 256 121 152 406 22 1, 022 198 201 372 182 146 65 192 225
North Sunflower County Hospital Home Health	Bol i var Lefl ore Qui tman Sunfl ower Tal l ahatchi e	178 8 2 2 164 2

Home Health Agency	County	Admissions
Perry County General Hospital Home Health	Forrest Greene Jones Perry Wayne	120 4 15 9 87 5
Pro-care Home Health	Cl arke Covi ngton Jasper Jones Si mpson Smi th Wayne	303 1 0 214 10 0 77 1
Professional Home Health Agency	George Hancock Harri son Jackson Pearl Ri ver	760 10 56 579 109 6
Riley Home Health Services, Inc.	Clarke Jasper Kemper Lauderdale Neshoba Newton Scott Wayne	996 259 19 96 541 36 41 2
River Region Home Care	CI ai borne Hi nds I ssaquena Jefferson Sharkey Warren Yazoo	669 67 37 6 3 2 550 4

Home Health Agency	County	Admissions
South MS Home Health, Inc. Region I	Clarke Covington Forrest George Greene Hancock Harrison Jackson Jasper Jeff Davis Jones Lamar Lawrence Marion Pearl River Perry Simpson Smith Stone Walthall Wayne	3, 997 130 68 263 160 50 173 851 406 102 112 468 215 62 110 285 32 153 60 19 38 240
South MS Home Health, Inc. Region II	Adams Ami te Cl ai borne Copi ah Frankl i n Hi nds Jefferson Li ncol n Pi ke	1, 307 435 179 5 25 53 167 37 169 237
Superior Home Health & Hospice	Al corn Benton I tawamba Lee Prenti ss Ti ppah Ti shomi ngo Uni on	1, 135 608 2 7 2 174 108 224 10

Home Health Agency	County	Admissions
Wayne General Hospital Home Health	Clarke Greene Jones Wayne	507 29 14 0 464
Wesley Medical Center Home Health Care	Forrest George Greene Hancock Harri son Lamar Mari on Pearl Ri ver Perry Stone	863 297 2 5 17 4 148 12 171 49

Table XVIII-B

Health Department Home Health Agency Admissions
During Calendar Year by County

Home Health Agency	County	Admissions
Total		1, 413
Coastal Plains Home Health Reg. A	George Hancock Harri son Jackson Pearl Ri ver	84 1 14 34 33 2
East Central Home Health Region A	Leake Rankin Scott Simpson Smith	75 1 3 49 2 20
East Central Home Health Region B	Jasper Neshoba Newton	23 3 3 17
East Central Home Health Region C	Choctaw Jasper Kemper Lauderdale Neshoba Newton	104 6 9 3 57 7 22
Metro Home Health Agency	CI ai borne Copi ah Hi nds Madi son Ranki n Warren	24 1 1 18 2 1
Northeast Home Health Region B	Al corn I tawamba Lee Prenti ss Ti ppah Ti shomi ngo	149 12 7 6 22 24 78

Table XVIII-B Continued

Health Department Home Health Agency Admissions
During Calendar Year 1999 by County

Home Health Agency	County	Admissions
Northeast Home Health Region C	Benton Lafayette Marshall Pontotoc Union	75 9 1 8 7 50
Northwest Home Health Region A	Desoto Tate Tuni ca	57 14 38 5
Northwest Home Health Region B	Coahoma Panola Quitman	93 1 85 7
Northwest Home Health Region C	Grenada Leflore Montgomery Tallahatchie Yalobusha	16 3 1 1 7 4
Southeast Home Health Region C	Greene Perry	106 93 13
Southwest Home Health Region A	Adams Ami te Franklin Jefferson Wilkinson	132 41 7 8 3 73
Southwest Home Health Region C	Ami te Franklin Lawrence Lincoln Pike Walthall	197 52 1 1 17 17

# Health Department Home Health Agency Admissions During Calendar Year 1999 by County

<u>Home Health Agency</u>	County	Admi ssi ons
Tombigbee Home Health Region B	Cal houn Chi ckasaw Cl ay Monroe Webster	142 25 57 27 10 23
Tombigbee Home Health Region C	Choctaw Lowndes Noxubee Okti bbeha Wi nston	136 1 48 48 34 5

Table XVIII-C

Free-standing Home Health Agency Admissions
During Calendar Year 1999 by County

Home Heal th Agency	County	Admissions
Total		26, 619
Alliance Home Care	Benton Desoto Marshall Tate Tunica	318 4 230 32 28 24
Continue Care Home Health Care, Inc.	Hol mes Humphreys I ssaquena Sharkey Sunfl ower Washi ngton Yazoo	823 0 85 11 59 124 542 2
Continue Care Home Health Care II, Inc.	Bolivar Coahoma Grenada Leflore Quitman Sunflower Tallahatchie	1, 424 469 337 177 140 107 87 107
Delta Community Home Health Agency	Bolivar Coahoma Leflore Quitman Sunflower Tallahatchie Washington	559 289 134 2 6 48 1 79
Gentiva Health Services	Cl ai borne Hi nds Madi son Ranki n Warren	323 9 23 2 7 282

Home Health Agency	County	Admissions
Gilbert's Home Health Calhoun City	Cal houn Carrol I Chi ckasaw Grenada Lafayette Lee Montgomery Pontotoc Uni on Webster Yal obusha	526 314 6 9 93 5 10 24 5 2 4 54
Gilbert's Home Health of Columbus	Chi ckasaw Choctaw Cl ay Kemper Lowndes Monroe Noxubee Okti bbeha Webster Wi nston	1, 832 83 52 142 12 683 519 147 141 25 28
Gilbert's Home Health Tupelo	Al corn Benton Cal houn Chi ckasaw Cl ay I tawamba Lafayette Lee Marshal I Monroe Pontotoc Prenti ss Ti ppah Ti shomi ngo Uni on	2, 014 159 80 56 89 15 68 345 96 82 90 229 238 165 234

Home Health Agency	County	Admissions
Haworth Home Health, Inc.	CI ai borne Copi ah Hi nds I ssaquena Jefferson Sharkey Warren Yazoo	858 139 40 120 16 99 65 306 73
Home Health Care Systems	Covington Forrest George Greene Jasper Jeff Davis Jones Lamar Marion Pearl River Perry Smith Stone Walthall Wayne	766 15 121 1 3 6 51 55 54 186 223 3 5 7 36 0
Kare-In-Home Health	George Hancock Harri son Jackson Stone	1, 209 21 38 297 848 5
Medgar Evers Home Health Agency	Adams Ami te Cl ai borne Copi ah Franklin Jefferson Li ncol n Wilkinson	386 137 23 4 0 90 127 2 3

Home Health Agency	County	Admissions
Medshares Home Care of Southwest Tenn.	Benton Desoto Marshall Panola Tate Tunica	925 43 358 286 51 147 40
Mid-Delta Home Health Agency	Bolivar Carroll Holmes Humphreys Issaquena Leflore Madison Sharkey Sunflower Washington Yazoo	953 45 16 260 128 0 149 51 45 107 69 83
Mid-Delta Home Health of Charleston	Cal houn Coahoma Grenada Lafayette Montgomery Panol a Qui tman Tal I ahatchi e Tate Tuni ca Yal obusha	617 1 222 18 8 20 100 34 134 44 19
Quality Home Health Care of the Gulf Coast	George Hancock Harri son Jackson Pearl Ri ver Stone	2, 462 129 616 849 480 278 110

Home Health Agency	County	Admi ssi ons
Saad Home Nursing Service of Mississippi	George Hancock Harri son Jackson Pearl Ri ver Perry Stone	320 6 12 188 110 1 1
Serve-U Home Health Jackson	Hi nds Madi son Si mpson	96 63 29 4
Serve-U Home Health Natchez	Adams Claiborne Jefferson	2 2 0 0
Sta-Home Health Agency Carthage	Attal a Jasper Lauderdal e Leake Madi son Neshoba Newton Ranki n Scott Si mpson Smi th Wi nston	2, 642 341 14 215 576 61 261 123 74 522 1 41
Sta-Home Health Agency Greenwood	Attala Bolivar Carroll Grenada Holmes Humphreys Leflore Montgomery Sunflower Tallahatchie Washington Yalobusha	1, 857 32 64 244 226 3 148 289 344 196 57 32 222

Home Health Agency	County	Admissions
Sta-Home Heal th Agency Jackson	Claiborne Copiah Hinds Holmes Leake Madison Rankin Scott Simpson Warren Yazoo	3, 326 5 27 1, 249 611 29 557 538 50 27 75 158
Unicare Home Health of Mississippi, Inc.	George Hancock Harri son Jackson Stone	1, 380 181 114 645 433 7
Van Winkle Home Health Agency, Inc.	Copi ah Franklin Hinds Jeff Davis Lawrence Lincoln Pike Rankin Simpson	1, 001 198 9 248 2 10 94 399 14 27

Table XIX-A.

Hospital-based Home Health Agency Census by County for the Year Ending December 31, 1999

County	Census 12/31/98	Admissions	Di scharges	Census 12/31/99
Total	8, 435	29, 636	31, 379	6, 692
Adams Al corn Ami te Attal a Benton Bol i var Cal houn Carrol I Chi ckasaw Choctaw Cl ai borne Cl arke Cl ay Copi ah Covi ngton Desoto Forrest Frankl i n George Greene Grenada Hancock Harri son Hi nds Hol mes I ssaquena I tawamba Jackson Jasper Jefferson Jeff Davi s Jones Kemper Lafayette Lamar Lauderdal e Lawrence Leake Lee	200 137 75 0 3 8 6 6 102 52 28 197 39 101 102 92 305 21 71 66 55 70 377 597 3 1 191 209 166 26 89 379 68 49 143 345 105 49 295	435 645 179 2 50 44 44 10 256 121 107 565 152 170 432 540 1, 530 55 178 136 374 250 1, 434 1, 276 11 413 515 491 40 339 1, 653 266 279 695 1, 499 333 118 1, 024	564 648 217 1 41 47 37 11 275 113 121 659 159 188 464 503 1, 646 61 217 159 384 263 1, 607 1, 433 12 11 389 626 546 55 359 1, 741 301 248 735 1, 602 371 125 971	71 134 37 1 12 5 13 5 83 60 14 103 32 83 70 129 189 15 32 43 45 57 204 440 2 4 215 98 111 11 69 291 33 80 103 242 67 42 348
Lefl ore Li ncol n Madi son	0 114 118	2 510 628	2 510 633	0 114 113

Table XIX-A. Continued

Hospital-based Home Health Agency Census by County for the Year Ending December 31, 1999

<u>County</u>	Census 12/31/98	Admi ssi ons	Di scharges	Census 12/31/99
Mari on Marshal I Monroe Montgomery Neshoba Newton Noxubee Okti bbeha Panol a Pearl Ri ver Perry Pi ke Pontotoc Prenti ss Qui tman Ranki n Scott Sharkey Si mpson Smi th Stone Sunfl ower Tal I ahatchi e Tate Ti ppah Ti shomi ngo Uni on Wal thal I Warren Washi ngton Wayne Webster		555 169 198 50 798 810 34 201 275 823 317 252 380 356 14 1,041 216 6 542 295 248 186 67 115 259 289 217 549 553 551 757 225	570 156 207 58 869 850 29 192 245 938 328 293 368 388 19 1, 062 207 6 568 302 264 190 63 109 279 295 229 589 518 609 826 212	
Wi nston Yal obusha Yazoo	1 22 86	5 72 396	4 74 408	2 20 74

Table XIX-B

Health Department Home Health Agency Census by County for the Year Ending December 31, 1999

County	Census 12/31/98	Admi ssi ons	Di scharges	Census 12/31/99
Total	617	1, 413	1, 507	523
Adams Al corn Ami te Benton Cal houn Chi ckasaw Choctaw Cl ai borne Cl ay Coahoma Copi ah Desoto Franklin George Greene Grenada Hancock Harrison Hinds I tawamba Jackson Jasper Jefferson Kemper Lafayette Lauderdale Lawrence Leake Lee Lefl ore Lincoln Lowndes Madison Marshall Monroe Montgomery Neshoba Newton Noxubee Oktibbeha Panola Pearl River	10 5 25 2 12 21 7 0 19 2 0 20 4 0 33 2 3 43 0 7 6 12 0 3 1 17 1 1 0 7 25 0 12 6 1 1 1 1 7 1 1 1 1 1 1 1 1 1 1 1 1 1 1	41 12 59 9 25 57 7 1 27 1 1 9 3 3 14 34 18 7 33 12 3 3 1 57 1 1 6 1 17 48 2 8 10 10 39 48 34 85 2	36 12 59 10 33 64 5 1 24 1 0 16 11 1 88 4 13 54 11 9 36 20 2 5 2 65 2 0 7 1 18 42 2 9 14 2 7 5 3 8 18 18 18 18 18 18 18 18 18 18 18 18 1	15 5 25 1 4 14 9 0 22 1 18 2 0 38 1 4 23 7 5 3 4 1 1 0 9 0 2 0 0 6 1 1 0 0 0 1 0 0 0 0 0 0 0 0 0 0 0

Table XIX-B Continued

Health Department Home Health Agency Census by County for the Year Ending December 31, 1999

	Census			Census
County	12/31/98	Admissions	<u>Di scharges</u>	12/31/99
Perry	3	13	12	4
Pi ke	39	117	128	28
Pontotoc	18	7	19	6
Prentiss	15	22	27	10
Qui tman	3	7	6	4
Ranki n	0	4	3	1
Scott	29	49	57	21
Si mpson	Ο	2	2	0
Smi th	8	20	27	1
Tal I ahatchi e	14	7	6	15
Tate	6	38	24	20
Ti ppah	7	24	28	3
Ti shomi ngo	40	78	73	45
Tuni ca	Ο	5	5	0
Uni on	23	50	68	5
Walthall	1	9	5	5 5 0
Warren	Ο	1	1	
Webster	4	23	27	0
Wilkinson	22	73	73	22
Wi nston	1	5	6	0
Yal obusha	3	4	4	3

Table XIX-C

Free-standing Home Health Agency Census by County
for the Year Ending December 31, 1999

County	Census 12/31/98	Admi ssi ons	Di scharges	Census 12/31/99
Total	10, 922	26, 619	28, 468	9, 073
Adams Al corn Ami te Attal a Benton Bol i var Cal houn Carrol I Chi ckasaw Choctaw Cl ai borne Cl ay Coahoma Copi ah Covi ngton Desoto Forrest Frankl i n George Greene Grenada Hancock Harri son Hi nds Hol mes Humphreys I ssaquena I tawamba Jackson Jasper Jefferson Jeff Davi s Jones Kemper Lafayette Lamar Lauderdal e Lawrence Leake Lee Lefl ore Li ncol n	60 32 13 196 70 335 86 81 92 11 124 53 199 88 4 360 26 30 107 1 288 211 721 664 355 198 24 17 613 3 114 11 25 0 30 6 43 25 30 30 30 30 30 30 30 30 30 30 30 30 30	139 159 23 373 127 867 371 266 181 52 157 157 693 265 15 588 121 99 338 3 514 780 1, 979 1, 703 874 361 27 68 1, 871 20 226 53 55 12 81 54 215 10 605 355 580 96	150 124 30 423 129 913 370 274 213 48 186 173 647 276 16 714 119 100 355 4 563 781 2, 113 1, 907 942 400 29 71 2, 007 22 213 37 63 11 91 50 203 9667 359 584 109	49 67 6 146 68 289 87 73 60 15 95 37 245 77 3 234 28 29 90 0 239 210 587 460 287 159 22 14 477 1 127 27 17 17 10 55 3 3 3 10 5 10 5 10 5 10 5 10 5 10

Table XIX-C Continued

Free-standing Home Health Agency Census by County for the Year Ending December 31, 1999

County	Census 12/31/98	Admi ssi ons	Di scharges	Census 12/31/99
Lowndes	197	683	649	231
Madi son	281	700	796	185
Mari on	65	186	168	83
Marshall	441	414	548	307
Monroe	171	601	621	151
Montgomery	167	388	421	134
Neshoba	109	261	288	82
Newton	47	123	140	30
Noxubee	32	147	158	21
Okti bbeha	16	141	134	23
Panol a	65	151	155	61
Pearl River	140	502	457	185
Perry	1	4	5	0
Pi ke	134	399	401	132
Pontotoc	34	95	106	23
Prentiss Quitman	161 49	229 147	284 140	106 56
Ranki n	181	633	699	115
Scott	280	572	670	182
Sharkey	72	169	187	54
Simpson	34	59	55	38
Smi th	9	46	39	16
Stone	46	131	122	55
Sunflower	261	562	609	214
Tal I ahatchi e	108	299	315	92
Tate	195	219	264	150
Ti ppah	135	238	272	101
Ti shomi ngo	94	165	223	36
Tuni ca	31	83	81	33
Uni on	120	236	271	85
Walthall	5	36	33	8
Warren	268	663	659	272
Washi ngton	318	722	744	296
Wayne	1	0	1	0
Webster	12	29	39	2
Wilkinson	5	3	5	3
Winston	172	441	498	115
Yal obusha	110 356	293 214	322	81 278
Yazoo	300	316	394	218

Table XIX-D

Total Home Health Agency Census by County for the Year Ending December 31, 1999

County	Census 12/31/98	Admi ssi ons	Di scharges	Census 12/31/99
Total	19, 974	57, 668	61, 354	16, 288
Adams Al corn Ami te Attal a Benton Bol i var Cal houn Carrol I Chi ckasaw Choctaw Cl ai borne Cl arke Cl ay Coahoma Copi ah Covi ngton Desoto Forrest Frankl i n George Greene Grenada Hancock Harri son Hi nds Hol mes Humphreys I ssaquena I tawamba Jackson Jasper Jefferson Jeff Davi s Jones Kemper Lafayette Lamar Lauderdal e Lawrence Leake Lee Lefl ore	270 174 113 196 75 343 104 87 215 70 152 197 111 201 189 106 472 331 55 178 100 345 284 1, 141 1, 261 358 198 25 215 828 181 140 100 404 71 80 149 405 108 413 384 216	615 816 261 375 186 911 440 276 494 180 265 565 336 694 436 447 1, 142 1, 651 163 517 232 891 1, 044 3, 447 2, 997 885 361 41 488 2, 419 523 269 392 1, 708 281 361 749 1, 771 344 724 1, 385 583	750 784 306 424 180 960 440 285 552 166 308 659 356 648 464 480 1, 233 1, 765 172 573 251 951 1, 057 3, 774 3, 351 954 400 409 469 2, 669 588 270 396 1, 804 317 341 785 1, 870 382 792 1, 337 587	135 206 68 147 81 294 104 78 157 84 109 103 91 247 161 73 381 217 46 122 81 285 271 814 907 289 159 26 234 578 116 139 96 308 35 100 113 306 70 345 432 212

Table XIX-D Continued

Total Home Health Agency Census by County for the Year Ending December 31, 1999

County	Census 12/31/98	Admi ssi ons	Di scharges	Census 12/31/99
County  Li ncol n Lowndes Madi son Mari on Marshal I Monroe Montgomery Neshoba Newton Noxubee Okti bbeha Panol a Pearl Ri ver Perry Pi ke Pontotoc Prenti ss		Admi ssi ons  623 731 1, 330 741 591 809 439 1, 069 972 229 376 511 1, 327 334 768 482 607	637 691 1, 431 738 713 842 481 1, 164 1, 043 236 361 481 1, 397 345 822 493 699	
Qui tman Ranki n Scott Sharkey Si mpson Smi th Stone Sunfl ower Tall ahatchi e Tate Ti ppah Ti shomi ngo Tuni ca Uni on Wal thall Warren Washi ngton Wayne Webster Wilki nson Winston Yal obusha Yazoo	58 393 374 74 173 109 107 284 136 219 295 208 31 273 212 370 483 194 137 27 174 135 442	168 1, 678 837 175 603 361 379 748 373 372 521 532 88 503 594 1, 217 1, 273 757 277 76 451 369 712	165 1, 764 934 193 625 368 386 799 384 397 579 591 86 568 627 1, 178 1, 353 827 278 78 508 400 802	61 307 277 56 151 102 100 233 125 194 237 149 33 208 179 409 403 124 136 25 117 104 352

Table XX-A.

Hospital-based Home Health Employees as of December 31, 1999

Full-time	Part-time	Under <u>Arrangement</u>
1, 722	489	81
24 25 4 690 16 520 0 0 58 0 1 10 2 64 11 0 10 0 20 1	1 0 5 215 4 88 0 0 2 1 6 19 1 57 5 0 36 2 17	0 0 6 5 0 4 0 0 0 1 5 16 2 23 4 0 10 1 3
266	29	0
	1, 722  24 25 4 690 16 520 0 0 58 0 1 10 2 64 11 0 10 0 20 1	1,722     489       24     1       25     0       4     5       690     215       16     4       520     88       0     0       0     0       58     2       0     1       1     6       10     19       2     1       64     57       11     5       0     0       10     36       0     2       20     17       1     1

Table XX-B.

Health Department Home Health Employees as of December 31, 1999

	Full-time	Part-time	Under Arrangement
	Tarr triio	rare ermo	7 ti i arigomorit
Total	102	159	0
Admi ni strator	0	14	0
Assistant Administrator	0	0	0
Medical Director	0	14	0
Registered Nurses	39	44	0
Licensed Practical Nurses	0	0	0
Aides, Orderlies, Attendants	46	43	0
Registered Records Administrator	1	0	0
Accredi ted Records Technician	0	0	0
Other Medical Record Personnel	16	3	0
Pharmacist	0	0	0
Registered Dietitian	0	0	0
Occupational Therapist	0	9	0
OT Ai de	0	0	0
Physical Therapist	0	19	0
Physical Therapy Aide	0	0	0
Audi ol ogi st	0	3	0
Speech Pathologist	0	4	0
Respiratory Therapist	0	0	0
Medical Social Worker	0	6	0
Other Health & Technical Staff	0	0	0
Other Personnel	U	0	U

Table XX-C. Free-standing Home Health Employees as of December 31, 1999

	Full-time	Part-time	Under Arrangement
Total	2, 275	465	106
Admi ni strator	21	1	2
Assistant Administrator	14	0	0
Medical Director	4	1	12
Registered Nurses	790	184	1
Licensed Practical Nurses	87	18	0
Aides, Orderlies, Attendants	688	130	0
Registered Records Administrator	2	0	0
Accredited Records Technician	1	0	0
Other Medical Record Personnel	29	3	0
Pharmacist	Ο	0	2
Registered Dietitian	1	5	0
Occupational Therapist	11	31	11
OT Ai de	Ο	1	1
Physical Therapist	53	26	43
Physical Therapy Aide	Ο	4	4
Audi ol ogi st	Ο	0	0
Speech Pathologist	12	21	21
Respi ratory Therapi st	Ο	0	0
Medical Social Worker	36	14	1
Other Health & Technical Staff	43	2	0
Other Personnel	483	24	8

Table XX-D.

Total Home Health Employees as of December 31, 1999

Full-time	Part-time	Under Arrangement
4, 099	1, 113	187
45 39 8 1, 519 103 1, 254 3 1 103 0 2 21 21 2	16 0 20 443 22 261 0 0 8 1 1 11 59 2 102	2 0 18 6 0 4 0 0 0 3 5 27 3 66 8
0 22 0 56 44	3 61 2 37 3	0 31 1 4 1 8
	45 39 8 1, 519 103 1, 254 3 1 103 0 2 21 2 117 11 0 22 0 56	4,099       1,113         45       16         39       0         8       20         1,519       443         103       22         1,254       261         3       0         1       0         103       8         0       1         2       11         21       59         2       2         117       102         11       9         0       3         22       61         0       2         56       37         44       3

# 1999 Hospital-based Home Health Agencies

Home Health Agency	County
Baptist Home Health Services Baptist Memorial Home Care Central Miss. Home Care ComfortCare Home Health Covington County Hospital Home Health Crosby Memorial Hospital Home Health Delta Regional Medical Center Home Health Forrest General Home Health Grenada Lake Medical Center Home Health Home Health Care of Mississippi Laird Hospital Home Health Agency Lawrence County Hospital Home Health Marion General Hospital Home Health Ms Methodist Rehab Center North Miss Medical Center Home Health North Sunflower County Hospital Home Health Perry County Hospital Home Health Pro-Care Home Health Riley Home Health Service River Region Home Care South Miss. Home Health Region I South Miss. Home Health & Hospice Wayne General Hospital Home Health Agency Wesley Medical Center Home Health Care	Hinds Lafayette Hinds Jones Covington Pearl River Washington Forrest Grenada Rankin Newton Lawrence Lauderdale Marion Hinds Lee Sunflower Perry Jasper Harrison Lauderdale Warren Lamar Lincoln Alcorn Wayne Lamar

# 1999 Health Department Home Health Agencies

<u>Home Health Agency</u>	<u>County</u>
Coastal Plains Home Health Region A East Central Home Health Region A East Central Home Health Region B East Central Home Health Region C Metro Home Health Agency Northeast Home Health Region B Northeast Home Health Region C Northwest Home Health Region A Northwest Home Health Region B Northwest Home Health Region B	Harri son Scott Newton Lauderdal e Hi nds Prenti ss Uni on Tate Panol a Panol a
Southeast Home Health Region C Southwest Home Health Region A	Greene Adams
Southwest Home Health Region C	Pi ke
Tombigbee Home Health Region B	Chi ckasaw
Tombigbee Home Health Region C	Lowndes

# 1999 Free-standing Home Health Agencies

Home Health Agency	County
Alliance Home Care Continue Care Home Health II Continue Care Home Health, Inc. Delta Community Home Health Agency Gentiva Health Services Gilbert's Home Health of Calhoun City Gilbert's Home Health of Columbus Gilbert's Home Health Agency Tupelo Haworth Home Health Agency of Vicksburg Home Health Care Systems Kare-In-Home Health Services, Inc. Medgar Evers Home Health Agency Medshares Home Care of Southwest Tenn. Mid-Delta Home Health Ouality Home Health Care of the Gulf Coast Saad's Healthcare Services of Miss.	Tennessee Bolivar Washington Bolivar Warren Calhoun Lowndes Lee Warren Lamar Harrison Jefferson Desoto Humphreys Tallahatchie Harrison Harrison
Serve-U Home Health Agency Serve-U Home Health Outpatient & Rehab	Hinds Adams
Sta-home Health Agency Carthage	Leake
Sta-home Health Agency Greenwood Sta-home Health Agency Jackson	Lefl ore Hi nds
Unicare Home Health	Harri son

Hi nds

Van Winkle Home Health Care, Inc.

# Hospital Based Home Health Agencies

# Alcorn County

Superior Home Health & Hospice 3001 Highway 72 West Corinth, Mississippi 38834 Phone: 662-286-4244 Fax: H. Doug Garner, Administrator Skilled Nursing, Aide, Physical Therapy, Speech/audio, Occupational Therapy, & Social Services Counties: Alcorn, Benton, Itawamba Lee, Prentiss, Tippah, Tishomingo & Union Non-profit

#### Covington County

Covington County Hospital Home Health 6th & Holly Street P. O. Box 1149 39428 Collins, Mississippi Phone: 601-765-6052 Fax: Irving Hitt, Administrator: Skilled Nursing, Physical Therapy, Aide, Social Services, Speech/Audio, Nutrition, Respiratory Therapy, Appliance & Equipment Counties: Covington, Forrest, Jasper, Jeff Davis, Jones, Lamar, Lawrence, Marion, Perry, Simpson, Smith, Walthall Hinds County & Wayne Non-profit

# Forrest County

Forrest General Home Care 1414 South 28th Avenue P. O. Box 16389 Hattiesburg, Mississippi 39402 Phone: 601-288-4344 Fax: 601-288-2401 William Oliver, Administrator Skilled Nursing, Physical Therapy, Aide, Speech/audio, Social Service, Occupational Therapy, & Nutrition Counties: Covington, Forrest, George, Greene, Jasper, Jeff Davis, Jones, Lamar, Lawrence, Marion, Pearl River, Perry, Smith, Stone, Walthall, & Wayne Non-profit

#### Grenada County

Grenada Lake Medical Center Home Health 960 Avent Drive Grenada, Mississippi 38901 662-286-4242Phone 662-227-7545 Fax: 662-227-7544 Linda Gholston, Administrator Skilled Nursing, Physical Therapy, Aide Occupational Therapy, Social Services, Nutrition & Speech/audio Counties: Carroll, Grenada, Montgomery, Tallahatchie & Yalobusha Non-profit

#### Harrison County

Professional Home Health 152 Gateway Drive Biloxi, Mississippi 39531 228-388-4144 228-385-7704 Phone: Fax: 601-765-2288 Pat Olsen, Administrator Skilled Nursing, Speech/audio, Aide, Physical Therapy, Social Services, Occupational Therapy George, Hancock, Harrison, Counties: Jackson, Pearl River & Stone For-profit

Baptist Home Health Services 932 North State Street 39202 Jackson, Mississippi 601-352-5063 Phone: Fax: 601-352-7098 Bobbie Ware, Administrator Skilled Nursing, Physical Therapy, Aide, Speech/audio, Occupational Therapy, Social Service. Nutrition & Respiratory Therapy Counties: Claiborne, Copiah, Hinds, Leake, Madison, Rankin, Scott, Simpson, Smith, Warren & Yazoo Non-profit

Central Miss. Home Care (Formerly Methodist Home Care Services) 1815 Chadwick Drive Jackson, Mississippi 39204 Phone: (601)-376-1515 Fax: (601)-376-1212P. 0. Box 607 Jay Finnegan, Administrator Skilled Nursing, Aide, Physical Therapy, Speech/audio, Social Services, & Occupational Therapy Counties: Claiborne, Copiah, Hinds, Leake, Madison, Rankin, Scott, Simpson, Smith, Warren & Yazoo Profit

Mississippi Methodist Rehabilitation Center Home Health Agency 5 Old River Place, Suite 105 Jackson, Mississippi 39202 Phone: 601-948-7800 Nolan Aikers, Administrator Skilled Nursing, Physical Therapy, Aide, Speech/audio, Occupational Therapy, Social Services, Nutrition, Appliance & Equipment Counties: Claiborne, Copiah, Hinds, Holmes, Issaguena, Jeff Davis, Lawrence Skilled Nursing, Aide, Physical Leake, Madison, Rankin, Scott, Sharkey, Simpson, Smith, Warren & Yazoo Non-profit

# Jasper County

Pro-care Home Health Highway 15 South (Bay Avenue) P. O. Box 527 Bay Springs, Mississippi 39422 Phone: (601)-764-2081 Ken Posey, Administrator Skilled Nursing, Aide, Physical Therapy, Social Services, Speech/audio, Nutrition, Appliance & Equipment Clarke, Covington, Jasper, Counties: Jeff Davis, Jones, Lauderdale, Newton, Rankin, Scott, Simpson, Smith & Wayne Non-profit

# Jones County

Comfort Care Home Health

Stone, Walthall & Wayne

103 South 12th Avenue Laurel, Mississippi 39440 Phone: (601)-425-7521 Fax: (601)-425-7539 G. Douglas Higginbotham, Administrator Aide, Skilled Nursing, Physical Therapy, Speech/audio, Occupational Therapy, Nutrition & Social Services Counties: Clarke, Covington, Forrest, Greene, Jasper, Jeff Davis, Jones, Lamar, Lawrence, Marion, Newton, Pearl River, Perry, Simpson, Smith,

Fax: (601)-948-7800Lafayette County

Non-Profit

Baptist Memorial Home Care 703 A North Lamar Oxford, Mississippi 38655 Phone: (662)-234-8553 Fax: (662)-236-1459 James Hahn, Administrator Therapy, Speech/audio, Occupational Therapy, Social Services Benton, Calhoun, Chickasaw, Counties: DeSoto, Grenada, Lafayette, Lee, Marshall, Panola, Pontotoc, Quitman, Tallahatchie, Tate, Tippah, Union & Yal obusha Non-profit

#### Lamar County

Wayne

South Mississippi Home Health, Inc. Region I 108 Lundy Lane P. O. Box 16929 Hattiesburg, Mississippi 39402 Phone: (601)-268-1842 Fax: (601)-268-7898 Karen Utterback, Administrator Skilled Nursing, Physical Therapy, Aide, Speech/audi o, Soci al Servi ce, Occupational Therapy, Nutrition, Appliance & Equipment Counties: Clarke, Covington, Forrest, George, Greene, Hancock, Harrison, Jackson, Jasper, Jeff Davis, Jones,

For-profit Wesley Medical Center Home Health Care 229 Methodist Blvd. Hattiesburg, Mississippi 39402 Phone: (601)-268-8450 Fax: (601)-268-5267

Lamar, Lawrence, Marion, Pearl River,

Delores Compston, RN, Administrator Skilled Nursing, Physical Therapy, Speech/audio, Occupational Therapy, Social Services, Aide, Nutrition Respiratory Therapy, Appliance & Equi pment

Forrest, George, Greene, Counties: Hancock, Harrison, Jackson, Lamar, Marion, Pearl River, Perry, & Stone For-profit

# Lauderdal e County

Magna Home Health 1500 Highway 19 North Meridian, Mississippi 39307 Phone: (601)-484-6726 Fax: (601)-483-2421Skilled Nursing, Physical Therapy, Carole Dawson, Administrator Skilled Nursing, Physical Therapy, Aide, Nutrition, Occupational Therapy, Speech/audio & Social Services Counties: Clarke, Jasper, Kemper, Lauderdale, Neshoba, Newton, Scott & Wayne Non-profit

Riley Home Health Services Inc. 1504 20th Avenue Meridian, Mississippi 39301 Phone: (601)-484-3293 Fax: (601)-484-3133 Lynn Joiner, R.N., Administrator Skilled Nursing, Aide, Physical Therapy, Social Services, Speech/audio, Occupational Therapy, Appliance & Equi pment Counties: Clarke, Jasper, Kemper, Lauderdale, Neshoba, Newton, Scott & Wayne For-profit

### Lawrence County

Lawrence County Hospital Home Health Perry, Simpson, Smith, Stone, Walthall & Agency Highway 84 East P. O. Box 788 Monticello, Mississippi 39654 Phone: (601)-587-4051 Fax: (601)-587-1222 Deborah C. Roberts, Administrator Skilled Nursing, Physical Therapy, Aide, Speech/audio, Respiratory Therapy, Social Services, Occupational Therapy, Appliance & Equipment Counties: Amite, Copiah, Covington, Franklin, Jeff Davis, Lamar, Lawrence, Lincoln, Marion, Pike, Simpson, Smith & Walthall Non-profit

# Lee County

North Mississippi Medical Center Home Heal th Agency 600 West Main Street Tupelo, Mississippi 38804 Phone: (662)-791-2499 Fax: (662)-841-3253 Laura Brower, Administrator Occupational Therapy, Aide, Social Services, Nutrition & Speech/audio Counties: Alcorn, Benton, Calhoun, Chickasaw, Choctaw, Clay, Itawamba, Lafayette, Lee, Monroe, Oktibbeha, Pontotoc, Prentiss, Tippah, Tishomingo, Union & Webster Non-profit

# Lincoln County

South Mississippi Home Health Inc., Region II 397 Brookhaven Street P. O. Box 3550 Brookhaven, Mississippi 39601-3550 Phone: (601)-835-1145 Fax: (601)-268-7898Harry Al vi s, Admini strator Karen Utterback, Administrator Skilled Nursing, Aide, Physical Therapy, Speech/audio, Occupational Therapy, Social Service, Nutrition, Appliance & Equi pment Counties: Adams, Amite, Claiborne, Copiah, Franklin, Hinds, Jefferson, Jeff Davis, Lawrence, Lincoln, Marion, Pike and Walthall For-profit

# Marion County

Mari on General Hospital Home Health Agency204 Bay Avenue 906 Sumrall Road P. O. Box 630 Columbia, Mississippi 39429 Phone: (601)-740-2201 Fax: (601)-740-2206Bobby Welborn, Administrator Jerry Howell, Administrator Skilled Nursing, Physical Therapy, Aide, Speech Audio, Occupational Therapy, Nutrition, Social Services, Appliance & Equi pment Counties: Covington, Forrest, Jeff Davis, Non-profit Jones, Lamar, Lawrence, Lincoln, Marion, Pearl River, Perry, Pike, Simpson & Wal thal I Non-profit

# Newton County

Laird Hospital Home Health Agency 215 Peachtree Street Uni on, Mississippi 39365 Phone: (601)-774-5144 Fax: (601)-774-9926 Georgia Buchannan, Administrator Skilled Nursing, Physical Therapy, Aide, Speech/audio, Occupational Therapy & Social Services Counties: Attala, Clarke, Jasper, Kemper, Lauderdale, Leake, Neshoba, Newton, Noxubee, Scott, Smith & Winston For-profit

# Pearl River County

Crosby Memorial Hospital Home Health 801 Goodyear Bl vd. P. O. Box 909 Pi cayune, Mi ssi ssi ppi 39466 Phone: (601)-798-4711 Fax: (601)-749-3187 Skilled Nursing, Physical Therapy, Aide, Speech/audio, Social Services, Occupational Therapy, Appliance & Equi pment Counties Forrest, Hancock, Harrison Lamar, Marion, Pearl River, Stone & Walthall Profit

# Perry County

Perry County General Hospital Home Heal th Agency P.O. Drawer Y Richton, Mississippi 39476 Phone: (601) 788-2912 Fax: (601) -788-6763 Skilled Nursing, Aide, Physical Therapy, Appliance & Equipment Counties: Clarke, Covington, Forrest, George, Greene, Jasper, Jones, Lamar, Perry, Stone & Wayne

# Rankin County

Home Health Care of Mississippi 350 Crossgates Bl vd. P. O. Box 16432 Brandon, Mississippi 39042 Phone: (601)-824-8501 Fax: (601)-824-8519 Robert Hammond, Administrator Skilled Nursing, Physical Therapy, Aide, Speech/audio, Social Services, Occupational Therapy Appliance & Equi pment Counties: Claiborne, Copiah, Hinds, Leake, Madison, Rankin, Scott, Simpson, Smith, Warren & Yazoo For-profit

# Sunflower County

North Sunflower County Hospital Home Heal th 840 North Oak Avenue P. O. Box 369 Ruleville, Mississippi 38771 Phone: (662)-756-4676 Fax: (662)-756-2009Donald Hemeter, Administrator Robert Crook, Administrator Skilled Nursing, Aide, Physical Therapy, Speech Audio, Social Services, Appliance & Equipment Counties: Bolivar, Carroll, Coahoma, Grenada, Holmes, Humphreys, Leflore, Quitman, Sunflower, Tallahatchie & Washington Non-profit

# Warren County

River Region Home Care (Formerly Parkview Home Health) 100 McAuley Drive Vicksburg, Mississippi 39180 Phone: (601)-631-2743 Fax: (601)-631-2366 Physical Therapy, Speech/audio, Allyson Williams, Administrator Skilled Nursing, Physical Therapy, Aide, Social Services, Nutrition, Speech/audio, Occupational Therapy, Respiratory Therapy Appliance & Equi pment Counties: Claiborne, Copiah, Hinds, Issaguena, Jefferson, Sharkey, Warren & Yazoo For-profit

# Washington County

Delta Medical Center Home Health Agency 1314 Hospital Street P. O. Box 5247 Greenville, Mississippi 38701 Phone: (662)-334-2152 Fax: (662)-334-2309 Barton Hove, Administrator Skilled Nursing, Speech/audio, Aide, Occupational Therapy, Social Services, Nutrition & Physical Therapy Bolivar, Issaguena, Sharkey, Sunflower & Washington Non-profit

#### Wayne County

Wayne General Hospital Home Health Agency 920 Matthew Drive P. O. Box 590 Waynesboro, Mississippi 39367 Phone: (601)-735-5500 Fax: (601)-735-5533 Skilled Nursing, Physical Therapy, Aide, Occupational Therapy, Respiratory Therapy, Appliance & Equipment Counties: Clarke, Forrest, Greene, Jasper, Jones, Lauderdale, Perry & Wayne Non-profit

# Winston County

Winston Home Health 530 East Main P. O. Box 967 Louisville, Mississippi 39339 Phone: (662)-773-7575 Fax: (662)-773-9985 Pam Hindman, Administrator Skilled Nursing, Aide, Social Services, Occupational Therapy & Respiratory Therapy Counties: Attala, Calhoun, Carroll, Chickasaw, Choctaw, Clay, Grenada, Kemper, Leake, Lowndes, Neshoba, Noxubee, Oktibbeha & Winston Non-Profit

# State Department of Health Home Health Agencies

Administrator - Will Sorey, M.D. Division Director - David Beck

#### Public Health District I

Northwest Home Health Agency

Region A

309 South Scott Street

P. O. Box 129

Senatobia, Mississippi 38668

Phone: (662)-562-4014 Fax: (662)-562-9535Counties: Benton, Lafayette, Lee,

Counties: DeSoto, Tate & Tunica

Northwest Home Health Agency

Region B

198 Highway 51 North

Batesville, Mississippi 38606

Phone: (662)-563-9334 Fax: (662)-563-7115797 South Jackson Street

Counties: Bolivar, Coahoma, Panola,

Quitman & Sunflower

Northwest Home Health Agency

Region C

327 Highway 51 North, Suite 6

Batesville, Mississippi 38606

Phone: (662)-578-0119 Fax: (662)-576-4799Tombi gbee Home Heal th Agency

Counties: Carroll, Grenada, Leflore, Montgomery, Tallahatchie & Yalobusha

#### Public Health District II

Northeast Home Health Agency

Region B

515 Church Street

P. O. Box 386

Booneville, Mississippi 38829

Phone: (662)-728-5391 (1-800-844-2020)

Fax: (662)-728-0132

Counties: Alcorn, Itawamba, Lee,

Prentiss, Tippah & Tishomingo

Northeast Home Health Agency

Region C

402 Doctor's Drive

P. O. Box 123

New Albany, Mississippi 38652

Phone: (662)-534-5406 (1-800-844-5406)

Fax: (662)-534-9248

Marshall, Pontotoc & Union

#### Public Health District IV

Tombigbee Home Health Agency

Region B

Route 1, Box 104D

Houston, Mississippi 38857

Phone: (662)-456-3791 or (662)-456-3792

Fax: (662)-465-3979

Counties: Calhoun, Chickasaw, Clay,

Monroe & Webster

Region C

400 A Wilkins Wise Road, Suite 1

Columbus, Mississippi 39701

Phone: (662)-328-6158 (1-800-543-5091)

Fax: (662)-328-6382

Counties: Choctaw, Lowndes, Noxubee,

Oktibbeha & Winston

#### Public Health District V

Metro Home Health Agency 2423 North State Street

Jackson, Mississippi 39215

Phone: (601)-576-7975, Fax: (601)-576-7638

Counties: Claiborne, Copiah, Hinds, Issaquena, Madison, Rankin, Sharkey,

Simpson, Warren & Yazoo

#### Public Health District VI

East Central Home Health Agency
Region A
2071 Highway 355 # C
P. 0. 150
Forest, Mississippi 39074
Phone: (601)-469-3043 (1-800-634-2159)
Fax: (601)-469-2996
Counties: Covington, Leake, Rankin, Scott,
Simpson & Smith

East Central Home Health Agency
Region B
Highway 15 North
Decatur, Mississippi 39327
Phone: (601)-635-2647 (1-800-634-2158)
Fax: (601)-635-4175
Counties: Jasper, Neshoba & Newton
Closed

East Central Home Health Agency
Region C
5224 Valley Street
P. O. Box 5464
Meridian, Mississippi 39304
Phone: (601)-483-8509 (1-800-634-2160)
Fax: (601)-484-5053
Counties: Clarke, Jasper, Kemper,
Lauderdale, Neshoba & Newton

#### Public Health District VII

Southwest Home Health Agency
Region A
58 East Franklin
Natchez, Mississippi 39120
Phone: (601)-445-4350 (1-800-537-4159)
Fax: (601)-446-8864
Counties: Adams, Amite, Franklin,
Jefferson, Lincoln & Wilkinson

Southwest Home Health Agency
Region C
612 Delaware Avenue, Suite 11
P.O. Box 645
McComb, Mississippi 39648
Phone: (601)-684-4294 (1-800-537-0907)
Fax: (601)-249-0421
Counties: Amite, Franklin, Lawrence,
Lincoln, Pike & Walthall

#### Public Health District VIII

Southeast Home Health Agency
Region C
502 McInnis Avenue
P. O. Box 489
Leakesville, Mississippi 39451
Phone: (601)-394-2694 Fax: (601)-394-2620
Counties: Greene, Jones, Perry & Wayne

#### Public Health District IX

Coastal Plains Home Health Agency
Region A
15255 Community Road
P. O. Box 3749
Gulfport, Mississippi 39505
Phone: (228)-832-0790 (1-800-844-0790)
Fax: (228)-832-5685
Counties: George, Hancock, Harrison,
Jackson, Pearl River & Stone

# Private Freestanding Home Health Agencies

### Adams County

Serve-U-Home Health Outpatient & Rehab 106 North Canal Street Natchez, Mississippi 39120 Phone: (601)-442-8272 Fax: (601)-445-0142Floreice A. Sutton, Administrator Frank B. McCune, MD, Administrator Skilled Nursing, Aide, & Social Services Adams, Claiborne, Franklin, Counties: & Jefferson For-profit

#### Attala County

MHC of Central Mississippi (Formerly Tri-County Home Health of Miss) 113 Northside Shopping Center Kosci usko, Missi ssi ppi 39090 Phone: (662)-289-2091 Fax: (662)-289-2106104 Legi on Avenue Charlene Gray, Administrator Skilled Nursing, Aide, Physical Therapy, Social Services, Occupational Therapy, & Speech/Audi o Counties: Attala, Carroll, Choctaw, Holmes, Leake, Madison, Montgomery, Neshoba, Oktibbeha, Scott, Webster & Wi nston For-profit

#### Bolivar County

Continue Care Home Health, II., Inc. 810 East Sunflower Road, Suite Q P. O. Box 432 Cleveland, Mississippi 38732 Phone: (662)-846-7693 (1-800-331-8533) Fax: (662)-827-2869 Ann Williamson, Administrator Skilled Nursing, Physical Therapy, Aide, Occupational Therapy, Speech/audio, & Social Service Counties: Bolivar, Carroll, Coahoma, Grenada, Humphreys, Leflore, Quitman, Sunflower, Tallahatchie & Washington For-profit

Delta Community Home Health Agency 702 Martin Luther King Road P. O. Box 900 Mound Bayou, Mississippi 38762 Phone: (662)-741-2906 Fax: (662)-741-2700 Skilled Nursing, Aide, Speech/audio, Social Services, Physical Therapy & Nutri ti on Counties: Bolivar, Coahoma, Leflore, Quitman, Sunflower, Tallahatchie & Washington Non-profit

#### Calhoun County

Gilberts Home Health of Calhoun City (Formerly Alexander's Home Health Agency) P. O. Box 512 Calhoun City, Mississippi 38916 Phone: (662)-628-6657 Fax: (662)-628-6658 Joann Gonzales, Administrator Skilled Nursing, Physical Therapy, Ai de, Speech/audi o, Soci al Servi ces, Occupational Therapy, Appliance & Equipment Counties: Calhoun, Carroll, Chickasaw, Choctaw, Clay, Grenada, Lafayette, Lee, Monroe, Montgomery, Oktibbeha, Pontotoc, Union, Webster & Yalobusha For-profit

#### DeSoto County

Medshares Home Care of Southwest Tenn. 8705 B Northwest Drive, Suite 11 Southaven, MS 38671 Phone: (662)-393-0109 Fax: (662)-373-4306 Cathy Brady, R.N., Administrator Skilled Nursing, Aide, Speech/audio, Social Services, Physical Therapy, Nutrition & Occupational Therapy Benton, DeSoto, Marshall, Panola Tate & Tunica For-profit

# Forrest County

Home Health Care Systems 6130 Highway 98 West P. O. Box 1956 Hatti esburg, Mississippi 39402 Phone: (601)-544-2903 Fax: (601)-582-5241Skilled Nursing, Home Health Aide, W. A. Payne, Administrator Skilled Nursing, Physical Therapy, Aide, Speech/audio, Social Service, Nutrition, Occupational Therapy, Appliance & Equi pment Counties: Covington, Forrest, George, Greene, Jasper, Jeff Davis, Jones, Lamar, Marion, Pearl River, Perry, Smith, Stone, Walthall & Wayne For-profit

# Harrison County

For-profit

Kare-In Home Health Services 221 Beauvior Road Biloxi, Mississippi 39531 Phone: 228-388-0070 Fax: Clay Blalack, Administrator Skilled Nursing, Physical Therapy, Occupational Therapy, Speech/audio, Aide, Social Services & Nutrition Counties: George, Hancock, Harrison, Jackson & Stone

Quality Home Health Care of the Gulf Coast, Inc. 1001 Howard Avenue P. O. Box 191 Biloxi, Mississippi 39530 228-374-2273 Fax: Eleanor A. Rogers, Administrator Skilled Nursing, Speech/audio, Aide, Physical Therapy, Social Service, For-profit Occupational Therapy, Nutrition, Respiratory Therapy, Appliance & Equi pment Counties: George, Hancock, Harrison, Jackson, Pearl River & Stone For-profit

Saad's Home Health Agency 814 Vieux Marche P. O. Box 1280 Biloxi, Mississippi 39530 Phone: 228-432-8855 Fax: 228-432-0010 Dorothy Saad Dunning, R.N., Administrator Physical Therapy, Speech/audio, Occupational Therapy, Social Services, Appliance & Equipment Counties: George, Greene, Hancock, Harrison, Jackson, Pearl River, Perry & Stone For-profit

Unicare Home Health of Mississippi 942 Beach Bl vd. Gulfport, Mississippi 39507 Phone: (228)-897-7970 Wanda Matthews, Administrator Skilled Nursing, Aide, Physical Therapy, Occupational Therapy, Speech/audio, Social Service, 228-385-7296 Appliance & Equipment Counties: George, Green, Hancock, Harrison, Jackson, Pearl River & Stone For-profit

# Hinds County

Serve-U Home Health Agency

6204 North State Street Jackson, Mississippi 39206 Phone: 601-956-3214 Fax: 601-957-1032 Frank B. McCune, MD, Administrator Skilled Nursing, Aide, Social Services, Appliance & Equipment 228-374-6673Counties: Copiah, Hinds, Holmes, Leake, Madison, Rankin, Scott, Simpson, Warren & Yazoo Closed April 1, 2000

Sta-Home Health Agency, Inc. 406 Briarwood Drive, Building 200 Jackson, Mississippi 39206 Phone: (601)-956-5100 Fax: (601)-956-3003225 Community Drive David Herrington, Administrator Skilled Nursing, Aide, Physical Therapy, Speech/audio, Social Services, Occupational Therapy Counties: Claiborne, Copiah, Hinds, Holmes, Leake, Madison, Rankin Scott, Simpson, Smith, Warren & Yazoo For-profit

Van Winkle Home Health Care, Inc. 5 Old River Place, Suite 105 Jackson, Mississippi 39202 Phone: (601)-948-7800 Fax: (601)-948-7806 Nolan Aikens, Administrator Skilled Nursing, Aide, Physical Therapy, Speech/audi o, Soci al Servi ces & Occupational Therapy Counties: Claiborne, Copiah, Franklin, Hinds, Jefferson, Jeff Davis, Lawrence, For-profit

# Humphreys County

Mid-Delta Home Health Agency 405 Hayden Street P. O. Box 373 Bel zoni, Mississippi 39038 Phone: (662)-247-1254 Fax: (662)-247-2806Lee County Clara Reed, Administrator Skilled Nursing, Physical Therapy, Aide, Speech/audio, Social Service, Occupational Therapy & Nutrition Bolivar, Carroll, Holmes, Counties: Humphreys, Issaguena, Leflore, Madison, Sharkey, Sunflower, Washington & Yazoo For-profit

# Jefferson County

Medgar Evers Home Health Agency P. O. Box 699 Fayette, Mississippi 39069 Phone: (601)-786-3955 Fax: (601)-786-9814 Mary T. Irving, Administrator Skilled Nursing, Aide, Social Services, Physical Therapy & Speech/audio Counties: Adams, Amite, Claiborne, Copiah, Franklin, Jefferson, Lincoln, Warren & Wilkinson Non-profit

# Leake County

Sta-Home Health Agency, Inc. 735 Highway 35 South P. O. Box 366 Carthage, Mississippi 39051 Phone: (601)-267-8333 Fax: (601)-267-9787 Susan Triplett, Administrator Lincoln, Pike, Rankin, Simpson & Warren Skilled Nursing, Aide, Physical Therapy, Speech/audio, Social Services, & Occupational Therapy Counties: Attala, Covington, Jasper, Lauderdal e, Leake, Madi son, Neshoba Newton, Rankin, Scott, Simpson, Smith & Wi nston For-profit

> Gilbert's Home Health Agency, Inc. 2633 Lawndale Drive P. O. Box 4208 Tupelo, Mississippi 38803 Phone: (662)-844-9725 Fax: (662)-680-3685 Joey Spearman, Administrator Skilled Nursing, Physical Therapy, Aide, Speech/audio, Occupational Therapy, & Social Services Counties: Alcorn, Benton, Calhoun, Chickasaw, Clay, Itawamba, Lafayette, Lee, Marshall, Monroe, Pontotoc, Prentiss, Tippah, Tishomingo & Union For-profit

#### Leflore County

Sta-Home Health Agency, Inc. 205 1/2 Wal thal I P. O. Box 1783 Greenwood, Mississippi 38930 Phone: 662-453-7559 Fax: 662-453-9775 Joan Hamilton, Administrator Skilled Nursing, Aide, Speech/audio, Physical Therapy, Social Services & Occupational Therapy Counties: Attala, Bolivar, Carroll, Grenada, Holmes, Humphreys, Leflore, Montgomery, Quitman, Sunflower, For-profit Tallahatchie, Washington & Yalobusha For-profit

#### Lowndes County

Gilberts Home Health of Columbus (Formerly Alexander's Home Health Agency) Ida J. Haworth, Administrator 2900 Bluecutt Road, Suite 1 P. O. Box 8700 Columbus, Mississippi 39705 Phone: 662-327-9669 Fax: 662-327-1487 Joey Spearman, Administrator Skilled Nursing, Aide, Physical Therapy, Speech/audio, Social Services, Occupational Therapy, Appliance & Equi pment Counties: Chickasaw, Choctaw, Clay, Kemper, Lowndes, Monroe, Noxubee, Oktibbeha, Webster & Winston

# Tallahatchie County

For-profit

For-profit

15 South Square P. O. Box 527 Charleston, Mississippi 38921 Phone: (662)-247-1254 Fax: (662)-247-2806 Clara Reed, Administrator Skilled Nursing, Physical Therapy, Aide, Speech/audio, Social Services, Nutrition Washington & Yazoo & Occupational Therapy Counties: Bolivar, Calhoun, Carroll, Coahoma, Grenada, Lafayette, Leflore, Montgomery, Panola, Quitman, Sunflower, Tallahatchie, Tate, Tunica & Yal obusha

Mid-Delta Home Health of Charleston

#### Warren County

Gentiva Health Services (Formerly Olsten Health Services) 920 Farmer Street Vicksburg, Mississippi 39180 Phone: 601-636-6606 Fax: 601-636-7926 Helen McGehee, Administrator Skilled Nursing, Physical Therapy, Aide, Speech/audio & Occupational Therapy Counties: Claiborne, Copiah, Hinds, Issaquena, Leake, Madison, Rankin, Scott, Sharkey, Simpson, Warren & Yazoo

Haworth Home Health Agency, Inc. 1905 Mission 66, Suite B P. O. Box 910 Vicksburg, Mississippi 39180 Phone: 601-634-6672 Fax: 601-634-6688 Skilled Nursing, Physical Therapy, Aide, Speech/audio, Social Services, Occupational Therapy, Nutrition, Appliance & Equipment Claiborne, Copiah, Hinds, Counties: Issaquena, Jefferson, Sharkey, Warren & Yazoo For-profit

#### Washington County

Continue Care Home Health, Inc. 207 East Avenue South P. O. Box 394 Hollandale, Mississippi 38748 Phone: 662-827-2226 or 662-827-7661 Fax: 662-827-2869 Patricia Jones, Administrator Skilled Nursing, Physical Therapy, Aide, Speech/audio, Social Service & Occupational Therapy Counties: Bolivar, Holmes, Humphreys, Issaquena, Leflore, Sharkey, Sunflower, For-profit

# Memphis Home Health Agencies Providing Services in Mississippi

Alliance Home Care
6400 Shel by View Drive #101
Memphis, Tennessee 38134
Phone: 901-380-8100 Fax: 901-380-8140
Kathleen Fly, Administrator
Skilled Nursing, Aide, Social Services,
Physical Therapy, Speech/Audio &
Occupational Therapy
Counties: Benton, DeSoto, Marshall, Tate
& Tunica
Non-profit