1999 Report on Institutions for the Aged or Infirm

Licensed by
Division of Health Facilities Licensure and Certification
August 2000

1999

Annual Report on

Institutions for the Aged or Infirm

Li censed by

Mississippi State Department of Health P.O. Box 1700 Jackson, Mississippi 39216

Published August 2000

Health Facilities Licensure and Certification Vanessa Phipps, Chief

and

Public Health Statistics Nita Gunter, Director

Table of Contents

Prerace	
Map I:	Distribution of Nursing Facilities by County as of December 31, 1999
Table I:	Nursing Facility Bed Count, Patient Census, Patients Served, and New Admissions as of December 31, 1999
Table II:	Nursing Facility Ownership and Percentage Distribution by Number of Nursing Homes and Licensed Beds as of December 31, 1999
Table III:	Nursing Facility Employees and Percentage Distribution by Title and Whether Full-Time or Part-Time as of December 31, 1999
Table IV:	Licensed Bed Capacity and Beds Set Up and Staffed for Nursing Facilities as of December 31, 1999
Table V:	1999 Nursing Facility Licensed Beds, Occupancy Rates and Average Daily Census1
Table VI:	Nursing Facility Bed Count by County and Type of Accommodation as of December 31, 1999
Table VII:	Nursing Facility Bed Count and Percentage Distribution by Type of Accommodation as of December 31, 1999
Table VIII:	Nursing Facilities by Bed Size as of December 31, 19992
Map II:	Distribution of Nursing Facilities by Bed Size and County as of December 31, 1999
Table IX:	Nursing Facilities by Bed Size and County as of December 31, 19992
Table X:	Patients Served During 1999 in Nursing Facilities by Age and Sex
Table XI:	Number of Nursing Facility Patients by Sex2
Table XII:	Ambulation Status of Patients in Nursing Facilities as of December 31, 1999 and Total Days of Patient Care During 1999
Table XIII:	1999 Nursing Facility Admissions by Place from Which Admitted
Table XIV:	1999 Nursing Facility Admissions by Fee Source
Table XV:	Destination of Patients Discharged from Nursing Facilities During 19992
Table XVI:	Selected Nursing Facility Data by County2

Map III:	Distribution of ICF/MRs by County as of December 31, 1999
Table XVII:	ICF/MR Bed Count, Patient Census, Patients Served, and New Admissions as of December 31, 1999
Table XVIII:	ICF/MR Ownership and Percentage Distribution by Number of Nursing Homes and Licensed Beds as December 31, 1999
Table XIX	ICF/MR Employees and Percentage Distribution by Title and Whether Full-Time or Part-Time as of December 31, 1999
Table XX:	Licensed Bed Capacity and Beds Set Up and Staffed for ICF/MRs as of December 31, 19993
Table XXI:	1999 ICF/MR Licensed Beds, Occupancy Rates and Average Daily Census
Table XXII:	ICF/MR Bed Count by County and Type of Accommodation as of December 31, 19993
Table XXIII:	ICF/MR Bed Count and Percentage Distribution by Type of Accommodation as of December 31, 1999
Map IV:	Distribution of ICF/MRs by Bed Size and County as of December 31, 1999
Table XXIV:	ICF/MRs by Bed Size as of December 31, 19993
Table XXV:	ICF/MRs by Bed Size and County as of December 31, 19993
Table XXVI:	ICF/MR Patients Served During 1999 by Age and Sex4
Table XXVII:	Number of ICF/MR Patients by Sex4
Table XXVIII:	Ambulation Status of ICF/MR patients as of December 31, 1999 and Total Days of Patient Care During 19994
Table XXIX:	1999 ICF/MR Admissions During 1999 by Place from Which Admitted4
Table XXX:	1999 ICF/MR Admissions by Fee Source4
Table XXXI:	Destination of Patients Discharged from ICF/MRs During 19994
Table XXXII:	Selected ICF/MR Data by County4
Map V:	Distribution of Psychiatric Residential Treatment Facilities by County as of December 31, 19994
Table XXXIII:	Psychiatric Residential Treatment Facility Bed Count, Patient Census, Patients Served, and New Admissions as of December 31, 19994

Table XXXIV:	Psychiatric Residential Treatment Facility Ownership and Percentage Distribution by Number of Nursing Homes and Licensed Beds as December 31, 19994
Tabl e XXXV:	Psychiatric Residential Treatment Facility Employees and Percentage Distribution by Title and Whether Full-Time or Part-Time as of December 31, 19994
Table XXXVI:	Licensed Bed Capacity and Beds Set Up and Staffed for Psychiatric Residential Treatment Facilities as of December 31, 19994
Table XXXVII:	1999 Psychiatric Residential Treatment Facilities Licensed Beds, Occupancy Rates and Average Daily Census4
Table XXXVIII:	Psychiatric Residential Treatment Facility Bed Count by County and Type of Accommodation as of December 31, 19994
Table XXXIX:	Psychiatric Residential Treatment Facilities by Bed Size as of December 31, 19994
Table XL:	Patients Served During 1999 in Psychiatric Residential Treatment Facilities by Age and Sex5
Table XLI:	Number of Psychiatric Residential Treatment Facility Patients by Sex5
Table XLII:	Ambulation Status of Patients in Residential Treatment Facility as of December 31, 1999 and Total Days of Patient Care During 19995
Table XLIII:	1999 Psychiatric Residential Treatment Facility Admissions by Place from Which Admitted5
Table XLIV:	1999 Psychiatric Residential Treatment Facility Admissions by Fee Source5
Table XLV:	Destination of Patients Discharged from Psychiatric Residential Treatment Facilities5
Table XLVI:	Selected Psychiatric Residential Treatment Facility Data by County5
Map VI:	Distribution of Personal Care Homes by County as of December 31, 19995
Table XLVII:	Personal Care Homes, Bed Count, Patient Census, Patients Served, and New Admissions as of December 31, 19995
Table XLVIII:	Personal Care Home Ownership and Percentage Distribution by Number of Personal Care Homes and Licensed Beds as of December 31, 19995
Table XLIX:	Personal Care Home Employees and Percentage Distribution by Title and Whether Full-Time or Part-Time as of December 31, 1999

Table L:	Licensed Bed Capacity and Beds Set Up and Staffed for Personal Care Homes as of December 31, 1999
Table LI:	1999 Personal Care Home Licensed Beds, Occupancy Rates and Average Daily Census6
Table LII:	Personal Care Home Bed Count by County and Type of Accommodation as of December 31, 19997
Table LIII:	Personal Care Home Bed Count and Percentage Distribution by Type of Accommodation as of December 31, 1999
Table LIV:	Personal Care Homes by Bed Size as of December 31, 1999
Map VII:	Distribution of Personal Care Homes by Bed Size and County as of December 31, 1999
Table LV:	Personal Care Homes by Bed Size and County as of December 31, 1999
Table LVI:	Patients Served During 1999 in Personal Care Homes by Age and Sex
Table LVII:	Number of Personal Care Home Patients by Sex7
Table LVIII:	Ambulation Status of Patients in Personal Care Homes as of December 31, 1999 and Total Days of Patient Care During 1999
Table LIX:	1999 Personal Care Home Admissions by Place from Which Admitted
Table LX:	1999 Personal Care Home Admissions by Fee Source
Table LXI:	Destination of Patients Discharged from Personal Care Homes During 19998
Table LXII:	Selected Personal Care Home Data8
Appendi x A:	Questi onnaire and Instructions8
Appendi x B:	Table I for Years 1961 - 1995
Appendi x C:	Licensed and Certified Long-Term Care Facilities as of December 31, 199910

Preface

Skilled Nursing Facilities

Overvi ew

One-hundred eighty-one licensed skilled nursing facilities, 13 intermediate care facilities for the mentally retarded, 4 psychiatric residential treatment facilities and 194 licensed personal care homes responded to the 1999 survey. The data in this report is based upon the information supplied by these respondents.

Four nursing facilities changed names during the reporting period.

Old Name New Name

Centreville Healthcare Center Lakeland Nursing Center Pinehaven Care Center Restful Acres Beverly Healthcare Center - Centreville Beverly Healthcare Center - Lakeland Care Center of Clinton Pine View Health Care Center

The following nursing facilities changed licensed bed capacity during the reporting period:

Benchmark Heal thcare from 109 to 119 Beverly Healthcare Eupora from 99 to 109 Beverly Healthcare Southwest from 120 to 130 Bruce Nursing Center from 28 to 31 Claiborne County Nursing Center from 73 to 75 The Courtyards Nursing Center from 60 to 66 (April 1, 2000) Crawford Nursing Home from 71 to 79 Greenbough Nursing Center from 60 to 66 Haven Hall Healthcare Center from 66 to 73 Jaquith Nursing Home from 452 to 479 Jasper County Nursing Home from 104 to 107 Kemper Community Hospital from 19 to 21 The Myrtles Healthcare Facility from 81 to 89 NMMC Baldwyn Nursing Facility from 97 to 99 Perry County Hospital Nursing Center from 66 to 73 Reginald P. White Nursing Center from 226 to 228 Walter B. Crook from 42 to 47 Webster Health Services from 33 to 36

The Windsor Place Nursing and Rehabilitation Center, a 60 bed facility in Lowndes County, was licensed February 2, 1999.

Map I shows that 79 counties are served by nursing care homes. This coverage represents 96.3% of all 82 Mississippi counties leaving 3.7% or 3 counties without nursing home facilities of some type. These counties are: Amite, Carroll, and Issaquena.

Since 1981, personal care home data has been shown and discussed separately to give a clearer picture of nursing care homes in Mississippi. Also, the classification of nursing homes was changed in 1981 making comparisons of data collected before and after 1981 difficult. Nursing home classifications changed again in 1989. Now nursing homes are either licensed as skilled nursing facilities, intermediate/care facilities for the mentally retarded, or psychiatric residential treatment facilities.

In order to more accurately reflect data for current and subsequent years, Table I for years 1961-1996 is a separate table found in Appendix B. There were 17,631 skilled nursing facility beds. This figure represents an increase of 184 beds from the previous year. Crawford Nursing Home was not licensed during 1998 a was not included in the total.

The total patient census on December 31, 1999, was 16,588. This represents a statewide skilled nursing facility occupancy rate of 93.9%. The patient count also represents an average of 91.6 patients per nursing home.

The total number of patients served during the year, 28,003, was an increase of 205 from 1998. New admissions to nursing homes increased by 180 patients.

Ownershi p

Table II shows that 128 or 70.7% of the nursing homes had proprietary ownership and accounted for 71.5% of all licensed nursing home beds. In contrast, nonprofit nursing homes accounted for 31 or 17.1% of all nursing homes and 14.4% of the licensed nursing home beds. The remaining 22 or 12.1% of nursing homes were publicly owned and leased with 14% of the licensed nursing home beds.

Empl oyees

Table III shows that 18,456 people were employed in Skilled Nursing Facilities in Mississippi in 1999. Full-time employees were 14,884 or 80.6% of this number while 3,572 or 19.4% were part-time employees. Nursing service employees including R.N.s, L.P.N.s, Aides, and Orderlies accounted for 12,043 or 65.2% of the total number of employees.

Beds

Table IV lists the 181 skilled nursing facilities in alphabetical order, showing that all but 31 of the 17,631 licensed nursing home beds are set up and staffed. County of location is also shown.

Table V shows a state skilled nursing facility occupancy rate of 93.8%, and an average daily census of 16,511.1. Occupancy rates are calculated on licensed beds, therefore occupancy rates calculated on beds set up and staffed would be higher.

Tables VI gives a breakdown by county of the number of licensed nursing home beds and the type of accommodation available by number of beds set up and

staffed. The county having the most Skilled Nursing Facility beds was Hinds, with 1,471 beds licensed and 1,470 set up and staffed for use.

Table VII shows that there were 17,631 licensed nursing care beds in Mississippi, an increase of 184 beds over 1998. Semi-private rooms accounted for 13,720 or 78% of the beds set up and staffed; private rooms accounted for 2,393 or 13.6% and wards accounted for 1,487 or 8.4%.

Table VIII shows that 91 or 50.3% of all nursing care facilities had between 60 and 119 beds, 60 facilities or 33.2% had between 120-179 beds, 18 facilities or 10% had less than 60 beds, 10 or 5.5% had between 180 and 239, and two facilities had more than 240 beds. Map II gives a pictorial view of the distribution of Skilled Nursing Facilities by bed size and county and Table IX shows the bed count groups by county.

Patient Characteristics

Table X shows that there were 28,003 patients served by the 181 nursing homes in Mississippi during 1999, for an average of 155 patients served per facility. There was an increase of 205 patients reported served in 1999 than 1998. There were 21,507 patients, age 75 years and older, accounting for 76.8% of all patients served. Females comprised 19,744 or 70.5% of the patients served during 1999.

Beginning and ending patient census by sex are shown in Table XI. On December 31, 1999 there were 16,588 patients in skilled nursing facilities.

Total patient days are shown in Table XII along with the ambulation status of nursing home patients. During 1999 nursing homes reported 6,026,899 patient days, a slight increase from 5,991,645 patient days reported in 1998. Approximately 47% skilled nursing facility patients were ambulant.

New Admissions

Table XIII indicates that 11,460 new patients were admitted in 1999, for an average of 63 new admissions per facility. New admissions increased by 280. Admissions from hospitals accounted for 7,515 or 65.6%; admissions from own or relatives home accounted for 1,871 or 16.3; admissions from another nursing home accounted for 1,233 or 11.2% and the remaining 791 or 6.9% were admitted from other places.

Source of Payments

Table XIV reveals the fee sources for the 11,460 new admissions in 1999. The combined 9,416 Medicare and Medicaid funded patients were 82.2% of all fee sources. One thousand four hundred thirty-three or 12.5%, of admissions were self-pay. VA sponsored admissions were 326 or 2.8% of fee sources. Other sources of pay accounted for 2.4 percent of the total.

Discharges and Deaths

Table XV shows that live discharges accounted for 67.7% of patients discharge from nursing homes. The majority of these were to hospitals 44.6%, or homes 30.7% Approximately 16% were transferred to another nursing facility, and the remaining 8.5% were discharged to other locations.

Table XVI displays total patient days, total admissions and total patients served by county for skilled nursing facilities.

Intermediate Care Facilities for the Mentally Retarded

Map III shows the Location of the 13 LCF/MRs. Jones County has the most LCF/MRs with 4, followed by Simpson County with 2, Coahoma County, Harrison County, Lafayette County, Lincoln County, Madison County, Oktibbeha County and Rankin County with 1 each.

ICF/MR licensed beds increased from 2,480 in 1998 to 2,538 in 1999. Approximately 26% of ICF/MR beds are located in Jones County.

The following five facilities changed bedsize during the reporting period:

Hudspeth Regional Center from 355 to 375 W. L. Jaquith ICF/MR from 190 to 198 Pecan Grove ICF/MR from 256 to 267 South Miss. Regional Center 240 to 260 Woodlane from 389 to 390

The total patient census on December 31, 1999, was 2,484. This represents an ICF-MR occupancy rate of 96.7%. The patient count also represents an average of 191.1 patients per facility.

The total number of patients served during the year, 2,740 was an increase of 75 from 1998.

Ownershi p

Table XVIII shows that 6 or 46.2% of the ICF/MRs were publicly owned and accounted for approximately 49% of all licensed ICF/MR beds. Proprietary ownershi accounted for 6 or 36% of the homes. The remaining 375 beds were non-profit.

Empl oyees

Employees at ICF/MRs are depicted in Table XIX. In 1999 4,008 people were employed at ICF/MR facilities. Approximately 95% of the employees are full-time. Nursing service employees including R. N. s, L. P. N. s, Aides, and Orderlies accounted for 2,404 or 60% of the total number of employees.

Beds

Table XX lists the 13 nursing homes in alphabetical order, showing that all but 28 of the 2,538 licensed nursing home beds are set up and staffed. County of location is also shown.

Licensed beds, occupancy rates and average daily census are shown by county in Table XXI. Occupancy rates are calculated on licensed beds, therefore occupancy rates calculated on beds set up and staffed would be higher.

The state ICF-MR occupancy was 96.7% and the average daily census was 2,447.6.

Table XXII gives a breakdown by county of the number of licensed nursing home beds and the type of accommodation available by number of beds set up and staffed. The county having the most ICF/MR beds was Jones, with 661 beds licensed, followed by Lafayette County with 390 beds, Rankin County with 375, Simpson with 316 beds, Harrison with 260, Lincoln with 140 and Coahoma, Madison ar Oktibbeha with 132 each.

Table XXIII shows that there were 2,538 licensed ICF/MR beds in Mississippi. Semi-private rooms accounted for 1,454 or 57.9% of the beds set up and staffed; wards accounted for 987 or 39.3%; and private rooms accounted for 69 or 2.8%.

Map IV gives a pictorial view of the distribution of ICF/MRs by bed size and county. Table XXIV shows that 6 or 46.2% of all nursing care facilities had between 120 and 179 beds, 4 facilities had more than 240 beds, 1 or 7.7% had between 180 and 239, and 2 had between 60-119 or 15.4%. A county listing of licensed beds by type is depicted in Table XXV.

Patient Characteristics

Table XXVI shows that there were 2,740 patients served by the 13 ICF/MRs in Mississippi during 1999, for an average of 210 patients served per facility. There was a slight decrease of patients reported served in 1999 than 1998. Approximately 65% of ICF/MR patients were under 45 years of age, 27.9% were aged 4 to 64, and 7.1% were aged 65 and older. Males made up 57.4% of the ICF/MR population.

Beginning and ending patient census by sex are shown in Table XXVII. On December 31, 1998 there were 2,409 patients in ICF/MRs, and on December 31, 1999 there were 2,484 patients in ICF/MRs.

Total patient days by classification are shown in Table XXVIII along with the ambulation status of ICF/MR patients. During 1999 ICF/MRs reported 893, 381 patient days, a slight increase from 862, 708 patient days reported in 1998. Approximately 79% ICF/MR patients were ambulant.

New Admissions

Table XXIX indicates that 331 new patients were admitted in 1999, for an average of 25 new admissions per facility. New admissions increased by 2. Admissions from home or relatives home accounted for 195 or 58.9% of all new admissions, 28 or 8.5% were admitted from hospitals, 65 or 19.6% were admitted from other nursing homes. The remaining 43 admissions, 13%, were admitted from other places.

Source of Payments

Table XXX reveals the fee sources for the 331 new admissions in 1999. Approximately 93% were Medicaid admissions. The remaining 9.7% came from Medicare, patients and/or relatives and other sources.

Discharges and Deaths

Live discharges decreased while deaths increased slightly from 1998's statistics. Total number of live discharges and deaths shown in Table XXXI. ICF/MR live discharges accounted for 87.1%. The majority of live discharges, 52%, were to homes, 9% were discharged to hospitals, 29.6% were transferred to another nursing home, and 9.4% were discharged to other places.

Table XXXII displays total patient days, total admissions and total patients served by county for ICF/MRs.

Psychiatric Residential Treatment Facilities

Map V shows the location of the 4 psychiatric residential treatment facilities. BHC Sand Hill Hospital closed during 1999.

Total patient census on December 31, 1999 was 142. This represents a decrease over 1998.

Ownershi p

Table XXXIV shows that 50% of the 166 beds were proprietary and 50% were nonprofit.

Empl oyees

Employees at psychiatric residential treatment facilities are depicted in Table XXXV. In 1999 381 people were employed, of which 76% were full-time. Nursing service employees including R.N.s, L.P.N.s, Aides and Orderlies accounted for 237 or 62.2% of the total number of employees.

Beds

Table XXXVI shows that all 166 licensed beds are set up and staffed.

Licensed beds, occupancy rates and average daily census are shown by county in Table XXXVII. The state psychiatric residential treatment facility occupancy rate was 82.6% and average daily census was 140.2.

Table XXXVIII gives a breakdown by county of the number of licensed psychiatric residential treatment facility beds and the type of accommodation available by number of beds set up and staffed.

Table XXXIX shows that there were 166 licensed psychiatric residential treatment facility beds in Mississippi. Semi-private rooms accounted for 126 or 75.9% of the beds set up and staffed, wards accounted for 40 or 24.1%.

Patient Characteristics

Table XL shows that there were 476 patients served by the 4 facilities. All patients were under 18.

Beginning and ending patient census by sex are shown in Table XLI. On December 31, 1998 there were 144 patients in psychiatric residential treatment facilities and on December 31, 1999 there were 142 patients.

Total patient days are shown in Table XLII along with ambulation status. There were 51,160 patient days reported in 1999 and all 142 patients were ambulant.

New Admissions

Of the 332 new patients admitted during 1999, 36.4% were admitted from hospitals, 25% were admitted from home, 15.4% were admitted from another nursing home and the remaining 23.2% were admitted from other places.

Source of Payments

Table XLIV reveals that 302, 91%, new admissions during 1999 were admitted under Medicaid. The remaining 9% were admitted by other sources.

Discharges and Deaths

Of the 334 discharges, 59% returned home, 29.9% transferred to other places, 5.1% transferred to another nursing home and the remaining 6.0% was discharged to hospitals.

Table XLVI displays total patient days, total admissions and total patients served by county.

Personal Care Homes

One hundred ninety-four personal care homes responded to the survey, which represents an increase of 20 over those responding in 1998. Map VI shows the distribution by county of licensed personal care homes. The following 33 personal care homes opened during 1999.

County	Personal Care Home
Adams Alcorn Bolivar Forrest	Prosperity House Country Cottage Assisted Living Lawson Personal Care Home Loyalton of Hattiesburg Pine Meadow Personal Care Home
Harri son Hi nds	Loyalton of Biloxi Ammon's Personal Care Home Catherine's Personal Care Home Jordan's Personal Care Home Meena's Personal Care Home Trace Point Assisted Living Virgie Care Assisted Living
Jackson	Alternative Personal Care Home The Gardens Assisted Living Facility Settlers Point
Kemper Lawrence Lee Li ncol n Marshal I Monroe Panol a Pearl Ri ver Pi ke Ranki n Warren	Kemper Community Personal Care Home Heritage Manor Personal Care Home Samaritan Garden Personal Care Assisted Living New Dawn Retirement Center Christopher's Personal Care Home Garden Suites Assisted Living Fairfield of Batesville Southern Pines Assisted Care Beverly Healthcare Southwest Personal Care Heritage House of Castlewoods Belmont Place Heritage Gardens
Washi ngton Wayne Webster	Magnolia Gardens of Greenville Wellington Place of Greenville Azalea Place Chestnut Log Personal Care Home Eupora Personal Care
Wi nston	Serenity House

The following 7 personal care homes changed names during 1999.

New Name
Best Quality Care
Central Miss. Personal Care Home
Magnolia South Personal Care Home
Old Name
Quality Care Personal Home
Bradley/Cain Personal Care Home
Angel Personal Care Home

New Name Old Name

O'Brian Personal Care Home East Park View Healthcare Personal Care Ridgeland Point Assisted Living Vicker's Personal Care Home Fulgham's Personal Care Home Restful Acres Ridgeland Court Spring Valley Personal Care Home

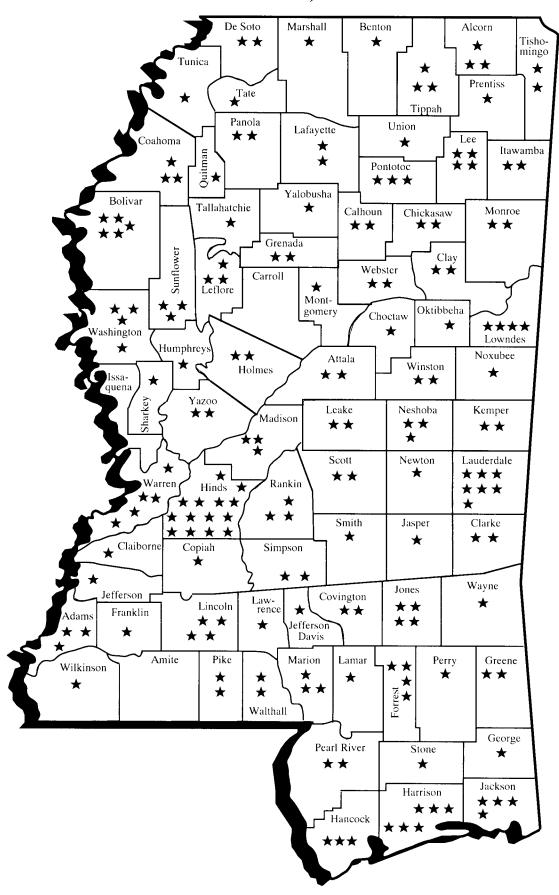
The following 20 personal care homes changed licensed bed capacity during the reporting period.

	1998 Beds	1999 Beds
Arnold's Personal Care Home	16	15
Atwood Personal Care Home	14	24
Benchmark Personal Care	43	33
Billdora Personal Care Home	10	4
Box Personal Care Home	5	7
Brookwood Villa Personal Care Home	7	20
Cantrell's Personal Care Home	16	15
Dale Personal Care Home #2	30	53
Gena's Four Season	9	8
Haven Hall Healthcare Center	30	23
Jackson's Personal Care Home	11	6
Rev. McAllister's Personal Care Home	12	11
Magnolia Place	26	39
The Myrtles Personal Care Home	37	11
Ramsey Springs Village	17	31
Ri verbi rch Resi dence	11	22
Smith Manor	8	12
Sougl angi ana PI ace	9	10
Star B Rest Personal Care Home	15	23
TLC Personal Care Home	7	14

The following 12 personal care homes closed or did not respond to the survey.

George	Benndal e
Hi nds	Crawford Place
	Walker's Personal Care Home
	Emma Wheeler's Personal Care Home
Jasper	South Magnolia Care
Lowndes	Dale Personal Care Home #1
Monroe	Personal Place Assisted Living
Okti bbeha	Country Care Personal Care Home
Pearl River	Seni or Retreat
Smi th	Meadow Ridge Personal Residence
Uni on	Best Friends Personal Care Home
	Haven Hill

Map I
Distribution of Nursing Facilities by County
As of December 31, 1999



8-21-00

Table I

Nursing Facility Bed Count, Patient Census, Patients Served, and New Admissions as of December 31, 1999

	1997	1998	1999
Counties with Nursing Facilities on December 31:	79	79	79
Nursing Homes on December 31:	179	179*	181
Bed Count on December 31:	17, 335	17, 376	17, 631
Patients on December 31:	16, 576	16, 508	16, 588
Patients Served During the Year:	27, 211	27, 798	28, 003
New Admissions During the Year:	10, 957	11, 280	11, 460
Live Discharges During the Year:	7, 144	7, 670	7, 729
Deaths During the Year:	3, 491	3, 620	3, 686
Patient Days During the Year: 5,	967, 856	5, 991, 645	6, 026, 899

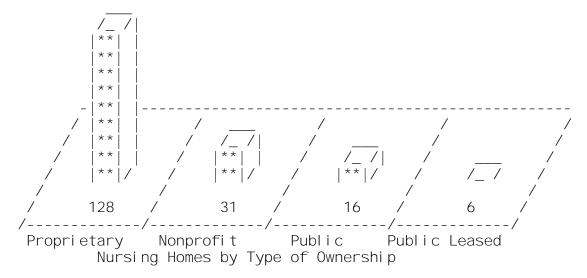
^{*}Crawford Nursing Home in Hinds County is not included.

Appendix B has data for 1961-1996

Table II

Nursing Facility Ownership and Percentage Distribution
by Number of Nursing Homes and Licensed Beds as of December 31, 1999

	Nursing Homes		Li censed Bed	
	Number	Percent	Number	Percent
Total	181	100. 0	17, 631	100. 0
Propri etary	128	70. 7	12, 611	71. 5
Nonprofit	31	17. 1	2, 542	14.4
Public	16	8.8	1, 982	11. 2
Public Leased	6	3. 3	496	2.8



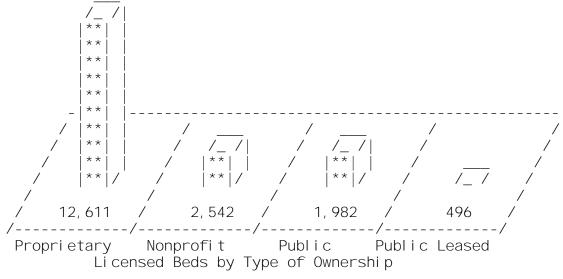


Table III

Nursing Facility Employees and Percentage Distribution

By Title and Whether Full-Time or Part-Time as of December 31, 1999

	To	otal	Full-Time		Part-Time	
Employees by Type	Number	Percent	Number	Percent	Number	Percent
Total	18, 456	100. 0	14, 884	100. 0	3, 572	100. 0
Admi ni strator	220	1. 2	212	1. 4	8	0. 2
CI eri cal	534	2. 9	486	3. 3	48	1. 3
R. N.	1, 355	7. 3	913	6. 1	442	12. 4
L. P. N.	3, 085	16. 7	2, 413	16. 2	672	18. 8
Ai de, Orderl y	7, 603	41. 2	6, 557	44. 1	1, 046	29. 3
Maid, Housekeeper	1, 360	7.4	1, 158	7.8	202	5. 7
Laundry Worker	646	3. 5	527	3. 5	119	3. 3
Dietitian (ADA)	166	0. 9	19	0. 1	147	4. 1
Food Service Supervisor	210	1. 1	197	1. 3	13	0.4
Cook, Other Food Worker	1, 784	9. 7	1, 408	9. 5	376	10. 5
Physical Therapist	143	0.8	34	0. 2	109	3. 1
Pharmacist	162	0. 9	14	0. 1	148	4. 1
Other	1, 188	6. 4	946	6. 4	242	6. 8

Table IV

Licensed Bed Capacity and Beds Set Up and Staffed for Nursing Facilities as of December 31, 1999

Nursing Facility	County	Li censed Beds	Beds Set Up <u>and Staffed</u>
Total	·	17, 631	17, 600
Adams County Nursing Center Adventist Health Center Al corn County Care Inn Arnold Avenue Nursing Home Attala County Nursing Center Aurora Australis Lodge Autumn Leaves Nursing Home Azalea Gardens Nursing Center Baptist Progressive Care Center Bel haven Nursing Home Benchmark Health Care, Inc. Beverly Healthcare Amory Beverly Healthcare Broadmoor Beverly Healthcare Brookhaven Beverly Healthcare Centreville Beverly Healthcare Cleveland Beverly Healthcare Crossgate Beverly Healthcare Eason Blvd. Beverly Healthcare Grenada Beverly Healthcare Forenada Beverly Healthcare Inglewood Beverly Healthcare Northwest Beverly Healthcare Ripley Beverly Healthcare Ruleville Beverly Healthcare Ruleville Beverly Healthcare Southaven Beverly Healthcare Southwest Beverly Healthcare Tupelo Beverly Healthcare Tupelo Beverly Healthcare Tylertown Billdora Nursing Home Bolivar Health & Rehab Center	Adams Lamar Al corn Washi ngton Attal a Lowndes Washi ngton Stone DeSoto Hi nds Lauderdal e Monroe Panol a Lauderdal e Li ncol n Wi I ki nson Bol i var Ranki n Lee Webster Grenada Hi nds Hi nds Hi nds Hi nds Hi nds Hi nds Ore DeSoto Pi ke Lee Wal thal I Wal thal I Bol i var	120 125 60 120 120 60 149 120 60 119 120 130 120 130 120 120 105 120 105 180 119 120 105 180 119 120 105 180 119	120 120 125 60 120 120 60 149 120 60 119 120 130 120 230 120 109 120 102 105 180 119 120 102 105 180 119 120
Bolivar Medical Center The Boyington Nursing Facility Briar Hill Rest Home, Inc. Briarcrest Extended Care	Bolivar Harrison Rankin Benton	35 120 60 60	35 120 60 60

Table IV Continued

Licensed Bed Capacity and Beds Set Up and Staffed for Nursing Facilities as of December 31, 1999

			Beds
Minimal in a Caral I I to a	0	Li censed	Set Up
Nursing Facility	County	Beds	and Staffed
Brookwood Manor Nursing Center	Greene	60	60
Bruce Nursing Center	Cal houn	31	31
Cal houn County Nursing Home	Cal houn	120	120
Care Center of Aberdeen	Monroe	120	120
Care Center of Clinton	Hi nds	121	121
Care Center of Laurel Nursing Home	Jones	130	130
Care Center of Louisville	Winston	60	60
Carthage Health Care Center	Leake	99	99
Cedars Health Center	Lee	140	138
Chateau Deville Nursing Center	Jackson	160	160
Chateau Manor Nursing Center	Bolivar	120	120
Choctaw County Medical Center	Choctaw	68	68
Choctaw Residential Center	Neshoba	120	120
Claiborne County Nursing Center	Cl ai borne	75	75
Clinton Health & Rehab Center	Hi nds	135	134
Columbia Health & Rehab Center	Mari on	119	119
ComfortCare Nursing Care	Jones	60	60
Community Nursing Home	Hi nds	60	60
Compere's Nursing Home	Hi nds	60	60
Conva-Rest of Hatti esburg	Forrest	192	192
Conva-Rest of Hattiesburg Northgate	Forrest	220	220
Conva-Rest of Mendenhall	Si mpson	60	60
Conva-Rest of Newton	Newton	120	120
Conva-Rest of Petal	Forrest	60	60
Corinth Health & Rehab. Center	Al corn	95	95
Cottage Grove Nursing Home	Hi nds	120	120
Countrybrook Living Center	Li ncol n	121	121
The Courtyards Nursing & Rehab	Itawamba	60	60
Covington County Nursing Center	Covi ngton	60	60
Crawford Nursing Home	Hi nds	79	79
Daniel Health Care Complex	Itawamba	130	130
Dixie White House Nursing Home	Harri son	60	60
Driftwood Nursing Center	Harri son	151	146
Dugan Memorial Home	CI ay	60	60
Dunbar Village Terrace	Hancock	60	60
Floy Dyer Manor	Chi ckasaw	66	66
Glenburney Nursing Home	Adams	96	96
Glenoaks Nursing Center	George	60	60

Table IV Continued

Licensed Bed Capacity and Beds Set Up and Staffed for Nursing Facilities as of December 31, 1999

		Li censed	Beds Set Up
Nursing Facility	County	Beds	and Staffed
Golden Age, Inc.	Lefl ore	180	180
Gracel and Care Center of New Albany	Uni on	120	120
Gracel and Care Center of Oxford	Lafayette	180	180
Gracel and Care Center of Pontotoc	Pontotoc	60	60
Greenbough Nursing Center	Coahoma	66	60
Greene Rural Health Center	Greene	60	60
Greenwood Health & Rehab Center	Lefl ore	110	110
Grenada Health & Rehab Center	Grenada	137	137
Greenville Convalescent Center	Washi ngton	120	120
The Grove	Mari on	66	66
H.C. Watkins Memorial Hospital	Clarke	13	13
Hatti esburg Conval escent Center	Forrest	184	184
Haven Hall Healthcare Center	Li ncol n	73	73
Heritage House Nursing Center	Warren	60	60
Heritage Manor Rolling Fork	Sharkey	60	60
Hillcrest Health Center	Si mpson	120	120
Hill top Manor	Neshoba	60	60
Holly Springs Health & Rehab	Marshall	120	120
Hotel Reed Nursing Center	Hancock	89	89
Humphreys County Nursing Home	Humphreys	60	60
Indianola Health Care & Rehab	Sunflower	75	75
Jaquith Nursing Home	Ranki n	479	479
Jasper County Nursing Home	Jasper	107	107
Jefferson County Nursing Home	Jefferson	55	55
Jones County Rest Home	Jones	122	122
The Kare Centre	Harri son	240	240
Kemper Community Nursing Facility	Kemper	21	21
King's Daughters & Sons Rest Home	Lauderdal e	130	130
Lackey Convalescent Home	Scott	30	30
Lakeside Living Center	Clarke	120	120
Lakeview Nursing Center	Harri son	60	60
Laurel wood Manor	Jones	60	60
Lawrence County Nursing Center	Lawrence	60	60
Leake Memorial Extended Care	Leake	44	44
Lexington Manor, Inc.	Hol mes	66	66
Longwood Manor	Prentiss	64	64
Madison County Nursing Home	Madi son	60	60
Magnolia Nursing Home	Hi nds	60	60
Martha Coker Convalescent Home	Yazoo	41	41
McComb Extended Care	Pi ke	145	145

Table IV Continued

Licensed Bed Capacity and Beds Set Up and Staffed for Nursing Facilities as of December 31, 1999

Nursing Facility	County	Li censed Beds	Beds Set Up and Staffed
Meadville Convalescent Home Meridian Convalescent Home Miramar Lodge Healthcare Facility Miss. Care Center of DeKalb Miss. Care Center of Greenville Miss. Care Center of Morton Miss. State Veterans Home Collins Miss. State Veterans Home Jackson Miss. State Veterans Home Mosciusko Miss. State Veterans Home Oxford The Myrtles Health Care Facility NMMC Pontotoc Nursing Home NMMC/Baldwyn Nursing Facility Neshoba County Nursing Home Northwest Miss. Reg. Medical Center Noxubee County Nursing Home Oak Grove Retirement Home, Inc. Ocean Springs Nursing Center Pearl River County Nursing Home Pemberton Manor Nursing Home Perry County Hospital Nursing Center Picayune Convalescent Center Pine Crest Guest Home Pine View Health Care Center Plaza Nursing Center Pleasant Hills Nursing Home Prentiss Regional ECF Queen City Nursing Center Quitman County Nursing Home Reginald P. White Nursing Facility Rest Haven Nursing Home Riley Nursing Center River Oaks Convalescent Center River Region Skilled Nursing Facility Rolling Acres Retirement Center Sardis Community Nursing Home	Franklin Lauderdale Harrison Kemper Washington Scott Covington Hinds Attala Lafayette Marion Pontotoc Lee Neshoba Coahoma Noxubee Bolivar Jackson Pearl River Leflore Perry Pearl River Copiah Wayne Jackson Hinds Jeff Davis Lauderdale Quitman Lauderdale Tippah Lauderdale Coahoma Warren Smith Panola Tate	60 58 180 60 116 120 150 150 150 150 150 89 44 99 118 20 60 60 105 66 120 73 120 120 81 120 120 60 84 60 228 60 82 120 31 121 60 120	60 58 180 60 116 120 150 150 150 150 150 150 89 44 99 118 20 60 60 105 66 120 73 120 120 81 120 120 60 84 60 226 60 82 120 17
Shady Lawn Nursing Home Shearer Richardson Mem. Nursing Home Silver Cross Home	Warren Chi ckasaw Li ncol n	100 66 60	100 66 60

Table IV Continued

Licensed Bed Capacity and Beds Set Up and Staffed for Nursing Facilities as of December 31, 1999

			Beds
		Li censed	Set Up
Nursing Facility	County	Beds	and Staffed
St Catherine's Village Sienna Center	Madi son	120	120
Starkville Manor	Okti bbeha	119	119
Sunplex Subacute Center	Jackson	66	66
Sunshi ne Rest Home	Pontotoc	60	60
Tallahatchie General Hospital	Tallahatchi e	61	61
Tippah County Nursing Home	Ti ppah	40	40
Tishomingo Living Center	Ti shomi ngo	66	66
Ti shomi ngo Manor	Ti shomi ngo	120	120
Trace Haven Health & Rehab	Adams	58	58
Trinity Healthcare Center	Lowndes	60	60
Tuni ca Conval escent Center	Tuni ca	60	60
University Hosp. Nursing Center Durant	Holmes	60	60
Vicksburg Convalescent Home	Warren	100	100
Vicksburg Trace Haven Nursing	Warren	120	120
Vineyard Court Nursing Center	Lowndes	60	60
Walter B. Crook Nursing Facility	Sunflower	47	47
Webster Health Services	Webster	36	35
West Point Nursing Home	CI ay	120	120
Whitfield Nursing Home	Alcorn	44	44
Willard F. Bond Home	Madi son	60	60
The Windsor Place Nursing & Rehab	Lowndes	60	60
Winona Manor Nursing Home	Montgomery	120	120
Winston County Nursing Home	Winston	120	120
Woodland Village Nursing Center	Hancock	60	60
Yalobusha County Nursing Home	Yal obusha	65	65
Yazoo City Health & Rehab. Center	Yazoo	180	180

Table V

1999 Nursi ng Facility Licensed Beds, Occupancy Rates and Average Daily Census

Nursing Facility	Li censed Beds	Occupancy Rate	Average Daily Census
Total	17, 631	93. 89	16, 511. 14
Adams County Adams County Nursing Center Glenburney Nursing Home Trace Haven Health & Rehab	274	92. 71	255. 44
	120	93. 99	112. 79
	96	94. 33	90. 55
	58	89. 82	52. 10
Alcorn County	264	92. 45	241. 79
Alcorn County Care Inn	125	89. 55	111. 94
Corinth Health & Rehab. Center	95	92. 60	87. 97
Whitfield Nursing Home	44	95. 19	41. 88
Attala County	270	96. 58	260. 18
Attala County Nursing Center	120	98. 58	118. 30
Miss. State Veterans Home Kos.	150	94. 58	141. 88
Benton County Briarcrest Extended Care	60	90. 51	54. 31
Bolivar County Beverly Healthcare Cleveland Bolivar Medical Center Bolivar Health & Rehab Center Chateau Manor Nursing Center Oak Grove Retirement Home, Inc	410	92. 71	382. 42
	120	96. 17	115. 41
	35	98. 86	34. 60
	75	84. 45	63. 34
	120	97. 71	117. 25
	60	86. 37	51. 82
Calhoun County	151	97. 65	143. 45
Bruce Nursing Center	31	98. 99	27. 89
Calhoun County Nursing Home	120	96. 30	115. 56
Chickasaw County	132	98. 83	130. 45
Floy Dyer Manor	66	99. 21	65. 48
Shearer Richardson Memorial Nursing Home	66	98. 44	64. 97
Choctaw County Choctaw County Medical Center	68	98. 20	66. 77
Claiborne County Claiborne County Nursing Center	75	98. 73	73. 90

Table V Continued

1999 Nursing Facility Licensed Beds, Occupancy Rates and Average Daily Census

	Li censed	0ccupancy	Average Daily
Nursing Facility	Beds	Rate	Census
Clarke County	133	95. 57	131. 39
H.C. Watkins Memorial Hospital	13	91. 55	11. 90
Lakeside Living Center	120	99. 58	119. 49
Clay County	180	85. 59	162. 30
Dugan Memorial Home	60	71. 83	43. 10
West Point Nursing Home	120	99. 34	119. 20
Coahoma County	206	95. 54	194. 01
Northwest Miss. Regional Medical Center	20	93. 30	18. 66
Greenbough Nursing Center	66	94. 37	56. 62
River Oaks Convalescent Center	120	98. 94	118. 73
Copiah County Pine Crest Guest Home	120	96. 92	116. 31
Covington County	210	99. 06	208. 36
Covington County Nursing Center	60	98. 68	59. 21
Miss. State Veterans Home Collins	150	99. 43	149. 15
DeSoto County	240	90. 35	216. 82
Baptist Progressive Care Center	120	83. 27	99. 92
Beverly Healthcare Southaven	120	97. 42	116. 90
Forrest County	656	95. 31	628. 61
Conva-Rest of Hattiesburg	192	97. 16	186. 55
Conva-Rest of Hattiesburg Northgate	220	93. 00	204. 61
Conva-Rest of Petal	60	92. 02	55. 21
Hattiesburg Convalescent Center	184	99. 04	182. 24
Franklin County Meadville Convalescent Home	60	97. 77	58. 66
George County Glenoaks Nursing Center	60	97. 53	58. 52
Greene County	120	94. 44	113. 32
Brookwood Manor Nursing Center	60	90. 51	54. 31
Greene Rural Health Center	60	98. 36	59. 01

Table V Continued

1999 Nursing Facility Licensed Beds, Occupancy Rates and Average Daily Census

Nursing Facility	Li censed Beds	Occupancy Rate	Average Daily Census
Grenada County	257	93. 42	239. 70
Beverly Healthcare Grenada	120	95. 63	114. 76
Grenada Health & Rehab Center	137	91. 20	124. 94
Hancock County Dunbar Village Terrace Hotel Reed Nursing Center Woodland Village Nursing Center	209	75. 02	157. 54
	60	60. 29	36. 17
	89	77. 62	69. 08
	60	87. 16	52. 29
Harrison County The Boyington Nursing Facility Dixie White House Nursing Home Driftwood Nursing Center The Kare Centre Lakeview Nursing Center Miramar Lodge Healthcare Facility	811	86. 03	674. 48
	120	91. 84	110. 20
	60	96. 85	58. 11
	151	83. 59	126. 22
	240	69. 78	167. 47
	60	84. 10	50. 46
	180	90. 01	162. 02
Hinds County Belhaven Nursing Home Beverly Healthcare Inglewood Beverly Health Care Center Lakeland Beverly Healthcare Manhattan Beverly Healthcare Northwest Care Center of Clinton Clinton Health & Rehab Center Community Nursing Home Compere's Nursing Home Cottage Grove Nursing Home Crawford Nursing Home Miss. State Veterans Home Pleasant Hills Nursing Home	1, 471	94. 10	1, 378. 85
	60	97. 01	58. 21
	102	96. 88	98. 82
	105	95. 12	99. 88
	180	95. 64	172. 15
	119	97. 30	115. 79
	121	91. 58	110. 81
	135	90. 87	122. 67
	60	99. 29	59. 57
	60	94. 97	56. 98
	120	76. 70	92. 04
	79	88. 16	69. 65
	60	99. 47	59. 68
	150	97. 95	146. 92
	120	96. 40	115. 68
Holmes County	126	97. 49	122. 88
Lexington Manor, Inc.	66	98. 35	64. 91
University Hospital Nursing Center Durant	60	96. 62	57. 97
Humphreys County Humphreys County Nursing Home	60	97. 23	58. 34

Table V Continued

1999 Nursing Facility Licensed Beds, Occupancy Rates and Average Daily Census

Nursing Facility	Li censed Beds	Occupancy Rate	Average Daily Census
I tawamba County	190	86. 50	168. 77
The Courtyards Nursing & Rehab	60	80. 17	48. 10
Daniel Health Care Complex	130	92. 82	120. 67
Jackson County Chateau Deville Nursing Center Ocean Springs Nursing Center Plaza Nursing Center Sunplex Subacute Center	451	76. 89	334. 90
	160	84. 66	135. 45
	105	93. 66	98. 35
	120	29. 25	35. 10
	66	100. 00	66. 00
Jasper County Jasper County Nursing Home	107	99. 45	103. 61
Jefferson County Jefferson County Nursing Home	55	93. 11	51. 21
Jeff Davis County Prentiss Regional ECF	60	99. 38	59. 63
Jones County Care Center of Laurel Nursing Home ComfortCare Nursing Care Jones County Rest Home Laurel wood Manor	372	98. 12	364. 18
	130	96. 23	125. 10
	60	99. 74	59. 84
	122	98. 93	120. 69
	60	97. 58	58. 55
Kemper County	81	98. 02	78. 31
Kemper Community Nursing Facility	21	97. 19	19. 01
Miss. Care Center of DeKalb	60	98. 84	59. 30
Lafayette County	330	99. 00	326. 94
Gracel and Care Center of Oxford	180	99. 76	179. 58
Miss. State Veterans Home Oxford	150	98. 24	147. 36
Lamar County Adventist Health Center	120	97. 91	117. 50

Table V Continued

1999 Nursing Facility Licensed Beds, Occupancy Rates and Average Daily Census

	Li censed	0ccupancy	Average Daily
Nursing Facility	Beds	Rate	<u>Census</u>
Lauderdale County Benchmark Health Care, Inc. Beverly Healthcare Broadmoor King's Daughters & Sons Rest Home Meridian Convalescent Home Queen City Nursing Center Riley Nursing Center Reginald P. White Nursing Facility	821	95. 61	763. 45
	119	97. 05	108. 34
	120	97. 84	117. 41
	130	91. 69	107. 19
	58	99. 97	57. 98
	84	90. 11	75. 69
	82	97. 44	79. 90
	228	95. 15	216. 94
Lawrence County Lawrence County Nursing Center	60	99. 06	59. 44
Leake County	143	98. 00	140. 34
Carthage Health Care Center	99	98. 37	97. 39
Leake Memorial Extended Care	44	97. 62	42. 95
Lee County Beverly Healthcare Eason Blvd. Beverly Healthcare Tupelo Cedars Health Center NMMC/Baldwyn Nursing Facility	479	97. 30	464. 03
	120	98. 06	117. 67
	120	96. 47	115. 77
	140	96. 11	134. 56
	99	98. 57	96. 03
Leflore County	410	95. 91	395. 54
Golden Age, Inc.	180	99. 55	179. 20
Greenwood Health & Rehab Center	110	94. 59	104. 05
Pemberton Manor Nursing Home	120	93. 58	112. 29
Lincoln County Beverly Heal thcare Brookhaven Countrybrook Living Center Haven Hall Heal thcare Center Silver Cross Home	312	96. 49	299. 69
	58	98. 72	57. 26
	121	95. 54	115. 61
	73	95. 64	69. 18
	60	96. 06	57. 64
Lowndes County Aurora Australis Lodge Trinity Healthcare Center Vineyard Court Nursing Center The Windsor Place Nursing & Rehab	300	80. 38	250. 98
	120	96. 78	116. 13
	60	93. 69	56. 22
	60	97. 88	58. 73
	60	33. 17	19. 90

Table V Continued

1999 Nursing Facility Licensed Beds, Occupancy Rates and Average Daily Census

	Li censed	0ccupancy	Average Daily
Nursing Facility	Beds	Rate	<u>Census</u>
Madison County Madison County Nursing Home St Catherine's Village Sienna Center Willard F. Bond Home	240 60 120 60	96. 28 100. 13 98. 41 90. 30	232. 35 60. 08 118. 09 54. 18
Marion County Columbia Health & Rehab Center The Grove The Myrtles Health Care Facility	274 119 66 89	92. 25 83. 95 95. 30 97. 51	244. 50 99. 90 62. 90 81. 70
Marshall County Holly Springs Health & Rehab	120	91. 52	109. 82
Monroe County Beverly Healthcare Amory Care Center of Aberdeen	240 120 120	97. 75 98. 00 97. 50	234. 60 117. 60 117. 00
Montgomery County Winona Manor Nursing Home	120	99. 25	119. 10
Neshoba County Choctaw Residential Center Hilltop Manor Neshoba County Nursing Home	298 120 60 118	98. 86 99. 45 97. 37 99. 76	295. 48 119. 34 58. 42 117. 72
Newton County Conva-Rest of Newton	120	96. 97	116. 37
Noxubee County Noxubee County Nursing Home	60	100. 00	60. 00
Oktibbeha County Starkville Manor	119	96. 95	115. 37
Panola County Beverly Healthcare Batesville Sardis Community Nursing Home	190 130 60	97. 63 97. 50 97. 75	185. 40 126. 75 58. 65

Table V Continued

1999 Nursing Facility Licensed Beds, Occupancy Rates and Average Daily Census

	Li censed	0ccupancy	Average Daily
Nursing Facility	Beds	Rate	<u>Census</u>
Pearl River County	186	96. 78	178. 61
Pearl River County Nursing Home	66	99. 39	65. 60
Picayune Convalescent Center	120	94. 17	113. 01
Perry County Perry County Hospital Nursing Center	73	94. 27	66. 43
Pike County	275	91. 41	251. 66
Beverly Healthcare Southwest	130	89. 57	116. 44
McComb Extended Care	145	93. 25	135. 22
Pontotoc County	164	99. 59	163. 26
Gracel and Care Center of Pontotoc	60	99. 72	59. 83
NMMC Pontotoc Nursing Home	44	100. 00	44. 00
Sunshine Rest Home	60	99. 05	59. 43
Prentiss County Longwood Manor	64	99. 84	63. 90
Quitman County Quitman County Nursing Home	60	90. 78	54. 47
Rankin County	769	97. 28	748. 75
Beverly Healthcare Crossgate	230	96. 29	221. 48
Briar Hill Rest Home, Inc.	60	97. 39	58. 43
Jaquith Nursing Home	479	98. 15	468. 84
Scott County	150	97. 23	147. 23
Lackey Convalescent Home	30	95. 70	28. 71
Miss. Care Center of Morton	120	98. 76	118. 52
Sharkey County Heritage Manor Rolling Fork	60	95. 60	57. 36
Simpson County	180	97. 79	176. 77
Conva-Rest of Mendenhall	60	96. 53	57. 92
Hillcrest Health Center	120	99. 04	118. 85

Table V Continued

1999 Nursing Facility Licensed Beds, Occupancy Rates and Average Daily Census

Nursing Facility	Li censed Beds	Occupancy Rate	Average Daily Census
Smith County Rolling Acres Retirement Center	121	95. 23	115. 23
Stone County Azalea Gardens Nursing Center	149	86. 20	128. 44
Sunflower County Beverly Healthcare Ruleville Indianola Health Care & Rehab Walter B. Crook Nursing Facility	221 99 75 47	97. 61 97. 99 95. 45 99. 39	213. 35 97. 01 71. 59 44. 75
Tallahatchie County Tallahatchie General Hospital	61	98. 90	60. 33
Tate County Senatobia Convalescent Center	120	98. 48	118. 17
Tippah County Beverly Healthcare Ripley Rest Haven Nursing Home Tippah County Nursing Home	220 120 60 40	96. 87 99. 16 94. 17 97. 27	214. 41 119. 00 56. 50 38. 91
Ti shomi ngo County Ti shomi ngo Li vi ng Center Ti shomi ngo Manor	186 66 120	182. 81 83. 53 99. 28	174. 27 55. 13 119. 14
Tuni ca County Tuni ca Conval escent Center	60	89. 54	53. 72
Uni on County Gracel and Care Center of New Albany	120	99. 68	119. 62
Walthall County Beverly Healthcare Tylertown Billdora Nursing Home	133 60 73	98. 30 99. 42 97. 18	126. 06 59. 65 66. 41

Table V Continued

1999 Nursing Facility Licensed Beds, Occupancy Rates and Average Daily Census

	Li censed	0ccupancy	Average Daily
Nursing Facility	Beds	Rate	Census
Warren County Heritage House Nursing Center River Region Skilled Nursing Facility Shady Lawn Nursing Home Vicksburg Convalescent Home Vicksburg Trace Haven Nursing	411	83. 71	372. 10
	60	90. 17	54. 10
	31	42. 70	13. 24
	100	94. 54	94. 54
	100	95. 75	95. 75
	120	95. 39	114. 47
Washington County Arnold Avenue Nursing Home Autumn Leaves Nursing Home Greenville Convalescent Center Miss. Care Center of Greenville	356	95. 42	342. 22
	60	92. 29	55. 37
	60	94. 11	56. 46
	120	96. 59	115. 90
	116	98. 70	114. 49
Wayne County Pine View Health Care Center	81	98. 32	79. 64
Webster County	145	95. 16	131. 59
Beverly Healthcare Eupora	109	97. 77	98. 27
Webster Health Services	36	92. 54	33. 32
Wilkinson County Beverly Healthcare Centreville	105	96. 68	101. 51
Winston County	180	99. 34	178. 93
Care Center of Louisville	60	99. 24	59. 54
Winston County Nursing Home	120	99. 50	119. 39
Yalobusha County Yalobusha County Nursing Home	65	99. 79	64. 86
Yazoo County	221	89. 35	187. 94
Martha Coker Convalescent Home	41	96. 18	39. 43
Yazoo City Health & Rehab. Center	180	82. 51	148. 51

Table VI

Nursing Facility Bed Count by County and Type of Accommodation as of December 31, 1999

County	Total Li censed Beds	Beds Set up & Staffed	Pri vate	Semi - Private	Ward
Total	17, 631	17, 600	2, 393	13, 720	1, 487
Adams Al corn Ami te Attal a Benton Bol i var Cal houn Carrol I Chi ckasaw Choctaw Cl ai borne Cl arke Cl ay Coahoma Copi ah Covi ngton DeSoto Forrest Frankl i n George Greene Grenada Hancock Harri son Hi nds Hol mes Humphreys I ssaquena I tawamba Jackson Jasper Jefferson Jeff Davi s Jones Kemper Lafayette Lamar Lauderdal e Lawrence Leake Lee	274 264 0 270 60 410 151 0 132 68 75 133 180 206 120 240 656 60 120 257 209 811 1, 471 126 60 0 190 451 107 55 60 372 81 330 120 821 60 434 479	274 264 0 270 60 410 151 0 132 68 75 133 180 200 120 210 240 656 60 60 120 257 209 806 1, 470 126 60 0 190 451 107 55 60 372 81 330 120 819 60 143 477	12 36 0 16 48 31 0 68 44 31 20 27 20 16 34 30 12 42 11 22 62 167 10 20 12 49 63 58 14 25 88 10 48 10 48 10 48 10 49 10 10 10 10 10 10 10 10 10 10 10 10 10	254 228 0 242 56 310 120 0 64 24 72 114 160 170 100 182 202 566 48 56 78 186 184 594 1, 126 116 58 0 178 378 44 50 32 338 56 290 112 530 500 100 390	8 0 0 12 0 52 0 0 0 0 0 0 0 0 0 0 0 0 0 0 0 0 0

Table VI Continued

Nursing Facility Bed Count by County and Type of Accommodation as of December 31, 1999

County	Total Li censed Beds	Beds Set up & Staffed	Pri vate	Semi - Pri vate	Ward
Lefl ore Li ncol n Lowndes Madi son Mari on Marshal I Monroe Montgomery Neshoba Newton Noxubee Okti bbeha Panol a Pearl Ri ver Perry Pi ke Pontotoc Prenti ss Qui tman Ranki n Scott Sharkey Si mpson Smi th Stone Sunfl ower Tal I ahatchi e Tate Ti ppah Ti shomi ngo Tuni ca Uni on Wal thal I Warren Washi ngton Wayne Webster Wi I ki nson Wi nston Yal obusha Yazoo	410 312 300 240 274 120 240 120 298 120 60 119 190 186 73 275 164 64 60 769 150 60 180 121 149 221 61 120 220 186 60 121 149 221 61 120 220 186 60 120 133 411 356 81 145 145 145 145 145 145 145 145 145 14	410 312 300 240 274 120 240 120 298 120 60 119 190 186 73 275 164 60 769 150 60 121 149 221 61 120 220 186 60 121 149 221 61 120 220 186 60 120 221 61 120 220 186 60 120 221 61 120 220 186 60 120 221 61 120 220 186 60 120 220 186 60 120 221 61 120 220 186 60 120 220 186 60 120 220 186 60 120 220 186 60 120 120 120 120 120 120 120 12	70 22 34 88 40 2 11 38 104 4 5 49 44 15 35 46 3 2 77 15 46 7 9 57 57 6 8 42 47 46 30 31 40 40 40 40 40 40 40 40 40 40 40 40 40	316 290 242 152 216 114 220 82 194 116 56 114 102 142 58 240 118 58 58 310 132 56 174 114 104 164 4 114 182 132 58 108 126 298 314 78 102 96 114 103	24 0 24 0 18 4 9 0 0 0 0 39 0 0 0 382 3 0 0 0 0 0 0 0 0 0 0 0 0 0 0 0 0 0 0

Table VII

Nursing Facility Bed Count and Percentage Distribution by Type of Accommodation as of December 31, 1999

	Total	Percent
Licensed Bed Capacity	17, 631	100.0
Total Beds Set Up	17, 600	99. 8
Pri vate	2, 393	13. 6
Semi -Pri vate	13, 720	77.8
Ward	1, 487	8. 4

Table VIII

Nursing Facilities by Bed Size as of December 31, 1999

Bed Si ze	Total	Percent
Total	181	100. 0
<60	18	9. 9
60 to 119	91	50. 3
120 to 179	60	33. 2
180 to 239	10	5. 5
>= 240	2	1. 1

Map II

Distribution of Nursing Facilities by Bed Size and County as of December 31, 1999

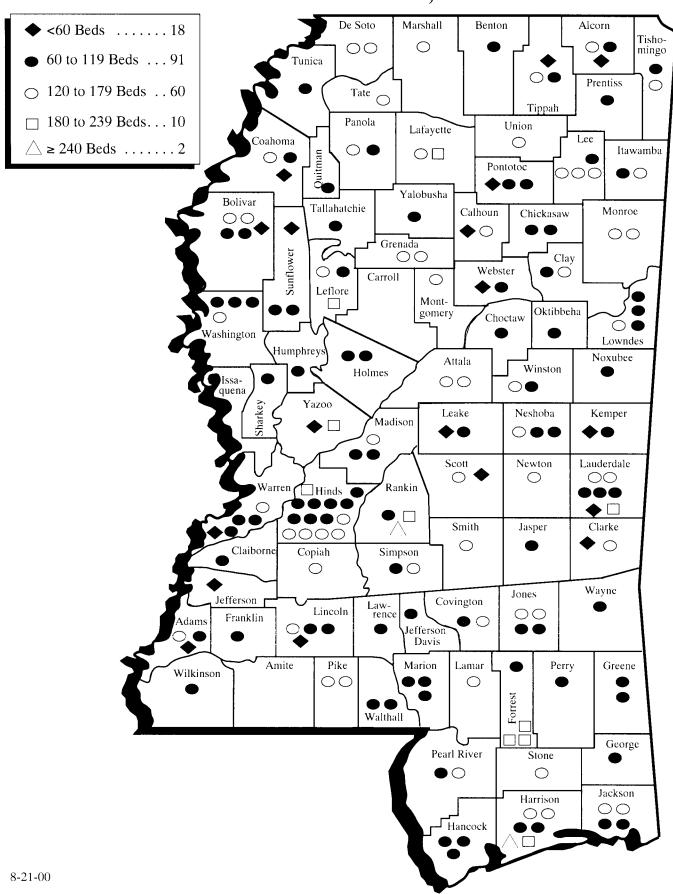


Table IX

Nursing Facilities by Bed Size and County as of December 31, 1999

	<60	60 to 199	120 to 179	180 to 239	>=240	Total
Total	18	91	60	10	2	181
Adams	1	1	1	О	0	3
Al corn	1	1	1	0	Ο	3
Attala	Ο	0	2	0	O	2
Benton	0	1	0	0	Ο	1
Bolivar	1	2	2	0	Ο	5
Cal houn	1	0	1	0	O	2
Chi ckasaw	0	2	0	0	Ο	2
Choctaw	0	1	0	0	Ο	1
CI ai borne	Ο	1	0	0	O	1
Clarke	1	0	1	0	Ο	2
CI ay	0	1	1	0	0	2
Coahoma	1	1	1	0	Ο	3
Copi ah	Ο	0	1	0	Ο	1
Covi ngton	0	1	1	0	Ο	2
DeSoto	0	0	2	0	Ο	2
Forrest	0	1	0	3	Ο	4
Franklin	0	1	0	0	Ο	1
George	0	1	0	0	Ο	1
Greene	0	2	0	0	Ο	2
Grenada	0	0	2	0	0	2
Hancock	0	3	0	0	Ο	3
Harri son	0	2	2	1	1	6
Hi nds	0	8	5	1	Ο	14
Hol mes	0	2	0	0	0	2
Humphreys	0	1	0	0	0	1
Itawamba	0	1	1	0	0	2
Jackson	0	2	2	0	0	4
Jasper	0	1	0	0	0	1
Jefferson	1	0	0	0	Ο	1
Jeff Davis	0	1	0	0	0	1
Jones	0	2	2	0	0	4
Kemper	1	1	0	0	0	2
Lafayette	0	0	1	1	0	2
Lamar	0	0	1	0	0	1
Lauderdal e	1	3	2	1	0	7
Lawrence	0	1	0	0	0	1
Leake	1	1	0	0	0	2
Lee	0	1	3	0	0	4
Lefl ore	0	1	1	1	0	3
Li ncol n	1	2	1	Ο	0	4

Table IX Continued

Nursing Facilities by Bed Size and County as of December 31, 1999

-	<60	60 to 199	120 to 179	180 to 239	>=240	Total
Lowndes	0	3	1	0	0	1
Madi son	0	3 2	1	0	0	4 3
Mari on	0	3	Ö	0	0	3
Marshall	0	0	1	0	0	1
Monroe	Ö	Ö	2	Ö	0	2
Montgomery	Ö	Ö	1	Ö	0	1
Neshoba	Ö	2	1	Ö	0	3
Newton	Ō	0	1	Ō	Ö	1
Noxubee	0	1	0	0	O	1
Okti bbeha	Ο	1	0	0	Ο	1
Panol a	0	1	1	0	Ο	2
Pearl River	0	1	1	0	Ο	2
Perry	0	1	0	0	Ο	1
Pi ke	0	0	2	0	Ο	2
Pontotoc	1	2	0	0	Ο	3
Prenti ss	Ο	1	0	0	0	1
Qui tman	0	1	0	0	0	1
Ranki n	Ο	1	0	1	1	3
Scott	1	0	1	0	0	2
Sharkey	0	1	0	0	0	1
Simpson	0	1	1	0	0	2
Smi th	0	0	1	0	0	1
Stone	0	0	1	0	0	1
Sunflower Tallahatchie	1 0	2 1	0 0	0 0	0 0	3 1
Tate	0	0	1	0	0	1
Ti ppah	1	1	1	0	0	3
Ti shomi ngo	0	1	1	0	0	2
Tuni ca	0	1	Ö	0	0	1
Uni on	Ö	Ö	1	Ö	0	1
Wal thall	Ö	2	Ö	Ö	Ö	2
Warren	1	3	1	Ö	0	5
Washi ngton	0	3	1	Ō	Ö	4
Wayne	0	1	0	0	Ο	1
Webster	1	1	0	0	Ο	2
Wilkinson	0	1	0	0	0	1
Wi nston	0	1	1	0	0	2
Yal obusha	Ο	1	0	0	0	1
Yazoo	1	Ο	0	1	0	2

Table X

Patients Served During 1999
in Nursing Facilities by Age and Sex

Age	Total	Percent
Total	28, 003	100. 0
<18	6	0. 0*
18-44	317	1. 1
45-64	2, 037	7. 3
65-74	4, 136	14. 8
75-84	9, 639	34. 4
>=85	11, 868	42. 4
Sex	Total	Percent
Total	28, 003	100.0
Mal e	8, 259	29. 5
Female	19, 744	70. 5

Table XI

Number of Nursing Facility Patients by Sex

	Total	Male	Female
Total Patients December 31, 1998	16, 543	4, 345	12, 198
New Admissions 1999	11, 460	3, 914	7, 546
Live Discharges 1999	7, 729	2, 665	5, 064
Deaths	3, 686	1, 195	2, 491
Total Patients December 31, 1999	16, 588	4, 399	12, 189

Table XII

Ambulation Status of Patients in Nursing Facilities as of December 31, 1999 and Total Days of Patient Care During 1999

	Total	Percent
Total Patients	16, 588	100. 0
Ambulant Patients	7, 796	47. 0
Non Ambulant Patients	8, 792	53. 0
Total Patient Days	6, 026, 899	

Table XIII

1999 Nursing Facility Admissions
by Place from Which Admitted

	Total	Percent
Total	11, 460	100. 0
Hospi tal	7, 515	65. 6
Another Nursing Home	1, 283	11. 2
Own or Relative's Home	1, 871	16. 3
Other	791	6. 9

Table XIV

1999 Nursing Facility Admissions by Fee Source

	Total	Percent
Total	11, 460	100. 0
Medi care	5, 692	49. 7
Medi cai d	3, 724	32. 5
Patients and/or Relatives	1, 433	12. 5
VA Sponsored	326	2.8
Wel fare Only	10	0.0*
Welfare and Other Sources	0	0. 0
All Other Sources	275	2. 4

Table XV

Destination of Patients Discharged from Nursing Facilities During 1999

	Total	Percent
Total	11, 415	100. 0
Deaths	3, 686	32. 3
Li ve Di scharges	7, 729	67. 7
Returned to Own or Relatives Home	2, 374	30. 7
Transferred to Hospi tal	3, 446	44. 6
Transferred to Another Nursing Home	1, 251	16. 2
All Others	658	8. 5

Table XVI
Selected Skilled Nursing Facility Data

	Pati ent Days	Total Admi ssi ons	Total Pati ents <u>Served</u>
Total	6, 026, 899	11, 460	28, 003
Adams Al corn Attal a Benton Bol i var Cal houn Chi ckasaw Choctaw Cl ai borne Cl arke Cl ay Coahoma Copi ah Covi ngton DeSoto Forrest Frankl i n George Greene Grenada Hancock Harri son Hi nds Hol mes Humphreys I tawamba Jackson	6, 026, 899 93, 234 88, 253 94, 963 19, 822 139, 583 52, 357 47, 614 24, 372 26, 973 47, 958 59, 239 70, 812 42, 453 76, 051 79, 140 229, 445 21, 411 21, 360 41, 362 87, 491 57, 506 246, 189 503, 281 44, 853 21, 293 61, 601 122, 238	11, 460 179 183 146 60 186 50 63 27 31 52 76 127 50 86 400 434 16 21 56 190 546 579 898 43 11 322 550	28, 003 438 438 403 110 575 197 194 94 102 184 242 326 168 293 619 1, 067 76 79 168 436 707 1, 317 2, 277 165 69 472 844
Jasper Jefferson Jeff Davis Jones Kemper Lafayette Lamar Lauderdale Lawrence Leake Lee Lefl ore	37, 818 18, 691 21, 764 132, 928 28, 585 119, 331 42, 886 278, 663 21, 695 51, 225 169, 371 144, 373	20 25 27 143 39 130 82 559 33 61 419 176	123 80 87 506 116 455 201 1, 323 91 200 882 572

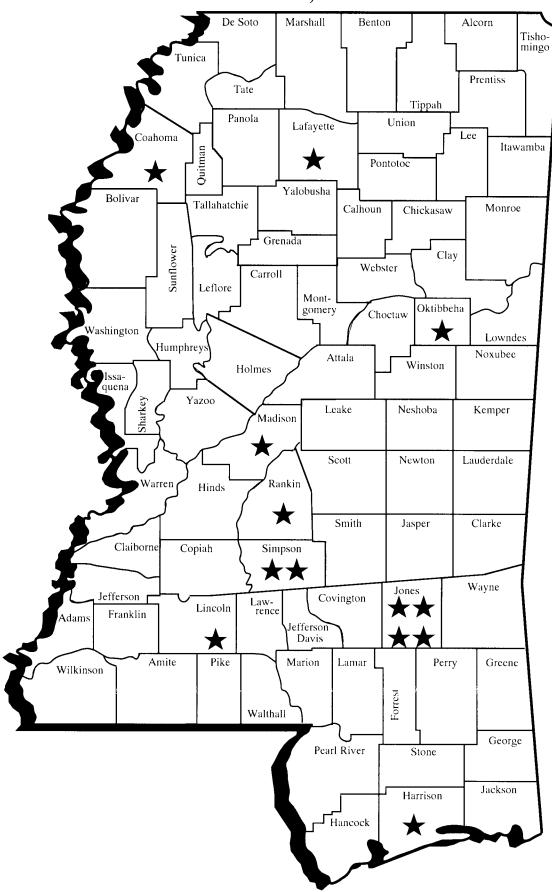
Table XVI Continued

Selected Skilled Nursing Facility Data

	Pati ent Days	Total Admi ssi ons	Total Pati ents <u>Served</u>
Li ncol n	109, 381	210	508
Lowndes	90, 972	207	436
Madi son	84, 806	114	349
Mari on	89, 243	171	417
Marshal I	40, 086	112	227
Monroe	85, 628	131	364
Montgomery	43, 471	44	162
Neshoba	107, 851	108	406
Newton	42, 474	69	180
Noxubee	21, 900	17	77
Okti bbeha	42, 111	81	194
Panol a	67, 670	110	299
Pearl River	65, 191	87	265
Perry	24, 248	39	105
Pi ke	91, 853	423	679
Pontotoc	60, 562	58	221
Prenti ss	23, 322	20	83
Qui tman	19, 880	23	81
Ranki n	273, 293	304	1, 029
Scott	53, 737	60	207
Sharkey	20, 937	17	76
Si mpson	64, 520	68	240
Smi th	42, 059	60	179
Stone	46, 881	86	223
Sunflower	77, 870	172	380
Tal I ahatchi e	22, 019	13	74
Tate	43, 133	43	160
Ti ppah	78, 258	128	346
Ti shomi ngo	63, 609	117	286
Tuni ca	19, 609	30	86
Uni on	43, 662	52	171
Wal thall	46, 012	52	177
Warren	135, 819	618	1, 000
Washi ngton	124, 915	171	513
Wayne	29, 068	36	117
Webster	48, 028	70	201
Wilkinson	37, 051	25	130
Winston	65, 312	71	245
Yal obusha	23, 674	12	77
Yazoo	68, 600	135	337

Map III

Distribution of ICF/MRs by County
as of December 31, 1999



8-21-00

Table XVII

ICF/MR Bed Count, Patient Census, Patients Served, and New Admissions as of December 31, 1999

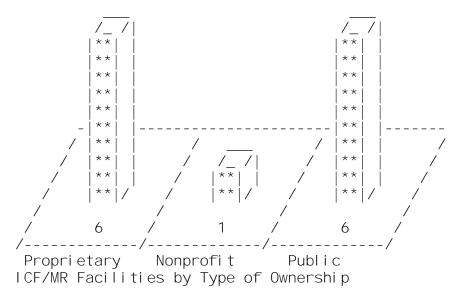
	1997	1998	1999
Counties with ICF/MRs on December 31:	9	9	9
ICF/MRs on December 31:	13	13	13
Bed Count on December 31:	2, 409	2, 480	2, 538
Patients on December 31:	2, 335	2, 409	2, 484
Patients Served During the Year:	2, 775	2, 665	2, 740
New Admissions During the Year:	514	329	331
Live Discharges During the Year:	406	218	223
Deaths During the Year:	34	39	33
Patient Days During the Year:	834, 604	834, 604	893, 381

Appendix B has data for 1961-1996

Table XVIII

ICF/MR Ownership and Percentage Distribution by Number of Homes and Licensed Beds as of December 31, 1999

	10	I CF/MR		sed Beds
	Number	Percent	Number	Percent
Total	13	100.0	2, 538	100. 0
Propri etary Nonprofi t Public	6 1 6	46. 2 7. 7 46. 2	921 375 1, 242	36. 3 14. 8 48. 9



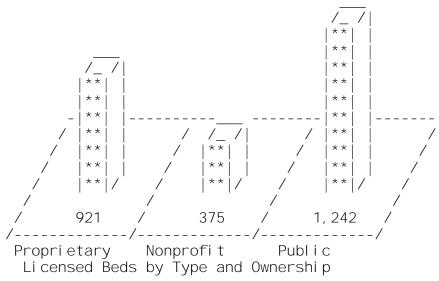


Table XIX

ICF/MR Facility Employees and Percentage Distribution
By Title and Whether Full-Time or Part-Time as of December 31, 1999

	Total		Full-	Full-Time		Part-Ti me	
Employees by Type	Number	Percent	Number	Percent	Number	<u>Percent</u>	
Total	4, 008	100. 0	3, 798	100. 0	210	100. 0	
Admi ni strator	78	1. 9	77	2. 0	1	0. 5	
CI eri cal	146	3. 6	139	3. 7	7	3. 3	
R. N.	88	2. 2	86	2. 3	2	1. 0	
L. P. N.	255	6. 4	235	6. 2	20	9. 5	
Ai de, Orderl y	2, 061	51. 4	1, 964	51. 7	97	46. 2	
Maid, Housekeeper	93	2. 3	80	2. 1	13	6. 2	
Laundry Worker	30	0. 7	25	0. 7	5	2. 4	
Dietitian (ADA)	23	0. 6	15	0. 4	8	3.8	
Food Service Supervisor	23	0. 6	22	0.6	1	0. 5	
Cook, Other Food Worker	160	4. 0	147	3. 9	13	6. 2	
Physi cal Therapi st	23	0. 6	3	0. 1	20	9. 5	
Pharmaci st	18	0. 4	6	0. 2	12	5. 7	
Other	1, 010	25. 2	999	26. 3	11	5. 2	

Table XX

Licensed Bed Capacity and Beds Set Up and Staffed for ICF/MR Facilities as of December 31, 1999

I CF/MR	C	ounty	Li censed Beds	Beds Set Up <u>and Staffed</u>
Total			2, 538	2, 510
Canton Manor Clover Circle ICF/MR Delta Manor Hudspeth Regional Center Lakeview ICF/MR Lincoln Residential Center Meadow Manor ICF/MR Millcreek Pecan Grove ICF/MR Rolling Hills Development Center South Miss. Regional Center W. L. Jaquith ICF/MR		Madi son Jones Coahoma Ranki n Jones Li ncol n Jones Si mpson Jones Okti bbeha Harri son Si mpson	132 162 132 375 94 140 138 118 267 132 260 198	132 162 132 363 94 140 138 118 266 120 257
Woodlane ICF/MR North MS Regional	Center	Lafayette	390	390

Table XXI

1999 ICF/MR Licensed Beds, Occupancy Rates and Average Daily Census

Nursing Facility	Li censed Beds	Occupancy Rate	Average Daily Census
Total	2, 538	96. 67	2, 447. 61
Coahoma County Delta Manor	132	99. 68	131. 58
Harrison County South Miss. Regional Center	260	92. 74	241. 13
Jones County Clover Circle ICF/MR Lakeview ICF/MR Meadow Manor ICF/MR Pecan Grove ICF/MR	661 162 94 138 267	92. 91 95. 84 80. 91 98. 70 96. 17	616. 54 155. 26 76. 05 136. 20 249. 03
Lafayette County Woodlane ICF/MR North MS Regional Center	390	99. 90	389. 60
Lincoln County Lincoln Residential Center	140	99. 91	139. 87
Madison County Canton Manor	132	99. 58	131. 45
Oktibbeha County Rolling Hills Development Center	132	99. 89	131. 86
Rankin County Hudspeth Regional Center	375	95. 75	357. 37
Simpson County W. L. Jaquith ICF/MR Millcreek	316 198 118	98. 83 97. 83 99. 83	308. 21 190. 41 117. 80

Table XXII

ICF/MR Facility Bed Count by County and Type of Accommodation as of December 31, 1999

<u>County</u>	Total Li censed Beds	Beds Set up & Staffed	Pri vate	Semi - Private	Ward
Total	2, 538	2, 510	69	1, 454	987
Coahoma Harri son Jones Lafayette Li ncol n Madi son Okti bbeha Ranki n Si mpson	132 260 661 390 140 132 132 375 316	132 257 660 390 140 132 120 363 316	5 5 14 0 7 1 3 22 12	58 252 228 390 124 62 48 116 176	69 0 418 0 9 69 69 225 128

Table XXIII

ICF/MR Facility Bed Count and Percentage Distribution by Type of Accommodation as of December 31, 1999

	Total	Percent
Li censed Bed Capacity	2, 538	100. 0
Total Beds Set Up	2, 510	98. 9
Pri vate	69	2. 8
Semi -Pri vate	1, 454	57. 9
Ward	987	39. 3

Map IV
Distribution of ICF/MRs by Bed Size and County as of December 31, 1999

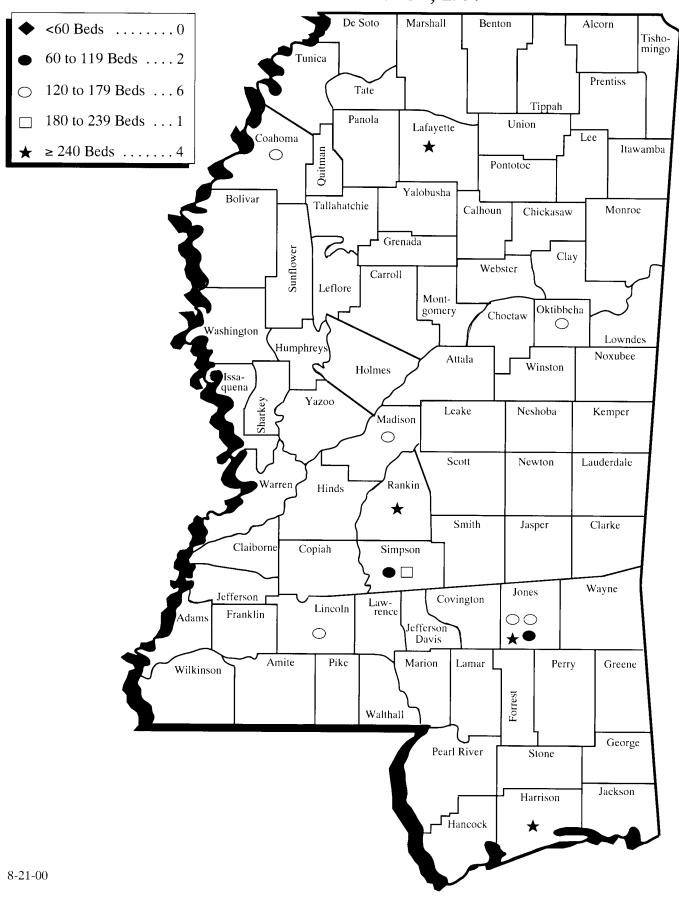


Table XXIV

ICF/MRs by Bed Size as of December 31, 1999

Bed Si ze	Total	Percent
Total	13	100.0
<60	0	0. 0
60 to 119	2	15. 4
120 to 179	6	46. 2
180 to 239	1	7. 7
>= 240	4	30. 8

Table XXV

ICF/MRs by Bed Size and County as of December 31, 1999

	<60	60 to 199	120 to 179	180 to 239	>=240	Total
Total	0	2	6	1	4	13
Coahoma	O	О	1	0	0	1
Harri son	0	0	0	0	1	1
Jones	0	1	2	0	1	4
Lafayette	0	0	0	0	1	1
Li ncol n	0	0	1	0	Ο	1
Madi son	0	0	1	0	Ο	1
Okti bbeha	0	0	1	0	0	1
Ranki n	0	0	0	0	1	1
Si mpson	0	1	0	1	0	2

Table XXVI

ICF/MR Patients Served During 1999 by Age Group and Sex

Age	Total	Percent
Total	2, 740	100.0
<18	320	11. 7
18 - 44	1, 460	53. 3
45 - 64	765	27. 9
65 - 74	146	5. 3
75 - 84	37	1. 4
>=85	12	0. 4
Sex	Total	Percent
Total	2, 740	100.0
Mal e	1, 573	57. 4
Female	1, 167	42. 6

Table XXVII

Number of ICF/MR Patients by Sex

	Total	Mal e	<u>Female</u>
Total Patients December 31, 1998	2, 409	1, 389	1, 020
New Admissions 1999	331	184	147
Li ve Di scharges 1999	223	141	82
Deaths	33	23	10
Total Patients December 31, 1999	2, 484	1, 409	1, 075

Table XXVIII

Ambulation Status of ICF/MR Patients
as of December 31, 1999 and Total Days of Patient Care During 1999

	Total	<u>Percent</u>
Total Patients	2, 484	100. 0
Ambulant Patients	1, 944	78. 3
Non Ambulant Patients	540	21. 7
Total Patient Days	893, 381	

Table XXIX

1999 ICF/MR Admissions
by Place from Which Admitted

	Total	<u>Percent</u>
Total	331	100.0
Hospi tal	28	8. 5
Another Nursing Home	65	19. 6
Own or Relative's Home	195	58. 9
Other	43	13.0

Table XXX

1999 ICF/MR Admissions by Fee Source

	Total	Percent
Total	331	100.0
Medi care	8	2. 4
Medi cai d	308	93. 0
Patients and/or Relatives	0	0.0
VA Sponsored	0	0.0
Welfare Only	0	0.0
Welfare and Other Sources	0	0. 0
All Other Sources	15	4. 5

Table XXXI

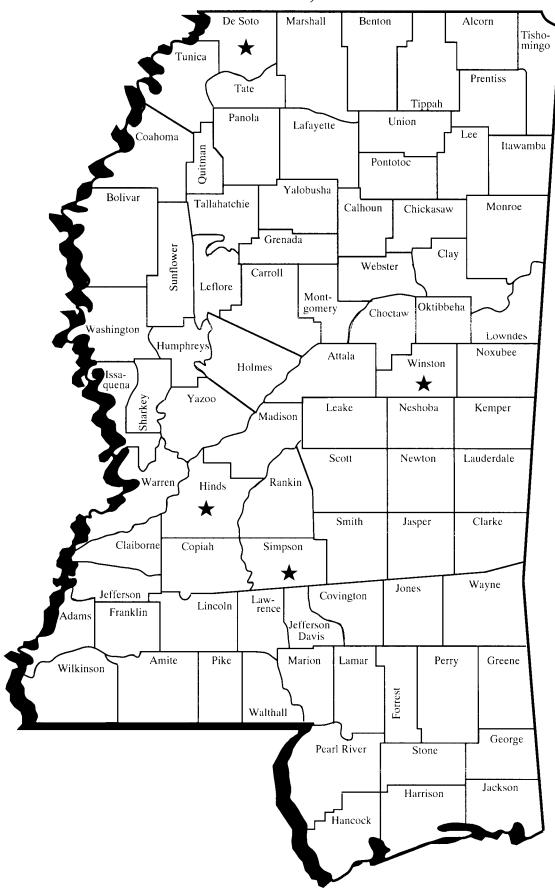
Destination of ICF/MR Patients Discharged During 1999

	Total	Percent
Total	256	100.0
Deaths	33	12. 9
Li ve Di scharges	223	87. 1
Returned to Own or Relatives Home	116	52. 0
Transferred to Hospi tal	20	9. 0
Transferred to Another Nursing Home	66	29. 6
All Others	21	9. 4

Table XXXII
Selected ICF/MR Data by County

	Total Pati ent Days	Total Admi ssi ons	Total Patients Served
Total	893, 381	331	2, 740
Coahoma Harri son Jones Lafayette Li ncol n Madi son Okti bbeha Ranki n Si mpson	48, 025 88, 014 225, 038 142, 203 51, 053 47, 979 48, 129 130, 441 112, 499	11 29 87 62 13 12 15 50	143 267 694 451 153 142 147 385 358

Map V
Psychiatric Residential Treatment Facilities as of December 31, 1999



8-21-00

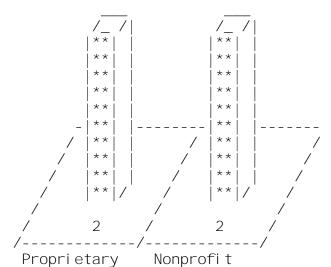
Table XXXIII

Psychiatric Residential Treatment Facility Bed Count, Patient Census, Patients Served, and New Admissions as of December 31, 1999

	1995	1996	1997	1998	19
Counties with Psy/Res Fac. on December 31:	4	4	5	5	
Facilities on December 31:	4	4	5	5	
Bed Count on December 31:	158	147	177	196	1
Patients on December 31:	111	98	135	160	1
Patients Served During the Year:	234	385	480	758	4
New Admissions During the Year:	147	274	382	391	3
Live Discharges During the Year:	123	287	345	367	3
Deaths During the Year:	0	0	0	0	
Patient Days During the Year:	35, 103	40, 344	44, 965	58, 569	51, 1

Table XXXIV Psychiatric Residential Treatment Facility Ownership and Percentage Distribution by Number of Facilities and Licensed Beds as of December 31, 1999

	Faci	Facilities		sed Beds
	Number	Percent	Number	Percent
Total	4	100. 0	166	100. 0
Propri etary Nonprofi t	2 2	50. 0 50. 0	106 60	63. 9 36. 1



Psychiatric Residential Facilities by Type of Ownership

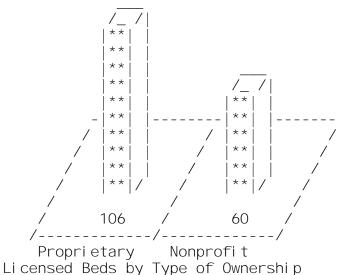


Table XXXV

Psychiatric Residential Treatment Facility Employees and Percentage Distribution By Title and Whether Full-Time or Part-Time as of December 31, 1999

	To	otal	Ful l	-Ti me	Part	t-Ti me
Employees by Type	Number	Percent	Number	Percent	Number	<u>Percent</u>
Total	381	100. 0	292	100. 0	89	100. 0
Admi ni strator	4	1. 0	4	1.4	0	0. 0
CI eri cal	12	3. 1	11	3.8	1	1. 1
R. N.	22	5. 8	16	5. 5	6	6. 7
L. P. N.	31	8. 1	22	7. 5	9	10. 1
Ai de, Orderl y	184	48. 3	136	46. 6	48	53. 9
Maid, Housekeeper	15	3. 9	11	3.8	4	4. 5
Laundry Worker	4	1. 0	1	0. 3	3	3. 4
Dietitian (ADA)	2	0. 5	0	0. 0	2	2. 2
Food Service Supervisor	4	1. 0	3	1. 0	1	1. 1
Cook, Other Food Worker	15	3. 9	14	4.8	1	1. 1
Physi cal Therapi st	2	0. 5	0	0. 0	2	2. 2
Pharmaci st	4	1. 0	1	0. 3	3	3. 4
Other	82	21. 5	73	25. 0	9	10. 1

Table XXXVI

Licensed Bed Capacity and Beds Set Up and Staffed for Psychiatric Residential Facilities as of December 31, 1999

Facility	County	Li censed Beds	Beds Set Up and Staffed
Total		166	166
Cares Center, Inc. Charter Parkwood Behav. Health Diamond Grove Center Millcreek Psy Res Treatment Facility	Hinds DeSoto Winston Simpson	30 40 30 66	30 40 30 66

Table XXXVII

1999 Psychiatric Residential Treatment Facility Licensed Beds,
Occupancy Rates and Average Daily Census

County	Li censed Beds	Occupancy Rate	Average Daily Census
Total	166	82. 58	140. 16
DeSoto County Charter Parkwood Behav. Health	40	75. 30	30. 12
Hinds County Cares Center, Inc.	30	91. 55	27. 47
Simpson County Millcreek Psy Res Treatment Facility	66	93. 17	61. 49
Winston County Diamond Grove Center	30	70. 28	21. 08

Table XXXVIII

Psychiatric Residential Treatment Facility Bed Count by County and Type of Accommodation as of December 31, 1999

<u>County</u>	Total Li censed Beds	Beds Set up & Staffed	Pri vate	Semi- Private	Ward
Total	166	166	0	126	40
DeSoto Hinds Simpson Winston	40 30 66 30	40 30 66 30	0 0 0 0	0 30 66 30	40 0 0 0

Table XXXIX

Psychiatric Residential Facility Bed Count and Percentage Distribution as of December 31, 1999

	lotal	Percent
Licensed Bed Capacity	166	100. 0
Total Beds Set Up	166	100.0
Pri vate	0	0. 0
Semi -Pri vate	126	75. 9
Ward	40	24. 1

Table XL

Patients Served During 1999
in Psychiatric Residential Treatment Facilities by Age and Sex

Age	Total	Percent
Total	476	100. 0
<18	476	100. 0
Sex		
Total	476	100. 0
Male	316	66. 4
Femal e	160	33. 6

Table XLI

Number of Psychiatric Residential Treatment Facility Patients by Sex

	Total	Male	<u>Female</u>
Total Patients December 31, 1998	144	108	36
New Admissions 1999	332	208	124
Li ve Di scharges 1999	334	215	119
Deaths	0	0	0
Total Patients December 31, 1999	142	101	41

Table XLII

Ambulation Status of Patients in Psychiatric Residential
Treatment Facilities as of December 31, 1999 and Total Days
of Patient Care During 1999

Total	<u>Percent</u>
142	100.0
142	100. 0
0	0. 0
51, 160	
	142 142 0

Table XLIII

1999 Psychiatric Residential Treatment Facility Admissions by Place from Which Admitted

	Total	Percent
Total	332	100.0
Hospi tal	121	36. 4
Another Nursing Home	51	15. 4
Own or Relative's Home	83	25. 0
Other	77	23. 2

Table XLIV

1999 Psychiatric Residential Treatment Facility Admissions by Fee Source

	Total	Percent
Total	332	100. 0
Medi care	0	0. 0
Medi cai d	302	91. 0
Patients and/or Relatives	0	0.0
VA Sponsored	0	0.0
Welfare Only	0	0.0
Welfare and Other Sources	0	0.0
All Other Sources	30	9. 0

Table XLV

Destination of Patients Discharged
from Psychiatric Residential Treatment Facilities During 1999

	Total	Percen
	10 tai	1 01 0011
Total	334	100. 0
Deaths	0	0.0
Li ve Di scharges	334	100.0
Returned to Own or Relatives Home	197	59. 0
Transferred to Hospi tal	20	6. 0
Transferred to Another Nursing Home	17	5. 1
All Others	100	29. 9

Table XLVI
Selected Psychiatric Residential Treatment Facility Data by County

	Pati ent Days	Total Admissions	Total Pati ents <u>Served</u>	
Total	51, 160	332	476	
DeSoto Hi nds Si mpson Wi nston	10, 994 10, 025 22, 445 7, 696	73 62 122 75	104 87 188 97	

Map VI **Distribution of Personal Care Homes by County**as of December 31, 1999

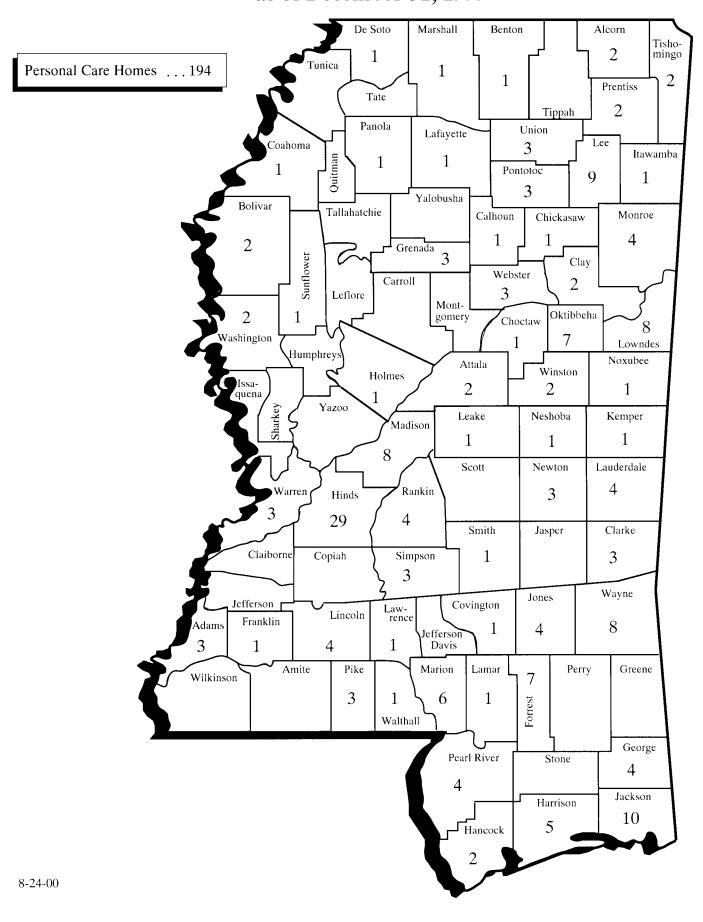


Table XLVII

Personal Care Home Bed Count, Patient Census, Patients Served, and New Admissions as of December 31, 1999

	1997*	1998**	1999
Counties with Personal Care Homes on December 31:	51	51	56
Personal Care Homes on December 31:	159	174	194
Bed Count on December 31:	3, 392	3, 860	4, 710
Patients on December 31:	2, 242	2, 561	3, 074
Patients Served During the Year:	3, 439	3, 805	4, 569
New Admissions During the Year:	1, 544	1, 633	2, 115
Live Discharges During the Year:	1, 040	1, 044	1, 265
Deaths During the Year:	158	200	230
Patient Days During the Year: 64	43, 081	643, 007	713, 486

^{*}Number is not complete because 32 personal care homes submitted incomplete data.

^{**}Number is not complete because 56 personal care homes reported incomplete data.

Table XLVIII

Personal Care Home Ownership and Percentage Distribution by Number of Personal Care Homes and Licensed Beds as of December 31, 1999

	Personal Care Homes		Licensed Beds	
	Number	Percent	Number	<u>Percent</u>
Total	194	100.0	4, 710	100. 0
Proprietary Nonprofit Public Public Leased	139 42 7 6	71. 6 21. 6 3. 6 3. 1	3, 402 857 349 102	72. 2 18. 3 7. 4 2. 2

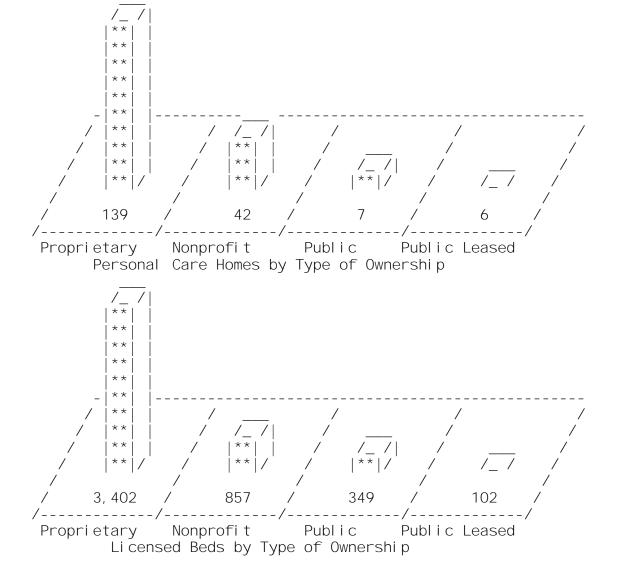


Table XLIX

Personal Care Home Employees and Percentage Distribution
By Title and Whether Full-Time or Part-Time as of December 31, 1999

	Total		Full-Time		Part-Ti me	
Employees by Type	Number	Percent	Number	Percent	Number	Percent
Total	2, 823	100. 0	1, 975	100. 0	848	100. 0
Admi ni strator	175	6. 2	164	8. 3	11	1. 3
CI eri cal	89	3. 2	68	3. 4	21	2. 5
R. N.	75	2. 7	40	2. 0	35	4. 1
L. P. N.	231	8. 2	169	8. 6	62	7. 3
Ai de, Orderl y	1, 236	43.8	875	44. 3	361	42. 6
Maid, Housekeeper	233	8. 2	163	8. 3	70	8. 3
Laundry Worker	54	1. 9	31	1. 6	23	2. 7
Dietitian (ADA)	26	0. 9	8	0.4	18	2. 1
Food Service Supervisor	64	2. 3	55	2. 8	9	1. 1
Cook, Other Food Worker	401	14. 2	242	12. 3	159	18. 8
Physical Therapist	14	0. 5	4	0. 2	10	1. 2
Pharmacist	20	0. 7	6	0. 3	14	1. 7
Other	205	7. 3	150	7. 6	55	6. 5

Table L

Licensed Bed Capacity and Beds Set Up and Staffed for Personal Care Homes as of December 31, 1999

Personal Care Home	County	Li censed Beds	Beds Set Up and Staffed
Total		4, 710	4, 083
Aldersgate Personal Care	Lauderdal e	60	55
Alpha & Omega Personal Care Home	Hi nds	13	13
Alternative Personal Care Home	Jackson	12	12
Ammon's Personal Care Home	Hi nds	8	8
Ann's Personal Care	Hi nds	18	18
The Arlington	Forrest	72	34
Arnold's Personal Care Home	Adams	15	14
The Arrington	Lowndes	42	42
Aston Court Retirement Community	Pi ke	35	23
Atwood Personal Care Home #1	Attala	7	7
Atwood Personal Care Home #2	Attala	24	24
Autumn Light, Inc.	Hi nds	23	23
Azal ea Pl ace	Wayne	6	6
Azalea Villas	Lafayette	24	18
Bar-Sel Personal Care Home	Mari on	11	11
Bay Towers Personal Care	Jackson	57	57
Bel mont Place	Warren	7	7
Benchmark Health Care, Inc.	Lauderdal e	33	30
Best Quality Care	Lowndes	18	18
Beverly Healthcare Southwest	Pi ke	20	20
Billdora Personal Care Home	Walthall	4	4
Box Personal Care Home	Choctaw	7	7
Briar Hill Rest Home	Ranki n	4	4
Brookwood Villa	Wayne	20	12
Bruce Personal Care Home	Cal houn	20	14
Bryant's Residential Care Facility	Si mpson	21	21
Camellia Estates	Pi ke	69	69
Cantrell's Personal Care Home	Okti bbeha	15	15
Care & Love Personal Care	Madi son	6	6
The Castin Home, Inc.	Si mpson	15	15
Catherine's Personal Care Home	Hi nds	6	6
Central MS Personal Care Home	Hi nds	13	13
Chapman Oaks Inc.	Harri son	20	20
Chateau Ray	Si mpson	14	14
Chateau Ridgeland Retirement	Madi son	45	45
Cherubs Personal Care	Lowndes	10	10
Chestnut Log Personal Care	Webster	6	6
Christian Care Assisted Living	Madi son	31	31

Table L Continued

Licensed Bed Capacity and Beds Set Up and Staffed for Personal Care Homes as of December 31, 1999

Personal Care Home	County	Li censed Beds	Beds Set Up and Staffed
Christopher's Personal Care	Marshall	20	20
Church Street Personal Care	Pontotoc	14	14
Collegeview Personal Care Home	Lowndes	6	6
Community Care Inn	Winston	7	7
Community Welfare and Health	Hi nds	14	14
Cornerstone Personal Care Home	Bolivar	16	16
Cottonwood Manor, Inc.	Jones	24	21
Country Cottage Assisted Living	Al corn	29	15
Country Living Too Personal	Hancock	9	9
Covington Ridge Retirement	Covi ngton	29	14
Dale Personal Care Home	Lowndes	53	53
Dogwood Plantation	Lee	24	20
Dogwood Plantation #2	Lee	24	20
Dogwood Plantation #3	Lee	17	15
Dogwood of Corinth	Al corn	24	20
Dorcester Arms, Inc.	Jackson	34	34
Dorcester West Personal Care	Harri son	23	23
Dunbar Village Courtyard	Hancock	35	32
El dercare Personal Care Home	Hi nds	11	11
Elderly Care Center, Inc.	Noxubee	15	14
Erie Personal Care Home	Hi nds	5	5
Eupora Personal Care	Webster	11	11
Evergreen Personal Care	Forrest	18	10
F & K Personal Care Home	Hi nds	4	4
Fairfield of Batesville	Panol a	32	24
Fairfield of Grenada	Grenada	36	30
Family Estate Personal Care	Lee	10	10
Flowers Glen Personal Care	Coahoma	26	24
Fondren's Personal Care Home	CI ay	7	7
Garden Suites Assisted Living	Monroe	19	19
The Gardens	Jackson	36	7
The Gardens at Hurley	Jackson	20	20
Gautier Personal Care Home	Jackson	39	32
Gena's Four Season	Hi nds	8	7
George County Retirement Crtr	George	10	10
Golden Age Care Home	Lowndes	9	9
Golden Meadow Speciality Care	Clarke	23	23
Gracel and of Grenada	Grenada	36	34
Green Oak Manor	Uni on	10	12
The Grove	Mari on	10	10

Table L Continued

Licensed Bed Capacity and Beds Set Up and Staffed for Personal Care Homes as of December 31, 1999

			Beds
Personal Care Home	County	Li censed Beds	Set Up and Staffed
1 Cl 30Hai Cai C Hollic	County	DCu3	and Starred
H.C. Watkins Memorial Hospital	Clarke	5	5
Hartford Place	Forrest	20	19
Haven Hall Health Care Center	Li ncol n	23	23
Haven House	Mari on	14	14
Heri tage Gardens	Warren	11	11
Heri tage House Assisted Living	Warren	41	41
Heri tage House Personal Care	Pontotoc	10	7
Heri tage House of Castlewoods	Ranki n	100	43
Heritage Manor Personal Care	Lawrence	10	6
Home Share of Ocean Springs	Jackson	10	8
Indywood Personal Care Home	Sunflower	28	24
Izora's Personal Care Home	Hi nds	12	12
Jackson's Personal Care Home	Harri son	11	6
Jamison Personal Care Home	Forrest	10	10
Jordan's Personal Care Home	Hi nds	13	13
Kemper Community Personal Care	Kemper	6	6
Lakewood Personal Care	Lowndes	7	7
The Landmark Community, Personal Care Home	Prenti ss	40	40
Langford's Magnolia Personal Care Home	Chi ckasaw	20	20
Lawson Personal Care Home	Bolivar	7	7
Lou's Personal Care Home	Hi nds	6	6
Loyalton of Biloxi	Harri son	83	66
Loyalton of Hattiesburg	Forrest	83	83
Maben Personal Care Home	Okti bbeha	13	13
Madden Memories	Leake	39	39
Magnolia Bend Personal Care	Prenti ss	23	17
Magnolia Gardens of Greenville	Washi ngton	48	48
Magnolia House	Adams	53	46
Magnolia Personal Care Home	Pearl River	78	67
Magnolia Place, Inc.	Uni on	39	33
Magnolia Plantation	Monroe	10	10
Magnolia Plantation Easy Living	Clarke	13	13
Magnolia Regional Personal	Newton	14	14
Magnolia South Personal Care	Newton	18	18
Majestic Personal Care Home	Jackson	20	20
McAllister Personal Care Home	Hi nds	11	11
McCoy Personal Care Home	Lauderdal e	15	15
Meena's Personal Care Home	Hi nds	16	16
Mitchell Center Personal Care	Lee	60	52

Table L Continued

Licensed Bed Capacity and Beds Set Up and Staffed for Personal Care Homes as of December 31, 1999

		Li censed	Beds Set Up
Personal Care Home	County	Beds	and Staffed
Monroe County Rest Home	Monroe	12	12
Moore Personal Care Home	Hi nds	6	3
The Myrtles Personal Care	Mari on	11	11
Neshoba County Nursing Home	Neshoba	2	2
New Country Living Personal Care Home	Pearl River	14	14
New Dawn Retirement Center	Lincoln	7	7
North Grove Personal Care Home	Hi nds	34	34
Northview Villa Personal Care	Jones	54	33
O'Brian Personal Care Home O'Brian Personal Care Home East	Okti bbeha	12	12
	Okti bbeha	22	22
O'McDougle's Love & Care Home	Ranki n	11	11
Oak Hill Personal Care Home	Benton	39	39
Oak Tree Plantation	Monroe	34	34
Old Ladies Home	Madi son	20	20
The Orchard Personal Care Home	Madi son	61	56
Our Place Personal Care Home	Pearl River	12	10
Parker's Personal Care Home	Hinds	16	16
Peach Tree Village	Ranki n	71	62
Personal Care Retirement Home	Wayne	11	11
Phillips Personal Care Home	Itawamba	14	14
Pillars of Laurel	Jones	52	52
Pine Meadow Personal Care Home	Forrest	56	56
Pine View Health Care Center	Wayne	12	12
The Plantation House	Franklin Hinds	30	16
Pope's Personal Care Home Prosperity House	Adams	6 12	6 8
R&R Personal Care Home	Hi nds	10	10
Ramsey Springs Village Personal Care Home	George	17	17
Ramsey's Personal Care Home	Hi nds	12	12
Restoration Adult Extended Care	Jackson	11	11
Ridgeland Point Assisted Living	Madi son	160	74
Riggs Manor Retirement Community	Hi nds	32	24
Riverbirch Residence	Lee	22	22
Rolling Hills Personal Care	Uni on	15	15
Rosewood Personal Care Home	Lee	75	53
Samaritan Garden Personal Care	Lee	20	20
Sanders Personal Care Home	Lee	10	10
Sandy Hook Estate	Mari on	14	14
Scribner Personal Care Home	Okti bbeha	18	18
Seashore Personal Care	Harri son	50	50

Table L Continued

Licensed Bed Capacity and Beds Set Up and Staffed for Personal Care Homes as of December 31, 1999

Personal Care Home	County	Li censed Beds	Beds Set Up and Staffed
Serenity House	Wi nston	9	9
Serenity Personal Care Home	Li ncol n	9	9
Settler's Point	Jackson	10	10
Shady Oaks Personal Care Home	Li ncol n	13	13
Silvercrest Adult Care	George	9	9
Silverleaf Manor	Lauderdal e	148	63
Smith Manor	George	12	9
Soul angi ana Pl ace	Wayne	10	10
Southern Living Special Care	Wayne	6	6
Southern Magnolia Estates	Ti shomi ngo	34	30
Southern Pines Assisted Care	Pearl River	10	10
Southern Plantation Personal Care Home	Wayne	8	8
St Catherine's Village Campbell Cove	Madi son	36	36
St Catherine's Village Marian Hall	Madi son	60	60
St David's Personal Care Home	Hi nds	5	5
Stanford House Personal Care	Grenada	6	6
Star B Rest Personal Care Home	Mari on	23	23
Stat Manor	Jones	9	9
Strickland's Personal Care Home	Hi nds	6	6
T's Personal Care Home	Hi nds	10	10
T. L. C. Personal Care Home	Forrest	14	13
TLC Home #1	Okti bbeha	10	10
TLC Homes #2	Okti bbeha	8	8
Tishomingo Living Center	Ti shomi ngo	46	46
Total Care	Wayne	8	8
Trace Pointe Assisted Living	Hi nds	88	88
Trinity Personal Care Center	Lowndes	62	53
University Hosp Nursing Center	Hol mes	20	20
Vicker's Personal Care Home	Webster	13	13
Virgie Care Assisted Living Center	Hi nds	6	0
Waverly Care Home	CI ay	21	21
Wellington Place of Greenville	Washi ngton	55	52
Wells Personal Care Home	Hi nds	5	5
Wesley Meadows Personal Care	DeSoto	30	24
Windham House of Hattiesburg	Lamar	62	62
Windham House, Inc. Main Unit	Pontotoc	40	40
Woodland Court, Inc.	Newton	24	9

Table LI

1999 Personal Care Home Licensed Beds, Occupancy Rates and Average Length of Stay

Personal Care Home	Li censed Beds	Occupancy Rate	Average Daily Census
Total	4, 710	70. 76	1, 941. 46
Adams County	80	72. 22	49. 22
Arnold's Personal Care Home	15	72. 36	11. 03
Magnolia House	53	72. 07	38. 19
Prosperity House	12	N/A	N/A
Alcorn County	53	O	O
Country Cottage Assisted Living	29	N/A	N/A
Dogwood of Corinth	24	N/A	N/A
Attala County	31	86. 37	22. 28
Atwood Personal Care Home #1	7	91. 27	6. 39
Atwood Personal Care Home #2	24	81. 47	15. 89
Benton County Oak Hill Personal Care Home	39	83. 40	32. 53
Bolivar County	23	O	O
Cornerstone Personal Care Home	16	N/A	N/A
Lawson Personal Care Home	7	N/A	N/A
Calhoun County Bruce Personal Care Home	20	65. 84	13. 17
Chickasaw County Langford's Magnolia Personal Care Home	20	83. 27	14. 60
Choctaw County Box Personal Care Home	7	N/A	N/A
Clarke County	41	97. 37	29. 30
Golden Meadow Speciality Care	23	108. 70	25. 00
H.C. Watkins Memorial Hospital	5	86. 03	4. 30
Magnolia Plantation Easy Living	13	N/A	N/A
Clay County	28	72. 32	17. 91
Fondren's Personal Care Home	7	89. 00	6. 23
Waverly Care Home	21	55. 64	11. 68

Table LI Continued

1999 Personal Care Home Licensed Beds, Occupancy Rates and Average Length of Stay

Personal Care Home	Li censed Beds	Occupancy Rate	Average Daily <u>Census</u>
Coahoma County Flowers Glen Personal Care	26	88. 35	22. 97
Covington County Covington Ridge Retirement	29	N/A	N/A
DeSoto County Wesley Meadows Personal Care Center	30	79. 30	23. 79
Forrest County The Arlington Evergreen Personal Care Hartford Place Jamison Personal Care Home Loyalton of Hattiesburg Pine Meadow Personal Care Home T. L. C. Personal Care Home	273 72 18 20 10 83 56 14	53. 53 43. 39 N/A 78. 52 N/A 38. 68 N/A N/A	79. 04 31. 24 N/A 15. 70 N/A 32. 10 N/A N/A
Franklin County The Plantation House	30	42. 73	12. 82
George County George County Retirement Center Ramsey Springs Village Personal Care Home Silvercrest Adult Care Smith Manor	48 10 17 9 12	O N/A N/A N/A	O N/A N/A N/A
Grenada County Fairfield of Grenada Graceland of Grenada Stanford House Personal Care	78 36 36 6	85. 37 76. 59 86. 11 93. 42	64. 18 27. 57 31. 00 5. 61
Hancock County Country Living Too Personal Care Home Dunbar Village Courtyard	44 9 35	64. 66 55. 56 73. 75	30. 81 5. 00 25. 81

Table LI Continued

1999 Personal Care Home Licensed Beds, Occupancy Rates and Average Length of Stay

Personal Care Home	Li censed Beds	Occupancy Rate	Average Daily Census
Harrison County Chapman Oaks Inc. Dorcester West Personal Care Home Jackson's Personal Care Home Loyalton of Biloxi Seashore Personal Care	187 20 23 11 83 50	91. 74 54. 11 80. 07 N/A 59. 04 82. 00	119. 24 10. 82 18. 42 N/A 49. 00 41. 00
Hinds County Alpha & Omega Personal Care Ammon's Personal Care Home Ann's Personal Care Autumn Light, Inc. Catherine's Personal Care Home Central MS Personal Care Home Community Welfare and Health Center Eldercare Personal Care Home Erie Personal Care Home F & K Personal Care Home Gena's Four Season Izora's Personal Care Home Jordan's Personal Care Home McAllister Personal Care Home McAllister Personal Care Home Moore Personal Care Home Moore Personal Care Home North Grove Personal Care Home Parker's Personal Care Home R&R Personal Care Home Ramsey's Personal Care Home Riggs Manor Retirement Community St David's Personal Care Home Strickland's Personal Care Home T's Personal Care Home Trace Pointe Assisted Living Virgie Care Assisted Living Center Wells Personal Care Home	417 13 8 18 23 6 13 14 11 5 4 8 12 13 6 11 16 6 34 16 6 10 12 32 5 6 10 88 6 5	68. 30 N/A 37. 31 N/A N/A N/A 93. 78 64. 53 N/A N/A N/A 75. 00 N/A 61. 28 N/A N/A N/A N/A N/A N/A N/A N/A	68. 34 N/A 2. 99 N/A N/A N/A N/A 13. 13 7. 10 N/A N/A N/A 9. 00 N/A 3. 68 N/A
Holmes County University Hosp Nursing Center	20	N/A	N/A

Table LI Continued

1999 Personal Care Home Licensed Beds, Occupancy Rates and Average Length of Stay

Personal Care Home	Li censed Beds	Occupancy Rate	Average Daily Census
Itawamba County Phillips Personal Care Home	14	59. 90	8. 39
Jackson County Alternative Personal Care Home Bay Towers Personal Care Dorcester Arms, Inc. The Gardens Gautier Personal Care Home Home Share of Ocean Springs Jackson County Personal Care Home Majestic Personal Care Home Restoration Adult Extended Care Settler's Point	249 12 57 34 36 39 10 20 20 11	70. 31 N/A 84. 08 87. 51 N/A 71. 19 N/A 37. 00 71. 77 N/A N/A	135. 30 N/A 47. 93 29. 75 N/A 27. 76 N/A 7. 40 14. 35 N/A N/A
Jones County Cottonwood Manor, Inc. Northview Villa Personal Care Pillars of Laurel Stat Manor	139 24 54 52 9	55. 05 N/A 35. 87 54. 70 74. 58	54. 53 N/A 19. 37 28. 45 6. 71
Kemper County Kemper Community Personal Care	6	N/A	N/A
Lafayette County Azalea Villas	24	N/A	N/A
Lamar County Windham House of Hattiesburg	62	66. 81	41. 42
Lauderdale County Aldersgate Personal Care Benchmark Health Care, Inc. McCoy Personal Care Home Silverleaf Manor	256 60 33 15 148	66. 20 87. 22 45. 59 93. 33 38. 64	143. 36 52. 33 19. 85 14. 00 57. 18
Lawrence County Heritage Manor Personal Care	10	N/A	N/A

Table LI Continued

1999 Personal Care Home Licensed Beds, Occupancy Rates and Average Length of Stay

Personal Care Home	Li censed Beds	Occupancy Rate	Average Daily <u>Census</u>
Leake County Madden Memories	39	55. 43	21. 62
Lee County Dogwood Plantation Dogwood Plantation #2 Dogwood Plantation #3 Family Estate Personal Care Home Mitchell Center Personal Care Riverbirch Residence Rosewood Personal Care Home Samaritan Garden Personal Care Sanders Personal Care Home	262	81. 06	103. 57
	24	71. 21	17. 09
	24	81. 78	19. 63
	17	83. 46	14. 19
	10	N/A	N/A
	60	87. 77	52. 66
	22	N/A	N/A
	75	N/A	N/A
	20	N/A	N/A
Lincoln County Haven Hall Health Care Center New Dawn Retirement Center Serenity Personal Care Home Shady Oaks Personal Care Home	52	48. 68	25. 51
	23	38. 02	9. 00
	7	8. 84	0. 62
	9	83. 29	7. 50
	13	64. 55	8. 39
Lowndes County The Arrington Best Quality Care Cherubs Personal Care Collegeview Personal Care Home Dale Personal Care Home Golden Age Care Home Lakewood Personal Care Trinity Personal Care Center	207	76. 39	89. 89
	42	63. 65	26. 73
	18	N/A	N/A
	10	N/A	N/A
	6	78. 86	4. 73
	53	N/A	N/A
	9	N/A	N/A
	7	77. 57	5. 43
	62	85. 48	53. 00
Madison County Care & Love Personal Care Chateau Ridgeland Retirement Christian Care Assisted Living Center Old Ladies Home The Orchard Personal Care Home Ridgeland Point Assisted Living St Catherine's Village Campbell Cove St Catherine's Village Marian Hall	419	76. 08	167. 49
	6	N/A	N/A
	45	22. 22	10. 00
	31	N/A	N/A
	20	87. 68	17. 54
	61	85. 78	52. 33
	160	N/A	N/A
	36	96. 74	34. 83
	60	87. 98	52. 79

Table LI Continued

1999 Personal Care Home Licensed Beds, Occupancy Rates and Average Length of Stay

Personal Care Home	Li censed Beds	Occupancy Rate	Average Daily Census
Marian County Bar-Sel Personal Care Home The Grove Haven House The Myrtles Personal Care Sandy Hook Estate Star B Rest Personal Care Home	83 11 10 14 11 14 23	63. 80 90. 91 31. 70 95. 23 5. 95 62. 35 96. 64	56. 76 10. 00 3. 17 13. 33 1. 65 8. 73 19. 88
Marshall County Christopher's Personal Care	20	N/A	N/A
Monroe County Garden Suites Assisted Living Magnolia Plantation Monroe County Rest Home Oak Tree Plantation	75 19 10 12 34	84. 58 N/A 72. 05 97. 10 N/A	18.86 N/A 7.21 11.65 N/A
Neshoba County Neshoba County Nursing Home	2	100. 00	2. 0
Newton County Magnolia Regional Personal Care Magnolia South Personal Care Woodland Court, Inc.	56 14 18 24	62. 84 93. 91 31. 77 N/A	18. 87 13. 15 5. 72 N/A
Noxubee County Elderly Care Center, Inc.	15	74. 52	11. 18
Oktibbeha County Cantrell's Personal Care Home Maben Personal Care Home O'Brian Personal Care Home O'Brian Personal Care Home East Scribner Personal Care Home TLC Home #1 TLC Homes #2	98 15 13 12 22 18 10 8	81. 97 81. 92 54. 60 100. 00 87. 63 94. 75 79. 42 75. 45	81. 70 12. 29 7. 10 12. 00 19. 28 17. 05 7. 94 6. 04
Panola County Fairfield of Batesville	32	43. 99	8. 02

Table LI

1999 Personal Care Home Licensed Beds, Occupancy Rates and Average Length of Stay

Personal Care Home	Li censed Beds	Occupancy Rate	Average Daily <u>Census</u>
Pearl River County Magnolia Personal Care Home New Country Living Personal Care Home Our Place Personal Care Home Southern Pines Assisted Care	114	67. 60	17. 52
	78	N/A	N/A
	14	65. 09	9. 11
	12	70. 11	8. 41
	10	N/A	N/A
Pike County	124	39. 77	33. 62
Aston Court Retirement Community	35	62. 52	21. 88
Beverly Healthcare Southwest Personal Car	e 20	N/A	N/A
Camellia Estates	69	17. 01	11. 74
Pontotoc County	64	79. 80	31. 92
Church Street Personal Care Home	14	N/A	N/A
Heritage House Personal Care	10	N/A	N/A
Windham House, Inc. Main Unit	40	79. 80	31. 92
Prentiss County	e 63	39. 92	15. 97
The Landmark Community, Personal Care Hom	40	39. 92	15. 97
Magnolia Bend Personal Care Home	23	N/A	N/A
Rankin County	186	62. 68	77. 55
Briar Hill Rest Home	4	94. 52	3. 78
Heritage House of Castlewoods	100	25. 43	25. 43
O'McDougle's Love & Care Home	11	N/A	N/A
Peach Tree Village	71	68. 08	48. 34
Simpson County	50	83. 98	42. 71
Bryant's Residential Care Facility	21	93. 02	19. 53
The Castin Home, Inc.	15	93. 33	14. 00
Chateau Ray	14	65. 60	9. 18
Sunflower County Indywood Personal Care Home	28	79. 21	22. 18
Ti shomi ngo County	80	48. 80	22. 45
Southern Magnolia Estates	34	N/A	N/A
Ti shomi ngo Li vi ng Center	46	48. 80	22. 45

Table LI

1999 Personal Care Home Licensed Beds, Occupancy Rates and Average Length of Stay

Personal Care Home	Li censed Beds	Occupancy Rate	Average Daily Census
Union County	64	81. 82	19. 50
Green Oak Manor	10	100. 80	10. 08
Magnolia Place, Inc.	39	N/A	N/A
Rolling Hills Personal Care Home	15	62. 83	9. 42
Walthall County Billdora Personal Care Home	4	123. 68	7. 43
Warren County	59	28. 70	18. 54
Belmont Place	7	14. 68	1. 03
Heritage Gardens	11	N/A	N/A
Heritage House Assisted Living Center	41	42. 71	17. 51
Washington County	103	31. 75	31. 58
Magnolia Gardens of Greenville	48	20. 79	8. 09
Wellington Place of Greenville	55	42. 71	23. 49
Wayne County Azalea Place Brookwood Villa Personal Care Retirement Home Pine View Health Care Center Soulangiana Place Southern Living Spec. Care Southern Plantation Personal Care Home Total Care	81 6 20 11 12 10 6 8	75. 29 N/A 50. 57 N/A N/A 100. 00 N/A N/A	14. 49 N/A 8. 49 N/A N/A N/A 6. 00 N/A N/A
Webster County	30	O	O
Chestnut Log Personal Care Home	6	N/A	N/A
Eupora Personal Care	11	N/A	N/A
Vicker's Personal Care Home	13	N/A	N/A
Winston County	16	77. 69	5. 44
Community Care Inn	7	77. 69	5. 44
Serenity House	9	N/A	N/A

Table LII

Personal Care Home Bed Count by County and Type of Accommodation as of December 31, 1999

<u>County</u>	Total Li censed Beds	Beds Set up & Staffed	Pri vate	Semi - Pri vate	Ward
Total	4, 710	4, 083	2, 509	1, 134	440
Adams Al corn Ami te Attal a Benton Bol i var Cal houn Carrol I Chi ckasaw Choctaw Cl ai borne Cl arke Cl ay Coahoma Copi ah Covi ngton DeSoto Forrest Frankl i n George Greene Grenada Hancock Harri son Hi nds Hol mes Humphreys I ssaquena I tawamba Jackson Jasper Jefferson Jeff Davi s Jones Kemper Lafayette Lamar Lauderdal e Lawrence Leake	80 53 0 31 39 23 20 0 20 7 0 41 28 26 0 29 30 273 30 48 0 78 44 187 417 20 0 0 14 249 0 0 0 139 6 24 62 256 10 10 10 10 10 10 10 10 10 10	68 35 0 31 39 23 14 0 20 7 0 41 28 24 0 14 24 225 16 45 0 70 41 165 399 20 0 14 211 0 0 145 165 170 180 180 180 180 180 180 180 18	50 33 0 27 6 7 12 0 6 3 0 13 20 24 0 14 24 126 16 25 0 70 33 137 132 0 0 0 101 0 0 54 6 18 6 19 19 19 19 19 19 19 19 19 19 19 19 19	14 2 0 4 6 0 2 0 14 4 0 2 8 8 0 0 0 0 8 6 0 0 0 0 0 8 6 0 0 0 0 0	4 0 0 0 27 16 0 0 0 0 0 0 0 0 0 0 0 0 0 0 0 0 0 0
Lee	262	222	150	50	22

Personal Care Home Bed Count by County and Type of Accommodation as of December 31, 1999

Country	Total Li censed	Beds Set up &	Dalinata	Semi -	Wa ta al
County	Beas	Starred	Private	Private	ward
Leflore Lincoln Lowndes Madison Marion Marshall Monroe Montgomery Neshoba Newton Noxubee Oktibbeha Panola Pearl River Perry Pike Pontotoc Prentiss	Beds 0 52 207 419 83 20 75 0 2 56 15 98 32 114 0 124 64 63	Staffed 0 52 198 328 83 20 75 0 2 41 14 98 24 101 0 112 61 57	Pri vate 0 16 140 263 15 0 57 0 2 6 10 84 22 34 0 88 32 51	Pri vate 0 36 58 34 44 20 12 0 0 28 4 14 2 64 0 24 18 6	Ward 0 0 0 31 24 0 6 0 0 3 0 11 0
Qui tman Ranki n Scott Sharkey Si mpson Smi th Stone Sunfl ower Tal I ahatchi e Tate Ti ppah Ti shomi ngo Tuni ca Uni on Wal thal I Warren Washi ngton Wayne Webster Wi I ki nson Wi nston Yal obusha Yazoo	0 186 0 0 50 0 0 28 0 0 0 80 0 64 4 59 103 81 30 0 16 0	0 120 0 0 50 0 0 24 0 0 0 76 0 60 4 59 100 73 30 0 16 0	0 108 0 0 4 0 0 24 0 0 0 70 0 19 0 59 66 19 6 0	0 12 0 0 6 0 0 0 0 0 0 0 0 0 34 4 0 34 48 24 0 0	0 0 0 0 40 0 0 0 0 0 0 0 0 0 0 0 0 0 0

Table LIII

Personal Care Home Bed Count and Percentage Distribution by Type of Accommodation as of December 31, 1999

	Total	Percent
Licensed Bed Capacity	4, 710	100. 0
Total Beds Set Up	4, 083	86. 7
Pri vate	2, 509	61. 4
Semi -Pri vate	1, 134	27. 8
Ward	440	10.8

Table LIV

Personal Care Homes by Bed Size as of December 31, 1999

Bed Si ze	Total	Percent
Total	194	100.00
<15	92	47. 42
15 to 29	50	25. 77
30 to 44	24	12. 37
45 to 59	11	5. 67
>= 60	17	8. 76

Map VII

Distribution of Personal Care Homes by Bed Size and County as of December 31, 1999

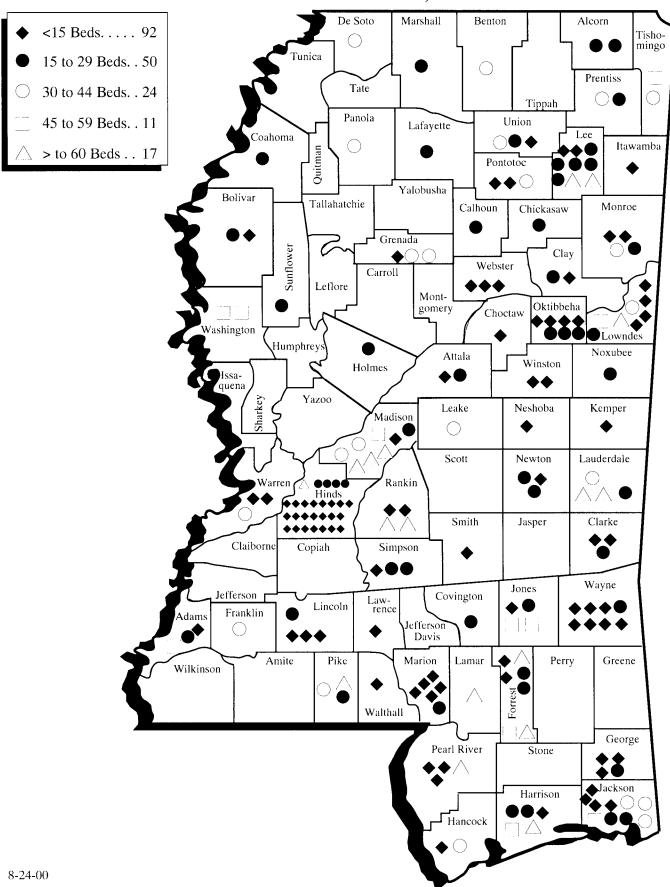


Table LV

Personal Care Homes by Bed Size and County as of December 31, 1999

Table LV

Personal Care Homes by Bed Size and County as of December 31, 1999

	<15	15 to 29	30 to 44	45 to 59	>=60	Total
Pi ke	0	1	1	0	1	3
Pontotoc	2	0	1	0	0	3
Prentiss	0	1	1	0	0	2
Ranki n	2	0	0	0	2	4
Si mpson	1	2	0	0	0	3
Sunflower	0	1	0	0	0	1
Ti shomi ngo	0	0	1	1	0	2
Uni on	1	1	1	0	0	3
Wal thall	1	0	0	0	0	1
Warren	2	0	1	0	0	3
Washi ngton	0	0	0	2	0	2
Wayne	7	1	Ō	0	Ō	8
Webster	3	0	0	0	0	3
Wi nston	2	0	0	0	Ο	2

Table LVI
Patients Served During 1999 in Personal Care Homes by Age and Sex

Age	Total	Percent
Total	4, 569	100. 0
<18	0	0. 0
18-44	180	3. 9
45-64	310	6.8
65-74	453	9. 9
75-84	1, 666	36. 5
>=85	1, 960	42. 9
Sex	Total	Percent
Total	4, 569	100. 0
Male	1, 235	27. 0
Female	3, 334	73. 0

Table LVII

Number of Personal Care Home Patients by Sex

Total	Male	Femal e
2, 454	634	1, 820
2, 115	601	1, 514
1, 265	366	899
230	80	150
3, 074	789	2, 285
•	2, 454 2, 115 1, 265 230	2, 454 634 2, 115 601 1, 265 366 230 80

Table LVIII

Ambulation Status of Patients in Personal Care Homes as of December 31, 1999 and Total Days of Patient Care During 1999

	Total	Percent
Total Patients	3, 079	100. 0
Ambulant Patients	2, 979	96. 8
Non Ambulant Patients	100	3. 2
Total Patient Days	713, 486	

Table LIX

1999 Personal Care Home Admissions
by Place from Which Admitted

	Total	Percent
Total	2, 115	100.0
Hospi tal	456	21. 6
Another Nursing Home	216	10. 2
Own or Relative's Home	1, 263	59. 7
Other	180	8. 5

Table LX

1999 Personal Care Home Admissions by Fee Source

Total	Percent
2, 115	100.0
0	0. 0
0	0. 0
2, 071	97. 9
6	0. 3
10	0. 4
14	0. 7
14	0. 7
	2, 115 0 0 2, 071 6 10 14

Table LXI

Destination of Patients Discharged from Personal Care Homes During 1999

	Total	Percent
Total	1, 495	100.0
Deaths	230	15. 4
Li ve Di scharges	1, 265	84. 6
Returned to Own or Relatives Home	364	28. 8
Transferred to Hospi tal	298	23. 6
Transferred to Another Nursing Home	474	37. 4
All Others	129	10. 2

Table LXII
Selected Personal Care Home Data

	Pati ent Days	Total Admi ssi ons	Total Pati ents <u>Served</u>
Total	710, 785	2, 115	4, 569
Adams Al corn Attal a Benton Bol i var Cal houn Chi ckasaw Choctaw Cl arke Cl ay Coahoma Covi ngton DeSoto Forrest Frankl i n George Grenada Hancock	710, 785 17, 968 13, 140 8, 133 11, 872 0 4, 806 5, 329 0 10, 696 6, 539 8, 384 0 8, 683 22, 266 4, 679 0 23, 425 11, 246	2, 115 51 42 20 23 17 11 20 7 10 13 12 9 11 101 11 23 44 29	4, 569 97 57 41 52 29 23 30 10 48 31 36 18 33 175 25 51 102 58
Harri son Hi nds Hol mes I tawamba Jackson Jones Kemper Lafayette Lamar Lauderdal e Lawrence Leake Lee Li ncol n Lowndes Madi son Mari on Marshal I Monroe Neshoba Newton Noxubee Okti bbeha Panol a	42, 004 24, 452 223 3, 061 46, 427 19, 903 0 15, 118 52, 330 0 7, 890 37, 802 9, 175 32, 812 61, 130 20, 718 0 6, 883 730 6, 886 4, 080 29, 930 2, 928	128 146 0 5 85 45 0 7 41 105 6 6 125 17 88 195 20 12 47 1 25 7 49 24	204 351 1 13 233 114 0 25 71 231 6 30 297 46 229 472 65 12 94 3 53 19

Table LXII
Selected Personal Care Home Data

		Iotal
Pati ent	Total	Pati ents
Days	Admissions	Served
6, 397	42	112
12, 272	21	51
11, 651	37	83
5, 828	23	54
26, 016	117	153
15, 592	8	55
8, 095	18	33
8, 194	28	84
7, 119	34	71
2, 711	4	12
6, 576	24	45
11, 411	69	69
5, 290	24	68
0	11	19
1, 985	17	24
_	Days 6, 397 12, 272 11, 651 5, 828 26, 016 15, 592 8, 095 8, 194 7, 119 2, 711 6, 576 11, 411 5, 290 0	Days Admi ssi ons 6, 397 42 12, 272 21 11, 651 37 5, 828 23 26, 016 117 15, 592 8 8, 095 18 8, 194 28 7, 119 34 2, 711 4 6, 576 24 11, 411 69 5, 290 24 0 11

INSTRUCTIONS FOR PREPARATION

0F

ANNUAL REPORT FOR INSTITUTION FOR THE AGED OR INFIRM

PAGE 1

The information to be entered on Page 1 is mostly self-explanatory with the possible exception of the section regarding "Number of employees as of December 31, 1999." Only those workers who are employees of the institution and are paid by the institution should be shown. A full-time employee is one who works approximately forty (40) hours per week in the institution. A consultant should be counted as part-time.

In reporting the number of employees for the distinct parts - report only those employees that staff the distinct part.

PAGE 2

SECTION A. Number of patients by race and sex.

- Line 1. Enter number of patients in the facility at midnight on date shown. Enter race and sex in appropriate column. The entries on Line 1 must correspond with Line 5 of the 1998 report.
- Line 2. Enter number of patients admitted during the year by race and sex. It is possible that a person might have been admitted more than one time during the year.
- Line 3. Enter live discharges by race and sex.
- Line 4. Enter number of patients by race and sex who died in the facility.
- Line 5. Enter the number of patients by race and sex who were in the facility at midnight on date shown. The figures shown on Line 5 must equal the total of Lines 3 and 4 subtracted from the total of Lines 1 and 2. These figures must check both horizontally and vertically.
- SECTION B. Source of fees at the time of admission for all patients admitted in 1999.

The source of fees for patients in 1999 will be the <u>admissions</u> in Section A, Line 2. Enter source of fees for payment at the time of admission. The total shown in Section B, Line 8, must be identical to the total shown in Section A, Line 2. Do not make any entry on Line 7 that will apply in Lines 1 through 6. Explain any entry on line 7 in "Remarks/Comments"

section below.

SECTION C. Place from which patients were admitted in 1999.

Enter number of patients admitted from each of the places shown. Do not make any entry on Line 4 that will apply in Lines 1 through 3. Explain any entry on Line 4 in "Remarks/Comments" section below.

SECTION D. Number of patients served by age group during 1999

Show all patients served during the calendar year of 1999 in the appropriate age and sex group. This will be the same number of patients shown in Section A, Lines 1 and 2. Line 7 must equal the total of Lines 1 and 2 in Section A.

SECTION E. Total days of patient care rendered by facility during 1999.

Each day that a patient is in the facility is considered a patient day. Section E is the total of days for all patients served during the day.

SECTION F. Ambulation status of patients in the facility on December 31, 1999.

Note that Section F asks for ambulation status on one particular day, December 31, 1999. The total on Line 3 must be the same as the total on Line 5, Section A.

SECTION G. Disposition of live discharges in 1999.

Enter number of patients who were discharged from the facility to each of the places shown. Explain any entry on Line 4 in "Remarks/Comments" section below. The total shown on Line 5 must be the same as shown on Line 3 in Section A.

<u>Please keep a copy of the completed annual report for reference in completing nextyear's report.</u>

1999 ANNUAL REPORT

NAME OF INSTITUTION	V:				
STREET ADDRESS:					
CLTY:	ZI P	COUNTY	TEL	EPHONE NO	
NAME OF LICENSEE:			FAX	NO	
NAME OF ADMINISTRA	ГОR:				
Classification of I Ownership of Facili Medicare Certified	_icense 12/31/99 ty 12/31/99 Beds Me	SNF _PublicPu dicaid Certifie	ICF/MR blic Leased d Beds T	PSY/RES _Non-profit _ otal Licensed	Persona Prop d Beds
Bed count-number on number of beds show	f beds installed uld not exceed be	or set up for p d capacity show	atients or resid n on license).	ents on 12-3°	1-98 (tot
Number of rooms will Number of rooms will Number of rooms will Number of rooms will Number of rooms will Other accommodation TOTAL NUMBER of bed	th one bed on 12/th 2 beds on 12/3 th 3 beds on 12/3 th 4 beds on 12/3 th 5 or more beds installed or s	31/99	; Numb ; Numb ; Numb ; Numb ; Numb ; Numb oms on 12/31/99_	er of beds er of beds er of beds er of beds er of beds	
Number of employees he or she functions as an adr L. P. N. A consultan	s. If a register ministrator, ente nt should be coun	ed professional r on administra ted as part-tim	nurse or a lice tor line and ind	nsed practica icate whether	egory in al nurse r an R.N.
ADMINISTRATOR(s)CLERICAL R. N. 's L. P. N. 's AI DES & ORDERLIES HOUSEKEEPERS & MAIILAUNDRY WORKERS	DS_	DI ETI FOOD COOKS PHYSI PHARM OTHER TOTAL	SERVICE SUPERVIS & FOOD WORKERS CAL THERAPIST ACIST WORKERS EMPLOYEES	OR	
List as of 12/31/99 by name, license no					
NAME		REG. NO. FOR	R. N. LIC. NO.	FOR L. P. N.	SHIFT WO

SECTION A. NUMBER OF PATIENTS BL	BY RACE AND SEX LACK WHITE OTHER	BLACK WHITE OTHER FEMALES FEMALES
1. Total Patients 12/31/98 2. New admissions 1999 3. Live discharges 1999 4. Died		FEMALES FEMALES
SECTION B. SOURCE OF FEES AT TFOR PATIENTS ADMITTED IN 1999 1. Medicare 2. Medicaid 3. Patients and/or relatives 4. VA sponsored 5. Welfare only 6. Welfare and other sources 7. Other (specify) 8. TOTAL admissions in 1999		SECTION E. TOTAL days of patient care rendered facility during 1999 SECTION F. AMBULATION STATUS OF PATIENTS IN HOME AS OF 12/31/99 1. Ambulant 2. Non-ambulant 3. TOTAL patients 12/31/99
SECTION C. PLACE FROM WHICH PA ADMITTED IN 1999. 1. Hospital		SECTION G. DISPOSITION OF LIVE DISCIN 1999. 1. Returned to own or relative's house and the second s
SECTION D. NUMBER OF PATIENTS DURING 1999 BY AGE GROUP: 1. Under 18 years 2. 18 - 44 years 3. 45 - 64 years 4. 65 - 74 years	5. 6. 7.	75 - 84 years 85 years and older TOTAL patients served during 1999
Minimum Rate \$pe Please attach current rate sche Remarks:	edul e.	
I certify that the above inform	mation is correct to	the best of my knowledge.

Table I

Nursing Homes, Bed Count, Patient Census, Patients Served,
And New Admissions by Type of Nursing Home and Year
All as of December 31, 1961-1996

Item and Type of Institution	1961	1962	1963	1964	1965
Counties with Institutions on December 31	36	36	39	39	39
Institutions on December 31:	96	97	102	99	93
Intensive Nursing Care Skilled Nursing Care Intermediate Nursing Care	* *	* * *	* * *	* * *	* *
Bed Count on December 31:	2, 626	2, 699	2, 797#	2, 811#	2, 853
Intensive Nursing Care Skilled Nursing Care Intermediate Nursing Care	* * *	* * *	* * *	* * *	* *
Patients on December 31:	1, 958	2, 107	2, 221#	2, 349	2, 382
Intensive Nursing Care Skilled Nursing Care Intermediate Nursing Care	* * *	* * *		* * *	* *
Patients Served during Year:	3, 702	4, 025	4, 063#	4, 259#	4, 234
Intensive Nursing Care Skilled Nursing Care Intermediate Nursing Care	* * *	* * *	* * *	* * *	* *
New Admissions During Year:	2, 002	2, 081	1, 977#	2, 084#	1, 981
Intensive Nursing Care Skilled Nursing Care Intermediate Nursing Care	* * *	* *		* * *	* * *

^{*} Institutions were not classified by type until 1966.

[#] Excludes beds or patients in one home for which no information was available.

Table I 1961-1996 Continued

Item and Type of Institution	1966	1967	1968	1969	1970
Counties with Institutions on December 31:	37	40	42	47	51
Institutions on December 31:	64	69	83	94	104
Intensive Nursing Care Skilled Nursing Care Intermediate Nursing Care	2 19 43	2 33 34	2 51 30	3 63 28	2 72 30
Bed Count on December 31:	2, 838	3, 230	4, 314	5, 334	6, 126
Intensive Nursing Care Skilled Nursing Care Intermediate Nursing Care	140 957 1, 741	141 1, 848 1, 241	171 3, 008 1, 135	275 3, 954 1, 105	167 4, 736 1, 223
Patients on December 31:	2, 202	2, 809	3, 642	4, 064	4, 995
Intensive Nursing Care Skilled Nursing Care Intermediate Nursing Care	47 648 1, 507	98 1, 631 1, 080	115 2, 592 935	160 2, 971 933	91 3, 861 1, 043
Patients Served during Year:	3, 846	5, 610	7, 759	9, 806	11, 059
Intensive Nursing Care Skilled Nursing Care Intermediate Nursing Care	90 1, 138 2, 618	302 3, 502 1, 806	527 5, 756 1, 476	590 7, 791 1, 425	450 9, 012 1, 597
New Admissions During Year:	1, 894	3, 455	4, 956	6, 194	7, 016
Intensive Nursing Care Skilled Nursing Care Intermediate Nursing Care	67 620 1, 207	249 2, 497 709	429 4, 029 498	475 5, 198 521	379 6, 089 548

Table I 1961-1996 Continued

Item and Type of Institution	1971	1972	1973	1974	1975
Counties with Institutions on December 31:	52	53	54	60	61
Institutions on December 31:	109	112	114	126	130
Intensive Nursing Care Skilled Nursing Care Intermediate Nursing Care	1 73 35	1 79 32	1 84 29	1 99 26	1 102 27
Bed Count on December 31:	6, 710	7, 072	7, 346	8, 159	8, 821
Intensive Nursing Care Skilled Nursing Care Intermediate Nursing Care	63 4, 925 1, 722	64 5, 426 1, 582	5, 901	6, 792	
Patients on December 31:	5, 859	5, 866	6, 980	7, 737	8, 384
Intensive Nursing Care Skilled Nursing Care Intermediate Nursing Care	37 4, 263 1, 559		5, 667		
Patients Served during Year:	11, 775	11, 460	12, 382	13, 572	14, 130
Intensive Nursing Care Skilled Nursing Care Intermediate Nursing Care	82 9, 348 2, 345	55 9, 222 2, 183		65 11, 728 1, 779	64 12, 032 2, 034
New Admissions During Year:	6, 898	5, 667	5, 923	6, 345	6, 559
Intensive Nursing Care Skilled Nursing Care Intermediate Nursing Care	43 6, 020 835	18 4, 868 781			

Table I 1961-1996 Continued

Item and Type of Institution	1976	1977	1978	1979	1980
Counties with Institutions on December 31:	63	66	67	67	68
Institutions on December 31:	146	151	158	163&	165
Intensive Nursing Care Skilled Nursing Care Intermediate Nursing Care	1 110 35		0 126 32	0 130 32	0 128 37
Bed Count on December 31:	10, 393	11, 220	12, 399	13, 417	14, 038
Intensive Nursing Care Skilled Nursing Care Intermediate Nursing Care	41 8, 046 2, 306	0 8, 763 2, 457	0 9, 946 2, 453	0 10, 920 2, 497	0 11, 032 3, 006
Patients on December 31:	9, 740	10, 600	11, 760+	12, 812	13, 093*
Intensive Nursing Care Skilled Nursing Care Intermediate Nursing Care	35 7, 665 2, 040	8, 357	0 9, 531 2, 229	0 10, 474 2, 338	10, 631
Patients Served during Year:	15, 941	17, 161	18, 881+	19, 925	19, 721*#
Intensive Nursing Care Skilled Nursing Care Intermediate Nursing Care	51 12, 790 3, 100	13, 936	0 15, 728 3, 153	16, 724	
New Admissions During Year:	7, 649	7, 478	8, 432+	8, 148	7, 185*#
Intensive Nursing Care Skilled Nursing Care Intermediate Nursing Care	5, 916	0 6, 156 1, 322	0 7, 180 1, 252	0 6, 970 1, 178	0 5, 867 1, 318

[&]amp; - Excludes patients in three facilities for which no information was available.

^{+ -} In the original 1979 report four facilities which closed during the year were inadvertently included.

* - Excludes patients in two facilities for which no information

was available.

^{# -} Includes patients from one facility which closed during the year.

Table I 1961-1996 Continued

Item and Type of Nursing Home	1981	1982	1983	1984
Counties with Nursing Homes on December 31:	72	72	72	72
Nursing Homes on December 31:	163	165	167	170
Skilled Nursing Care Intermediate Nursing Care Skilled/Intermediate	32 29 102	32 27 106	32 28 107	35 31 104
Bed Count on December 31:	13, 455	13, 793	14, 091	14, 171
Skilled Nursing Care Intermediate Nursing Care Skilled/Intermediate	2, 122 1, 730 9, 603	2, 285 1, 659 9, 849	2, 290 1, 778 10, 023	2, 435 2, 021 9, 715
Patients on December 31:	12, 961	13, 456	13, 807	13, 796
Skilled Nursing Care Intermediate Nursing Care Skilled/Intermediate	1, 998 1, 636 9, 327	2, 236 1, 586 9, 634	2, 227 1, 640 9, 940	
Patients Served During the Year:	19, 753	19, 866	19, 813	20, 904
Skilled Nursing Care Intermediate Nursing Care Skilled/Intermediate	3, 401 2, 453 13, 899	3, 524 2, 387 13, 955	3, 348 2, 361 14, 104	2, 945
New Admissions During the Year:	7, 573	6, 831	6, 351	7, 214
Skilled Nursing Care Intermediate Nursing Care Skilled/Intermediate	1, 408 904 5, 261	1, 315 853 4, 663	1, 111 857 4, 383	1, 700 1, 099 4, 415

Table I 1961-1996 Continued

Item and Type of Nursing Home	1985	1986	1987	1988	1989
Counties with Nursing Homes on December 31:	71	72	72	73	74
Nursing Homes on December 31:	174	182	189	163	172
Skilled Nursing Care Intermediate Nursing Care Skilled/Intermediate	37 36 101	47 44 91	65 47 77	35 21 107	38 21 113
Bed Count on December 31:	14, 472	14, 613	14, 763	14, 949	15, 450
Skilled Nursing Care Intermediate Nursing Care Skilled/Intermediate	2, 637 2, 216 9, 619	3, 281 2, 990 8, 342		4, 451 2, 816 7, 682	4, 012 2, 408 9, 030
Patients on December 31:	14, 047	14, 128	14, 303	14, 524	14, 867
Skilled Nursing Care Intermediate Nursing Care Skilled/Intermediate	2, 522 2, 063 9, 462	3, 122 2, 831 8, 175			3, 779 2, 319 8, 769
Patients Served During the Year:	21, 142	21, 680	21, 695	21, 684	22, 220
Skilled Nursing Care Intermediate Nursing Care Skilled/Intermediate	4, 423 3, 089 13, 630	5, 649 4, 295 11, 736	8, 120 3, 638 9, 937	7, 327 3, 842 10, 515	6, 518 3, 162 12, 540
New Admissions During the Year:	7, 324	7, 683	7, 614	7, 475	7, 696
Skilled Nursing Care Intermediate Nursing Care Skilled/Intermediate	1, 949 1, 126 4, 249	2, 487 1, 526 3, 670	3, 173 1, 419 3, 022		2, 806 871 4, 019

Table I 1961-1996 Continued

1990	1991	1992	1993
74	77	77	78
166	170	173	173
15, 322	15, 768	16, 051	16, 251
15, 000	15, 374	15, 693	15, 781
21, 923	22, 126	22, 084	23, 007
7, 344	7, 121	6, 713	7, 361
3, 864	3, 842	3, 486	4, 140
3, 059	2, 910	2, 905	3, 086
5, 397, 817	5, 512, 559	5, 682, 504	5, 703, 676
1994	1995	1996	
79	79	79	
174	175*	179	
16, 371	16, 531	17, 208	
15, 942	15, 897	16, 326	
23, 717	24, 402	25, 352	
8, 008	8, 545	9, 423	
4, 568	5, 285	5, 677	
3, 207	3, 220	3, 349	
5, 728, 105	5, 763, 387	5, 870, 540	
	74 166 15, 322 15, 000 21, 923 7, 344 3, 864 3, 059 5, 397, 817 1994 79 174 16, 371 15, 942 23, 717 8, 008 4, 568 3, 207	74 77 166 170 15, 322 15, 768 15, 000 15, 374 21, 923 22, 126 7, 344 7, 121 3, 864 3, 842 3, 059 2, 910 5, 397, 817 5, 512, 559 1994 1995 79 79 174 175* 16, 371 16, 531 15, 942 15, 897 23, 717 24, 402 8, 008 8, 545 4, 568 5, 285 3, 207 3, 220	74 77 77 166 170 173 15, 322 15, 768 16, 051 15, 000 15, 374 15, 693 21, 923 22, 126 22, 084 7, 344 7, 121 6, 713 3, 864 3, 842 3, 486 3, 059 2, 910 2, 905 5, 397, 817 5, 512, 559 5, 682, 504 1994 1995 1996 79 79 79 16, 371 16, 531 17, 208 15, 942 15, 897 16, 326 23, 717 24, 402 25, 352 8, 008 8, 545 9, 423 4, 568 5, 285 5, 677

^{*}The Myrtles in Marion County did not submit a 1995 annual report.

Table II

ICF/MR, Bed Count, Patient Census, Patients Served,
And New Admissions as of December 31, 1981-1996

Item and Type of Institution	1981	1982	1983	1984
Counties with ICF/MRs on December 31:	10	10	10	10
ICF/MRs on December 31:	13	14	14	14
Intermediate/Mental Retardation	13	14	14	14
Bed Count on December 31:	1, 338	1, 577	1, 582	1, 582
Patients on December 31:	1, 294	1, 518	1, 553	1, 556
Patients Served During the Year:	1, 503	1, 791	1, 812	1, 771
New Admissions During the Year:	511	497	289	218

Table II

1981-1996 Continued

Item and Type of Institution	1985	1986	1987	1988	1989
Counties with ICF/MRs on December 31:	9	9	9	9	9
ICF/MRs on December 31:	13	13	12	12	12
Bed Count on December 31:	1, 565	1, 572	1, 622	1, 622	1, 622
Patients on December 31:	1, 526	1, 546	1, 559	1, 570	1, 587
Patients Served During the Year:	1, 759	1, 824	1, 832	1, 820	1, 850
New Admissions During the Year:	225	297	286	260	280

Table II

1981-1996 Continued

Item and Type of Institution	1990	1991	1992	1993
Counties with ICF/MRs on December 31:	9	9	9	9
ICF/MR Facilities on December 31:	12	12	12	12
Bed Count on December 31:	1, 876	1, 856	1, 856	1, 970
Patients on December 31:	1, 820	1, 798	1, 815	1, 931
Patients Served During the Year:	2, 110	2, 025	1, 977	2, 124
New Admissions During the Year:	292	205	179	309
Live Discharges During the Year:	281	215	143	176
Deaths During the Year:	9	12	19	19
Patient Days During the Year:	655, 672	644, 383	656, 806	690, 919
	1994	1995	1996	
Counties with ICF/MRs on December 31:	9	9	9	
ICF/MR Facilities on December 31:	12	12	12	
Bed Count on December 31:	2, 065	2, 131	2, 225	
Patients on December 31:	2, 020	2, 109	2, 190	
Patients Served During the Year:	2, 202	2, 321	2, 394	
New Admissions During the Year:	271	301	285	
Live Discharges During the Year:	164	186	174	
Deaths During the Year:	18	26	30	
Patient Days During the Year:	717, 814	757, 021	772, 670	

Table III

Psychiatric Residential Treatment Facility Bed count, Patient Census, Patients Served, and New Admissions as of December 31, 1994-1995

	1994	1995
Counties with Psy/Res Treatment Fac. on December 31:	2	4
Psy/Res Treatment Fac. on December 31:	2	4
Bed Count on December 31:	88	158
Patients on December 31:	107	111
Patients Served During the Year:	170	234
New Admissions During the Year:	73	147
Live Discharges During the Year:	63	123
Deaths During the Year:	0	0
Patient Days During the Year:	8, 038	35, 103

Table IV

Personal Care Homes, Bed Count, Patient Census, Patients Served, And New Admissions as of December 31, 1966-1996

	1966	1967	1968	1969	1970
Counties with Personal Care Home on December 31:	s 14	13	12	12	11
Institutions on December 31:	22	18	16	15	12
Bed Count on December 31:	324	277	223	207	165
Patients on December 31:	280	235	197	175	150
Patients Served during Year:	597	510	476	248	187
New Admissions During Year:	314	294	277	74	43
Live Discharges During Year:	92	51	44	65	35
Deaths During Year:	24	28	9	8	2
Inpatient Days During Year:	103, 270	72, 283	60, 085	63, 003	52, 363

Table IV

1966-1996 Continued

	1971	1972	1973	1974	1975
Counties with Personal Care Homes on December 31:	12	12	11	N/A	N/A
Institutions on December 31:	13	13	12	8	9
Bed Count on December 31:	266	272	252	167	189
Patients on December 31:	208	201	168	105	111
Patients Served during Year:	263	243	221	130	137
New Admissions During Year:	43	36	29	19	16
Live Discharges During Year:	42	31	42	19	21
Deaths During Year:	13	11	11	6	5
Inpatient Days During Year:	74, 455	74, 052	66, 930	N/A	N/A

Table IV
1966-1996 Continued

	1976	1977	1978	1979	1980
Counties with Institutions on December 31:	9	7	8	N/A	8
Institutions on December 31:	9	9	9	9	11
Bed Count on December 31:	187	199	161	155	177
Patients on December 31:	110	121	107	112	139
Patients Served During Year:	135	159	135	130	188
New Admissions During Year:	24	39	22	20	54
Live Discharges During Year:	21	35	27	11	40
Deaths During Year:	4	3	1	7	9
Inpatient Days During Year:	N/A	N/A	40, 528	39, 064	47, 006

Table IV 1966-1996 Continued

	1981	1982	1983	1984
Counties with Personal Care Homes on December 31:	6	7	11	15
Personal Care Homes on December 31:	14	18	33	41
Bed Count on December 31:	193	293	509	617
Patients on December 31:	168	240	421	493
Patients Served During the Year:	N/A	294	586	720
New Admissions During the Year:	N/A	152	337	296
Live Discharges During the Year:	N/A	52	155	217
Deaths During the Year:	N/A	2	12	10
Inpatient Days During Year:	N/A	60, 376	113, 243	171, 367

Table IV
1966-1996 Continued

	1985	1986	1987	1988	1989
Counties with Personal Care Homes on December 31:	16	24	24	26	28
Personal Care Homes on December 31:	48	65	70	76	79
Bed Count on December 31:	782	1, 064	1, 206	1, 339	1, 476
Patients on December 31:	605	732	906	974	1, 041
Patients Served During the Year:	936	1, 173	1, 415	1, 510	1, 610
New Admissions During the Year:	452	572	733	626	713
Live Discharges During the Year:	318	425	471	504	542
Deaths During the Year:	16	17	39	32	27
Patient Days During Year:	199, 945	234, 613	291, 609	332, 713	359, 511

Table IV
1966-1996 Continued

	1990	1991	1992	1993
Counties with Personal Care Homes on December 31:	33	36	37	40
Personal Care Homes on December 31:	89	102	111	124
Bed Count on December 31:	1, 745	2, 005	2, 302	2, 477
Patients on December 31:	1, 229	1, 420	1, 665	1, 859
Patients Served During the Year:	1, 907	2, 285	2, 567	2, 825
New Admissions During the Year:	890	1, 036	1, 123	1, 227
Live Discharges During the Year:	636	795	824	873
Deaths During the Year:	44	70	78	93
Patient Days During the Year:	401, 147	486, 542	563, 430	608, 894

Table IV
1966-1996 Continued

	1994	1995	1996
Counties with Personal Care Homes on December 31:	39	43	50
Personal Care Homes on December 31:	128	140	153
Bed Count on December 31:	2, 490	2, 710	2, 856
Patients on December 31:	1, 798	1, 976	1, 821
Patients Served During the Year:	2, 910	3, 090	2, 950
New Admissions During the Year:	1, 273	1, 353	1, 229
Live Discharges During the Year:	990	1, 014	990
Deaths During the Year:	122	100	139
Patient Days During the Year:	592, 642	657, 255	620, 742

Licensed and Certified Long-Term Care Facilities

Adams County

Adams County Nursing Center 587 John R. Junkin Drive Natchez, Mississippi 39120 Phone: 601-446-8426 Fax:

Elton G. Beebe, Jr., Licensee Edward E. Crow, Administrator

Proprietary Medicaid/Medicare Capacity: 120

Glenburney Nursing Home 555 John R. Junkin Drive Natchez, Mississippi 39120 Phone: 601-442-4396 Fax:

J. Stephen Eaton, Licensee Sammy P. Gore, Administrator

Proprietary
Medicaid/Medicare
Capacity: 96

Trace Haven Health and Rehab

344 Arlington Avenue

Natchez, Mississippi 39120

J. D. Lee. Li censee

Linda T. Crain, Administrator

Propri etary Medi cai d/Medi care Capaci ty: 58

Alcorn County

Alcorn County Care Inn 3701 Joanne Drive Route 10, Box 17

Corinth, Mississippi 38834

Phone: 662-287-8071 Fax: 662-287-8073

Edward L. Kuntz, Licensee Richard Atkins, Administrator

Propri etary Medi cai d/Medi care Capaci ty: 125 Corinth Health & Rehab. Center

302 Alcorn Drive P.O. Box 1417

Corinth, Mississippi 38834

Phone: 662-286-2286 Fax: 662-286-2289

Fax: 601-446-8474 J. D. Lee, Li censee

James T. Williams, Jr., Administrator

Propri etary Medi cai d/Medi care Capaci ty: 95

Whitfield Nursing Home Inc. 2101 East Proper Street

P. O. Drawer 1425

Corinth, Mississippi 38834

601-442-0321 Phone: 662-286-3331 Fax: 662-286-0026

Ann J. Whitfield, Licensee

Sara J. Whitfield, Administrator

Proprietary Medicaid Capacity: 44

Attala County

Attala County Nursing Center

Phone: 601-442-4393 Fax: 601-446-8909326 Hi ghway 12 West

Kosci usko, Missi ssi ppi 39090

Phone: 662-289-1200 Fax: 662-289-3070

Elton Glynn Beebe, Jr., Licensee Robert Harlan Adkerson, Administrator

Proprietary Medicaid/Medicare Capacity: 120

Miss. State Veteran's Home 310 Autumn Ridge Drive

Kosci usko, Missi ssi ppi 39090

Phone: 662-289-7809 Fax: 662-289-7824

Jack Stevens, Licensee

James E. Rife, Sr., Administrator

Public

Capacity: 150

Benton County

Briarcrest Extended Care 16056 Boundary Drive

P. O. Box 490

Ashland, Mississippi 38603

Phone: 662-224-6196 Fax: 662-224-6899

Richard J. Wagner, Licensee Shirley Maxine May, Administrator

Propri etary Medi cai d/Medi care Capaci ty: 60

Bolivar County

Beverly Heal thcare Clevel and

4036 Highway 8, East

P. O. Box 1688

Cleveland, Mississippi 38732

Phone: 662-843-4014 Fax: 662-843-5401Capacity: 60

David R. Banks, Licensee

Jeannette McKinion, Administrator

Propri etary

Medicaid/Medicare Capacity: 120

Bolivar Health & Rehab. Center 200 Martin L. King Jr. Drive

P. O. Box 430

Clevel and, Mississippi 38732

Phone: 662-843-5347 Fax: 662-843-0751

J. D. Lee, Li censee

Peggy A. Mingee, Administrator

Public

Medicaid/Medicare Capacity: 75

Bolivar Medical Center

Hi ghway 8 East P. O. Box 1380

Clevel and, Mississippi 38732

Phone: 662-846-2520 Fax: 662-846-252

Robert Hawley, Jr., Licensee Patricia D. Rowe, Administrator

Public Medicaid Capacity: 35 Chateau Manor Nursing Center

1108 Church Street Route 1, Box 3

Shel by, Mississippi 38774

Phone: 662-398-5117 Fax: 662-398-7766

Scott Bell, Licensee

Nora Pegues, Administrator

Propri etary Medi cai d Capaci ty: 120

Oak Grove Retirement Home

209 Oak Circle P. O. Box 198

Duncan, Mississippi 38740

Phone: 662-395-2576 Fax: 662-395-2568 Charles E. Smith, Licensee & Administrator

Propri etary Medi cai d

Calhoun County

Bruce Nursing Center, Inc.

Hi ghway 9 South P. O. Box 1280

Bruce, Mississippi 38915

Phone: 662-412-5100 Fax: 662-412-5122

Hugh Franklin, Licensee Thomas Hand, Administrator

Proprietary Medicaid/Medicare Capacity 31

Increased from 28 10/11/99

Calhoun County Nursing Home

152 Burke Road P. O. Box 110

Cal houn City, Mississippi 38916

Phone: 662-628-6651 Fax: 662-628-5707

Bobby Phillips, Licensee

Fax: 662-846-2521 Maurice B. Martin, Administrator

Non-Profit Medicaid

Capacity: 120

Chickasaw County

Floy Dyer Manor 1000 East Madison

Houston, Mississippi 38851

Phone: 662-456-1101 Fax: 6

Michael A. Koban, Jr., Licensee Linda S. Boutwell, Administrator

Proprietary Medicaid Capacity: 66

Shearer Richardson Memorial Nursing Home

512 Rockwell Drive P.O. Box 419

Okol ona, Mississippi 38860

Phone: 662-447-5463 Fax: 662-447-3856

C. Herman Hester, Licensee Brenda G. Wise, Administrator Non-profit

Medicaid Capacity: 66

Choctaw County

Choctaw County Nursing Home 148 West Cherry Street

P. O. Drawer 417

Ackerman, Mississippi 39735

Phone: 662-285-6235 Fax: 662-285

J. Stephen Eaton, Licensee Anne D. Frisby, Administrator

Proprietary Medicaid Capacity: 68

Claiborne County

Claiborne County Nursing Center

2124 Old Highway 61

P. O. Box 1018

Port Gibson, Mississippi 39150

Phone: 601-437-8737 Fax: 601-43

C. Bruce Kelly, Licensee

Benita D. Cribb, Administrator

Propri etary

Medi cai d/Medi care

Capacity: 75

Increased from 73 beds 1/29/99

Clarke County

H.C. Watkins Memorial Hospital

Extended Care

605 South Archusa Avenue

662-456-1106Quitman, Mississippi 39355

Phone: 601-776-6925 Fax: 601-776-3234

Jim Riley, Licensee

Thomas G. Bartlett, Administrator

Non-Profit

Medi cai d/Medi care

Capacity: 13

Lakeside Living Center 191 Highway 511 East

P. O. Drawer 10

Quitman, Mississippi 39355

Phone: 601-776-2141 Fax: 601-776-5782

Scott J. Bell, Licensee Tony Hamrick, Administrator

Public Leased Medicaid

Capacity: 120

Clay County

Dugan Memorial Home 804 East Main Street

West Point, Mississippi 39773

662-285-2744Phone: 662-494-3640 Fax: 662-494-3641

Tom N. Braddock, M.D., Licensee Stanley C. Maynard, Administrator

Non-profit

Non-Parti ci pati ng

Capacity: 60

West Point Nursing Home

Old Aberdeen Road

P. O. Box 817

West Point, Mississippi 39773

Phone: 662-494-6011 Fax: 662-494-6926

39150 Douglas M. Wright, Sr., Licensee Fax: 601-437-4470Lisa C. Hosford, Administrator

Propri etary Medi cai d/Medi care Capaci ty: 120

Coahoma County

Greenbough Nursing Center
340 DeSoto Avenue, Extended
P. O. Box 939
Clarksdale, Mississippi 38614
Phone: 662-627-3486 Fax: 662-627-5654
Scott J. Bell, Licensee
William S. Trevvett, Administrator
Proprietary
Medicaid
Capacity: 66

Northwest MS Regional Medical Center 1970 Hospital Drive P.O. Box 1218 Clarksdale, Mississippi 38614 Phone: 662-624-3563 Fax: 662-624-3299 William J. Schoen, Licensee Samuel L. Miller, Administrator Proprietary Medicaid/Medicare Capacity: 20

River Oaks Convalescent Center 1120 Ritchie Avenue Clarksdale, Mississippi 38614 Phone: 662-627-2591 Fax: 662-6 Roscoe Word, Jr., Licensee Charles F. Vincent, Administrator Proprietary Medicaid Capacity: 120

Copi ah County

Pine Crest Guest Home Inc.
133 Pine Street
Hazlehurst, Mississippi 39083
Phone: 601-894-1411 Fax: 601-894-32
Paul H. Holmes, Licensee
Ellen Harringill, Administrator
Proprietary
Medicaid/Medicare
Capacity: 120

Covington County

Covington County Nursing Center
1207 South Fir Street
P. O. Box 1089
Collins, Mississippi 39428
Phone: 601-765-8262 Fax: 601-765-4716
El ton G. Beebe, Jr., Licensee
Conni e Eubanks, Administrator
Proprietary
Medicaid/Medicare
Capacity: 60

Mississippi State Veterans Home 3261 Highway 49 Collins, Mississippi 39428 Phone: 601-765-0403 Fax: 601-765-5045 Jack R. Stephens, Licensee D. L. Westbrooks, Administrator Public Capacity: 150

DeSoto County

Center Baptist Progressive Care Center - DeSoto 7805 Southcrest Parkway

38614 Southaven, Mississippi 38671

Fax: 662-624-6233Phone: 662-349-7500 Fax: 662-349-7509 See Cameron Dean, Licensee nistrator Robert R. Clark, Administrator Non-profit Medicaid/Medicare Capacity: 120

Beverly Heal thcare Southaven
1730 Dorchester Dri ve

nc. Southaven, Mi ssi ssi ppi 38671
Phone: 662-393-0050 Fax: 662-393-5179
39083 Davi d Banks, Li censee
Fax: 601-894-3282 Rosal M. Burden, Administrator
ee Propri etary
ni strator Medi cai d/Medi care
Capaci ty: 120

Forrest County

Conva-Rest of Hattiesburg #10 Medical Boulevard

Hattiesburg, Mississippi 39401

Phone: 601-264-3709

Michael E. McElroy, Sr., Licensee

& Administrator Propri etary Medi cai d/Medi care Capacity: 192

Conva-Rest of Hattiesburg at Northgate

Warren Hall/Monroe Hall

298 Cahal Street

Hattiesburg, Mississippi 39401

Phone: 601-582-9157 Fax: 601-582-2639Lucedal e, Mi ssi ssi ppi

Michael E. McElroy, Sr., Licensee Gina F. Simonetti, Administrator

Propri etary Medi cai d/Medi care Capacity: 220

Conva-Rest of Petal 201 West Tenth Avenue Petal, Mississippi

39465 Phone: 601-544-7441

Fax:

Michael E. McElroy, Licensee Elaine F. Brannan, Administrator

Propri etary

Medi cai d/Medi care Capacity: 60

Hatti esburg Conval escent Center

514 Bay Street

Hattiesburg, Mississippi 39401

Phone: 601-544-4230 Fax:

Jewell C. McMahan, Licensee &

Admi ni strator Propri etary Medi cai d

Capacity: 184

Franklin County

Meadville Convalescent Home

Route 2. Box 66

Roxie, Mississippi 39653

Phone: 601-384-5861 601-384-5862 Fax:

Paul H. Holmes, Licensee Carolyn H. Cole, Administrator

Propri etary Medi cai d/Medi care Capacity: 60

George County

Glenoaks Nursing Center

55 Susanne Street

39452

Phone: 601-947-2783 Fax: 601-947-6182

Royce DeLaney, Licensee

Teresa Crabtree, Administrator

Propri etary Medi cai d/Medi care Capacity: 60

Greene County

601-582-3217Brookwood Manor Nursing Center

McLeod Avenue P. O. Box 640

Leakesville, Mississippi 39451

Phone: 601-394-2331 Fax: 601-394-2337

Royce DeLaney, Licensee Lisa Crager, Administrator

Propri etary Medi cai d/Medi care Capacity: 60

601-582-2480

Greene Rural Health Center

1017 Jackson Avenue

P. O. Box 490

Leakesville, Mississippi 39451

Phone: 601-394-2371 Fax: 601-394-5495

A. J. Huff, Licensee

Rebecca E. Fairley, Administrator

Non-Profit

Medi cai d/Medi care Capacity: 60

Grenada County

Beverly Heal thcare Grenada 1950 Grandview Drive

Grenada, Mississippi 38901

Phone: 662-226-9554 Fax:

David Banks, Licensee

Jeffery A. Eads, Administrator

Propri etary Medi cai d/Medi care Capacity: 120

Grenada Health & Rehab. Center

1966 Hill Drive

38901 Grenada, Mississippi

Phone: 662-226-2442 Fax:

J. D. Lee, Li censee

Delores R. Goode, Administrator

Propri etary Medi cai d/Medi care Capacity: 137

Hancock County

Dunbar Village Terrace 725 Dunbar Avenue

Bay St. Louis, Mississippi 39520 Phone: 228-466-3099 Fax: 228-466-3994

Robert K. Goddard, Licensee Reita Hall, Administrator

Propri etary Medi cai d/Medi care Capacity: 60

Hotel Reed Nursing Center 400 North Beach Boulevard

Bay St. Louis, Mississippi 39520

228-467-5462 Phone:

H. T. Cain, Licensee

Wanda Fay Hunt, Administrator

Propri etary Medi cai d/Medi care Capacity: 89

Woodland Village Nursing Center

5427 Gex Road

Di amondhead, Mi ssi ssi ppi 39525

Phone: 228-255-4832

H. Ted Cain, Licensee

Julie Cain, Administrator

Propri etary Medi cai d/Medi care

Capacity: 60

Harrison County

The Boyington Nursing Facility

1530 Broad Avenue

Gulfport, Mississippi 39501

662-226-5537 Phone: 228-864-6544 Fax: 228-868-8544

Scott Bell. Licensee

Elizabeth L. Herndon, Administrator

Propri etary Medi cai d/Medi care Capacity: 120

Dixie White House Nursing Home

538 Menge Avenue P. O. Box 515

662-226-7000 Pass Christian, Mississippi

Phone: 228-452-4344 Fax: 228-452-2264

Scott J. Bell, Licensee

Dennis S. Forsyth Jr., Administrator

Propri etary Medi cai d Capacity: 60

Driftwood Nursing Center

1500 Broad Avenue

Gulfport, Mississippi 39501

228-868-1314 Fax: 228-868-9660 Phone:

H. Conner Cain, Licensee

Pricilla Thompson, Administrator

Propri etary Medi cai d Capacity: 151

The Kare Centre 2279 Atkinson Road

Biloxi, Mississippi 39531

Phone: 228-388-1805 Fax: 228-388-9617

Fax: 228-467-5463Douglas M. Wright, Jr., Licensee

Joe Meadows, Administrator

Propri etary Medi cai d/Medi care Capacity: 240

Lakeview Nursing Center 16411 Robinson Road

Gulfport, Mississippi

39503

Phone: 228-831-3001 Fax: 228-831-0408

Fax: 228-255-4833Brian Cain, Licensee

Jeanette Laree Walker, Administrator

Propri etary Medi cai d/Medi care Capacity: 60

Miramar Lodge Healthcare Facility
216 West Beach Boulevard
Pass Christian, Mississippi 39571
Phone: 228-452-2416 Fax: 228-452-3155
Scott J. Bell, Licensee
Robert M. Perry, Administrator
Proprietary
Medicaid/Medicare
Capacity: 180

Hinds County

Belhaven Nursing Home

1004 North Street
Jackson, Mississippi 39202
Phone: 601-355-0763 Fax: 60
John L. Suter, Licensee
Becky Huff, Administrator
Proprietary
Medicaid
Capacity: 60

Beverly Healthcare Inglewood 1900 Chadwick Drive Jackson, Mississippi 39204 Phone: 601-372-0231 Fax: 601-David Banks, Licensee William D. Hill, Administrator

Propri etary Medi cai d/Medi care Capaci ty: 102

Beverly Health Care Center Lakeland (Formerly Lakeland Nursing Center) 3680 Lakeland Lane Jackson, Mississippi 39216

Phone: 601-982-5505 Fax: 6

David Banks, Licensee

Debbi e Spence, Administrator

Propri etary Medi cai d/Medi care Capaci ty: 105

Beverly Healthcare Manhatten 4540 Manhattan Road

Jackson, Mississippi 39206 Phone: 601-982-7421 Fax: 601-366

David Banks, Licensee

Bobbi e Blackard, Administrator

Proprietary Medicaid/Medicare Capacity: 180 Beverly Heal thcare Northwest 3454 Albermarle Road Jackson, Mississippi 39213

Phone: 601-362-5394 Fax: 601-366-9276

David Banks, Licensee

Chuck Sinclair, Administrator

Proprietary Medicaid/Medicare Capacity: 119

Care Center of Clinton

(Formerly Pinehaven Care Center)

1251 Pi nehaven Road

Clinton, Mississippi 39056

Phone: 601-924-2996 Fax: 601-924-6447

601-355-0765 John W. Jamison, Licensee

Marjorie H. Guthrie, Administrator

Propri etary Medi cai d Capaci ty: 121

Clinton Health and Rehab. Center

101 West Northside Drive Clinton, Mississippi 39056

Phone: 601-924-7043 Fax: 601-924-8633

601-372-0234 J. D. Lee, Li censee

Charles William Frances, III,

Admi ni strator Propri etary Medi cai d/Medi care Capaci ty: 135

Community Nursing Home 1129 Langley Avenue

Jackson, Mississippi 39204

Phone: 601-355-0617 Fax: 601-948-7506

601-362-1883 Derwood Boyles, Licensee

Shirley V. Graham, Administrator

Non-profit Medicaid Capacity: 60

Compere's Nursing Home

865 North Street

Jackson, Mississippi 39202

Phone: 601-948-6531 Fax: 601-948-6166

Fax: 601-366-7121 Hugh C. Franklin, Licensee

Christopher Plumlee, Administrator

Propri etary Medi cai d/Medi care Capaci ty: 60 Cottage Grove Nursing Home

1116 Forest Avenue

Jackson, Mississippi 39206

Phone: 601-366-6461 Fax: 601-362-4041

Jaudi ne Clevel and, Li censee &

Administrator Proprietary Medicaid

Capacity: 120

Crawford Nursing Home

927 Cooper Road

Jackson, Mississippi 39212

Phone: 601-372-8662 Fax: 601-373-9032

Al Thomas, Licensee

Verna Cook, Administrator

Propri etary

Medi cai d/Medi care

Capacity: 79

Magnolia Nursing Home 3701 Peter Quinn Drive

Jackson, Mississippi 39213

Phone: 601-366-1712 Fax: 601-366-1715

John L. Suter, M.D., Licensee Daniel Logan, Administrator

Propri etary Medi cai d

Capacity: 60

Mississippi State Veterans Home

4607 Lindbergh Drive

Jackson, Mississippi 39209

Phone: 601-353-6142 Fax: 601-969-1386Capacity:

Jack Stephens, Licensee

Julie E. Edwards, Administrator

Public

Capacity: 150

Pleasant Hills Nursing Home

1600 Raymond Road

Jackson, Mississippi 39204

Phone: 601-371-1700 Fax: 601-371-1000 Douglas M. Wright, Jr., Licensee

Stephanie Sinclair, Administrator

Propri etary

Medi cai d/Medi care

Capacity: 120

Holmes County

Lexington Manor, Inc.

601-362-4041 56 Rockport Road

Lexington, Mississippi 39095

Phone: 662-834-3021 Fax: 662-834-4848

C. Bruce Kelly, Licensee Tina Pierce, Administrator

Propri etary Medi cai d/Medi care

Capacity: 66

University Hospital Nursing Center-Durant

15481 Bowling Green Road Durant, Mississippi 39063

Phone: 662-653-4106 Fax: 662-653-3940

A. Wallace Conerly, M.D., Licensee

Jan Maddux, Administrator

Public Leased Medicaid/Medicare Capacity: 60

Humphreys County

Humphreys County Nursing Home, Inc.

500 C. C. C. Road P. O. Box 523

Bel zoni, Mississippi 39038

Phone: 662-247-1821 Fax: 662-247-2078

Glynn Beebe, Licensee

Linda Yarborough, Administrator

Proprietary
Medicaid
Capacity: 60

Itawamba County

The Courtyards Nursing & Rehab Center

907 East Walker Street

P. O. Box 69

Fulton, Mississippi 38843

Phone: 662-862-6140 Fax: 662-862-6143

601-371-1006 Douglas M. Wright, Jr., Licensee see Sherry A. South, Administrator

> Propri etary Medi cai d/Medi care Capaci ty: 66

Increased from 60 beds 4/1/00

Daniel Health Care Complex 804 South Adams Street

P. O. Drawer 127

Ful ton, Mississippi 38843

Phone: 662-862-2165 Fax:

James C. Holland, Licensee & AdministratorBay Springs, Mississippi

Propri etary

Medi cai d/Medi care Capacity: 130

Jackson County

Chateau Deville Nursing Center

3401 Main Street

Moss Point, Mississippi 39563

Fax: 228-769-2294 Phone: 228-762-7451

Scott J. Bell, Licensee Susan Griffin, Administrator

Propri etary Medi cai d/Medi care

Capacity: 160

Ocean Springs Nursing Center 1199 Ocean Springs Road

Ocean Springs, Mississippi 39564 Phone: 228-875-9363 Fax: 228-872-4500

Scott J. Bell, Licensee

William E. Daves, Jr., Administrator

Propri etary

Medi cai d/Medi care Capacity: 105

Plaza Nursing Center 4403 Hospi tal Road

Pascagoul a, Mississippi 39581

Phone: 228-762-8960 Fax: 228-769-1810

Douglas M. Wright, Licensee Teri L. Reynolds, Administrator

Propri etary

Medi cai d/Medi care Capacity: 120

Sunplex Subacute Center 6520 Sunscope Drive Ocean Springs, MS 39565

Phone: 228-875-1177 Fax: 228-875-1149

Douglas M. Wright Sr., Licensee

Sandra J. Reid Bassett, Administrator

Propri etary Medi care/Medi cai d Capacity: 66

Jasper County

Jasper County Nursing Home 15 South Sixth Street

662-862-2167 P.O. Box 527

39422

Phone: 662-764-2101 Fax: 662-764-2930

James D. Blackledge, Licensee

Marshall Kenneth Posey, Administrator

Public Leased

Medi cai d

Capaci ty: 107

Increased from 104 12/9/99

Jefferson County

Jefferson County Nursing Home

809 South Main Street

P. O. Box 1089

Fayette, Mississippi 39069

Phone: 601-786-3888 Fax: 601-786-9400

Jeanette Travis, Licensee

Montina Fletcher-Bolton, Administrator

Non-Profit Capaci ty: 55

Jefferson Davis County

Prentiss Regional Extended Care Facility

1320 Winfield Street

P. O. Box 1288

Prentiss, Mississippi 39474

Phone: 601-792-2868 Fax: 601-792-1295

Marlan L. Roberts, Licensee Michael Boleware, Administrator

Non-Profit

Medi cai d/Medi care

Capacity: 60

Jones County

Care Center of Laurel Nursing Home

935 West Drive

39440 Laurel, Mississippi

Phone: 601-649-8006 John Jami son, Li censee

Brenda Leone, Administrator

Propri etary Medi cai d/Medi care Capacity: 130

109

Comfort Care Nursing Center

Jones County Rest Home

1100 West Drive

Laurel, Mississippi 39440 Gracel and Care Center of Oxford

Phone: 601-422-0022 Fax: 601-422-05861301 Belk Bl vd.

Ladd R. Hatten, Licensee & Administrator Oxford, Mississippi 38655

Public Phone: 662-234-7821 Fax:

Medi cai d/Medi care Larry Overstreet, Li censee

Capacity: 60 John B. (Ley) Falkner, Administrator

Proprietary
Medicaid

Lafayette County

683 County Home Road Capacity: 180

Ellisville, Mississippi 39437

Phone: 601-477-3334 Fax: 601-477-3458 Mississippi State Veterans Home

Donna D. Zumwalt, Licensee & Administrator120 Veterans Drive

Proprietary Oxford, Mississippi 38655

Medi cai d Phone: 662-236-1218 Fax: 662-236-7863

Public

Capacity: 122 Jack Stephens, Licensee Jerry South, Administrator

Laurel wood Manor 1036 West Drive

Laurel, Mississippi 39440

Phone: 601-425-3191 Fax: 601-428-1164 Lamar County

Douglas M. Wright, Jr., Licensee Sylvia D. Staples, Administrator

Proprietary Medicaid Capacity: 60

Kemper County

Kemper Community Hospital/

Nursing Facility

Highway 39 North & 16 East

P. O. Box 246

DeKalb, Mississippi 39328

Phone: 601-743-5851 Fax: 601-743-

Royce D. Brough, Jr., M.D., Licensee

Jimmy Myrick, Administrator

Propri etary

Medicaid/Medicare Capacity: 21

Increased from 19 9/20/99

Mississippi Care Center of DeKalb

Willow Avenue P. O. Box 577

DeKalb, Mississippi 39328

Phone: 601-743-5888 Fax: 601-743-4506

Mi chael Overstreet, Li censee Patty C. Nester, Administrator

Propri etary

Medicaid/Medicare Capacity: 60 Adventist Health Center

6428 Highway 11

Capacity: 150

Lumberton, Mississippi 39455

Phone: 601-794-8566 Fax: 601-794-8859

662-234-0294

Melvin K. Eisele, Licensee Patricia B. Lee, Administrator

Non-Profit

Medi cai d/Medi care Capaci ty: 120

Lauderdal e County

601-743-5818 Benchmark Health Care, Inc.

6434 Dale Drive P.O. Box 307

Mari on, Mississippi 39342

Phone: 601-482-5606 Fax: 601-482-7801

Guy J. Howard, Licensee Joyce Howard, Administrator

Propri etary Medi cai d/Medi care

Capaci ty: 119

Increased from 109 9/27/99

Beverly Healthcare Broadmoor 4728 Highway 39 North P. O. Box 3604

Meridian, Mississippi 39301

Phone: 601-482-8151 Fax:

David Banks. Licensee

Chance Cortez Becnel, Administrator

Propri etary Medi cai d/Medi care Capacity: 120

Kings Daughters & Sons Rest Home, Inc. 6615 Poplar Springs Drive

P. O. Box 3623

Meridian, Mississippi 39305

Phone: 601-483-5256 Fax: 601-483-5246 Mike Hatten, Licensee & Administrator

Non-profit

Non-Parti ci pati ng Capaci ty: 130

Increased from 120 beds 2/8/99

Meridian Convalescent Home

517 33rd Street

Meridian, Mississippi 39305

Phone: 601-483-3916 Fax: 601-483-3965 Douglas M. Wright, Jr., Licensee

Pamela L. Tollisen, Administrator

Propri etary Medi cai d

Capaci ty: 58

Queen City Nursing Center

1201 28th Avenue

Meridian, Mississippi 39301

Phone: 601-483-1467 Fax: 601-483-1483 Capacity 99

Michael W. Howard, Licensee

Barbara Howard Alexander, Administrator

Propri etary

Medi cai d/Medi care Capacity: 84

Riley Nursing Center 3716 Highway 39 North

Meridian, Mississippi 39301

Phone: 601-482-7164 601-482-5305 Medicaid Fax:

J. Stephen Eaton, Licensee

Reynolds Fortenberry, Administrator

Propri etary

Medi cai d/Medi care

Capacity: 82

Reginald P. White Nursing Center

4555 Highland Park Drive P.O. Box 4128, West Station Meridian, Mississippi 39302

601-483-6333 Phone: 601-482-1236 Fax: 601-483-5543

Albert Randel Hendrix, Licensee

Kerry Bynum, Administrator

Public Medi cai d

Capaci ty: 228

Lawrence County

Lawrence County Nursing Center

700 Jefferson Street

P. O. Box 398

Monticello, Mississippi 39654

Phone: 601-587-2593 Fax: 601-587-5352

El ton G. Beebe, Jr., Licensee Linda S. Davis, Administrator

Propri etary Medi cai d/Medi care Capacity: 60

Leake County

Carthage Health Care Center, Inc.

1101 East Franklin Street

P. O. Box 576

Carthage, Mississippi 39051

Phone: 601-267-4551 Fax: 601-267-7242

David Banks, Licensee

Robert Faulkner, Administrator

Propri etary Medi cai d/Medi care

Leake Memorial Extended Care Unit

310 Ellis Street P. O. Box 557

Carthage, Mississippi 39051

Phone: 601-267-4511 Fax: 601-267-4580

Morris Bradley, Licensee John Crumpton, Administrator

Public Leased

Capaci ty: 44

Lee County

Beverly Heal thcare Eason Boulevard

2273 South Eason Boulevard Tupel o, Mississippi 38804

Phone: 662-842-2461 Fax: 662-841-2884

David Banks, Licensee

Douglas Michael Bass, Administrator

Propri etary Medi cai d/Medi care Capaci ty: 120

Beverly Heal thcare Tupelo 1901 Briar Ridge Road

Tupel o, Mississippi 38804

Phone: 601-844-0675 Fax: 662-842-6838

David Banks, Licensee

Lewis G. Sewell, Administrator

Proprietary Medicaid/Medicare Capacity: 120

Cedars Health Center 2800 West Main Street

Tupelo, Mississippi 38801

Phone: 662-844-1441 Fax: 662-841-8769 1600 West Claiborne Extended

Stephen L. McAlilly, Licensee

William Earnest Mounce, Administrator

Non-profit Medicaid Capacity: 140

North Mississippi Medical Center

Baldwyn Nursing Facility

739 45th Street South

Baldwyn, Mississippi 38824

Phone: 662-365-4091 Fax: 662-365-4142

Jeff B. Barber, Licensee

Robert M. Corban, Administrator

Non-Profit

Medi cai d/Medi care

Capacity: 99

Increased from 97 10/15/99

Leflore County

Golden Age Nursing Home

Hi ghway 82 East P. O. Box 853

662-841-2884 Greenwood, Mississippi 38930

Phone: 662-453-6323 Fax: 662-455-9686

Alfio Rausa MD, Licensee

Thomas E. Hill, Jr., Administrator

Non-profit Medicaid Capacity: 180

Greenwood Health & Rehab. Center

907 Highway 82 West

662-842-6838 P.O. Box 1670

Greenwood, Mississippi 38930

Phone: 662-453-9173 Fax: 662-455-4933

J. D. Lee, Li censee

Angela M. Whittingham, Administrator

Propri etary Medi cai d/Medi care Capaci ty: 110

Pemberton Manor Nursing Home

P. O. Box 1958

Greenwood, Mississippi 38930

Phone: 662-453-8140 Fax: 662-455-3973

Richard T. Daspit, Sr., Licensee Charles S. Small, Administrator

Non-Profit

Medicai d/Medicare Capacity: 120

Lincoln County

Beverly Heal thcare Brookhaven

519 Brookman Drive

Brookhaven, Mississippi 39601

Phone: 601-833-2881 Fax: 601-835-0001

David Banks, Licensee

Carolyn Wilson, Administrator

Proprietary
Medicaid/Medicare
Capacity: 58

Country Brook Living Center

525 Brookman Drive

Brookhaven, Mississippi 39601

Phone: 601-833-2330 Fax: 601-835-2358

J. D. Lee, Li censee

Joyce Curlin Foster, Administrator

Propri etary

Medi cai d/Medi care Capacity: 121

Haven Hall Healthcare Center

101 Mills Street P. O. Box 848

Brookhaven, Mississippi 39601

Phone: 601-833-5608

Richard T. Daspit, Sr., Licensee Gordon Dickinson, Administrator

Non-Profit

Medi cai d/Medi care

Capacity: 73

Increased from 66 beds 2/05/99

Silver Cross Home

503 Silver Cross Drive

Brookhaven, Mississippi 39601

Phone: 601-833-2361 Fax: 601-833-3115 P.O. Box 281

Loui se Cox, Li censee

Gussie W. Ashley, Administrator

Non-profit

Medi cai d/Medi care Capacity: 60

Lowndes County

Aurora Australis Lodge, Inc.

310 Emerald Drive

Columbus, Mississippi 39702

Phone: 662-327-8021

Richard J. Wager, Licensee Bettye Meadows, Administrator

Propri etary

Medi cai d/Medi care Capacity: 120

Tri ni ty Heal thcare Center

230 Airline Road

Columbus, Mississippi 39702

Phone: 662-327-9404 Fax: 662-328-1445

Stephen L. McAlilly, Licensee

Michael A. Mahan, Administrator

Non-Profit

Medi cai d/Medi care

Capacity: 60

Vineyard Court Nursing Center

2002 5th Street North

Columbus, Mississippi 39705

Phone: 662-328-1133 Fax: 662-328-0774

Larry Fortenberry, Licensee Mark Clay, Administrator

Propri etary

Medi cai d/Medi care

Capacity: 60

The Windsor Place Nursing

and Rehab Center 81 Windsor Blvd.

Columbus, Mississippi 39702

Fax: 601-833-5285 Phone: 662-241-5518 Fax: 662-241-5590

Oliver L. Phillips, Jr., Licensee Sherry E. Davis, Administrator

Medi care

Capacity: 60

Li censed 2/2/99

Madi son County

Madison County Nursing Home 3260 South Liberty Street

Canton, Mississippi 39046

Phone: 662-859-1172 or 601-948-6960

Fax: 662-859-8780

G. Wayne Schuler, Licensee

David A. Flippin, Administrator

Non-Profit

Medi cai d

Capacity: 60

St. Catherine's Village-Siena Center

200 Dominican Drive

Fax: 662-329-3088 Madi son. Mi ssi ssi ppi 39110

> Phone: 601-856-0100 Fax: 601-856-0109 Sister Mary Dorothea Sondgeroth, Licensee

Mary Margaret Judy, Administrator

Non-Profit

Non-Parti ci pati ng

Capacity: 120 Willard F. Bond Home 7521 Old Canton Road

P. O. Box 720

Madison, Mississippi 39110

601-856-1270 P.O. Box 640 Phone: 601-856-8041 Fax:

Warren A. Hood, Licensee

Lucille H. Nichols, Administrator

Non-profit Medi cai d Capacity: 60

Marion County

Columbia Health & Rehab. Center

1506 North Main Street

P. O. Box 70

Columbia, Mississippi 39429

Phone: 601-736-9557 Fax:

J. D. Lee, Li censee

Rhonda K. Tolar, Administrator

Propri etary Medi cai d/Medi care Capacity: 119

The Grove 11 Pecan Drive P. O. Box 151

Columbia, Mississippi 39429

Phone: 601-736-4747 Fax: 601-736-4073 Aberdeen, Mississippi

Jack Bradshaw, Licensee & Administrator

Propri etary Medi cai d/Medi care Capacity: 66

The Myrtles Health Care Facilities, Inc.

1018 Alberta Avenue

Columbia, Mississippi 39429

601-736-7832 Phone: 601-736-8040 Fax:

Douglas M. Wright, Jr., Licensee Jeanette M. Crain, Administrator

Propri etary

Medi cai d/Medi care 89

Capaci ty:

Increased from 81 beds 8/25/99

Marshall County

Holly Springs Health & Rehab. Center

960 Highway 4 East

Holly Springs, Mississippi 38635

Phone: 662-252-1141 Fax: 662-252-4936

J. D. Lee, Li censee

Paul W. Martin, Administrator

Propri etary Medi cai d/Medi care Capacity: 120

Monroe County

Beverly Heal thcare Amory 1215 Earl Frye Blvd.

601-736-7523 Amory, Mississippi 38821

Phone: 662-256-9344 Fax: 662-256-9991

David Banks, Licensee

Colin K. Faulkner, Administrator

Public

Medi cai d/Medi care Capacity: 120

Care Center of Aberdeen 505 Jackson Street P. O. Box 211

39730

Phone: 662-369-6431 Fax: 662-369-6473

John Jamison III, Licensee Alieen Holt, Administrator

Propri etary Medi cai d/Medi care Capacity: 120

Montgomery County

Winona Manor Nursing Home

627 Middleton Road

38967 Wi nona, Mi ssi ssi ppi

Phone: 662-283-1260 Fax: 662-283-4704

J. Stephen Eaton, Licensee Marvell Morgan, Administrator

Propri etary Medi cai d/Medi care Capacity: 120

Neshoba County

Choctaw Residential Center 1335 Hospital Circle Route 7, Box R-51 Philadelphia, Mississippi

39350

Phone: 601-656-2582 Fax: 601-656-0670 Phone:

Phillip Martin, Licensee

Judy I. Rudolph, Administrator

Propri etary Medi cai d

Capaci ty: 120

Hilltop Manor, Inc. 101 Kirkland Street

P. O. Box 266

Union, Mississippi 39365

Phone: 601-774-8233 Fax:

J. Stephen Eaton, Licensee Dewanda S. Page, Administrator

Non-Profit

Medi cai d/Medi care Capacity: 60

Neshoba County Nursing Home

1001 Holland Avenue

P. O. Box 648

Philadel phia, Mississippi 39350

Phone: 601-663-1200

Marvin Page, Licensee

Lawrence C. Graeber, Administrator

Medi cai d/Medi care Capacity: 118

Newton County

Conva-Rest of Newton, Inc. 1009 South Main Street Newton, Mississippi 39345

Phone: 601-634-6601 Fax: 601-683-2280

Michael E. McElory, Licensee Rhonda Bounds, Administrator

Propri etary

Medi cai d/Medi care Capacity: 120

Noxubee County

Noxubee County Nursing Home 606 North Jefferson Street

P. O. Box 480

Macon. Mississippi 39341

662-726-2097 Fax: 662-726-5784

Richard McCann, Licensee

Arthur M. Nester, Administrator

Medi cai d/Medi care Capaci ty: 60

Oktibbeha County

Starkville Manor Nursing Home

1001 Hospital Road

601-774-5177 P.O. Box 1466

Starkville, Mississippi 39759

Phone: 662-323-6360 Fax: 662-323-4413

J. Stephen Eaton, Licensee John C. Thomas, Administrator

Propri etary Medi cai d/Medi care Capacity: 119

Panola County

Fax: 601-663-1497 Beverly Healthcare of Batesville

154 Woodl and Road P. O. Drawer 553

Batesville, Mississippi

Phone: 662-563-5636 Fax: 662-563-5815

James T. McCauley, Licensee

& Administrator

Propri etary

Medi cai d/Medi care

Capacity: 130

Sardis Community Hospital Nursing Home

613 East Lee Street P. O. Drawer 330

38666 Sardis, Mississippi

Phone: 662-487-2720 Fax: 662-487-0040

Glen Beebe, Licensee

Brenda D. Riley, Administrator

Non-profit Medi cai d Capaci ty: 60

Pearl River County

Pearl River County Nursing Home

305 West Moody Street

P. O. Box 392

Poplarville, Mississippi 39470

Phone: 601-795-4543

Harry S. Garrett, Licensee

Dorothy C. Bilbo, Administrator

Non-Profit Medi cai d Capaci ty: 66

Pi cayune Conval escent Center

1620 Read Road

Pi cayune, Mi ssi ssi ppi 39466

Phone: 601-798-1811 Fax:

George T. Johnson, Licensee Keri H. Ladner, Administrator

Propri etary Medi cai d/Medi care Capacity: 120

Perry County

Perry County Hospital Nursing Center

206 Bay Avenue P.O. Drawer Y

Richton, Mississippi 39476

Phone: 601-788-6316 Fax:

Gaines R. Newell, Jr. Licensee Bobby Welborn, Administrator

Public

Medi cai d/Medi care

Capacity: 73

Increased from 66 5/13/99

Pike County

Beverly Heal thcare Southwest

415 Mari on Avenue P. O. Box 1169

McComb, Mississippi, 39648

Phone: 601-684-8700 Fax:

David Banks, Licensee

Gary Stafford, Administrator

Propri etary

Medi cai d/Medi care

Capacity: 130

McComb Extended Care & Nursing Home

501 South Locust Street

P. O. Box 1386

McComb, Mississippi 39648

Phone: 601-684-8111 Fax: 601-684-2881

Stephen Eaton, Licensee

Fax: 601-795-9863 Charles Fallaw, Administrator

Propri etary

Medi cai d/Medi care

Capacity: 145

Pontotoc County

Gracel ands Care Center of Pontotoc

278 Eight Street West

Pontotoc, Mississippi 38863

601-798-2362 Phone: 662-489-6411 Fax: 662-489-8498

Larry Overstreet, Licensee

Karen L. Clayton, Administrator

Propri etary Medi cai d

Capaci ty:

North Mississippi Medical Center/

Pontotoc Nursing Home 176 South Main Street

P. O. Box 790

Pontotoc, Mississippi 38863

Phone: 662-488-7640 Fax: 662-488-7675

601-788-9241 Jeff Barber, Ph. D., Licensee Fred B. Hood, Administrator

Propri etary

Medi cai d/Medi care

Capacity: 44

Sunshine Rest Home 1677 Highway 9 North

Pontotoc, Mississippi 38863

Phone: 662-489-1189 Fax: 662-489-6634

James Westmorel and, Licensee

& Administrator

Propri etary

Medi cai d/Medi care

601-249-2982Capacity: 60

Prentiss County

Longwood Manor Nursing Home

200 Long Street P. O. Box 326

Booneville, Mississippi 38829

Phone: 662-728-6234 Fax: 662-728
Douglas M. Wright, Licensee
Lori Wright, Administrator

Propri etary Medi cai d Capaci ty: 64

Quitman County

Quitman County Nursing Home

1350 Getwell Drive

P. O. Box 330

Marks, Mississippi 38646

Phone: 662-326-8031 Fax: 662-326-271

Richard Waller, M.D., Licensee

Patricia A. Yates, R.N., Administrator

Propri etary Medi cai d Capaci ty: 60

Rankin County

Beverly Heal thcare Crossgates

355 Crossgate Boulevard Brandon, Mississippi 39042

Phone: 601-825-3192 Fax: 601-825-6398

David Banks, Licensee

Margaret Heggins, Administrator

Propri etary Medi cai d/Medi care

Capacity: 230

Briar Hill Rest Home Inc.

1201 Gunter Road

Florence, Mississippi 39073

Phone: 601-939-6371 Fax: 601-939-999

Barbara M. Bridges, Licensee

& Administrator

Proprietary Medicaid Capacity: 60 Jaquith Nursing Home

Adams Inn P.O. Box 7

Whitfield, Mississippi 39193

Phone: 601-351-8015 Fax: 601-351-8243

38829 A. Randal Hendrix, Ph.D., Licensee Fax: 662-728-1916 James G. Chastain, Administrator

Public Medicaid

Capacity: 479

Increased from 452 beds 1/19/99

Scott County

Lackey Convalescent Home

266 First Avenue

Forest, Mississippi 39074 Phone: 601-469-4151 ext. 3190

Fax: 601-469-3681

662-326-2717 Joe S. McNulty, III, Licensee

Donna G. Riser, Administrator

Public

Non-Parti ci pati ng Capaci ty: 30

Miss. Care Center of Morton 96 Old Highway 80 East

P. O. Box 459

Morton, Mississippi 39117

Phone: 601-732-6361 Fax: 601-732-2220

Mi chael Overstreet, Li censee 601-825-6398 Garry H. Pace, Administrator

> Propri etary Medi cai d/Medi care Capaci ty: 120

Sharkey County

Heritage Manor of Rolling Fork

506 West Race Street

P. O. Box 279

Fax: 601-939-9996 Rolling Fork, Mississippi 39159

Phone: 662-873-6218 Fax: 662-873-6050

El ton Glynn Beebe, Jr., Licensee Mena T. Andrews Duthu, Administrator

Public Leased Medicaid/Medicare Capacity: 60

Simpson County

Conva-Rest of Mendenhall 925 West Mangum Avenue

Mendenhall, Mississippi 39114

Phone: 601-847-1311 Fax: 601-847-0857 Phone: 662-746-4361 Michael E. McElroy, Licensee

Carolyn Davis, Administrator

Propri etary Medi cai d/Medi care Capacity: 60

Hillcrest Health Center 1401 First Avenue, N.E. Magee, Mississippi 39111

Phone: 601-849-5443 Fax: 601-849-5445

Douglas M. Wright, Jr., Licensee Debra Herring, Administrator

Propri etary Medi cai d/Medi care Capacity: 120

Smith County

Rolling Acres Retirement Center 309 Magnolia Drive, Highway 35 South P. O. Box 128 Raleigh, Mississippi 39153 Phone: 601-782-4244 Cynthia B. Culliver, Licensee Cleta Mullins, Administrator Propri etary Medi cai d/Medi care

Stone County

Capacity: 121

Azalea Gardens Nursing Center 530 Hall Street Wiggins, Mississippi 39577

Fax:

Phone: 601-928-5281 H. C. Cain, Licensee Brian Cain, Administrator

Non-Profit

Medi cai d/Medi care Capacity: 149

Sunflower County

Beverly Healthcare Ruleville 800 Stansel Drive

Ruleville, Mississippi 38771

Fax: 662-756-2788

David R. Banks, Licensee Kathy Hopkins, Administrator

Propri etary Medi cai d/Medi care Capacity: 99

Indianola Health & Rehab. Center

401 Highway 82 West

Indianola, Mississippi 38751

Phone: 662-887-2682 Fax: 662-887-3817

J. D. Lee, Licensee

Robin C. Skelton, Administrator

Propri etary Medi cai d/Medi care Capacity: 75

Walter B. Crook Nursing Facility

840 North Oak Avenue

P. O. Box 369

Ruleville, Mississippi 38771

Phone: 662-756-2711 Fax: 662-756-4114

Robert L. Crook, Licensee Carolyn Wilson, Administrator

Public

Medi cai d/Medi care Capacity:

Increased from 42 beds 5/25/99

Tallahatchie County

Tallahatchie General Hospital Extended Care Facility 201 South Market Street

P. O. Box 230

601-928-9956 Charleston, Mississippi 38921

Fax: 662-647-3677 Phone: 662-647-5535 F. W. Ergle Jr., Licensee & Administrator

Public Medi cai d Capacity: 61

Tate County

Senatobi a Conval escent Center

402 Getwell Drive

Senatobia, Mississippi 38668

Phone: 662-562-5664

Denver Northrip, Licensee

William J. Lukacs, Administrator

Propri etary Medi cai d/Medi care Capacity: 120

Tippah County

Beverly Heal thcare Ripley 101 Cunningham Drive

Ripley, Mississippi 38663

Phone: 662-837-3011 Fax:

David Banks, Licensee David Seay, Administrator

Propri etary

Medi cai d/Medi care Capacity: 120

Rest Haven Nursing Home 103 Cunningham Drive

Ripley, Mississippi 38663

Phone: 662-837-3062

Richard J. Wager, Jr., Licensee Carl B. Parrish, Administrator

Propri etary Medi cai d/Medi care Capacity: 60

Tippah County Nursing Home 1005 City Avneue North

P. O. Box 499

Ripley, Mississippi 38663

Phone: 662-837-9221 Fax:

Barry Hobson, Licensee

Jerry Y. Green, Administrator

Non-Profit

Medi cai d/Medi care

Capacity: 40

Ti shomi ngo County

Ti shomi ngo Li vi ng Center 1410 West Quitman Street

P. O. Box 562

Fax: 662-562-0054 luka, Mississippi 38852

> Phone: 662-423-3422 Fax: 662-423-5259

Douglas M. Wright, Sr, Licensee Debra C. Sullivan, Administrator

Propri etary

Medi cai d/Medi care

Capacity: 66

Ti shomi ngo Manor 230 Khaki Street

Tuka, Mississippi 38852

Phone: 662-423-9112 Fax: 662-423-9121

662-837-0230 El ton G. Beebe, Jr., Li censee

Max Knickerbocker, Jr., Administrator

Propri etary Medi cai d/Medi care

Capacity: 120

Tuni ca County

Tuni ca Conval escent Center 1024 Highway 61 South

Fax: 662-837-1395 Tuni ca, Mississi ppi 38676

> Phone: 662-363-3164 Fax: 662-363-4191

Richard Waller, M.D., Licensee Barbara W. Lenard, Administrator

Propri etary Medi cai d Capacity: 60

Uni on County

Gracel and Care Center of New Albany

662-837-2110118 South Glenfield Road

New Albany, Mississippi 38652

Phone 662-534-9506 Fax: 662-534-2407

Larry Overstreet, Licensee Ann H. Thomas, Administrator

Propri etary Medi cai d

Capacity: 120

Walthall County

Beverly Healthcare Tylertown

200 Medical Circle

P. O. Box 112

Tylertown, Mississippi 39667

Phone: 601-876-2107 Fax: 601-876-5990 Propri etary

David Banks, Licensee

Glenn A. Canty, Administrator

Propri etary

Medi cai d/Medi care Capaci ty: 60

Billdora Nursing Home 314 Enochs Street

Tylertown, Mississippi 39667

Phone: 601-876-2173 Fax: 601-876-4904 Proprietary

C. Bruce Kelly, Licensee

Bentley A. Pittman, Administrator

Propri etary

Medi cai d/Medi care Capacity: 73

Increased from 66 9/01/99

Warren County

Heritage House Nursing Center

3103 Wisconsin Avenue

P. O. Box 820485

Vicksburg, Mississippi 39180

Phone: 601-638-1514

El ton Glynn Beebe, Jr., Licensee

Robert Greer, Administrator

Propri etary Medi care

Capaci ty: 60

River Region Skilled Nursing Facility

100 McAuley Drive

Vicksburg, Mississippi 39180

Phone: 601-631-2731 Fax: 601-631-2794 Capacity:

Alan Daugherty, Licensee

Mary Dale Greer, RN, NHA, Administrator

Propri etary Medi care

Capacity: 31

Shady Lawn Nursing Home, Inc.

60 Shady Lawn Place

Vicksburg, Mississippi 39180

Phone: 601-636-1448 Fax: 601-636-8811

J. Larry Williams, Licensee

Starann H. MacDonald, Administrator

Medi cai d/Medi care

Capacity: 100

Vicksburg Convalescent Home

1708 Cherry Street

Vicksburg, Mississippi 39180

Phone: 601-638-3632 601-638-3998 Fax:

J. Larry Williams, Licensee

Frank D. Lamier, Administrator

Medi cai d/Medi care

Capacity: 100

Vicksburg Trace Haven 2850 Porter's Chapel Road

Vicksburg, Mississippi 39180

Phone: 601-638-9211 Fax: 601-636-4986

George T. Johnson, Licensee Eva Williams, Administrator

Propri etary

Medi cai d/Medi care

Capacity: 120

Fax: 601-638-4111 Washington County

Arnold Avenue Nursing Home

402 Arnold Avenue

Greenville, Mississippi 38701

Phone: 662-332-0318 Fax: 662-335-7892

Richard T. Daspit, Sr., Licensee

Di ane Oltremari, Administrator

Non-Profit

Medi cai d/Medi care

Autumn Leaves Nursing Home 570 North Soloman Street

P. O. Box 4842

Greenville, Mississippi 38703

Phone: 662-335-5863 Fax: 662-335-5874

Richard T. Daspit, Sr., Licensee Sharon W. Sauerwein, Administrator

Non-profit

Medi cai d/Medi care

Capacity: 60

Greenville Convalescent Home 1935 North Theobald Street Extended

P. O. Box 4645

Greenville, Mississippi 38704

Phone: 662-334-4501

Doris R. Barioa. Licensee

Evan Ann Boschert, Administrator

Propri etary Medi cai d Capacity: 120

Miss. Extended Care of Greenville, Inc.

1221 East Union Street

Greenville, Mississippi 38701

Phone: 662-335-5811 Michael Overstreet, Licensee Tessa Cooper, Administrator

Propri etary Medi cai d/Medi care Capacity: 116

Wayne County

Pine View Health Care Center (Formerly Restful Acres, Inc.)

1304 Walnut Street

Waynesboro, Mississippi 39367

Phone: 601-735-9025 Fax: 601-735-0813 543 East Main Street

Scott Bell, Licensee

Joan V. Stanford, Administrator

Propri etary Medi cai d Capacity: 81

Webster County

Beverly Heal thcare Eupora

200 Walnut Avenue

Eupora, Mississippi 39744

Phone: 662-258-8293 Fax:

David Banks, Licensee

Gerald C. Gary, Administrator

Propri etary

Medi cai d/Medi care

Capacity: 109

Increased from 99 beds 11/6/99

Webster Health Services Inc. 500 Veterans Memorial Blvd. 39744 Eupora, Mississippi

Phone: 662-258-6221 Fax: 662-258-6659

Fax: 662-335-4989 Jeff Barber, Ph.D., Licensee Harold H. Whitaker, Administrator

Non-Profit

Medi cai d/Medi care Capacity: 36

Wilkinson County

Beverly Healthcare Center Centreville (Formerly Centreville Health Care Center)

Fax: 662-332-2551 166 South Lafayette Street

P. O. Box 69

Centreville, Mississippi 39631

Phone: 601-645-5253 Fax: 601-645-6389

David Banks, Licensee

Johnnie Walters, Administrator

Public Leased Medi cai d/Medi care Capacity: 105

Winston County

Care Center of Louisville

P. O. Box 542

Louisville, Mississippi 39339

Phone: 662-773-8047 Fax: 662-773-2530

John Jamison, III, Licensee Bruce Stone, Administrator

Propri etary

Medi cai d/Medi care

Capacity: 60

Winston County Nursing Home

562 East Main Street

662-258-2345 P.O. Box 967

Louisville, Mississippi 39339

Phone: 662-773-6211 Fax: 662-773-6223

Allen Watts, Licensee

W. Dale Saulters, Administrator

Non-profit

Medi cai d/Medi care Capacity: 120

Yalobusha County

Yalobusha County Nursing Home
Highway 7 South
P.O. Box 728
Water Valley, Mississippi 38965
Phone: 662-473-1411 Fax: 662-473-4922
Smiley Arlington, Licensee
Bob Jones, Administrator
Public
Medicaid
Capacity: 65

Yazoo County

Martha Coker Convalescent Home
401 East Ninth Street
Yazoo City, Mississippi 39194
Phone: 662-746-4621 Fax: 662-746-5709
Jean T. Baskin, Licensee
Julie M. Hoffman, Administrator
Non-Profit
Non-Participating
Capacity: 41

Yazoo City Health & Rehab. Center
925 Calhoun Avenue
Yazoo City, Mississippi 39194
Phone: 662-746-6651 Fax: 662-746-6090
J. D. Lee, Licensee
Angela Kuntz, Administrator
Proprietary
Medicaid/Medicare
Capacity: 180

Licensed ICF/MRs

Coahoma County

Del ta Manor

701 Highway 322 West

Clarksdale, Mississippi 38614

662-627-2212 Phone: Fax: Thomas D. Scott, Licensee

Linda M. Brady, Administrator

Propri etary Medi cai d

Capaci ty: 132

Harrison County

South Mississippi Regional Center

1170 West Railroad Street

Long Beach, Mississippi 39560

Phone: 228-868-2923

A. Randal Hendrix, Ph.D., Licensee Pamel a C. Baker, Ph.D., Administrator

Public

Medi cai d

Capaci ty: 260

Jones County

Clover Circle ICF/MR

Ellisville State School 1101 Highway 11 South

Ellisville, Mississippi 39437

Phone: 601-477-9384, Ext. 294

Fax: 601-477-9123

A. Randal Hendrix, Ph.D., Licensee

James Walters, Administrator

Public Medi cai d

Capaci ty: 162

Lakeview ICF/MR

Ellisville State School 1101 Highway 11 South

Ellisville, Mississippi 39437

Phone: 601-477-9384

A. Randel Hendrix, Ph.D. Licensee

Roger Jordan, Administrator

Public Medi cai d

Capaci ty: 94 Meadow Manor ICF/MR Ellisville State School

1101 Highway 11 South

Ellisville, Mississippi 39437

Phone: 601-477-9384 Fax: 601-477-9123

662-627-1727A. Randal Hendrix, Ph.D., Licensee

Margaret Greene, Administrator

Public Medi cai d

Capaci ty: 138

Pecan Grove ICF/MR

Ellisville State School

1101 Highway 11 South

Ellisville, Mississippi 39437

Phone: 601-477-5865 Fax: 601-477-9123

A. Randal Hendrix, Ph.D., Licensee

Fax: 228-865-9364 Willie Jefferson, Administrator

Public Medi cai d

Capaci ty: 267

Increased from 256 beds 10/22/99

Lafayette County

Woodlane ICF/MR

North Mississippi Regional Center

967 Regional Center Drive

P. O. Box 967

Oxford, Mississippi 38655

Phone: 662-234-1476 Fax: 662-234-1699

A. Randal Hendrix, Ph.D., Licensee

Carole B. Haney, Administrator

Public Medi cai d

390 Capaci ty:

Lincoln County

Lincoln Residential Center

524 Brookman Drive

Brookhaven, Mississippi 39601

Fax: 601-477-9123Phone: 601-835-1884 Fax: 601-833-0430

Thomas Scott, Licensee

Charlyn Stafford, Administrator

Propri etary Medi cai d

Capaci ty: 140

Madi son County

Canton Manor
1145 East Tisdale Avenue
P. O. Box 269
Canton, Mississippi 39046
Phone: 662-859-6712 or 662-859-6713
Fax: 662-859-2355
Thomas D. Scott, Licensee
Eric McMillan, Administrator
Proprietary
Medicaid
Capacity: 132

Oktibbeha County

Rolling Hills Development Center
200 Womack Road
P. O. Drawer 15656
Starkville, Mississippi 39759
Public
Phone: 662-323-9183
Fax: 662-323-1089
Medicaid
Thomas D. Scott, Licensee
Candyce Womack, Administrator
Proprietary
Medicaid
Capacity: 132

Rankin County

Hudspeth Regional Center
Highway 475 South
P.O. Box 127-B
Whitfield, Mississippi 39193
Phone: 601-664-6000 Fax: 601-354-6945
A. Randal Hendrix, Ph.D., Licensee
John P. Lipscomb, Ph.D., Administrator
Non-Profit
Medicaid
Capacity: 375
Increased from 355 beds 2/02/99

Simpson County

Millcreek, ICF/MR 900 First Avenue, Northeast Magee, Mississippi 39111 Phone: 601-849-4221 Fax: 601-849-7194 Kevin P. Sheehan, Licensee Margaret F. Tedford, Administrator Proprietary Medicaid Capacity: 118

W. L. Jaquith ICF/MR
Boswell Regional Center
P.O. Box 128
Sanatorium, Mississippi 39112
Phone: 601-867-3321 Fax: 601-849-2586
A. Randal Hendrix, Ph.D., Licensee
Bruce W. Womack, Administrator
Public
Medicaid
Capacity: 198
Increased from 190 beds 6/03/99

Licensed Psychiatric Residential Facilities

DeSoto County

Charter Parkwood Behavioral Health System 8135 Goodman Road P. O. Box 766 Olive Branch, Mississippi 38654 Phone: 662-895-4900 Fax: 662-895-4403 M. Andrew Mayo, Licensee & Administrator Proprietary Medicaid Capacity: 40

Hinds County

Cares Center, Inc.
402 Wesley Avenue
Jackson, Mississippi 39202
Phone: 601-360-0583 Fax: 601-360-0585
David Sanders, Licensee
John D. Damon, Administrator
Non-profit
Capacity: 30

Simpson County

Millcreek Psychiatric Residential
Treatment
Facility
900 First Avenue, Northeast
Magee, Mississippi 39111
Phone: 601-849-4221 Fax: 601-849-7194
Kevin P. Sheehan, Licensee
Margaret F. Tedford, Administrator
Proprietary
Medicaid
Capacity: 66

Winston County

Diamond Grove Center
2311 Highway 15 South
P.O. Box 848
Louisville, Mississippi 39339
Phone: 601-779-0119 Fax: 601-779-0126
Jackie Edwards, Licensee
Ken O'Rourke, Administrator
Non-Profit
Capacity: 30

Licensed Personal Care Homes

Adams County

Arnold's Personal Care Home 722 North Rankin Street Natchez, Mississippi 39120 Phone: 601-442-7519 Billie N. Arnold, Administrator &

Li censee Propri etary Capacity: 15

Decreased from 16 beds 4/01/99

Magnolia House Inc. 311 Highland Boulevard Natchez, Mississippi 39120 Phone: 601-446-5097 Fax: Chris Cheek, Licensee

Bennie Boone, R.N., Administrator Propri etary

Capacity: 53

Prosperity House 886 Kingston Road Natchez, Mississippi 39120 Phone: 601-304-2060 Vernadine Bradford, Licensee & Administrator Propri etary Capacity: 12 Li censed 5/24/99

Alcorn County

Capacity: 24

Country Cottage Assisted Living 3002 North Polk Corinth, Mississippi 38834 Phone: 662-287-7811 Wade C. White, Licensee Pamel a Hatcher, Administrator Propri etary Capacity: 29 Li censed 4/5/99

Dogwood of Corinth 1101 Levee Road Corinth, Mississippi 38834 Fax: 662-286-7074 Phone: 662-286-7021 DuJuana Frazi er Thompson, Li censee & Admi ni strator Propri etary

Attala County

Atwood Personal Care Home I 406 North Jackson Street Kosci usko, Missi ssi ppi Phone: 662-289-2790 Mark P. Atwood, Licensee Debra Atwood, Administrator Propri etary Capacity: 8 Increased from 7 beds 4/01/00

Atwood Personal Care Home II 328 Goodman Street Kosci usko, Missi ssi ppi 39090 601-442-5930Phone: 662-289-2547 Fax: 662-289-3334

Mark P. Atwood, Licensee

Debra Atwood, Administrator Propri etary

Capacity: 24

Increased from 14 beds 6/14/99

Benton County

Oak Hill Personal Care Home Highway 5 P. O. Box 160 Ashland, Mississippi 38603 Phone: 662-224-8152 Doris Hopkins, Licensee & Administrator Propri etary Capacity: 39

Bolivar County

Cornerstone Personal Care Home 102 East McWilliams Street P. O. Box 126 Winstonville, Mississippi Phone: 662-741-2703 Charline Brandon, R.N., Licensee & Administrator Public Leased Capacity: 16

Lawson Personal Care Home 407 Old Highway 61 Shaw, Mississippi 38773 Phone: 662-754-3278

Helen F. Lawson, Licensee & Administrator Phone: 601-776-6925

Proprietary Capacity: 7 Licensed 8/11/99

Cal houn County

Bruce Personal Care Home
Highway 9 South
P.O. Box 1280
Bruce, Mississippi 38915
Phone: 662-412-5100 Fax
Hugh C. Franklin, Licensee
Thomas Hand, Administrator
Public Leased

Capacity: 20

Chickasaw County

Langford's Magnolia Personal Care Home 127 CR 31 Houston, Mississippi 38851 Phone: 662-456-9400 Fax: 662-456-Nancy A. Langford, Licensee & Administrator

Proprietary
Capacity: 20

Choctaw County

Box Personal Care Home Route 3, Box 135B Ackerman, Mississippi 39735

Phone: 662-285-3607

Benita Box, Licensee & Administrator Public

Capacity: 7

Clarke County

Golden Meadow Specialty Care 4043 Country Road 110 Route 2 Box 208 Shubuta, Mississippi 36355 Phone: 601-735-2643 Fax:

Keith Winters, Licensee &

Admi ni strator Propri etary Capaci ty: 23 H. C. Watkins Memorial Hospital Personal Care Home

605 South Archusa Avenue Qui tman, Mississippi 39355

Phone: 601-776-6925 Fax: 601-776-3234

Jim Riley, Licensee

Thomas G. Bartlett, Administrator

Non-Profit Capacity:

Magnolia Plantation Easy Living

115 East Donald Street Quitman, Mississippi 39355 Phone: 601-776-0008 Lesia Graham, Licensee

5

Fax: 662-412-5122Gaye Stokes, Administrator

Proprietary Capaciaty: 13

Clay County

Fondern's Personal Care Home

Route 1, Box 912

Pheba, Mississippi 39755 Phone: 662-494-7119 Betty Fondern, Licensee &

662-456-7197 Admi ni strator

Proprietary Capacity: 7

Waverly Care Home 315 West Broad Street

West Point, Mississippi 39773

Phone: 662-494-0074 Fax: 662-494-7189 Robi n B. Foster, Li censee & Admi ni strator Propri etary

Capacity: 21

Coahoma County

Flowers Glen Personal Care

1251 Lee Drive

Clarksdale, Mississippi 38614

Phone: 662-627-2222 Fax: 662-627-1703

Steve McAllily, Licensee

Eudora Danehower, Administrator

Non-profit Capacity: 26

601-735-5180

Covington County

Covington Ridge Retirement Personal Care Home

100 Covington Ridge Place #30 Collins, Mississippi 39428

Phone: 601-765-1100

Billy R. Pickering, Licensee

& Administrator Capacity: 29

DeSoto County

Wesley Meadows Personal Care Home

1325 McInqvale Road

Hernando, Mississippi 38632

Phone: 662-429-2070 Fax: 662-429-2496

Stephen L. McAlilly, Licensee L. Joy Allen, Administrator

Non-Profit Capaci ty:

Forrest County

The Arlington

2807 Arlington Loop

Hattiesburg, Mississippi 39402

Phone: 601-288-8100 Fax: 601-288-8116

Public

Capaci ty: 72

Evergreen Personal Care 2606 Adeline Street

Hatti esburg, Mississi ppi 39401

Fax: 601-268-2592 Phone: 601-271-6507

Vicki Williams, Licensee & Administrator

Propri etary Capaci ty: 10

Decreased from 18 beds 4/1/00

Hartford Place Personal Care

705 Hall Avenue

Hattiesburg, Mississippi 39401

Phone: 601-545-8333

Gary H. McMahan, Licensee & Administrator Capacity:

Propri etary Capaci ty: 20 Jamison Personal Care Home

515 James Street

Petal, Mississippi 39465 Phone: 601-545-9085

Pauline Jamison, Licensee & Administrator

Non-profit Capaci ty: 10

Loyal ton of Hattiesburg 103 Fox Chase Drive

Hattiesbsurg, Mississippi 39402

Phone: 601-271-2177 Fax: 601-271-2411

Charles Trefzger, Licensee Lisa H. Bean, Administrator

Propri etary Capacity: 83 Li censed 7/27/99

Pine Meadow Personal Care Home

107 Fox Chase Drive

Hattiesburg, Mississippi 39401

Phone: 601-271-8480 Fax: 601-271-2510

Jerry Erwin, Licensee

Katie Dunaway, Administrator

Propri etary Capacity: 56 Li censed: 12/1/99

Barry P. Haywood, Licensee & AdministratorTLC Personal Care Home

121 College Street

Hatti esburg, Mississi ppi 39401

601-582-0006

Randall Williams, Licensee & Administrator

Propri etary Capacity: 14

Increased from 7 beds 12/8/99

Franklin County

The Plantation House Route 2, Box 48-7

Meadville, Mississippi 39653

Fax: Phone: 601-384-4226 601-384-4453 Linda Fay Cupit, Licensee & Administrator

Propri etary

George County

Benndale Personal Care Home 114 golden Years Drive Lucedal e, Mississippi Phone: 601-945-5100 Juanita Marre Casey, Licensee & Administrator Propri etary Capacity: 10

George County Retirement Center 578 Park Street Lucedal e, Mississippi 39452 Phone: 601-947-2152 Mary E. Banks, Administrator Public Leased Capacity: 10

Ramsey Springs Village Personal Care Home Capacity: 36 258 Vestry Road

Perkinston, Mississippi 39573

Phone: 601-945-2862

Bronlyn Parker, Licensee & Administrator

Capacity: 31

Increased from 17 beds 2/16/00

Silvercrest Adult Care 1272 Highway 98 West Lucedal e, Mississippi 39452

Phone: 601-947-9312 Fax: 601-947-8066

Propri etary

Rita L. Perkins, Licensee & Administrator 24389 Highway 43 South

39452

Capacity: 9

Smith Manor 15255 Highway 613 Lucedal e, Mississippi

Phone: 601-947-7796

Sherry Smith, Licensee & Administrator

Propri etary Capacity: 12

Increased from 8 beds 9/13/99

Grenada County

Fairfield of Grenada 21 Rosemont Drive P. O. Box 1298 Grenada, Mississippi 38901 Phone: 662-226-3363 Fax: 662-226-5406 John F. Phillips, III, Licensee Becky C. Adams, Administrator Propri etary Capaci ty:

Gracel and of Grenada, Inc. 1855 Hill Drive Grenada, Mississippi 38901 Fax: 662-229-0556 Phone: 662-226-8556 John F. Phillips, Licensee Melanie Caulder, Administrator Propri etary

Stanford House Personal Care, Inc. 759 Hickory Drive Grenada, Mississippi Phone: 662-226-2493 Jane P. Stanford, Licensee & Administrator Propri etary

Capacity: 6

Hancock County

Country Living Too Personal Care Home Pi cayune, Mi ssi ssi ppi 39466 Phone: 601-799-2777 Fax: 601-749-9018 Marion Fletcher, Licensee Susan Yager, Administrator Propri etary: 9

Dunbar Village Courtyard 725 Dunbar Avenue Bay St. Louis, Mississippi 39520 Phone: 228-466-3099 Fax: 228-466-3994 Robert K. Goddard, Licensee Rieta Hall, Administrator Propri etary Capacity: 35

Harrison County

Alpha Personal Care Home

2521 21st Street Gulfport, Mississippi 39501 Phone: 228-863-1105 Paul Sullivan, Licensee & Administrator Proprietary

210 Robert Street

Long Beach, Mississippi 39560

Phone: 228-868-7199 Fax: 228-864-0015

Brenda Chapman, Licensee & Administrator Phone: 601-354-2171

Non-Profit

Al pha & Omega Person 131 South Prentiss 5

Jackson, Mississippi Phone: 601-354-2171

Rev. Myrtle McAllis

Non-Profit Capacity: 20

Capacity: 14

Chapman Oaks, Inc.

Dorcester West Personal Care Home 305 Church Avenue Long Beach, Mississippi 39560 Phone: 228-863-4337 Emmanuel G. DeFraites, Jr., Licensee Rebecca Kay DeFraites, Administrator Proprietary Capacity: 23

Jackson's Personal Care Home
620 Moss Avenue
Gulfport, Mississippi 39507
Phone: 228-896-8858
Malcolm M. Jackson, Jr. Licensee &
Administrator
Proprietary
Capacity: 6
Decreased from 11 beds 4/1/00

Loyalton of Biloxi 2120 Enterprise Drive Biloxi, Mississippi 39531 Phone: 228-388-0946 Charles Trefzger, Licensee Nancy Hayden, Administrator Public Capacity: 83 Licensed 2/1/99 Seashore Personal Care Center
1450 Beach Boulevard
Biloxi, Mississippi 39530
Phone: 228-435-3860 Fax: 228-435-9957
Steve McAllily, Licensee
Paul W. Young, Administrator
Non-profit
Capacity: 50

Hinds County

Alpha & Omega Personal Care Home 131 South Prentiss Street Jackson, Mississippi 39203 Phone: 601-354-2171 Rev. Myrtle McAllister, Licensee & Administrator Non-Profit Capacity: 13

Ammons Personal Care Home 538 Earl Street Jackson, Mississippi 39203 Phone: 601-969-9531 Viola F. Ammons, Licensee Non-profit Capacity: 8 Licensed 6/14/99

Ann's Personal Care Home 3137 James Hill Street Jackson, Mississippi 39213 Phone: 601-981-5963 Ann Berry Fleming, Licensee & Administrator Non-profit Capacity: 18

Autumn Light Inc. 1458 Moncure Marble Road Terry, Mississippi 39170 Phone: 601-878-9684 Edna Poe, Licensee & Administrator Non-Profit Capacity: 23 Catherine's Personal Care Home, Inc. 852 Crawford Street

Jackson, Mississippi 39203

Catherine Taylor, Licensee & AdministratorPhone: 601-852-9300

Phone: 601-968-9977

Propri etary Capacity: 6 Li censed 4/13/99

Central Mississippi Personal Care Home (Formerly Bradley/Cain Personal Care Home) Phone: 601-352-6161

915 Hunt Street

Jackson, Mississippi 39203

Phone: 601-355-8076 Robert E. Ward, Licensee

Alisa Q. Brown, Administrator

Propri etary Capacity: 13

Community Welfare and Health Center

1208 Wiggins Street

Jackson, Mississippi 39203

Phone: 601-352-4721

Jimmie C. Robinson, Sr., Licensee

Linnie West, Administrator

Non-Profit Capacity: 14

Eldercare Personal Care Home

232 Moss Avenue

Jackson, Mississippi 39209

Phone: 601-969-2273

LaFrances Evans, Licensee & Administrator

Non-Profit Capacity: 11

Erie Personal Care Home

606 Erie Street

Jackson, Mississippi 39203

Phone: 601-948-6862

Laura Lee Henry, Licensee & Administrator Capacity:

Non-Profit Capacity: 5

F & K Personal Care Home

3729 Parkway Avenue

Jackson, Mississippi 39213

Phone: 601-366-4334

Frankie Lee Roberts, Licensee

& Administrator

Non-profit Capaci ty:

Gena's Four Season 103 Jackson Street

Edwards, Mississippi 39066

Jeanette Weeden, Licensee & Administrator

Capacity: 8

Izora's Personal Care Home

430 Earle Street

Jackson, Mississippi 39203

Eula Warner, Licensee & Administrator

Non-Profit Capacity: 12

Jordan's Personal Care Home 1243 Kennington Avenue Jackson, Mississippi 39213

Charlie F. Jordan, Sr., Licensee Mary Jordan Smith, Administrator

Propri etary Capacity: 13 Li censed 5/7/99

Lou's Personal Care Home

551 Earle Street

Jackson, Mississippi 39203

Phone: 601-353-1144

Ester R. Stapleton, Licensee &

Admi ni strator Non-Profit Capacity: 6

Rev. McAllister's Personal Care Home

425 Earle Street

Jackson, Mississippi 39203

Phone: 601-354-2171

Rev. Myrtle McAllister, Licensee

& Administrator Non-Profit

Meena's Personal Care Home 2227 Old Vicksburg Road Clinton, Mississippi 39056

Phone: 601-624-4739

Muhammad A. Harisuddin, Licensee

& Administrator

Propri etary Capacity: 16 Licensed 6/1/99 Moore Personal Care Home 253 Broadview Street Jackson, Mississippi 39209 Phone: 601-355-7539

Lula M. Moore, Licensee & Administrator

Proprietary Capacity: 6

North Grove Personal Care Home 641 Flag Chapel Road Jackson, Mississippi 39209 Phone: 601-922-2008 Freddie L. Davis, Licensee Audrey B. Wiley, Administrator Proprietary Capacity: 34

Parker's Personal Care Home 532 Earle Street Jackson, Mississippi 39203 Phone: 601-355-2030

Ruby T. Parker, Licensee & Administrator

Non-Profit Capacity: 16

Pope's Personal Care Home 4314 Sunset Drive Jackson, Mississippi 39213 Phone: 601-982-4012 Linda R. Pope, Licensee & Administrator Non-profit Capacity: 6

R & R Personal Care Home 939 Hunt Street Jackson, Mississippi 39203 Phone: 601-355-5089 Robert Thomas, Licensee & Administrator

Non-Profit Capacity: 10

Ramsey's Personal Care Home 438 Earle Street Jackson, Mississippi 39204 Phone: 601-949-3935

Richard Ramsey, Licensee & Administrator

Non-Profit Capacity: 12 Riggs Manor Retirement Community 2300 Seven Springs Road Raymond, Mississippi 39154 Phone: 601-857-5011 Fax: 601-857-8131 Steven L. McAlilly, Licensee Sara M. Slatery, Administrator

Non-Profit Capacity: 32

St. David's Personal Care Home
714 Rose Street
Jackson, Mississippi 39203
Phone: 601-354-0690
Joyce Morgan, Licensee & Administrator
Proprietary
Capacity: 8
Increased from 5 beds 4/1/00

Strickland's Personal Care Home 516 Melba Street Jackson, Mississippi 39203 Phone: 601-944-1208 Christina Strickland, Licensee & Administrator Proprietary Capacity: 6

T's Personal Care Home 3651 Mosley Avenue Jackson, Mississippi 39206 Phone: 601-366-6484 Fax: 601-366-4052 Mary E. Tillman, Licensee & Administrator Non-profit Capacity: 10

Trace Point Assisted Living
501 East Northside Drive
Clinton, Mississippi 39056
Phone: 601-926-1224 Fax: 601-926-2070
Dan Baty, Licensee
Brady Stewart, Administrator
Proprietary
Capacity: 88
Licensed 11/04/99

Virgie Care Assisted Living Center 723 West Silas Brown Street Jackson, Mississippi 39204 Phone: 601-969-6043

Joyce D. Abston, Licensee & Adminstrator Propri etary

Capacity: 6 Li censed 4/02/99

Walker's Personal Care Home 533 Earle Street Jackson, Mississippi 39203 Phone: 601-355-2847

Eletha Walker, Licensee & Administrator

Non-Profit Capacity: 8

Wells Personal Care Home 2403 Rutledge Avenue Jackson, Mississippi 39213 Phone: 601-981-3356 Eddie Wells, Licensee & Administrator Propri etary Capacity: 5

Emma Wheeler's Personal Care Home 438 Derrick Street Jackson, Mississippi 39203 Phone: 601-353-3050 Emma Wheeler, Licensee & Administrator Propri etary Capacity: 8

Holmes County

15481 Bowling Green Road Durant, Mississippi Phone: 662-653-4106 A. Wallace Conerly, M.D., Licensee Jan Maddux, Administrator Public Leased

Capacity: 20 Itawamba County

Phillips Personal Care Home 1207 Sandlin Road Fulton, Mississippi 38843 Phone: 662-862-2665 Dwight Phillips, Licensee Propri etary Capacity: 14

Jackson County

Alternative Personal Care Home 6816 Washington Avenue Ocean Springs, Mississippi 39564 Phone: 228-872-7022 Jacki e B. Brel and, Li censee Lynda G. Austin, Administrator Propri etary Capacity: 12 Li censed 11/8/99

Bay Towers Personal Care Home 1203 Market Street Pascagoula, Mississippi 39567 Phone: 228-762-4881 Fax: 228-762-4843 Alan Lichetstein, Licensee Rita J. Dykes, Administrator Propri etary Capacity: 57

Dorcester Arms, Inc. 2820 Government Street P. O. Box 6698 Ocean Springs, Mississippi 39564 Phone: 228-875-0668 Theodore S. Johnson, Licensee Sonia R. Johnson, Administrator Propri etary Capaci ty:

The Gardens Assisted Living Facility 1260 Ocean Springs Road Ocean Springs, Mississippi 39564 Phone: 228-818-0650 Fax: 228-818-4856 University Hospital Nursing Center Durant Thomas A. Miller, Licensee & Administrator Propri etary Capacity: 7 Li censed 10/21/99

> Gautier Personal Care Home, Inc. 330 Highway 90 Gautier, Mississippi 39553 Phone: 228-497-6338 William D. Bridges, M.D., Licensee Charles D. Bridges, Administrator Propri etary Capaci ty:

HomeShare of Ocean Springs, Inc.
7400 Fountainbleau Road
Ocean Springs, Mississippi 39564
Phone: 228-872-4663
Claudia I. Loving, Licensee &
Administrator
Proprietary
Capacity: 10

The Gardens of Hurley
(Formerly Jackson County Personal Care)
21701 County Home Road
Moss Point, Mississippi 39562
Phone: 228-588-6227
Manley Barton, Licensee
Michelle Baxter, Administrator
Non-Profit
Capacity: 20

Maj estic Personal Care Home, Inc.
2821 Ingalls Avenue
Pascagoula, Mississippi 39567
Phone: 228-762-8866
Cynthia Long Evans, R. N., Administrator
& Licensee
Proprietary
Capacity: 20

Restoration Adult Extended Care 2803 Criswell Avenue Pascagoula, Mississippi 39567 Phone: 228-762-7280 Nettie Johnson, Licensee & Administrator Non-profit Capacity: 11

Settlers Point

13625 Wilfred Seymour Road Ocean Springs, Mississippi 39564 Phone: 228-872-1746 Margret Kellum, Licensee & Administrator Proprietary Capacity: 10 Licensed 10/29/99

Jasper County

South Magnolia Care 59 CR 111 Heidelburg, Mississippi 39439 Phone: 601-787-2765 Terry Gambrell, Licensee Capacity: 9

Jones County

Cottonwood Manor, Inc. 3147 Old Amy Road Laurel, Mississippi 39443 Phone: 601-425-0095 Fax: 601-425-9902 Linda Dawn Payne, Licensee & Administrator Proprietary Capacity: 24

Northview Villa Personal Care 625 Northview Drive Laurel, Mississippi 39440 Phone: 601-426-3782 Fax: 601-583-0825 R. G. Hancock, Licensee & Administrator Proprietary Capacity: 54

Pillars of Laurel 945 West Drive Laurel, Mississippi 39440 Phone: 601-649-6660 Fax: 601-428-4685 John W. Jamison, III, Licensee Janis Cooley, Administrator Proprietary Capacity: 52

Stat Manor Personal Care 806 South 16th Avenue Laurel, Mississippi 39440 Phone: 601-649-7453 Barbara J. Hurst, Licensee & Administrator Proprietary Capacity: 9

Kemper County

Kemper Community Personal Care Home

Hi ghway 16 & 39

DeKalb, Mississippi 39328

Phone: 601-743-5851 Fax: 601-743-5818 Royce D. Brough, Jr., M.D., Licensee

Penny W. Waglker, Administrator

Propri etary Capacity: 6

Li censed 11/12/99

Lafayette County

Azalea Villas 100 Azalea Drive

Oxford, Mississippi 38655

Phone: 662-234-9600 Fax:

Richard Doty, Licensee

Linda Campbell, Administrator

Propri etary Capacity: 24

Lamar County

Windham House of Hattiesburg

37 Hillcrest Drive

Hatti esburg, Mississi ppi 39402

Phone: 601-264-0058 Fax: 601-264-7329

El ton Beebe, Li censee

Jules Guilbeau, Administrator

Propri etary Capacity: 62

Lauderdal e County

Aldersgate Personal Care Home

6600 Poplar Springs Drive Meridian, Mississippi 39305

Phone: 601-485-9484 Fax: 601-482-5567

Steve McAlilly, Licensee

Lawona Broadfoot, Administrator

Non-Profit Capaci ty: 60 Benchmark Personal Care, Inc.

6434 Dale Drive P. O. Box 307

Marion, Mississippi 39342

Phone: 601-482-5606 Fax: 601-482-7801

Guy J. Howard, Licensee Joyce Howard, Administrator

Propri etary Capacity: 33

Decreased from 43 beds 9/27/99

McCoy Personal Care Home

919 35th Avenue

Meridian, Mississippi 39301

Phone: 601-693-4104

Mary Cleo McCoy, Licensee & Administrator

Non-Profit

662-234-9670Capaci ty:

Queen City Personal Care Home

1201 28th Avenue

Meridian, Mississippi 39301

Phone 601-483-1467 Fax: 601-483-1483

Michael W. Howard, Licensee &

Admi ni strator Propri etary Capaci ty:

CI osed

Silverleaf Manor 4555 35th Avenue

Meridian, Mississippi 39305

Phone: 601-483-4566 Fax: 601-483-1447

Dan Baty, Licensee

Suzie Gibson, Administrator

Propri etary Capacity: 148

Lawrence County

Heritage Manor Personal Care Home

2051 Ferguson Mill Road

Silver Creek, Mississippi 39663

Phone: 601-886-7251

Carroll Ann Hudspeth, Licensee

& Administrator

Propri etary Capacity: 10 Li censed 6/07/99

Leake County

Madden Memories Personal Care Home 240 Thaggard Road

P. O. Box 70

Madden, Mississippi 39109

Phone: 601-298-1000 Fax: 601-298-0710

Shirley Jones, Licensee Patsy Green, Administrator

Proprietary Capacity: 39

Lee County

Dogwood Plantation Assisted Living

200 Knight Drive P. O. Box 901

Saltillo, Mississippi 38866

Phone: 662-869-7009 Fax: 662-869-1016

James B. Shannon, IV, Licensee

& Administrator Proprietary Capacity: 24

Dogwood Plantation #2 196 Knight Drive

P. O. Box 901

Saltillo, Mississippi 38866

Phone: 662-869-7009 Fax: 662-869-1016

James B. Shannon IV, Licensee

& Administrator Proprietary

Capacity: 24

Dogwood Plantation #3 196-A Knight Drive

Saltillo, Mississippi 38866

Phone: 662-869-7009 Fax: 662-869-1016

James B. Shannon IV, Licensee

& Administrator

Propri etary

Capaci ty: 17

Family Estates Personal Care Home

2847 Hi ghway 178 East Tupel o, Mi ssi ssi ppi 38804

Phone: 662-841-0102

Anna L. Yancey, Licensee & Administrator

Non-Profit Capacity: 10 Mitchell Center Personal Care Home

2800 West Main Street Tupelo, Mississippi 38801

Phone: 662-842-8555 Fax: 662-841-9516

Steve McAllily, Licensee Ben Orr, Administrator

Non-Profit Capacity: 60

Ri verbi rch Resi dence

2554 Main Street

P. O. Box 159

Plantersville, Mississippi 38862 Phone: 662-844-3451 Fax: 662-844-3450

Robert J. Lemmons, Licensee &

Admi ni strator Propri etary Capaci ty: 22

Increased from 11 beds 9/23/99

Rosewood Residence Personal Care Home

2441 McCullough Blvd.

Bel den, Mississippi 38826

Phone: 662-844-5856 Fax: 662-680-4700

Marilyn B. Hicks, Licensee & Administrator

Propri etary Capaci ty: 75

Samaritan Garden Personal Care/

Assisted Living 2603 South Gloster

Tupelo, Mississippi 38804

Phone: 662-566-9974 Fax: 662-566-9921

George R. Pulliman, Licensee Sally Townsend, Administrator

Proprietary Capacity: 20 Licensed 6/9/99

Sanders Personal Care Home

2895 Hi ghway 178

Tupelo, Mississippi 38804

Phone: 662-844-3888

Sharon Sanders, Licensee & Administrator

Propri etary Capaci ty: 10

Lincoln County

Haven Hall Healthcare Center

101 Mills Street

Brookhaven, Mississippi 39601

Phone: 601-833-5608

Richard T. Daspit, Sr., Licensee

Gordon Dickinson, Administrator

Non-profit Capacity: 23

Decreased from 30 beds 2/5/99

New Dawn Retirement Center 3987 Silverton Trial SE Ruth, Mississippi 39662 Phone: 662-835-0522

Elaine Davis, Licensee & Administrator

Propri etary Capacity: 7 Li censed 8/6/99

Serenity Personal Care Home 1519 East Lincoln Road SE Brookhaven, Mississippi 39601

Phone: 601-833-5072

Carolyn A. Crump, Licensee & AdministratorDale Personal Care Home #1

Propri etary Capacity: 9

Shady Oaks Personal Care Home 617 North Whitworth Avenue Brookhaven, Mississippi 39601

Phone: 601-835-1366

Bobbie D. Boyd, Licensee & Administrator

Propri etary Capaci ty:

Lowndes County

The Arrington at Plantation Pointe

234 Windsor Blvd.

Columbus, Mississippi 39702

Phone: 662-241-0001 Fax: 662-241-0091

Oliver Phillips, Licensee Tom Wolford, Administrator

Propri etary Capacity: 42 Best Quality Care

(Formerly Quality Care Personal Care Home)

200 Molly Lane

Columbus, Mississippi 39702

Phone: 662-328-4214

Fax: 601-833-5285Loyette Lollar, Licensee & Administrator

Propri etary Capacity: 18

Cherubs Personal Care Home 289 Sanders Mill Road Steens, Mississippi 39702

Phone: 662-356-4227

Vera Taylor, Licensee & Administrator

Propri etary Capaci ty:

Collegeview Personal Care Home

1323 College Street

Columbus, Mississippi 39701

Phone: 662-327-9463 Fax: 662-327-1419 Carolyn P. Reed, Licensee Administrator

Propri etary Capacity: 6

26 Cheryl Drive

Columbus, Mississippi 39702

Phone: 662-327-4097

Di ann W. Dale, R.N., Li censee

& Administrator Propri etary Capacity: 10

Dale Personal Care Home #2 2082 Yorkville Road East Columbus, Mississippi 39702

Phone: 662-329-2772 Fax: 662-329-2889

Di ann W. Dale, R.N., Li censee John N. Dale, Administrator

Propri etary Capacity: 53

Increased from 30 beds 1/12/99

Golden Age Care Home 2566 Trinity Road

Crawford, Mississippi 39743

Phone: 662-327-5591

Silva Graber, Licensee & Administrator

Propri etary Capacity: 9 Lakewood Personal Care 641 Pennington Lake Road Columbus, Mississippi 39705 Phone: 662-329-5227 Harvey Dowdle, Licensee Betty Dowdle Administrator Propri etary Capacity: 7

Trinity Personal Care Center 250 Airline Road Columbus, Mississippi 39702 Phone: 662-327-6795 Fax: Steve L. McAlilly, Licensee Mike Mahan, Administrator Non-Profit Capaci ty: 62

Madison County

Care and Love Personal Care Home 507 Harvey Watkins Drive Canton, Mississippi 39046 Phone: 662-859-3867 Stacy Blout, Licensee & Administrator Propri etary Capacity: 6

Chateau Ridgeland Retirement Residence 745 South Pear Orchard Road #112 Ridgel and, Mississippi 39157 Phone: 601-956-1331 Fax: 601-956-9965 William E. Colson, Licensee Betty Beall, Administrator Propri etary Capaci ty:

Christian Care Assisted Living Center 399 Cauthen Street Canton, Mississippi 39046 Fax: 601-981-4233 Phone: 601-859-8414 4772 Village Drive Mail: Jackson, Mississippi 39201 Gladys F. Johnson, Ph. D. Licensee & Administrator Non-Profit Capaci ty:

31

Old Ladies Home 7521 Old Canton Road Madison, Mississippi 39110 Phone: 601-856-1085 Fax: 601-856-1270 Mrs. Harland Knight, Licensee Anne Thompson Administrator Propri etary Capacity: 20

The Orchard Personal Care Home

600 South Pear Orchard Road Ridgeland, Mississippi 39157 662-327-3039Phone: 601-856-2205 601-856-8905 W. Thad McLaurin, Licensee Sandra Garvin, Administrator Propri etary Capaci ty: 61

> Ridgeland Point Assisted Living 410 Orchard Park Ridgeland, Mississippi 39157 Phone: 601-957-0727 Fax: 601-957-0756 Daniel R. Baty, Licensee Mike Davis, Administrator Propri etary Capacity: 160

St. Catherine's Village/Campbell Cove 200 Dominican Drive 39110 Madison, Mississippi Phone: 601-856-0100 Fax: 601-856-0160 Sister Mary Dorothea Sondgeroth, Licensee Charlotte Walker, Administrator Non-Profit Capaci ty: 36

St. Catherine's Village/Marian Hall 200 Dominican Drive Madison, Mississippi 39110 Phone: 601-856-0100 Fax: 601-856-0109 Sister Mary Dorothea Sondgeroth, Licensee Mary Margaret Judy, Administrator Non-profit Capacity: 60

Marion County

Bar-Sel Personal Care Home 608 Branton Avenue Columbia, Mississippi 39429 Phone: 601-736-7355 Jo Selman, Licensee Non-Profit Capacity: 11

The Grove
11 Pecan Dri ve
Columbia, Mississippi 39429
Phone: 601-736-4747 Fax: 601-736-4073
Jack Bradshaw, Licensee & Administrator
Proprietary
Capacity: 10

Haven House Personal Care Home 1448 North Main Street P.O. Box 212 Columbia, Mississippi 39429 Phone: 601-736-8143 Julie Radomski, Licensee Nana S. Spencer, Administrator Non-profit Capacity: 14

The Myrtles Personal Care Home 1018 Alberta Avenue Columbia, Mississippi 39429 Phone: 601-736-8040 Fax: 601 Douglas Wright, Jr., Licensee Jeanette M. Crain, Administrator Proprietary Capacity: 11 Decreased from 37 beds 8/25/99

Sandy Hook Estate, Inc.
1403 Highway 35 South
Sandy Hook, Mississippi 39478
Phone: 601-731-2273 Fax 601-736-0944
Yvonne R. Fortenberry, Licensee
Proprietary
Capacity: 14

Star B. Rest Personal Care Home
101 Ward Loop
P. O. Box 667
Columbia, Mississippi 39429
Phone: 601-736-3262 Fax: 601-736-0407
Jimmie D. Breakfield, Licensee &
Administrator
Proprietary
Capacity: 23
Increased from 15 beds 4/22/99

Marshall County

Chri stopher's Personal Care Home 885 Highway 178 East Holly Springs, Mississippi 38635 Phone: 662-551-1122 Fax: 662-551-1635 Daniel C. Houck, Licensee & Administrator Proprietary Capacity: 20 Licensed 4/12/99

Monroe County

Garden Suites Assisted Living
400 South Chestnut Street
Aberdeen, Mississippi 39730
Phone: 662-369-2455 Fax: 662-369-7998
Frank W. Harrington, Licensee
& Administrator
Non-Profit
601-736-7832Capacity: 19
Licensed 6/22/99

Magnolia Plantation 203 South Main Street Amory, Mississippi 38821 Phone: 662-256-9573 Bonita Sue Brown, Licensee & Administrator Non-profit Capacity: 10

50051 County Home Road Aberdeen, Mississippi 39730 Phone: 662-369-4485 Barbara E. Mabry, Licensee & Administrator Public Leased Capacity: 12

Monroe County Rest Home

Oak Tree Plantation 60139 Cotton Gin Port Road Amory, Mississippi 38821 Phone: 662-256-8406 Ben Wright, Licensee

Judy L. Sanders, Administrator

Propri etary Capacity: 34

Neshoba County

Neshoba County Nursing Home Personal Care 1001 Holland Avenue

Philadelphia, Mississippi 39350

Phone: 601-663-1200

Marvin Page, Licensee

Lawrence C. Graeber, Administrator

Public Capacity: 2

Newton County

Magnolia Regional Personal Care Home

606 East Jackson Road Union, Mississippi 39365

Phone: 601-774-9961

Hilda Brantely, Licensee & Administrator

Propri etary Capacity: 14

Magnolia South Personal Care Home (Formerly Angel Personal Care Home)

19740 Highway 489

Union, Mississippi 39365 Phone: 601-774-9330

Hilda Brantley, Licensee & Administrator

Propri etary Capacity: 18

Woodland Court Personal Care

260 Northside Drive

P. O. Box 949

Newton, Mississippi 39345 Phone: 601-683-2330 Fax:

Shirley Jones, Licensee & Administrator

Propri etary Capaci ty:

Noxubee County

Elderly Care Center, Inc.

1016 Magnolia Drive Macon, Mississippi 39341

Phone: 662-726-2630 Fax: 662-726-2229 Carol Pruitt, Licensee & Administrator

Propri etary Capacity: 15

Oktibbeha County

Cantrell's Personal Care Home

1279 Highway 12 West

Fax: 601-663-1497Starkville, Mississippi 39759

Phone: 662-323-5948

Vicki Rushing, Licensee & Administrator

Propri etary Capacity: 15

Country Care Personal Care Home

2537 Stallings Road

Starkville, Mississippi 39579

Phone: 662-320-9600

Ollie S. Deloach, Licensee & Administrator

Propri etary Capacity: 8

Maben Personal Care Home

3934 2nd Avenue P. O. Box 190

Maben, Mississippi

Phone: 662-263-5511

Donald W. Avent, Licensee

Propri etary Capaci ty:

O'Brian Personal Care Home 1357 Old West Point Road

Starkville, Mississippi 39759

Phone: 662-323-1571 Fax: 662-323-5876 Betty O'Brian, Licensee & Administrator

Propri etary 601-683-3043Capacity: 12

O'Brian Personal Care Home East (Formerly Fulgham's Personal Care Home) 1587 Old Highway 82 East Starkeville, Mississippi 39579 Phone: 662-323-5876 Betty O'Brian, Licensee George O'Brian, Sr., Administrator Proprietary Capacity: 22

Scribners Personal Care Home 114 North Montgomery Street Starkville, Mississippi 39759 Phone: 662-323-4617 Annie Laura Morgan, Licensee Betty Lyle, Administrator Proprietary Capacity: 18

TLC Personal Care Home #1
1648 Red Holly
Starkville, Mississippi 39759
Phone: 662-323-1736
Gloria Marsh, Licensee & Administrator
Proprietary
Capacity: 10

TLC Personal Care Home #2
1648 Red Holly Street
Starkville, Mississippi 39759
Phone: 662-323-1736
Gloria Marsh, Licensee & Administrator
Proprietary
Capacity: 8

Panol a County

Fairfield of Batesville
640 Keating Road
P. O. Box 1632
Batesville, Mississippi 38606
Phone: 662-563-2345 Fax: 662-563-5678
John F. Phillips, Licensee
Sandra Cobb, Administrator
Proprietary
Capacity: 32
Licensed 6/25/99

Pearl River County

Magnolia Personal Care Home 174 Cliff Mitchell Road Picayune, Mississippi 39466 Phone: 601-798-4007 Fax: 601-798-9306 James H. Alison, Licensee & Administrator Proprietary Capacity: 78

New Country Living Personal Care Home, Inc. 258 George Ford Road Route 4, Box 416-B Carriere, Mississippi 39426 Phone: 601-798-5673 Fax: 601-749-9018 Marion Carolyn Fletcher, Licensee & Administrator Proprietary Capacity: 14

Our Place Personal Care Home
27 Alsobrooks Road
Picayune, Mississippi 39466
Phone: 601-799-3303
Carolyn Loveless-Blythe, Licensee
& Administrator
Proprietary
Capacity: 12

Seni or Retreat
321 Williams Avenue
Picayune, Mississippi 39466
Phone: 601-798-0820
Margaret E. Kinna, Licensee &
Administrator
Non-Profit
Capacity: 5

Southern Pines Assisted Care 340 Sycamore Road Carriere, Mississippi 39426 Phone: 601-798-9969 Betty Fletcher, Administrator Proprietary Capacity: 10 Licensed 7/2/99

Pi ke County

Aston Court Retirement Community, Inc.

222 Aston Avenue

McComb, Mississippi 39648

Phone: 601-249-0023 Fax:

Ronald H. Lock. Licensee Staci Ann Lock, Administrator

Propri etary Capacity: 50

Increased from 35 beds 4/1/00

Beverly Healthcare Southwest Personal Care 701 West Church Street

415 Marian Avenue

McComb, Mississippi 39648

Phone: 601-684-8700 Fax: 601-249-2982 David Banks, Licensee

Gary Stafford, Administrator

Propri etary Capacity: 20 Li censed 8/20/99

Camellia Estates 1714 White Street

McComb, Mississippi 39648

Phone: 601-250-0066 Fax: 601-250-0640

Bobby L. Beebe, Jr., Licensee Stephanie Burton, Administrator

Propri etary Capacity: 69

Pontotoc County

Church Street Personal Care Home

407 Church Street

Pontotoc, Mississippi 38863

662-488-0443 Phone:

Beth Mapp, Licensee & Administrator

Propri etary Capacity: 14

Heritage House Personal Care Home

127 West Oxford Street

Pontotoc, Mississippi 38863

Phone: 662-489-8700

Shirley Bingham, Licensee Nikki Curry, Administrator

Propri etary Capacity: 10 Windham House Inc. Main Unit

36 Elm Lane

Ecru, Mississippi 38841

Phone 662-489-6462 Fax: 662-489-6491

Betty S. Windham, R.N., Licensee 601-249-3106Clara S. Bennett, Administrator

> Propri etary Capacity: 40

Prentiss County

The Landmark Community Personal Care Home

Booneville, Mississippi 38829

Phone: 662-728-3539 662-728-5000 Fax:

Travis W. Childers, Licensee

Propri etary Capaci ty:

Magnolia Bend Personal Care Home

1101 West Chambers Drive

P. O. Box 837

Booneville, Mississippi 38829

Phone: 662-728-5395

Rita Jones, Licensee & Administrator

Propri etary Capacity: 23

Rankin County

Briar Hill Rest Home

1201 Gunter Road

Florence, Mississippi 39073

Phone: 601-939-6371 Fax: 601-939-9996

Barbara M. Bridges, Licensee &

Admi ni strator Propri etary Capacity: 4

Heri tage House of Castlewoods

140 Castlewoods Blvd.

Brandon, Mississippi 39047

Phone: 601-919-1208 Fax: 601-919-1174

Royce Del aney, Li censee Tony West, Adminstrator

Propri etary Capacity: 100 Li censed 4/1/99 O' McDougle's Love & Care Home 319 North Avenue Pelahatachie, Mississippi 39145 Phone: 601-854-7925 Fax: 601-362-2207 Charlene M. Brown, Licensee & Administrator Proprietary Capacity: 11

Peach Tree Village
6100 Old Brandon Road
Brandon, Mississippi 39042
Phone: 601-933-1100 Fax: 601-933-1113
Robert Goddard, Licensee
Mary Kim Smith, Administrator
Proprietary
Capacity: 71

Simpson County

Bryant's Residential Care Facility
1310 Highway 541 South
P. O. Box 972
Magee, Mississippi 39111
Phone: 601-849-6160
Yvonne Bryant, Licensee & Administrator
Non-Profit
Capacity: 21

The Castin Home, Inc.
219 Bass Road
Florence, Mississippi 39073
Phone: 601-845-8836 Fax: 601-845-6479
Maye Necaise, Licensee & Administrator
Public
Capacity: 15

Chateau Ray Personal Care Home, Inc. 219 Bass Road Florence, Mississippi 39073 Phone: 601-845-8836 Fax: 601-845-6479 Maye Necaise, Licensee & Administrator Proprietary Capacity: 14

Smith County

Meadow Ridge Personal Residence 347 Magnolia Drive P.O. Box 577 Raleigh, Mississippi 39153 Phone: 601-782-9966 Fax: 601-782-9099 Randolph Spear, Licensee Mike Clegg, Administrator Proprietary Capacity: 10

Sunflower County

Indywood Personal Care Home 541 Dorsett Drive Indianola, Mississippi 38751 Phone: 662-887-3005 Fax: 662-887-3057 Proprietary Capacity: 28

Ti shomi ngo County

Southern Magnolia Estates 1308 North Pearl Street Luka, Mississippi 38852 Phone: 662-424-0023 Fax: 662-424-0199 Trev Clark, Licensee & Administrator Proprietary Capacity: 34

Ti shomi ngo Li vi ng Center
1410 West Qui tman Street
P. O. Box 562
I uka, Mi ssi ssi ppi 38852
Phone: 662-423-3422 Fax: 662-423-4177
Douglas M. Wri ght, Li censee
Debra C. Stanley, Admi ni strator
Propri etary
Capaci ty: 46

Uni on County

Best Friends Personal Care Home 1151 County Road 100 New Albany, Mississippi 38652 Phone: 662-538-0604 Paula Jean Young, Licensee & Administrator Non-Profit Capacity: 21 Increased from 7 beds 1/21/99 Green Oak Manor 600 Highway 30 West

New Albany, Mississippi 38652

Phone: 662-534-5602

Yvonne Mosely Mann, Licensee Robert Vail, Administrator

Proprietary Capacity: 10

Haven Hill 867 CR 115

New Albany, Mississippi 38652

Phone: 662-534-8443

Cindy Mitchell, Licensee & Administrator

Proprietary Capacity: 12

Magnolia Place, Inc.

1515 CR 337

New Albany, Mississippi 38652

Phone: 662-534-0046 Mike Powell, Licensee Helen Powell, Administrator

Propri etary Capaci ty: 39

Increased from 26 beds 4/1/99

Rolling Hills Personal Care Home

514 Hillcrest Drive

New Albany, Mississippi 38652

Phone: 662-534-9509 Fax: 662 Larry Overstreet, Licensee Ann H. Thomas, Administrator

Proprietary Capacity: 15

Walthall County

Billdora Personal Care Home

314 Enochs Street

Tylertown, Mississippi 39667

Phone: 601-876-2173 Fax:

C. Bruce Kelly, Licensee

Bentley A. Pittman, Administrator

Proprietary Capacity: 4

Decreased from 10 beds 9/01/99

Warren County

Belmont Place

1002 Belmont Street

Vicksburg, Mississippi 39180

Phone: 601-636-3004 Fax: 601-636-7391

Joe M. Ross, Licensee Tracy Beers, Administrator

Proprietary Capacity: 7

Li censed 7/23/99

Heri tage Gardens

3201 Wisconsin Avenue

P. O. Box 820485

Vicksburg, Mississippi 39182

Phone: 601-636-8006 Royce Delaney, Licensee Cyndi McKay, Administrator

Proprietary Capacity: 11 Licensed 4/1/99

Heritage House Assisted Living Center

3101 Wisconsin Avenue

P. O. Box 820485

Vicksburg, Mississippi 39182

Phone: 601-638-1514 Fax: 601-638-4111

Royce Delaney, Licensee Robert Greer, Administrator

Fax: 662-534-2407 Proprietary ensee Capacity: 41

Lovin Care Personal Care Home

1118 Harrison Street

Vi cksburg, Mi ssi ssi ppi 39180

Phone: 601-634-6844

Irene S. Beasley, Licensee & Administrator

Proprietary Capacity: 14

601-876-4904Washi ngton County

Magnolia Gardens of Greenville 1644 South Colorado Street Greenville, Mississippi 38703

Phone: 662-335-9699

Bobby BeeBe, Jr., Licensee Alicia Bariola, Administrator

Proprietary Capacity: 48 Licensed 3/11/99 Wellington Place of Greenville
1880 Fairgrounds Road
Greenville, Mississippi 38703
Phone: 662-334-4646 Fax: 662-334-4691
William J. Stout, Jr., Licensee
Joy Lehman, Administrator
Proprietary
Capacity: 55
Licensed 1/6/99

Wayne County

Azalea Place
915 Azalea Drive
Waynesboro, Mississippi 39367
Phone: 601-735-4806 Fax: 601-735-5180
Stan Trigg, Licensee & Administrator
Proprietary
Capacity: 6
Licensed 10/21/99

Brookwood Villa Personal Care Home 915 Wayne Street Waynesboro, Mississippi 39367 Phone: 601-735-0264 Fax: 601-735-3612 Sherry Busby, Licensee & Administrator Proprietary Capacity: 20 Increased from 7 beds 4/01/99

Magnolia Haven
907 Bradley Street
Waynesboro, Mississippi 39367
Phone: 601-735-0705
Thomas Cochran, Licensee & Administrator
Public
Capacity: 9

Pine View Health Care Personal Care Home (Formerly Restful Acres)
1304 Walnut Street
Waynesboro, Mississippi 39367
Phone: 601-735-9025 Fax: 601-735-0813
Scott Bell, Licensee
Joan V. Stanford, Administrator
Proprietary
Capacity: 12

Personal Care Retirement Home 1034 Azalea Drive Waynesboro, Mississippi 39367 Phone: 601-735-9245 Gennieve Taylor, Licensee Audra Newburn, Administrator Proprietary Capacity: 11

Soul angi ana Pl ace 1503 Azal ea Dri ve Waynesboro, Mi ssi ssi ppi 39367 Phone: 601-735-4806 Fax: 601-735-5180 Stan Tri gg, Li censee & Admi ni strator Propri etary Capaci ty: 10 Increased from 9 beds 10 9/20/99

Southern Living 1504 Azalea Drive Waynesboro, Mississippi 39367 Phone: 601-735-4806 Fax: 601-735-5180 Stan Trigg, Licensee & Administrator Proprietary Capacity: 6

Southern Plantation Personal Care Home 225 Carson Road Buckatunna, Mississippi 39322 Phone: 601-648-9248 Fax: 601-648-2824 Fred Carr, Administrator Proprietary Capacity: 8

Total Care of Waynesboro 1502 Azalea Drive Waynesboro, Mississippi 39367 Phone: 601-735-4806 Fax: 601-735-5180 Stan Trigg, Licensee & Administrator Proprietary Capacity: 8

Webster County

Chestnut Log Personal Care Home
Highway 15 North
Maben, Mississippi 39750
Phone: 662-263-4473
Laura Pepper, Licensee & Administrator
Proprietary
Capacity: 6
Licensed 10/15/99

Eupora Personal Care
200 Walnut Avenue
Eupora, Mississippi 39744
Phone: 662-258-8293 Fax: 662-258-2345
David Banks, Licensee
Gerald Gary, Administrator
Proprietary
Capacity: 11
Licensed 11/2/99

Vicker's Personal Care Home (Formerly Spring Valley Personal Care Home) Route 2, Box 695A Mathiston, Mississippi 39752 Phone: 662-263-4685 Dawn Vickers, Licensee & Administrator Proprietary Capacity: 13

Winston County

Community Care Inn 569 East Main Street Louisville, Mississippi 39339 Phone: 662-773-8672 Frank S. Parker, Licensee & Administrator Proprietary Capacity: 7

Sereni ty House 302 South Jones Street Louisville, Mississippi 39339 Phone: 662-773-6107 Fax: 662-773-8259 Safronia Knowles, Licensee & Administrator Non-Profit Capacity 9 Licensed 4/1/99