
THE MISSISSIPPI OPIOID AND HEROIN DATA COLLABORATIVE





Provisional Data Report First Quarter (January to March) 2023

> Mississippi Board of Pharmacy Mississippi Bureau of Narcotics Mississippi State Department of Health Mississippi Department of Mental Health Mississippi Public Health Institute 4/01/2023

DATA AND REPORT OVERVIEW

- This report summarizes data on opioid prescriptions dispensed in Mississippi, fatal drug overdoses reported to the Mississippi Bureau of Narcotics, naloxone administrations by Emergency Medical Services for suspected overdoses, drug-related arrests, and treatment services for opioid-related disorders within facilities certified by the Mississippi Department of Mental Health.
- The goal of this report is to provide timely and accurate information to the public and policy makers on key indicators measuring the scope and severity of the opioid epidemic in Mississippi. The findings reported here, therefore, aim to inform and support data-driven decision-making. This report is updated quarterly to foster continuous quality improvement.
- All of the statistics featured in this report are based on available data. Data availability limitations vary somewhat across reported indicators. Detailed information regarding each of the data sources used in the report is presented in the technical notes on page 2.

Opioid prescriptions

Overdose deaths

Treatments for opioid use disorders

Naloxone administrations

Drug-related arrests

This project was supported by the following grants:

The State Opioid Response (SOR) Grant No. TI083319 awarded by the Substance Abuse and Mental Health Services Administration (SAMHSA). The SOR program aims to address the opioid crisis by increasing access to medication-assisted treatment using the three FDA-approved medications for the treatment of opioid use disorder, reducing unmet treatment need, and reducing opioid overdose-related deaths through the provision of prevention, treatment, and recovery activities for opioid use disorder (OUD) (including the illicit use of prescription opioids, heroin, and fentanyl analogs). This program also supports evidence-based prevention, treatment, and recovery support services to address stimulant misuse and use disorders, including for cocaine and methamphetamine.

Mississippi COAP (Comprehensive Opioid Abuse Program) for Grant Period 2018 – 2022, was a data quality improvement initiative funded by the Office of Justice Programs. COAP enhanced the quality of Mississippi's data on state-level opioid overdoses and related risk factors. Such data are necessary to conduct ongoing monitoring of the impact of opioid overdoses and related challenges within the state. They also provide opportunities for data-driven opioid problem mitigation.

^{*} The original formatting for these reports was developed by Manuela Staneva, MPH, Epidemiologist, Mississippi State Department of Health.

TECHNICAL NOTES

Data Sources

Prescription Monitoring Program (PMP): The PMP is a statewide electronic database designed to collect information on the dispensing of controlled substances. These data are used to inform the public about current trends in prescription drug use and assist medical professionals in making informed clinical decisions while preventing the illegitimate use of controlled substances. PMP data is collected by the Mississippi Board of Pharmacy. The findings presented in this report include prescriptions for opioid analgesics and opioid-containing cough medications.

Drug-Related Mortality Data: The Mississippi Bureau of Narcotics draws data regarding overdose deaths from information as reported by coroners. In an effort to be consistent, MBN provides the number of overdose deaths that are reported for the quarter in which the death occurred, as provided by the coroner. Additionally, not all coroners report overdose deaths during the period that they occurred due to local variations in reporting capacity. Therefore, the reported data on overdose death counts may be incomplete, thereby creating a possible undercount for any given reporting period.

Mississippi Emergency Medical Services Data: The Mississippi State Department of Health collects state-level data and maintains a cutting-edge database on all episodes of emergency medical care delivered by Emergency Medical Services (EMS). The data set contains structured data elements such as incident date and county, patient demographics, main patient complaint, and medications administered. It should be noted that transitions in data reporting systems may lead to future updates of these data.

Syndromic Surveillance Emergency Department Data: Syndromic surveillance (SynS) provides public health officials with a timely system for detecting, understanding, and monitoring health events. By tracking symptoms of patients in emergency departments—before a diagnosis is confirmed—public health professionals can detect unusual levels of illness to determine whether a response is warranted. Syndromic data can serve as an early warning system for public health concerns and can allow public health officials to characterize the extent of opioid and other drug-related overdoses in communities. Note: As of June 1, 2022, there are 70 health systems submitting SynS Emergency Department data in Mississippi. This does not mean just 70 hospitals. For instance, Baptist Memorial is counted as one of the 70 systems; however, they have many hospitals and clinics under one health system. Similarly, the University of Mississippi Medical Center (UMMC) is also counted as one of the 70 systems; however, they have multiple emergency rooms in the Jackson hospital as well as a hospital in Grenada. Overdose data from the SynS Emergency Department indicates patient admission to an emergency department for an overdose. For drug overdose mortality data, see 'Drug-Related Mortality Data' reported by MBN.

Treatment Admissions for Opioid Use Disorder: Data includes admissions reported by substance use disorder (SUD) treatment providers that are certified by the Mississippi Department of Mental Health (DMH). The data represents outpatient and inpatient services, including medication-assisted treatment, as reported through DMH's data tracking tool. Treatments delivered within non-DMH certified facilities and general hospital admissions for SUDs are not featured in this report. Estimates reflect the number and types of patients commonly served by publicly funded treatment programs.

Drug-Related Crime Data: The arrest data reflects all drug-related offenses including the manufacture, sales, and possession of any controlled substance. This data may not be complete because of underreporting by local police departments. Additionally, crime statistics are influenced by the scope of law enforcement activities. Greater law enforcement capacity, for example, may lead to increased arrest rates for particular offenses.

Population Estimates for Mississippi: Rates were calculated using the 2021 Mississippi population estimates released by the U.S. Census Bureau. Accessed on 4/01/2022 at: https://www.census.gov/quickfacts/MS.

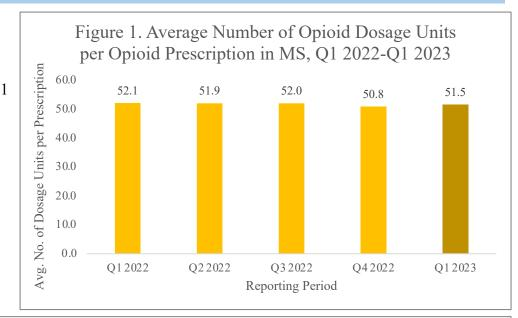
Historical Data: An appendix of previous years' data can be found at the Mississippi State Department of Health website: https://msdh.ms.gov/msdhsite/ static/44,0,382,740.html

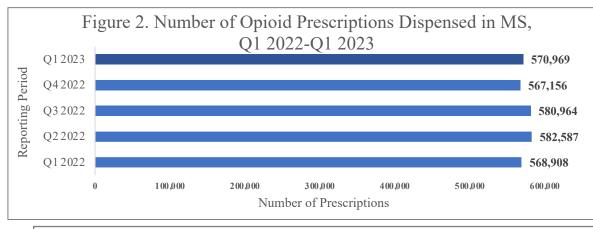
References:

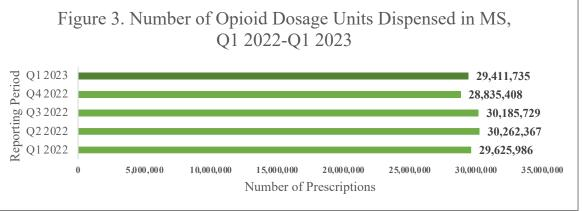
- 1. National Take Back Day Results. Drug Enforcement Administration. 2022. Accessed on 4/1/2021 at https://takebackday.dea.gov/
- 2. Public Controlled Substance Disposal Locations. Accessed on 3/25/2022 at https://apps.deadiversion.usdoj.gov/pubdispsearch/spring/main?execution=e2s1

OPIOID PRESCRIPTIONS AND DOSAGE UNITS DISPENSED

- ➤ **Opioid Prescriptions:** In Q1 2023, 570,969 opioid prescriptions were dispensed in Mississippi.
 - o On average, 6,344 opioid prescriptions were dispensed every day during this quarter.
 - A .36% increase in the number of opioid prescriptions was observed from Q1 2022 to Q1 2023.
 - In Q1 2023, there were enough opioid prescriptions dispensed for 19.36% of Mississippians to have a prescription.
- ➤ Opioid Dosage Units: During Q1 2023, over 29 million opioid dosage units (e.g., pills) were dispensed in Mississippi.
 - On average, approximately 326,797 dosage units were dispensed each day during Q1 2023.
 - Compared to Q1 2022, the number of dosage units dispensed decreased by .7% or approximately 591,000 pills in Q1 2023.
 - o In Q1 2023, there were enough opioid dosage units dispensed for each Mississippian to have a supply of 10 dosage units.







CONSIDERATIONS: This report identified a considerable decline in the number of opioid prescriptions from 2019. This downward trend could be driven by regulation revisions made between 2018 and 2019 by the MS Board of Medical Licensure, MS Board of Nursing, and the MS Board of Dental Examiners as well as educational outreach and prevention efforts.

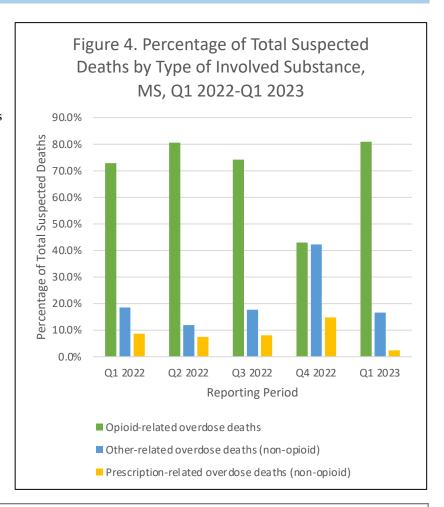
SUSPECTED DRUG OVERDOSE DEATHS

FINDINGS

- ➤ In Q1 2023, 68 (80.95%) of the 84 suspected overdose deaths reported to the Mississippi Bureau of Narcotics (MBN) were opioid-related. The number of opioid-related deaths decreased by 1% from Q1 2022 to Q1 2023, and the total number of overdose deaths decreased by 8.70%.
- The number of deaths involving heroin increased from Q1 2022 (10 deaths) to Q1 2023 (11 deaths) by 9.09%.
- There were 2.28 opioid-related overdose deaths per 100,000 persons reported to the Mississippi Bureau of Narcotics (MBN) in Q1 2023.
- The number of deaths involving fentanyl increased 9.43% from Q1 2022 (48 deaths) to Q1 2023 (53 deaths).
- ➤ 31 (36.90%) of the 84 suspected overdose deaths involved methamphetamine in Q1 2023.

Table 1. Number of Suspected Overdose Deaths Reported to MBN by Type of Involved Substance, MS, O1 2022-O1 2023

	Q1 2022	Q2 2022	Q3 2022	Q4 2022	Q1 2023
Prescription opioid related overdose	9	9	9	7	4
Fentanyl-related deaths	32	22	24	29	36
Fentanyl and prescription-related deaths	16	13	6	15	17
Heroin-related deaths	5	2	4	4	7
Heroin and prescription-related deaths	2	2	0	0	0
Heroin and Fentanyl-related deaths	3	6	3	3	4
Total opioid-related overdose deaths	67	54	46	58	68
Other-related overdose deaths	17	8	11	57	14
Prescription-related overdose deaths	8	5	5	20	2
Total non-opioid related overdose deaths	25	13	16	77	16
Overall total suspected overdose deaths	92	67	62	135	84



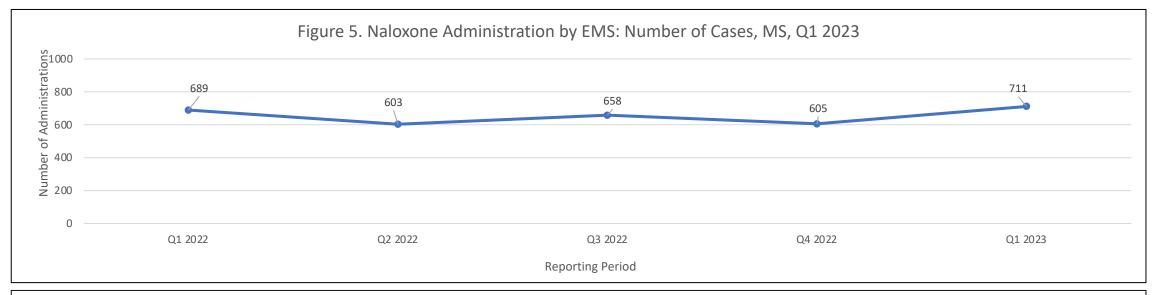
CONSIDERATIONS: The accurate assessment of drug-related fatalities depends on complete and high-quality data. The reliability of mortality data, however, is impacted by several constraints such as insufficient resources, training, or time for performing thorough death investigations. In addition, Mississippi lacks a centralized system for connecting different entities involved in the compilation and reporting of mortality data. Efficient collaboration among state agencies, educational outreach for coroners, and standardized protocols for drug overdose investigation and reporting are measures that can improve drug-related mortality surveillance. It should also be noted that the MBN does not include a death in the count until a toxicology report has been completed; therefore, currently pending cases will result in increased numbers in the future.

Data Source: Drug-Related Mortality (Mississippi Bureau of Narcotics)

EMS NALOXONE ADMINISTRATIONS

FINDINGS

- Emergency Medical Services (EMS) data revealed that naloxone was administered 711 times during Q1 2022 Q1 2023, which is a 3.2% increase compared to Q1 2022 (689).
- > On average, 237 naloxone administrations were reported in Mississippi each month during the first quarter of 2023.
- ➤ Of the individuals to whom naloxone was administered, 58.7% were male, and 61.4% were non-Hispanic white. The median age was 47.5 years.
- Approximately 86% of the 689 individuals who provided residence information were administered naloxone in their home county.



CONSIDERATIONS: The life-saving drug naloxone, an opioid antagonist, is used to reverse opioid overdose. The emergence and growing popularity of highly toxic synthetic opioid substances require the following state-level actions:

- Facilitating and expanding access to naloxone for patients with opioid use disorders.
- Providing training on naloxone administration for all first responders and all persons at risk for opioid-related overdoses as well as their families, friends, and community members.

IMPORTANT MESSAGE: Figure 5 documents only naloxone distributed through EMS. Additional distribution occurs through the State Opioid Response (SOR) grant and a standing order. In May 2018, State Health Officer of Mississippi, Dr. Mary Currier, signed a standing order that covers, without a prescription, the dispensing and administration of naloxone. The standing order was re-signed by Dr. Paul Byers, State Epidemiologist, in May of 2019 2020, 2021, 2022 and 2023.

SUSPECTED OVERDOSE DEATHS AND NALOXONE ADMINSTRATIONS BY COUNTY

FINDINGS

- Suspected Overdose Deaths: The top 3 counties Harrison (23), Pearl River (8), and Panola (5), accounted for 42.86% of all suspected overdose deaths in Q1 2023.
- Naloxone Administration: The top 3 counties, Harrison (99), Hinds (80), and Rankin (39), accounted for 30.66% of all EMS naloxone administrations in Q1 2023.

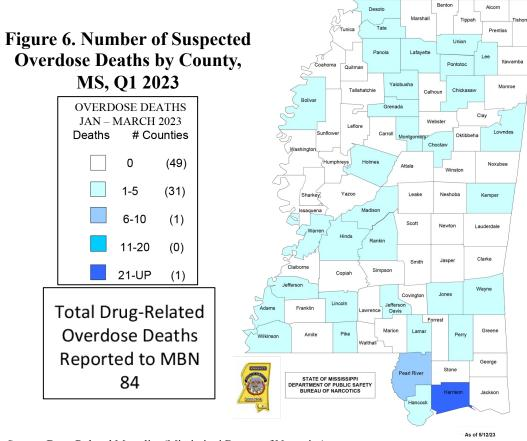


Figure 7. Number of EMS Naloxone Administrations by County, MS, Q1 2023

 Naloxone Administrations

 Jan – March 2023

 # Admins.
 # Counties

 □
 0
 (17)

 □
 1-20
 (56)

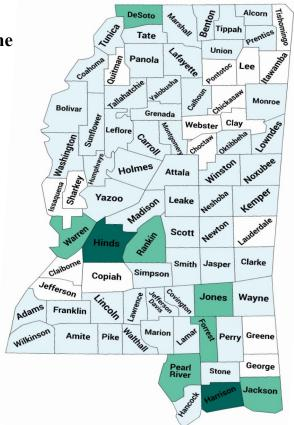
 □
 21-40
 (7)

 □
 41-60
 (0)

 □
 61+
 (2)

Total
Administrations:
711

Total includes 0
cases of unknown
county.



Data Source: Mississippi Emergency Medical Services (Mississippi State Department of Health)

Data Source: Drug-Related Mortality (Mississippi Bureau of Narcotics)

Data Source: Mississippi Bureau of Health)

STATE OPIOID RESPONSE GRANT: TREATMENT ADMISSIONS FOR OPIOID DISORDERS

FINDINGS

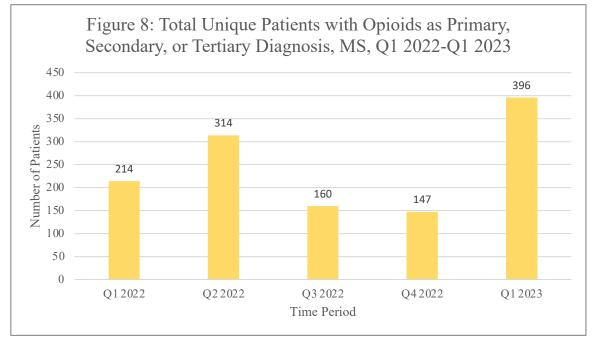
- ➤ This page reports substance use admissions to facilities certified by the Department of Mental Health (DMH). The data was collected from clients served by the State Opioid Response (SOR) grant, which provides funding for substance use treatment services at reduced or no cost to underinsured or uninsured people.
- ➤ Due to the limited population served by SOR, the persons featured in this data source are not a representative sample of the state's substance use or opioid use prevalence.
- A total of 768 Mississippians were admitted in Q1 2023 to community mental health centers for all substance use disorders and 240 (see Table 2) for opioid use disorders (includes primary, secondary, and tertiary).
- ➤ Opioids were listed as the primary diagnosis for 250 (32.55%) of the 768 unique patients admitted in Q1 2023.
- ➤ Figure 8 displays the total number of unique patients for whom opioids were a primary, secondary, or tertiary diagnosis. There was a 45.95% increase in unique patients diagnosed with an opioid use disorder from Q1 2022 to Q1 2023.

CONSIDERATIONS: The actual number of unique patients is a best estimate because patients can be admitted to multiple drug treatment programs, relapse, be re-admitted for a different treatment, or re-admitted in a different region.

NOTE: In July 2020, a transition occurred from the historical reporting system to a SAMHSA-recommended statewide reporting system that produces more accurate data. Therefore, some reported numbers may reflect admission and patient miscounting.

Table 2: Unique Patients at Mental Health Facilities with Opioids as Primary, Secondary, or Tertiary Diagnosis, MS, Q1 2022 - Q1 2023

	Q1 2022	Q2 2022	Q3 2022	Q4 2022	Q1 2023
Primary	147	197	117	106	250
Secondary	52	86	39	37	106
Tertiary	15	31	4	4	40
Total	214	314	160	147	396



Data Source: Treatment Admissions for Opioid Use Disorder (Mississippi Department of Mental Health)

STATE OPIOID RESPONSE GRANT: SUBSTANCE USE DISORDERS DIAGNOSES

FINDINGS

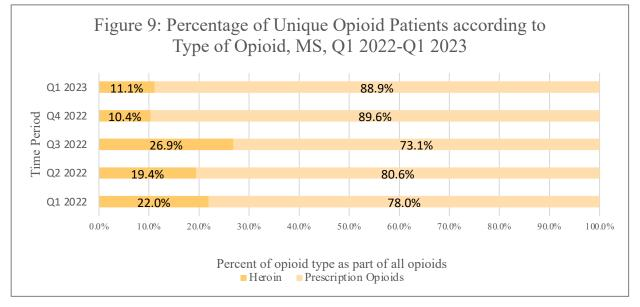
- ➤ This page reports all primary, secondary, and tertiary substance use diagnoses as reported by facilities certified by the Department of Mental Health (DMH). The data was collected from clients served by the State Opioid Response (SOR) grant, which provides funding for substance use treatment services at reduced or no cost to uninsured people.
- ➤ Due to the limited population served by SOR, the persons featured in this data source are not a representative sample of the state's substance use or opioid use prevalence. This population, however, does provide a stringent test of program effectiveness.
- ➤ In Q1 2023, 21.41% of all (primary, secondary, tertiary) substance use diagnoses were opioid-related.
- ➤ Compared to Q1 2022, the percentage of people with an opioid use disorder admitted with a heroin diagnosis decreased from 22% to 11.1% in Q1 2023.
- The number of people admitted for opioid use disorders increased from Q1 2022 (167) to Q1 2023 (240) by 43.71%.

CONSIDERATIONS: The actual number of unique patients is a best estimate because patients can be admitted to multiple drug treatment programs, relapse, be re-admitted for a different treatment, or re-admitted in a different region.

NOTE: In July 2020, a transition occurred from the historical reporting system to a SAMHSA-recommended statewide reporting system that produces more accurate data. Therefore, some reported numbers may reflect admission and patient miscounting.

Table 3: Number of Unique Opioid Admissions by Type of Drug, MS, Q1 2022-Q1 2023

Type of Drug	Q1 2022	Q2 2022	Q3 2022	Q4 2022	Q1 2023
Heroin	47	61	43	17	30
Prescription Opioids	167	253	117	147	240
Alcohol	258	248	298	320	362
Benzodiazepines	34	49	36	46	70
Cocaine/Crack Cocaine	85	105	82	80	136
Marijuana/Hashish/THC	167	135	130	133	226
Methamphetamine	140	160	128	129	197



Data Source: Treatment Admissions for Opioid Use Disorder (Mississippi Department of Mental Health)

DRUG-RELATED CRIME DATA

FINDINGS

Drug-Related Arrests:

- ➤ The total number of drug-related arrests reported in Q1 2023 was 4,702, which increased by 7.29% compared to Q1 2022 (4,359).
- ➤ In Q1 2023, an average of 52.24 drug-related arrests were reported each day in Mississippi.
- There were 159.39 drug-related arrests per 100,000 persons reported to MBN in Q1 2023.
- ➤ In Q1 2023, the greatest numbers of drug-related arrests were reported in DeSoto (598), Hinds (343), and Harrison (314) counties. They accounted for 26.69% of all drug-related arrests in Mississippi.

Pharmacy Burglaries:

➤ In Q1 2023, there was 1 completed pharmacy burglary which was a decrease from Q1-2022.

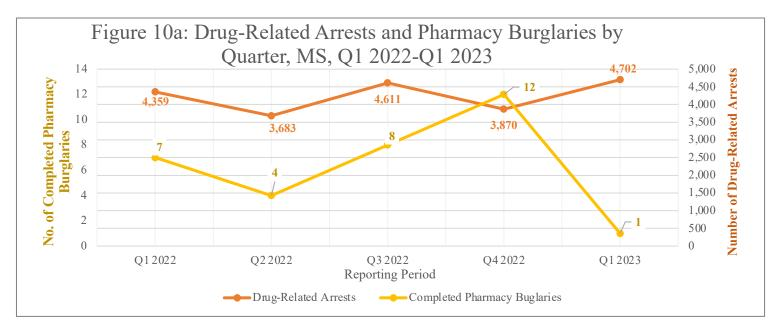
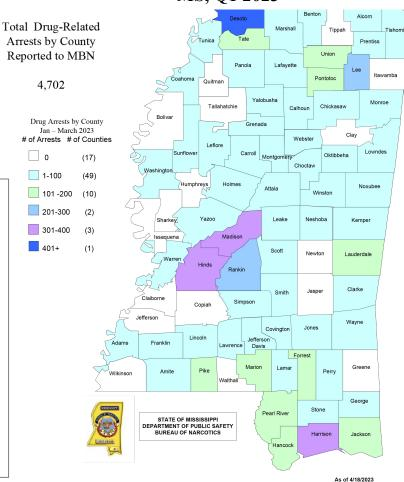


Figure 10b. Number of Drug-Related Arrests by County, MS, Q1 2023



Data Source: Drug-Related Crime (Mississippi Bureau of Narcotics)

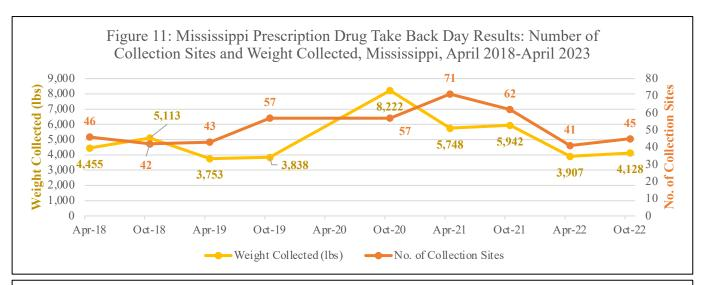
Provisional Data 9

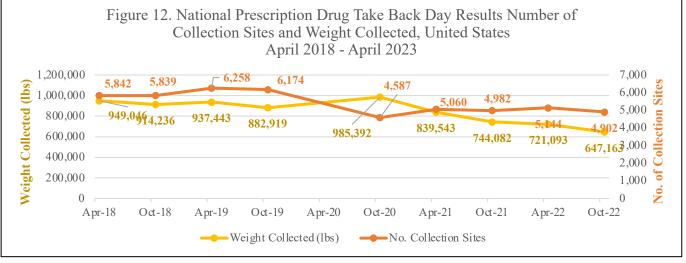
DRUG TAKE BACK DAYS: MISSISSIPPI AND NATIONAL RESULTS

FINDINGS

- The Drug Enforcement Administration (DEA) holds 2 National Prescription Drug Take Back Days each year in April and October to collect unused prescription medications. Since its inception, nearly 7,262 tons of drugs have been collected nationwide, with over 30 tons collected in Mississippi alone (see Figure 11).
- ➤ In October 2022, a total of 647,163 pounds of drugs were collected from 4,902 sites across the United States. During the same event, 4,128 pounds were collected from 45 sites in Mississippi (see Figure 12).
- ➤ The Collection Site Locator on the DEA's website can be used to find public collection sites between Take Back Days.¹
- Prescription drop boxes are also available year-round at school and law enforcement locations in the following areas in Mississippi:²







SD= Sheriff's Department

COUNTY-LEVEL DATA: Q1 2023

Table 4. Number of Suspected Overdose Deaths, EMS Naloxone Administrations, and Drug-Related Arrest by County, MS, Q1 2023

County	Number of Suspected Overdose Deaths	Number of EMS Naloxone Administrations	Number of Reported Drug-Related Arrests	County	Number of Suspected Overdose Deaths	Number of EMS Naloxone Administrations	Number of Reported Drug-Related Arrest
Adams	1	8	15	Leflore	*	7	12
Alcorn	*	1	24	Lincoln	1	2	74
Amite	*	3	5	Lowndes	1	10	17
Attala	*	8	43	Madison	3	16	311
Benton	*	3	1	Marion	*	4	117
Bolivar	1	7	*	Marshall	*	10	34
Calhoun	*	3	38	Monroe	*	3	33
Carroll	*	1	7	Montgomery	1	2	9
Chickasaw	1	*	8	Neshoba	*	3	88
Choctaw	1	*	1	Newton	*	2	*
Claiborne	*	*	*	Noxubee	*	2	3
Clarke	*	4	39	Oktibbeha	*	8	25
Clay	*	*	*	Panola	5	17	91
Coahoma	*	5	9	Pearl River	8	30	180
Copiah	*	*	*	Perry	1	1	41
Covington	*	13	29	Pike	1	10	108
DeSoto	5	30	598	Pontotoc	1	*	145
Forrest	*	21	159	Prentiss	*	4	5
Franklin	*	4	2	Quitman	*	*	*
George	*	*	35	Rankin	3	39	256
Greene	*	*	*	Scott	*	1	30
Grenada	1	8	10	Sharkey	*	*	*
Hancock	3	20	148	Simpson	*	9	46
Harrison	23	99	317	Smith	*	3	16
Hinds	5	80	343	Stone	*	5	34
Holmes	1	14	1	Sunflower	*	4	2
Humphreys	*	1	*	Tallahatchie	*	2	*
Issaquena	*	*	*	Tate	1	9	106
Itawamba	*	*	*	Tippah	*	9	*
Jackson	*	26	143	Tishomingo	*	*	54
Jasper	*	7	*	Tunica	*	11	8
Jefferson	1	*	*	Union	1	3	116
Jefferson Davis	1	8	7	Walthall	*	1	*
Jones	2	26	97	Warren	1	28	58
Kemper	1	2	4	Washington	*	6	24
Lafayette	2	5	70	Wayne	1	3	1
Lamar	1	10	47	Webster	*	*	9
Lauderdale	*	*	142	Wilkinson	1	2	*
Lawrence	*	10	13	Winston	*	3	5
Leake	*	8	78	Yalobusha	1	4	5
Lee	3	*	203	Yazoo	*	3	3

Note: The asterisk * values in this table may signify either that cases of overdose deaths, naloxone administrations, and drug-related crimes have not occurred or that such cases did occur but were not reported by the relevant authorities.

SUSPECTED OVERDOSE DEATHS, EMS NALOXONE ADMINISTRATION, AND DRUG-RELATED ARRESTS

- Figure 14 displays the 9 districts used by the Mississippi Bureau of Narcotics (MBN).
- Table 5 shows the 5 districts with the highest rates of suspected overdose deaths, EMS naloxone administrations, and drug-related arrests in Q1 2023.

Table 5. Rank of MBN Public Safety Districts: Rates of Suspected Overdose Deaths, EMS Naloxone Administration, Drug-Related Arrests, MS, Q1 2023

Naloxone Administration, Drug-Related Arrests, MS, Q1 2023			
Suspected Overdose Deaths per 100,000 Persons by MBN Public Safety District, MS, Q1 2023			
Rank	MBN District	Suspected Overdose Deaths per 100,000 Persons	
1	8	6.8	
2	3	3.48	
3	9	3.02	
4	7	194	
5	1	1.91	
Overdose death data	for 2022 is pending due to lab r	results.	
EMS Naloxone Administrations per 100,000 Persons by MBN Public Safety District, MS, Q1 2023			
Rank	MBN District	Administrations per 100,000 Persons	
1	8	36.04	
2	7	27.86	
2	1	27.86	
3	2	27.65	
4	9	24.22	
Drug-l	Related Arrests per 100,000 Pe	ersons by MBN Public Safety District, MS, Q1 2023	
Rank	MBN District	Drug-Related Arrests per 100,000 Persons	
1	3	229.36	
2	4	200.36	
3	6	175.92	
4	8	171.62	

Figure 13: Department of Public Safety Districts



Source: Mississippi Bureau of Narcotics

161.9

RATE OF SUSPECTED NONFATAL DRUG OVERDOSES FOR OPIOIDS, HEROIN, AND STIMULANTS (PER 100,000 PERSONS)

Table 6: Provisional Syndromic Surveillance Emergency Department Nonfatal Drug Overdose Data per 100,0000, MS, Q1 2023

Suspected All Nonfatal Drug Overdoses per 100,000 Persons by Public Safety District, MS, Q1 2023			
Rank	Public Safety District	Suspected All Nonfatal Drug Overdoses per 100,000 Persons	
1	8	90.41	
2	7	54.17	
3	2	53.41	
4	6	53.28	
5	9	50.41	
Suspected Nonf	atal Opioid Overdoses per 100.	000 Persons by Public Safety District, MS, Q1 2023	
Rank	Public Safety District	Suspected Nonfatal Opioid Overdoses per 100,000 Persons	
1	8	26.12	
2	1	10.66	
3	3	10.22	
4	2	8.51	
5	7	8.49	
Suspected Nonfatal Heroin Overdoses per 100,000 Persons by Public Safety District, MS, Q1 2023			
Suspected Noni			
Rank	Public Safety District	Suspected Nonfatal Heroin Overdoses per 100,000 Persons	
	Public Safety District	Suspected Nonfatal Heroin Overdoses per 100,000 Persons	
Rank 1	Public Safety District 8	Suspected Nonfatal Heroin Overdoses per 100,000 Persons 2.21 0.95 0.65	
Rank 1 2	Public Safety District 8	Suspected Nonfatal Heroin Overdoses per 100,000 Persons 2.21 0.95	
Rank 1 2 3	Public Safety District 8 2 7	Suspected Nonfatal Heroin Overdoses per 100,000 Persons 2.21 0.95 0.65	
Rank 1 2 3 4 5	Public Safety District 8 2 7 9 3	Suspected Nonfatal Heroin Overdoses per 100,000 Persons	
Rank	Public Safety District 8 2 7 9 3 tal Stimulant Overdoses per 10	Suspected Nonfatal Heroin Overdoses per 100,000 Persons 2.21 0.95 0.65 0.60 0.50 0.000 Persons by Public Safety District, MS, Q1 2023	
Rank 1 2 3 4 5	Public Safety District 8 2 7 9 3 tal Stimulant Overdoses per 10 Public Safety District	Suspected Nonfatal Heroin Overdoses per 100,000 Persons 2.21 0.95 0.65 0.60 0.50 0,000 Persons by Public Safety District, MS, Q1 2023 Suspected Nonfatal Stimulant Overdoses per 100,000 Persons	
Rank	Public Safety District 8 2 7 9 3 tal Stimulant Overdoses per 10 Public Safety District 8	Suspected Nonfatal Heroin Overdoses per 100,000 Persons 2.21 0.95 0.65 0.60 0.50 0,000 Persons by Public Safety District, MS, Q1 2023 Suspected Nonfatal Stimulant Overdoses per 100,000 Persons 5.83	
Rank	Public Safety District 8 2 7 9 3 tal Stimulant Overdoses per 10 Public Safety District	Suspected Nonfatal Heroin Overdoses per 100,000 Persons 2.21 0.95 0.65 0.60 0.50 0,000 Persons by Public Safety District, MS, Q1 2023 Suspected Nonfatal Stimulant Overdoses per 100,000 Persons 5.83 4.80	
Rank	Public Safety District 8 2 7 9 3 tal Stimulant Overdoses per 10 Public Safety District 8	Suspected Nonfatal Heroin Overdoses per 100,000 Persons 2.21 0.95 0.65 0.60 0.50 0,000 Persons by Public Safety District, MS, Q1 2023 Suspected Nonfatal Stimulant Overdoses per 100,000 Persons 5.83 4.80 3.26	
Rank	Public Safety District 8 2 7 9 3 tal Stimulant Overdoses per 10 Public Safety District 8	Suspected Nonfatal Heroin Overdoses per 100,000 Persons 2.21 0.95 0.65 0.60 0.50 0,000 Persons by Public Safety District, MS, Q1 2023 Suspected Nonfatal Stimulant Overdoses per 100,000 Persons 5.83 4.80	

Figure 14. Department of Public Safety Districts



Source: Mississippi Bureau of Narcotics

NUMBER OF SUSPECTED NONFATAL DRUG OVERDOSES FOR OPIOIDS, HEROIN, AND STIMULANTS

Table 7: Provisional Syndromic Surveillance Emergency Department Nonfatal Drug Overdose Data by Count, MS, Q1 2023

Suspected A	Suspected All Nonfatal Drug Overdoses by Count and by Public Safety District, MS, Q1 2023			
Rank	Public Safety District	Suspected All Nonfatal Drug Overdoses by Count		
1	8	450		
2	1	293		
3	3	196		
4	7	166		
5	4	132		
Suspected		ount and by Public Safety District, MS, Q1 2023		
Rank	Public Safety District	Suspected Nonfatal Opioid Overdoses by Count		
1	8	130		
2	1	68		
3	3	41		
4	7	26		
5	6	19		
		ount and by Public Safety District, MS, Q1 2023		
Rank	Public Safety District	Suspected Nonfatal Heroin Overdoses by Count		
	I abite surety District	Suspected Noniatai Heroin Overtuses by Count		
1	8	11		
1 2	8 3	11 2		
1	8	11		
1 2	8	11		
1 2 3	8 3 7	11 2 2		
1 2 3 4 5	8 3 7 2 6	11 2 2 2 2 1		
1 2 3 4 5 Suspected N	8 3 7 2 6 onfatal Stimulant Overdoses by (11 2 2 2 1 Count and by Public Safety District, MS, Q1 2023		
1 2 3 4 5	8 3 7 2 6	11 2 2 2 1 Count and by Public Safety District, MS, Q1 2023 Suspected Nonfatal Stimulant Overdoses by Count		
1 2 3 4 5 Suspected N Rank 1	8 3 7 2 6 onfatal Stimulant Overdoses by (2 2 2 1 Count and by Public Safety District, MS, Q1 2023 Suspected Nonfatal Stimulant Overdoses by Count 29		
1 2 3 4 5 Suspected N Rank 1 2	8 3 7 2 6 onfatal Stimulant Overdoses by (2 2 2 1 Count and by Public Safety District, MS, Q1 2023 Suspected Nonfatal Stimulant Overdoses by Count 29 12		
1 2 3 4 5 Suspected N Rank 1 2 3 3	8 3 7 2 6 confatal Stimulant Overdoses by Confatal Stimulant Overdose by Confatal	2 2 2 1 Count and by Public Safety District, MS, Q1 2023 Suspected Nonfatal Stimulant Overdoses by Count 29 12 10		
1 2 3 4 5 Suspected N Rank 1 2	8 3 7 2 6 onfatal Stimulant Overdoses by (2 2 2 1 Count and by Public Safety District, MS, Q1 2023 Suspected Nonfatal Stimulant Overdoses by Count 29 12		

Figure 15. Department of Public Safety Districts



Source: Mississippi Bureau of Narcotics

PROVISIONAL SYNDROMIC SURVEILLANCE EMERGENCY DEPARTMENT NONFATAL DRUG OVERDOSE

Table 8: Provisional Syndromic Surveillance Emergency Department Nonfatal Drug Overdose Data by Rate per 100,000 and by Count, MS, Q1 2023

Figure 16. Department of Public Safety Districts



Source: Mississippi Bureau of Narcotics

Safety District 6 (pop. = 232,753)	Number of Nonfatal Overdoses	Rate of Nonfatal Overdoses per 100,000 Persons
All Drug	124	53.28
Opioid	1	0.43
Heroin	19	8.16
Stimulants	6	2.58
Safety District 7 (pop. = 306,417)	Number of Nonfatal Overdoses	Rate of Nonfatal Overdoses per 100,000 Persons
All Drug	166	54.17
Opioid	2	0.65
Heroin	26	8.49
Stimulants	10	3.26
Safety District 8 (pop. = 497,700)	Number of Nonfatal Overdoses	Rate of Nonfatal Overdoses per 100,000 Persons
All Drug	450	90.42
Opioid	11	2.21
Heroin	130	26.12
Stimulants	29	5.83
Safety District 9 (pop. = 166,656)	Number of Nonfatal Overdoses	Rate of Nonfatal Overdoses per 100,000 Persons
All Drug	84	50.41
Opioid	1	0.60
Heroin	13	7.80
Stimulants	8	4.80

Data Source: Syndromic Surveillance Emergency Department Data (Mississippi State Department of Health)

Announcements and Special Interests

Fentanyl Test Strips

- Fentanyl Test Strips: Mississippi's governor, Tate Reeves, has signed House Bill 722 to decriminalize possession of Fentanyl test strips beginning July 1, 2023. It is anticipated that this change will help to save lives of Mississippians by giving them a tool to test any drug suspected to contain Fentanyl, which is a powerful synthetic opioid that is responsible for approximately 70,000 overdose deaths annually.
 - Fentanyl is a synthetic opioid that is up to 50 times stronger than heroin and 100 times stronger than morphine. It is a major contributor to fatal and nonfatal overdoses in the U.S.¹
 - There are two types of fentanyl: **pharmaceutical fentanyl** and **illicitly manufactured fentanyl**. Both are considered synthetic opioids. Pharmaceutical fentanyl is prescribed by doctors to treat severe pain, especially after surgery and for advanced-stage cancer.
 - o Illicitly manufactured fentanyl (IMF) is available on the drug market in different forms, including liquid and powder¹.
 - o Fentanyl and other synthetic opioids are the most common drugs involved in overdose deaths. Even in small doses, it can be deadly. Over 150 people die every day from overdoses related to synthetic opioids like fentanyl.

ODFree.org

- https://odfree.org. is a website created by the Mississippi Public Health Institute in partnership with the Mississippi State Department of Health and content provided through the MOHDC partnership to allow the general public to easily find information regarding:
 - Resources for:
 - o Naloxone Information: Including a link to order a dose of Naloxone to be delivered to your residence.
 - o Drug Take Back: Provides the next scheduled DEA Drug Take Back Day with statistics from previous efforts.
 - o Request A Town Hall: To discuss the opioid epidemic in the state of Mississippi and have an open forum conversation of how communities can get involved.
 - o Pain on the Job: Discusses opioids in the workplace due to job related injuries and the dangers involved.
 - o International Overdose Awareness Day: Brings to light the information for the public to get an overview of just how far reaching potential overdoses could happen.
 - o Professional Resources: Provides links to important resources; such as, Mississippi Behavioral Health Learning Network, Peer Recovery Center of Excellence, National Institute on Drug Abuse Training, U.S. Drug Enforcement Agency Resources, CDC and SAMHSA.
- 1. Wilson N, Kariisa M, Seth P, Smith H IV, Davis NL. Drug and Opioid-Involved Overdose Deaths United States, 2017–2018. MMWR Morb Mortal Wkly Rep 2020;69:290–297. DOI: http://dx.doi.org/10.15585/mmwr.mm6911a4
- 2. NCHS, National Vital Statistics System. Estimates for 2020 are based on provisional data. Estimates for 2015-2019 are based on final data (available from: https://www.cdc.gov/nchs/nvss/vsrr/drug-overdose-data.htm).

THE MISSISSIPPI OPIOID AND HEROIN DATA COLLABORATIVE (MSOHDC)

PROJECT DESCRIPTION AND GOALS

Five state agencies have united to transform one of the most formidable drug-related challenges Mississippi has ever faced into an opportunity for developing data-driven policy changes aimed at combating the current opioid epidemic and preventing future drug-related crises.

GOALS

Improve Data Collection and Data Sharing Perform
Epidemiological
Research

Disseminate Information

Educate and Prevent

Expand Treatment Capacity

Save Lives

Reduce Drug-Related Crimes Build Community
Support









